# UNIFIED FIRE AUTHORITY

# Adopted Budget

2021/22 Fiscal Year



Proposed Budget Presented to UFA Finance Committee Recommended Budget by UFA Finance Committee Tentative Budget Approved by UFA Board of Directors Budget Adopted by UFA Board of Directors April 15, 2021 May 6, 2021 May 18, 2021 June 15, 2021



# UNIFIED FIRE AUTHORITY

TO: Residents of UFA Service Area

FROM: Dan Petersen, Fire Chief/CEO

SUBJECT: Fiscal Year 21/22 Budget Message

DATE: June 15, 2021

I am pleased to present the Fiscal Year 2021/2022 proposed budget for Unified Fire Authority (UFA). This budget has been prepared in accordance with the Uniform Fiscal Procedures Act for Cities (UCA 10-6) as approved by Interlocal Agreement, and is intended to serve as a financial plan, policy document, communication device, and operations guide. This document tells the story of how the UFA is using the public's money to save lives, protect property, and strengthen community relationships. The following proposed budget is structurally balanced for each fund, with projected fund balances at or above the minimum reserve required by state law and UFA policy.

#### **Budget Development**

This budget continues to focus on providing quality service, value, and full engagement in the communities we serve. We are your local Fire Department. To provide this value, all Divisions have scrutinized their budget to provide essential services to the community, with the least amount of support and administration costs possible. This budget is proposing a Member Fee increase of 3.5% to meet the adopted goals and initiatives of the Strategic Plan and the recommendations from the Benefits and Compensation Committee.

The Benefits and Compensation Committee has recommended a COLA of 2% provided to all employees in the form of a routine VEBA contribution. This increase would be considered part of the employee's base wage for comparison in the market. On May 6, 2021, the Finance Committee accepted staff's recommendation to provide Civilian employees a 1% wage increase on July 1, 2021, and all employees the 2% VEBA contribution on January 1, 2022. The Civilian 1% was proposed to offset the lack of CPI for 2021 and our failure to effectively evaluate the civilian market wage in preparation for the budget.

Sworn employees remained in the market of top three with the mid-year wage adjustment provided on January 1, 2021. This increase for FY20/21 was funded through excess ambulance revenue in FY20/21. This budget carries over the cost of the mid-year wage increase of \$617,533 for the sworn employees.

UFA enjoyed a reduction in Health insurance costs by 4%. This provides a savings of \$222,772 for the UFA, and employees will see a 4% reduction in their 20% contribution to their health plan. UFA did not receive an increase from URS.

#### Proposed Budget for FY21/22

The following spreadsheet considers all revenue and expenditures but isolates the one-time funding and ongoing revenue to help determine our sustainability.

The anticipated under expend each year is returned to the members as a discount to the Member Fee. We have reduced this amount by 2.83% to help ensure sustainability long term. This tool allows us to reinforce the importance of managing our budget line items appropriately; staff purchases what they were approved and leaves the remaining amount to grow fund balance. Approximately \$2.5 million is returned as a Member Fee Credit each year.

The surplus fund balance of \$847,077 will be transferred to the Capital Fund. This budget proposes to transfer the lease payments to the Capital Fund and utilize the fund balance in this fund to assist with smoothing the Member Fee requirements to make the lease payments.

AVAILABLE REVENUE	
Member Fee: 3.5% increase	58,672,768
Ambulance Revenue: 11.31% increase (3.22% increase over amended budget)	8,932,546
Other Revenue: 1.32% increase	5,276,340
Under Expend from Previous Fiscal Year: 2.83% reduction	2,495,165
One-Time Use of Fund Balance and Lateral Hire Training Costs	1,062,817
Total Available Revenue	76,439,636

EXPENDITURES	
Total Personnel: 3.1% Increase	61,074,548
Total Non-Personnel: 7.09% Increase without one-time fund balance use	11,327,470
Transfer to Capital Fund - Lease Payments: 5.76% Increase	3,671,303
Warehouse Loan, Capital Outlay, Net Transfers	366,316
Total Expenditures	76,439,637

FUND BALANCE	
Beginning Fund Balance	10,089,481
Under Expend from FY20/21 Returned to Members	2,495,165
One-Time Use of Fund Balance for FY21/22	1,062,817
7.8% Ending Fund Balance (Reduced from 8.5% for FY21/22)	5,684,422
Surplus Fund Balance - Transfer to Capital Fund	847,077

## Key Budget Impacts for FY21/22:

Staff has identified several key items that impact the budget. This table represents most of the adjustments to the proposed FY21/22 budget.

DESCRIPTION	DEMAND ON MEMBER FEE	% INCREASE (DECREASE)
<b>Health Insurance:</b> A reduction of 4%. 80% of health insurance is paid by UFA, 20% by the employee.	(\$222,772)	-0.40%
Carryover wage costs from FY20/21: The cost for the full year of wages that the Board authorized in the mid-year increase FY20/21.	\$617,533	1.10%
COLA Provided in VEBA: A 2% Cost of Living Adjustment for all employees beginning January 1, 2022. All Cities ave-ave CPI is 1.2% (same method used by URS) and the Benefits and Compensation Committee suggests we consider a 2% increase if the pay is provided in VEBA.	\$380,251	0.68%
<b>Civilian Wage Increase:</b> A 1% wage increase for all civilian employees beginning July 1, 2021. This proposal was recommended by the Finance Committee on May 6, 2021 to address the oversight of any adjustment for Civilian for CPI since FY19/20. The 1% plus the 2% VEBA matches the total CPI for the last two years (1.8% in FY20/21 and 1.2% in FY21/22)	\$48,770	0.09%
Capital Fund Transfer: Increase in the transfer to the Capital Fund to accommodate the third loan for purchases. Approximately \$1.3 million of the new lease payment will be covered with fund balance in the Capital Fund, another \$200,000 increase will be included in FY 22/23 as part of the smoothing of this cost.	\$200,000	0.36%
<b>Fire Inspector:</b> Add one additional Fire Inspector position beginning January 1, 2022, to keep up with economic development and increase our inspection of high-risk occupancies	\$62,284	0.11%
HR Resource Analyst: Additional position in HR to provide support for the demands in this Division beginning October 1, 2021	\$77,401	0.14%
FT Ambulance in Eagle Mountain: Hire and train the personnel to staff an ambulance in FY21/22, begin staffing with full time FF's in FY22/23. (3 Paramedics and 3 Firefighters). FY22/23 budget will be reduced by \$191,633 with the elimination of the peak demand ambulance and increased by \$240,876 for the full year cost for new full-time Firefighter/Medic employees.	\$240,876	0.43%
<b>Station 117 Part-Time EMS Ambulance to 24-Hour:</b> Convert the peak demand ambulance to a 24-Hour ambulance due to the increased call volume. Initiated this change on April 1, 2021, within budget for FY20/21.	\$190,000	0.34%
<b>VECC Member Fee:</b> Increase in cost for VECC services. New Director and CFO have identified and corrected some significant issues in the budget and have presented a budget that will be sustainable moving forward; however, it has required a significant correction this fiscal year.	\$86,000	0.15%

#### One-Time Use of Fund Balance

Staff is proposing to fund several one-time projects with a portion of the excess fund balance generated from the pause of spending at the beginning of the pandemic in FY19/20. These one-time items do not have an impact on future budgets.

ONE-TIME EXPENDITURES FOR FY21/22 (USE OF FUND BALANCE)	DEMAND ON FUND BALANCE
<b>Cancer Reduction Initiative:</b> Purchase additional turnouts, helmets, hoods, and gloves to allow UFA to issue a clean temporary set of turnouts before Firefighters leave the scene of a fire. This will significantly reduce the carcinogen exposure to the Firefighter and the contamination of the apparatus cab and fire station. <b>(LOGISTICS)</b>	\$524,100
<b>Training and Fitness Test Validation:</b> Training for all employees to advance the Mission Driven Culture and Crucial Conversations along with the validation of the Physical Fitness Program (ADMINISTRATION)	\$123,000
Furniture, Fixtures, and Equipment for Temporary 112: The purchase of FFE that is the responsibility of the UFA at the temporary station for 112. (LOGISTICS)	\$25,000
IT Penetration Testing and Point of Business Software: Establish a test of our ability to maintain our systems. This test looks for exploitable vulnerabilities and the Point of Business Software will assist with project management throughout the UFA. (INFORMATION TECHNOLOGY)	\$60,000
Radio chargers & batteries: Replace the chargers and batteries for the front-line radios to allow them to reach their full life span until replacement scheduled in the Capital Plan. (INFORMATION TECHNOLOGY)	\$50,000
<b>Uniform Jackets:</b> Replace all current uniform jackets due to inconsistent availability. This proposal would cover \$50 of the cost for sworn employees. (LOGISTICS)	\$22,500
Municipality Uniform Patch: Create a local municipality patch for one shoulder on the uniform and modify existing uniform shirts. Employees would wear the municipality patch when working in their stations. (LOGISTICS)	\$25,000
<b>Keypad Entry for Fire Stations:</b> Provide key-pad entry at all fire stations to provide mutual aid units and other partners access to the fire station without compromising the security of the facilities. (LOGISTICS)	\$50,000
QA/CQI Consultant: Hire a professional to assist with Quality Assurance and Continuous Quality Improvement to guide the EMS Division and Medical Director in establishing the foundation of a robust program. (EMS)	\$18,000
<b>ZOLL Warranty:</b> Purchase a three-year warranty to allow the 45 ZOLL units to last a full five years until normal scheduled replacement. (EMS)	\$152,618
TOTAL	\$1,050,218

#### FY21/22 Capital Replacement Fund

The Capital Replacement Plan identifies all apparatus and equipment, its current cost, estimated life span, and the anticipated date of replacement over the next 10-15 years. Most of the purchases in the plan are accomplished through three rotating leases, some capital purchases are required to use the cash available in the fund balance since their life span is less than the lease period.

Beginning FY21/22, the lease payments have been transferred to the Capital Replacement Fund and funded by a transfer from the General Fund. For FY21/22, an estimated \$1.2 million of fund balance will be used to offset the cost of a new lease payment. This will keep the Member Fee from the burden of paying the extra \$1.2 million in FY21/22 and will be corrected in FY22/23 when the lease payment of \$2.7 million terminates in FY21/22 and will be replaced by a lease payment in FY22/23 of approximately \$1.6 million.

Additional contributions come from the sale of surplus equipment, revenue from billing for apparatus during EMAC deployments, and periodic sweeping of the General Fund ending fund balance when it exceeds the normal under expend and the dedicated fund balance.

REVENUE	
Beginning Fund Balance	\$3,775,000
Contributions from General Fund (Lease Payments)	3,671,303
Sale of Surplus Apparatus	100,000
Interest Income	20,000
Transfer of Excess Fund Balance	847,077
Total	\$8,413,380

EXPENSE	
December 2015 Lease (Final Payment in FY21/22)	\$2,658,808
December 2018 Lease (Final Payment in FY24/25)	812,495
NEW: December 2021 Lease (Final Payment FY27/28)	1,590,397
Cash Purchases	1,026,205
Total	\$6,087,905

Ending Fund Balance \$2,325,474
---------------------------------

Major purchases in the Capital Fund this year include three Engines, two Ladder Trucks, four Wildland Engines, five Ambulances, one Air and Light Unit, one Water Tender, two Field Communications Trucks, and twelve Staff Vehicles. In addition, this budget will provide new Mobile Data Terminals, Patient Care Devices, and software for medical and fire reporting. For the Cancer Reduction Initiative, this budget will provide an isolated laundry room for contaminated (dirty) turnouts with additional washers/extractors/dryers and a carport to store the PPE Van at Station 115.

#### FY21/22 Member Fee

This fiscal year shows a transition between a few service area and direct members. Alta became a member of the UFSA and both Riverton and Herriman transitioned to Direct Members effective January 1, 2021. With the proposed 3.5% overall increase to the Member Fee, the following chart displays the breakdown for each member.

FY21/22	COTTONWOOD HEIGHTS	HOLLADAY	HERRIMAN	RIVERTON	UFSA	TOTAL
Number of stations with "first due"	3.00	4.00	3.00	4.00	21.00	
Proportional # of stations	1.71	1.04	1.78	2.13	17.33	24.00
Percent of total member fee	6.85%	4.47%	7.74%	9.26%	71.69%	100.00%
Member Fee for FY21/22	\$4,018,105	\$2,620,964	\$4,539,081	\$5,431,622	\$42,062,996	\$58,672,768
Percent Increase from FY20/21	3.02%	1.73%	7.53%	1.50%	3.50%	3.50%
Cost Increase from FY20/21	\$117,727	\$44,500	\$317,809	\$80,096	\$1,423,971	\$1,984,104
Difference from 3.5%	(\$18,786)	(\$45,676)	\$170,065	(\$107,207)	\$1,605	\$0

The fee for each member is dependent on the number of stations and the staffing level of the heavy apparatus assigned to those stations (3 or 4 person). When first due areas overlap between members, the percentage of emergency incidents within the member's portion of the first due area, over a three-year period, determines the percentage of that member's use of the heavy apparatus assigned to that station. Ambulances are a regional asset with the cost shared equally among all members.

Holladay and Cottonwood Heights saw a slight shifting of the proportional call volume from these municipalities to the UFSA. This resulted in a slight decrease for these two municipalities and a slight increase for the UFSA.

Herriman's growth and corresponding increase in emergency incidents in Station 103 and 123's first due area is the primary driver for the shifting of cost from Riverton and UFSA to Herriman for the Member Fee. For the three stations serving Herriman, the proportional use for Herriman was 1.68 stations in 2017 compared to 1.86 in 2020.

The total call volume remains within the capability of the crews assigned, however, between 2017 and 2020, Herriman's call volume for Station 123 increased by 62.8% and by 45.9% for Station 103. During that same period, Riverton saw a 26.4% decrease in call volume for Station 123 and UFSA experienced a 32.1% decrease in call volume for Station 103. The three-year smoothing will transition more of the cost for these two stations to Herriman over time.

#### **Public Budget Meetings**

#### Benefits and Compensation: February 18, 2021, and March 25, 2021

- Staff presented Health Insurance information and proposed wage increases, including a pay restructure for Mechanics and Fire Prevention.
- The Benefits and Compensation Committee recommended a 2% wage increase in VEBA instead of a 1.2% wage increase and the pay restructure for both Mechanics and Fire Prevention.

#### Finance Committee: April 15, 2021, and May 6, 2021

- Chief Petersen presented the Budget Message and CFO Hill provided an overview of the budget to Finance Committee Members at the April Meeting
- Staff walked the Finance Committee through each portion of the proposed budget at the May meeting providing opportunity for discussion.
- The Finance Committee recommended the proposed budget with the additional \$22,500 for Advanced EMT Training and \$10,046 for additional Civilian COLA increases. These amendments were funded by the increased transport rates that were approved by the Utah Bureau of EMS with no impact to the Member Fee.

#### • Board of Directors: May 18, 2021 @ 0730 hrs.

- o The Finance Committee and Chief Petersen presented the recommended budget to the Board of Directors.
- The Board of Directors adopted the Tentative Budget with the recommendations made by the Finance Committee.

#### Board of Directors: June 15, 2021 @ 0730 hrs.

- The Fire Chief proposed three amendments to the tentative budget; Replacement of the Storage Area Network, additional funding for Lateral Paramedic / Firefighter hiring; and reduction of fund balance to 7.8% to fund the resolution of liability claims adopted at the May 18 Board of Directors meeting.
- A Public Hearing was held, and the Board of Directors adopted the Final Budget with the proposed amendments.

#### Closing

This budget has been prepared to provide a long-term sustainable service delivery plan. This budget ensures operational needs are met as UFA continues to effectively provide emergency response and life safety services, while remaining receptive to our patrons and the current economy.

I encourage you to review this budget to learn more about your fire and rescue services. Our leadership team has taken ownership of their portion of the budget and would be pleased to discuss their goals and priorities with you at any time. We take pride in providing you with essential services that focus on changing lives for the better in the communities we serve.

Respectfully,

#### Dan Petersen

Fire Chief / Chief Executive Officer

# TABLE OF CONTENTS

1- Introduct	tion and Profile	
1-1	Overview of UFA	1
1-2	Board of Directors	3
1-3	UFA Subcommittees	
1-4	UFA Liaisons	
1-5	Command Staff	
1-6	Organizational Chart	
1-7	Geographical Map	
1-8	2020 Year End Review & Accomplishments	У
2- Finance B	Budget Message	
2-1	Finance Budget Message	
2-2	FY21/22 UFA Fee Schedule	
3- Strategic	Plan	29
4- Member F	Fee & Weighted Voting	
4-1	Member Fee System Description	48
4-2	Service Demand Proportioning Among Members	50
4-3	Proportioning Service Maps	
4-4	FY21/22 Member Fee Breakdown by Station	
4-5	FY21/22 Member Fee Chart	
4-6	Weighted Voting	
	gency Transport	59
6- Office of	the Fire Chief	
6-0	Biography of Chief Dan Petersen	
6-1	Information Outreach	
6-2	Emergency Management (Special Revenue Fund)	75
7- Administra	ation & Planning	
7-0	Biography of Assistant Chief Riley Pilgrim	
7-1	Administration	
7-2	Human Resources	103
8- Finance		
8-0	Biography of CFO Tony Hill	
8-1	Finance	113
9- Emergeno		100
9-0	Biography of Assistant Chief Steve Higgs	
9-1	Emergency Operations	
9-2 9-3	Special Operations	
9-4	Emergency Medical Services (EMS)	
9-5	Urban Search & Rescue (USAR)	
9-6	Wildland & Camp Williams (Enterprise Fund)	
10- Support	·	
10-3000011	Biography of Assistant Chief Dominic Burchett	189
10-1	Logistics	
10-2	Information Technology	
10-3	Fire Prevention	
10-4	Special Enforcement	228
11- Capital F	Replacement Funds	
11-1	Fire Capital Replacement	234
11-2	Fire Capital Replacement Plan	
11-3	Emergency Management Capital Replacement	248
12- Append	ix 1: Glossary	249
	ix 2: Compensation & Benefits	
13-1	Compensation & Benefits	255
13-2	FY21/22 Pay Plans	
13-3	Wage Comparable Tables	
10 4		
13-4	Job Classification Review – Civilian Positions	294



#### GOVERNMENT FINANCE OFFICERS ASSOCIATION

# Distinguished Budget Presentation Award

PRESENTED TO

# **Unified Fire Authority**

Utah

For the Fiscal Year Beginning

July 1, 2020

Executive Director

Christopher P. Morrill

## INTRODUCTION & PROFILE



Overview of UFA

Board of Directors

**UFA Board Subcommittees** 

**UFA** Liaisons

Command Staff

Organizational Chart

Geographical Map

2020 Accomplishments, Wicked Issues, and Initiatives

# OVERVIEW OF UFA

UFA is Utah's largest fire agency with 694 employees serving an estimated 430,000 residents in 15 municipalities and unincorporated Salt Lake County. The UFA provides service to all unincorporated areas of Salt Lake County and one municipality (Eagle Mountain) is located in Utah County.

The UFA is a full-service fire agency, providing fire suppression, advanced life support, first response and transport, rescue, hazardous materials, bomb response, fire investigation, code enforcement, hazardous materials inspections, and Emergency Management for all of Salt Lake County. UFA is the sponsoring agency of Utah Task Force 1, one of 28 FEMA Urban Search and Rescue Teams in the nation, provides Fire Management services for Camp Williams and emergency response for the Utah Data Center.

UFA operates as an independent fire authority under the direction of a 17-member Board of Directors. Each of the municipalities appoints one elected official from their municipality to serve on the UFA Board of Directors with the exception of Salt Lake County who can appoint two elected officials.

The UFA Command Staff is comprised of the Fire Chief/CEO, Chief Legal Officer, Chief Financial Officer, Assistant Chief of Administration and Planning, Assistant Chief of Emergency Services, Assistant Chief of Support Services, Communications Director, Human Resources Director, Fire Marshal, and the Operations Chief.

Of the 694 employees; 443 are full-time sworn firefighters, 57 are full-time civilian, 130 are "Emergency Medical Service (EMS) Only" part-time ambulance Emergency Medical Technicians (EMTs) and Paramedics, 50 are seasonal wildland firefighters, and the remaining 14 are part-time civilian employees. With the adoption of this recommended budget, the UFA will hire an additional nine full-time firefighters.

In 2020, UFA responded to 31,226 emergency incidents (10% increase) with 59,056 unit responses (4.6% increase) from 24 fire stations. UFA staffs 17 engine companies, 7 ladder companies, 13 ambulance crews (nine during the night), and 3 Battalion Chiefs every day. All crews have the training and equipment to mitigate the problems in their area, however, three fire stations specialize in hazardous materials, two in heavy rescue, four in water rescue, and one serves as the wildland duty officer with the authority to call for larger state assets, such as initial attack aircraft.

In 2020, Fire Prevention inspected 4,625 occupancies (4.3% increase); Special Enforcement investigated 197 fires (26% increase) and made 10 arrests; Information Outreach supported 153 community events (29% decrease) and 312 fire station tours (71% decrease). Our activity in the community was significantly curtailed by the yearlong pandemic.

#### History of UFA

On November 21, 1921 Salt Lake County Fire Department was formed under the direction of Chief Albert Marriott. Throughout the department's history, members have worked to enhance fire service and improve service delivery to the residents of the Salt Lake Valley. The department was instrumental in helping with the development and design of the first water carrying engines to be used in the Midwest, and for instituting an ambulance service to address the need for rapid transport to the hospital.

Salt Lake County Fire continued to grow, transform, and solidify through the decades. During the 1970's, the department certified all employees as EMTs. A few years later, the department participated in some of the first Paramedic training offered by sending nine Firefighters to Los Angeles, helping pioneer the Paramedic program for the State of Utah. Over the next several years, the department introduced multiple specialized response teams such as HazMat, Heavy Rescue and Wildland Teams.

# OVERVIEW OF UFA

Discussions for the formation of a unified fire department within the Salt Lake Valley began in 1998. For many years, Salt Lake County Fire provided emergency services to several contract cities in addition to the Unincorporated Salt Lake County. While each city appreciated the service delivery of the County Fire Department and wanted expand the relationship, problems existed within the relationship as well. There was no direct avenue for the elected officials of their respective cities to vote on current issues or budget proposals, and changes in the service package for one city periodically affected another city detrimentally. These issues, in addition to administrative concerns for the ability to develop and carry out long-term planning, added to the need to move the department in a different direction.

In September 2003, each of the respective mayors came together, with the voting approval of their councils, and signed a 50-year agreement creating the Unified Fire Authority. In 2004, the Fire Department ceased operating as a department within Salt Lake County Government and became the Unified Fire Authority (UFA), a quasi-governmental organization. At the same time, Salt Lake County leaders worked within the Utah State Legislature to make changes to laws regarding the creation of a Fire District. Once the legal issues were resolved, the County Council took steps to create a Fire District for the unincorporated areas of the County. Unified Fire Service Area (UFSA), a special service area that pays for its services with a property tax, was formed and quickly joined the UFA.

Don Berry served as the Fire Chief for Salt Lake County since 1993 and became the UFA's first Fire Chief. Chief Berry successfully led the transition from the County to the Independent Fire Authority. Chief Berry successfully gained support from a newly formed Board of Directors and began long term planning for the needs of the service area laying the groundwork for the construction of several fire stations and the addition of the cities of Midvale and Eagle Mountain to the UFA.

Deputy Chief Michael Jensen assumed the role of Fire Chief in 2011 and continued implementing the planning established by Chief Berry, completing the construction of the final stations in this wave of growth. In 2016, several challenges with Chief Jensen's leadership were identified and reported on by local media. In addition, the Utah State Auditor initiated a formal Audit of the organization. By mid-2016, the four top administrators were no longer employed with the UFA.

Assistant Chief Mike Watson was appointed as the interim Fire Chief in July of 2016. Interim Chief Watson began communicating with the organization and reestablishing trust while the Board conducted a search for a new Fire Chief. The State of Utah released their report in January 2017 with 51 findings resulting in 126 recommendations to correct the deficiencies identified. During this period of unrest, the City of Draper elected to leave the UFA and form its own Fire Department.

In January of 2017, Dan Petersen was appointed as the Fire Chief/CEO. Chief Petersen was the first Fire Chief hired from outside the organization. Chief Petersen came to Utah after a 38-year career in Oregon with the last six serving as a Fire Chief / CEO of an independent Fire District. Chief Petersen immediately began reestablishing trust with the employees, the Board of Directors, and the communities. All recommendations identified in the audit were completed by the end of 2018. The UFA adopted a new model for assessing member fees, an award-winning budget, a community based strategic plan and an employee development plan to help establish a sustainable future for service to the community.

In April 2020, a revised and restated Interlocal Agreement was adopted by the governing bodies of all member agencies. This agreement replaced the 2004 agreement and clarified the scope of services provided, defined the governance and administration, reduced Salt Lake County from three to two positions on the Board of Directors, and adopted weighted voting using 50% population and 50% of the Member Fee percentage. The agreement also refined the process for withdrawal and admission of new parties.

# UFA BOARD OF DIRECTORS



**Alta Town** Harris Sondak



**Copperton Township**Kathleen Bailey



**Eagle Mountain City**Tom Westmoreland



**Herriman City**Jared Henderson



**Kearns Township** Chrystal Butterfield



Midvale City Robert Hale



**Riverton City** Sheldon Stewart



**Salt Lake County**Dea Theodore



**Brighton Town**Dan Knopp



Cottonwood Heights
City
Mike Peterson,
Vice Chair



Emigration Canyon Township Gary Bowen



Holladay City Rob Dahle



**Magna Township** Trish Hull



**Millcreek City**Jeff Silvestrini



**Salt Lake County**Catherine Kanter



**Taylorsville City**Kristie Overson



**White City Township**Allan Perry, Chair

# UFA SUBCOMMITTEES

Compensation and Benefits

Gary Bowen

Robert Dahle, Committee Chair

Robert Hale

Trish Hull

Kristie Overson

Mike Peterson

Jeff Silvestrini

Sheldon Stewart

Finance

Kathleen Bailey

Robert Dahle

Robert Hale

Jared Henderson

Allan Perry

Mike Peterson

Jeff Silvestrini

Harris Sondak

Sheldon Stewart, Committee Chair

Governance

Gary Bowen

Catherine Kanter

Kristie Overson

Jeff Silvestrini, Committee Chair

Tom Westmoreland

Legislative

Heather Anderson

Rachel Anderson

Kathleen Bailey

Gary Bowen

Dominic Burchett

**Dusty Dern** 

Nile Easton

Mike Greensides

Robert Hale

Steve Higgs

Tony Hill

Trish Hull

Catherine Kanter

Layne Hilton

**Brad Larson** 

Clint Mecham

Darren Park

Dan Petersen, Committee Chair

Riley Pilgrim

Steve Quinn

**Brian Roberts** 

Jeff Silvestrini

Ashley Spatafore

Dave Spatafore

Sheldon Stewart

Jay Torgersen

Cyndee Young

# UFA LIAISONS

Alta Town Jay Torgersen, Division Chief

Brighton Town
Dusty Dern, Operations Chief

Copperton Metro Township Ed Walden, Paramedic

Cottonwood Heights City Riley Pilgrim, Assistant Chief

Eagle Mountain City Embret Fossum, Battalion Chief (interim)

Emigration Canyon Metro Township Michael Conn, Captain

Herriman City
Anthony Widdison, Division
Chief

Holladay City Dan Brown, Captain Kearns Metro Township Wade Russell, Battalion Chief

Magna Metro Township Steve Prokopis, Battalion Chief

Midvale City
Brad Larson, Division Chief

Millcreek City
Duane Woolsey, Battalion Chief

Riverton City
Wade Watkins, Division Chief

Salt Lake County
Clint Mecham, Division Chief
Tony Hill, Chief Financial Officer

Taylorsville City Richard Rich, Captain

White City Metro Township Ken Aldridge, Captain

# UFA COMMAND STAFF

Fire Chief
Dan Petersen

Executive Assistant Cyndee Young

Chief Legal Officer
Brian Roberts

Chief Financial Officer
Tony Hill

Assistant Chief – Support Services Dominic Burchett

Assistant Chief – Emergency Services Stephen Higgs

Assistant Chief – Administration & Planning Riley Pilgrim

Director of Communications
Nile Easton

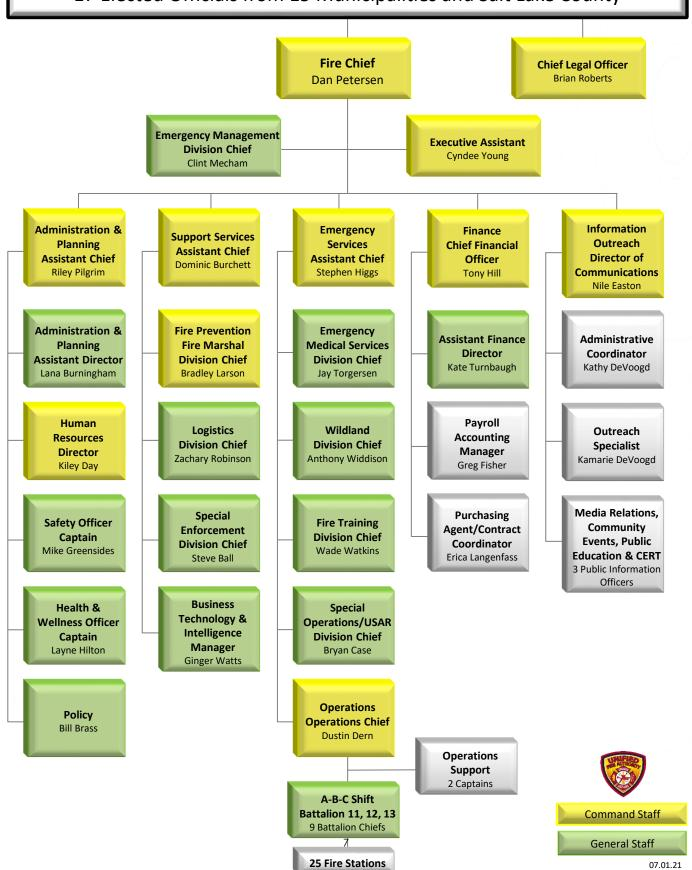
Operations Chief
Dustin Dern

Fire Marshall Brad Larson

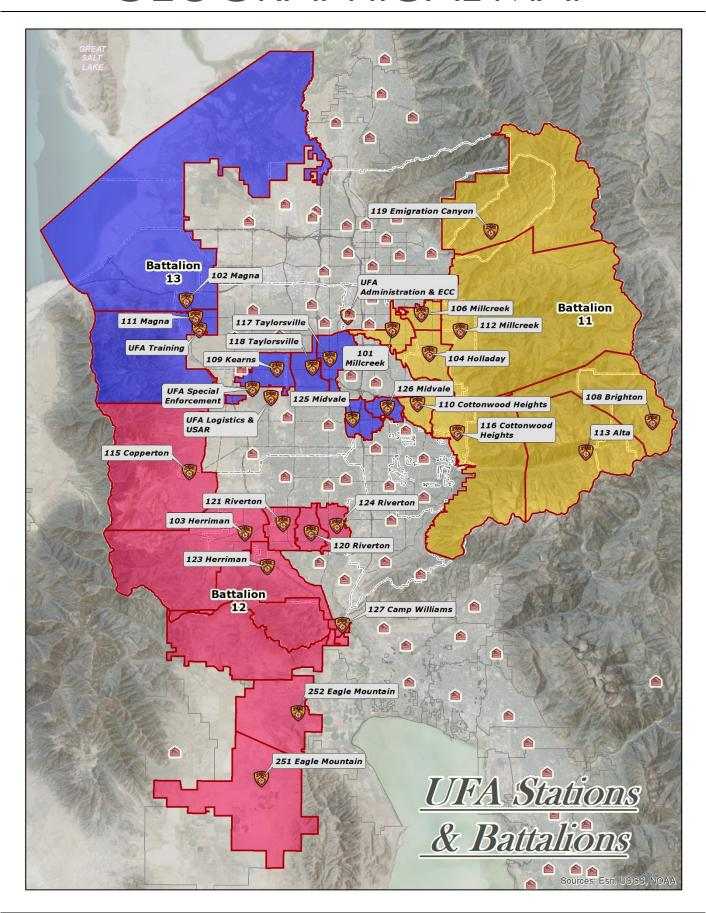
Human Resources Director Kiley Day

#### **Unified Fire Authority Board**

17 Elected Officials from 15 Municipalities and Salt Lake County



# GEOGRAPHICAL MAP





#### 2020 Accomplishments, Wicked Issues, and Initiatives

The UFA continued to make significant advances in 2020. This document represents the progress on the strategic goals, statistics related to services provided, existing wicked issues, and 2021 key initiatives.

#### GOAL 1 - Best Practices

Establish best practices that ensure UFA is operating effectively and efficiently to both minimize the risks in the community and provide value for our member agencies.

- Implemented measures to maintain staffing and provide appropriate PPE during a Pandemic that lasted for nine of the 12 months. The first phase of vaccines was issued for B Shift and day staff at the end of December with 147 out of 153 taking the vaccine.
- Established a COVID IMT beginning in March to manage the impacts of the pandemic providing information and guidance to all UFA staff throughout the year.
- Received the Distinguished Budget Presentation Award from GFOA for the third consecutive year
- Adopted a full set of Board Policies that establish exclusive control for the Board of Directors on policy matters for the UFA
- Approved nine additional Firefighter positions to complete the transition of all nine 24-hour ambulanced staffed with full time Firefighters. Training begins February 2021.
- Restructured the Operations leadership to a single 40-hour Operations Chief with three on duty Battalion Chiefs each day
- Implemented a minimum fitness standard with a three-year phase in period. All operational personnel walked through the evaluation in 2020.
- VECC Fire Agencies and Sandy City Fire began a trial period for a dropped border Automatic Vehicle Location dispatch model for most resources.
- Improved the ISO rating from a Class 3 to a Class 2, saving on insurance costs for our communities.
- Implemented "Darkhorse" software to effectively analyze the station construction plan. The software measures the impact of variety of options now and 30 years into the future.
- Approved a policy on withdrawal from the UFSA that allowed two cities to transition from UFSA to a direct contract member in a positive healthy manner.
- VECC was successful in placing a new Computer Aided Dispatch platform that is now common for all fire agencies in Salt Lake County.
- Significant progress on the operational guidelines with 13 completed and another 10 in draft form.
- Able to maintain our proficiency requirements for fire and ems during a challenging year
- Provided significant assistance to Salt Lake County to assist in their responsibilities in managing the Pandemic.

## GOAL 2 - Capital Plan

Establish a realistic long-range capital plan to maintain and replace UFA fleet, facilities, and equipment.

- The formal Capital Plan was adopted by the UFA Board of Directors with the FY18/19 Budget and is updated each fiscal year projecting the needs for the next 10 to 12 years.
- Received a \$1.9 million grant from Utah Division of Emergency Management and FEMA for earthquake hazard mitigation of fire stations and an additional \$114,558 for emergency generators.
- Sales of surplus capital equipment generated an additional \$176,358 for the Capital Fund
- Billing for equipment during UFA EMAC deployments generated a total of \$379,879 for the Capital Fund.
- Supported UFSA efforts to rebuild stations by hiring an architect, designing the small and large stations, and the purchase of a home to operate Medic Engine 112 from during reconstruction



#### 2020 Accomplishments, Wicked Issues, and Initiatives

## GOAL 3 – Culture and Pride of Ownership

Ensure that UFA staff continue to value the importance of being nice, competent and professional when engaging with the community.

- Hosted a workshop on "Compassionate Leadership" by Professor Bendersky from UCLA for the 2020 Captain Boot Camp and a separate presentation for UFA Leadership.
- Conducted visits by the Fire Chief to all Battalions and Divisions and continued to publish "Questions for the Chief" videos, pod casts, and Command Staff Highlights
- Assistant Chief Pilgrim elected to the Board of Directors for the Utah Fire Chiefs Association
- Chief Petersen elected as the Chair for the VECC Board of Trustees, guided the hiring a new Executive Director for the Center and a transition to a common CAD for all Salt Lake County

#### GOAL 4 – Professional Development

Ensure personnel are provided a clear picture of what constitutes exceptional performance for their current position and identifies professional growth opportunities to prepare for future positions in the UFA.

- Administered a Captain "Boot Camp" and a promotional exam to update the promotional register for Captain.
- Six UFA Firefighters attended the classroom portion of Paramedic School
- Hosted an All-Hazards Division / Group Supervisor training for all Battalion Chiefs
- Selected two Assistant Chief's after the retirement of two long term employees, both are receiving executive coaching from CenterPoint

## GOAL 5 – Stakeholder Engagement

Ensure UFA is providing meaningful communication and interaction with stakeholders to establish partnerships in the reduction of risk and to provide increased opportunities for them to engage in discussions on service delivery.

- Established a working municipal report through Interra to improve the Liaison reporting to each of the Municipalities
- Engaged with stakeholders over several weeks to conduct a SWOC analysis in preparation for the revised strategic plan
- Municipalities shared their CARES funding to assist in filling vacancies and purchasing PPE to manage the impact of the Pandemic. A total of \$718,000 was received.
- Adjusted our engagement with the community to maintain contact during the pandemic, drive by Birthday parties as an example
- Successfully received approval from all municipality governing bodies for the revised and restated Interlocal agreement.
- Coordinated with hospital partners to engage UFA EMS personnel with hospital personnel in areas related to training, patient outcomes and improving overall service delivery



## 2020 Accomplishments, Wicked Issues, and Initiatives

## GOAL 6 - Employee Investment

To value human capital and ensure the well-being of our personnel.

- Created a new Health and Wellness Officer position who works full time counseling and assisting our personnel in their behavioral health
- Began a behavioral health assessment program through the University of Utah to establish a baseline and provide initial treatment for our personnel. In addition, the University will use the information as part of a research program to improve the health of Firefighters.
- Modified our EAP program to provide a tailored program for first responders and their families.
- Employees received approval in December for a mid-budget wage increase on January 1, 2021 to maintain the "Top 3" position in wages after a six month delay due to concerns of the Pandemic's impact on the economy
- Reduced the number of years for employees to reach the top step from 11 to nine.

#### 2020 Statistics

- **31,226** Total Emergency Incidents (10% increase from 2019)
- **59,056** Total Unit Emergency Responses (4.6% increase from 2019)
- **4,625** Total Fire Inspections (4.3% increase from 2019)
- 197 Special Enforcement Fire Investigations (26% Increase from 2019) with 10 Arrests
- **96** Special Enforcement Explosives-Related Responses (113% increase from 2019)
- 104 SWAT Paramedic Deployments (35% increase from 2019)
- 153 Total Community Events staffed with UFA personnel (29% decrease from 2019)
- 312 Station Tours or drive by tours (71% decrease from 2019)
- 139 Wildland Deployments in nine states with \$3.1 million in billing (178% increase from 2019)
- 7 US&R Deployments. Two hurricanes, four tropical storms, one wildfire, and one earthquake with a total of 180 persons deployed.
- **5** EMAC Deployments. Three for California and two for Oregon: 35 Firefighters total
- **9** ECC Activations. Pandemic since March 20, COVID Positive for Cruiser event, severe weather event, Magna earthquake, civil unrest, Parley's fire, straight line wind event, Neff's canyon fire, and the Vice President Debate.
- 6 Firefighters Completed classroom portion of Paramedic Training
- 31 Firefighters Completed Recruit Camp in 2020
- **36** New Firefighters Hired for 2021 Recruit Camp
- **264** National Registry EMT License renewals
- 17 Promotions: 2 Assistant Chiefs, 1 Operations Chief, 1 Division Chief, 1 Battalion Chief, 3 Captains, 2 Staff Captains, 6 Engineers, and 1 Paramedic
- **35** Part-Time EMS Staff hired with 15 of those Paramedics



#### 2020 Accomplishments, Wicked Issues, and Initiatives

## 2020 Municipality Survey

- Staff conducted a survey for all elected officials and municipal administrators in UFA areas. This survey mirrored the 2018 survey:
- **86.4%** have a <u>very favorable</u> impression of the UFA compared to 75.3% in 2018
- **87.9%** feel <u>very confident</u> that the firefighters in their area are able to take care of the emergencies in their community compared to 44.2% in 2018
- **93.2%** feel the UFA personnel working in the stations are responsible to them and the community compared to 81.8% in 2018. (6.8% said probably so for a total of 100%)
- **91.5%** feel the UFA Liaison is responsive to them and the community compared to 81.8% in 2018 (6.8% said probably so for a total of 88.6%)
- **75.8%** feel UFA's executive leadership is responsive to them and the community compared to 66.2% in 2018. (19% said probably so for a total of 94.8%)
- **74.5%** believe the services UFA provides are worth the taxpayer dollars compared to 66.2% in 2018. (16.9% said probably so for a total of 91.4%)
- **66.1%** <u>strongly agree</u> that UFA feels like my local fire department compared to 62.3% in 2018. (23.7% somewhat agree for a total of 89.8%)

#### Wicked Issues

- The Pandemic. What will the new normal look like and when does it start?
- Finding the right path to truly help our sworn personnel with their behavioral health
- Paramedics are promoting or retiring faster than can be replaced, UFA will need more new Paramedics over the next several years to maintain ALS delivery
- Potential reduction of the Recreation Fee from Salt Lake County by \$1.2 million due to the incorporation of Brighton.

# 2021 Key Initiatives

- Adopt new action items through the budget process to support the goals and initiatives identified in the 2021-23 Strategic Plan and completion of the Standards of Cover
- Focus on the key initiatives identified in the strategic plan related to enhanced leadership, improved emergency services delivery, improved community involvement, and improve behavior health
- Work close with the VECC Fire Agencies and Sandy Fire to refine the closest forces / AVL agreement to be sure it improves service to our communities
- Support the UFSA plan for six new stations and the seismic retrofit of 13 stations
- Encourage existing employees to become Paramedics and consider applying the lateral hire policy to increase the number of Paramedics at an equal or faster rate than promotions and retirements at this rank.

# FINANCE BUDGET MESSAGE



Finance Budget Message FY21/22 UFA Fee Schedule



# UNIFIED FIRE AUTHORITY

TO: Board of Directors

FROM: Tony Hill, CFO

Kate Turnbaugh, Assistant Finance Director

SUBJECT: Finance Division 2021/22 Budget Message

DATE: June 15, 2021

We are pleased to present to you the Finance Division budget message for the 2021-2022 fiscal year (FY21/22) proposed budget for Unified Fire Authority (UFA). As mentioned by Chief Petersen, this budget has been prepared in accordance with the Uniform Fiscal Procedures Act for Cities (UCA 10-6) as approved by Interlocal Agreement. This budget was also prepared following UFA Policy and Procedure, Volume 1, Chapter 4, Section 9 – Budget Process, approved by the Board of Directors on April 27, 2017. Read along with Chief Petersen's budget message, this message will provide some important financial information that is intended to provide you with a picture of UFA's financial health. We hope you will find it helpful as you review this proposed budget.

This proposed budget is structurally balanced for each fund, with projected fund balances at or above the minimum reserve required by state law and UFA policy.

#### **Key Economic Factors**

UFA is the largest fire department in the State of Utah. The effects of the coronavirus pandemic are widespread and are still being felt in UFA's response area. Luckily, the entities that make up UFA's service area have widely developed and diverse economic sectors that aided in the recovery. Utah's construction market remained strong during the pandemic and our state continues to have unemployment rates well below the national average. The infusion of CARES money provided UFA by its members helped meet the increased need for service, equipment, and employee leave brought on by coronavirus. Because of the uncertainty at the time the FY20/21 budget was being adopted, the UFA put all employee market adjustments on hold. Because of the resiliency of the Utah economy, the UFA Board was able to provide all sworn employees a market adjustment in January 2021.

#### Budget Process & Calendar

This budget was developed and organized by each UFA division. Each of the division managers has been given the responsibility to develop their budget; as such they have defined their purpose, written a division budget message, identified their accomplishments, performance measures, action items for next year, and defined their organizational chart. These division managers are prepared to discuss their budget requests during the presentation of the budget.

When budget amendments are required during the fiscal year, UFA amends the budget in accordance with its Budget Process policy and Utah state code by holding a public hearing to consider proposed amendments, followed by Board resolution.

The process to develop the budget is months in the making as shown in the budget calendar below:

Date(s)	Description
December 10, 2020	Budget kick-off meeting with divisions
December 10, 2020	Budget documentation sent to divisions
February 1 – February 5, 2021	Division budget preview/preparation meetings with Finance
February 18, 2021	Compensation & Benefits Committee – Initial insurance renewal presentation from Gallagher Benefit Services and preliminary wage and benefit discussion
February 22 – March 5, 2021	Division budget meetings with Fire Chief and budget committee
March 25, 2021	Compensation & Benefits Committee – Final insurance renewal presentation from Gallagher Benefit Services and final wage and benefit discussion
April 15, 2021	Finance Committee - Fire Chief presents FY21/22 Proposed Budget
April 20, 2021	FY21/22 budget update at Board meeting
May 6, 2021	Finance Committee - Division budget presentations. Finance Committee approves FY21/22 budget and forwards recommendation to the UFA Board.
May 18, 2021	Board adopts FY21/22 Tentative Budget at Board meeting (Public Hearing)
June 15, 2021	Board adopts FY21/22 Final Budget at Board meeting (Public Hearing)

## FTE Summary

Below is a table showing our FTE history as well as the FY21/22 proposal.

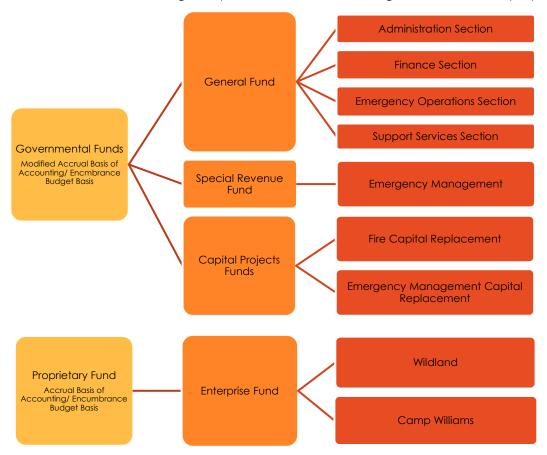
	FY19/20		FY20/21		FY21/22		FY21 to FY22 CHANGE	
	Sworn	Civilian	Sworn	Civilian	Sworn	Civilian	Sworn	Civilian
General Fund								
Special Enforcement	5.0	0.0	5.0	0.0	5.0	0.0	0.0	0.0
USAR	3.0	2.0	3.0	2.0	3.0	2.0	0.0	0.0
Finance	0.0	9.0	0.0	9.0	0.0	9.0	0.0	0.0
Fire Operations	391.0	0.0	399.0	0.0	403.0	0.0	4.0	0.0
Fire Prevention	9.0	2.0	10.0	2.0	11.0	2.0	1.0	0.0
Human Resources	0.0	3.0	0.0	3.0	0.0	4.0	0.0	1.0
Fire Training	4.0	1.0	4.0	1.0	4.0	1.0	0.0	0.0
Information Technology	0.0	0.0	0.0	0.0	0.0	4.0	0.0	4.0
EMS	8.0	3.0	6.0	3.0	6.0	3.0	0.0	0.0
Information Outreach	3.0	2.0	3.0	3.0	3.0	3.0	0.0	0.0
Logistics	4.0	15.0	3.0	16.0	3.0	13.0	0.0	(3.0)
Administration	4.0	9.0	5.0	8.0	6.0	6.0	1.0	(2.0)
Total General Fund	431.0	46.0	438.0	47.0	444.0	47.0	6.0	0.0
Wildland Fund								
Wildland Operations	2.0	1.0	2.0	1.0	8.0	1.0	6.0	0.0
Camp Williams	1.0	0.0	1.0	0.0	1.0	0.0	0.0	0.0
Total Wildland Fund	3.0	1.0	3.0	1.0	9.0	1.0	6.0	0.0
Emergency Management	5.0	7.0	5.0	7.0	4.0	7.0	(1.0)	0.0
UFA TOTAL	439.0	54.0	446.0	55.0	457.0	55.0	11.0	0.0

The total FTE count is going up 11.0 FTE's over last year in the adopted budget:

Fund	Description	New FTE
General Fund	Firefighters	6.0
General Fund	Fire Inspector	1.0
General Fund	HR Analyst	1.0
General Fund	Battalion Chief	(1.0)
General Fund	Data Analyst	(1.0)
Wildland Fund	Squad Boss (Variable)	6.0
<b>Emergency Management Fund</b>	Captain	(1.0)
	Total (Sworn & Civilian)	11.0

#### **UFA Fund Structure**

A fund is a grouping of related accounts that is used to maintain control over resources that have been segregated for specific activities or objectives. UFA uses fund accounting to ensure and demonstrate compliance with finance-related legal requirements. UFA uses both governmental and proprietary funds.



Note: UFA's budgetary basis differs from GAAP due to encumbrance accounting. The differences are comprised of encumbrances included as expenditures for budgetary purposes (for goods/services not received until after the current fiscal year) and encumbrances excluded as expenditures for budgetary purposes (for goods/services not received until after the prior fiscal year).

Below is a bird's eye view of the relationship between fund types, revenue sources, expenditures, and divisions:

	General Fund	Special Revenue Fund	Capital Projects Funds	Enterprise Fund
Major Funds included:		Emergency Management (EM)	Fire Capital Replacement EM Capital Replacement	Wildland
Revenue Sources	Member fees Ambulance fees Canyon Recreation fees Other fees for services Grants & contributions Reimbursements & rent Investment income Transfers from other funds	County EM fees Grants Investment income	Transfers from other funds Proceeds from sale of assets Investment income	State reimbursements Service contract Grants Transfers from other funds
Expenditure Classifications	Personnel Operations General & Administrative Debt Service Capital Outlay	Personnel Operations General & Administrative Debt Service Capital Outlay	Operations General & Administrative Capital Outlay	Personnel Operations General & Administrative Debt Service Capital Outlay
Divisions	Administration Human Resources Special Enforcement Information Outreach Finance Emergency Operations Special Operations Training EMS Logistics Information Technology Prevention USAR	Emergency Management		Wildland Camp Williams

Governmental funds are used to account for essentially the same functions reported as governmental activities in the government-wide financial statements. However, unlike the government-wide financial statements, governmental fund financial statements focus on near-term inflows and outflows of spendable resources, as well as on balances of spendable resources available at the end of the fiscal year. UFA maintains four governmental funds:

- General Fund the main operating fund of UFA, used for all financial resources not accounted for
  in other funds. All general revenues and other receipts that are not restricted by law or contractual
  agreement to some other fund are accounted for in this fund. General operating expenditures,
  fixed charges, and capital improvement costs that are not paid through other funds are paid from
  this Fund. The General Fund includes the following divisions:
  - Administration
  - Human Resources
  - Special Enforcement
  - Information Outreach
  - o Finance
  - Emergency Operations
  - Special Operations

- Training
- o EMS
- Logistics
- Information Technology
- Prevention
- Urban Search & Rescue (USAR)
- **Emergency Management Fund** a special revenue fund used to account for funds received and expended for the operation of the Emergency Management function for Salt Lake County.
- **Fire Capital Replacement Fund** a capital projects fund used to account for funds received and expended for UFA's Fire Capital Replacement plan.
- Emergency Management Capital Replacement Fund a capital projects fund used to account for funds received and expended for UFA's Emergency Management Capital Replacement plan.

Proprietary funds (also referred to as "enterprise funds") are used to account for operations that are financed and operated in a manner similar to private business enterprises where the intent of the governing body is that the costs (expenses, including depreciation) of providing goods or services to the general public on a continuing basis be financed or recovered primarily through user charges; or where the governing body has decided that periodic determination of revenues earned, expenses incurred and/or net income is appropriate for capital maintenance, public policy, management control, accountability or other purposes. UFA currently operates a single enterprise fund:

- Wildland fund this fund is used to account for funds received and expensed for wildland fire suppression services that are contracted to other governmental agencies. The Wildland Enterprise Fund includes the following divisions:
  - Camp Williams
  - Wildland

#### Fund Balance and Net Asset Summary

	G	eneral Fire	1	Wildland	Er	mergency		ire Capital		1 Capital
		Fund		Fund	Ma	ınagement	Re	placement	Rep	<u>lacement</u>
Projected Beginning Fund										
Balance/Net Assets	\$	10,089,481	\$	600,000	\$	930,000	\$	3,775,000	\$	79,260
Member fees		58,672,768		=		-		-		=
Ambulance Revenue		8,932,546		-		-		-		-
Transfer In		180,726		257,181		-		4,518,380		-
Other Revenue		5,276,340		2,868,154		2,522,644		10,928,525		=
Total Available		83,151,861		3,725,335		3,452,644		19,221,905		79,260
Expenditure Budget		72,691,879		3,130,704		2,341,918		16,896,430		-
Transfers Out		4,775,561		-		180,726		-		-
Net Increase/(Decrease)										
in Fund Balance/Net										
Assets		(4,405,059)		(5,369)				(1,449,525)		
Budgeted Ending Fund										
Balance/Net Assets	\$	5,684,422	\$	594,631	\$	930,000	\$	2,325,475	\$	79,260

Significant changes in fund balance for the FY21/22 budget include:

**General Fund** – fund balance is expected to decrease by \$4,405,059 (44%) as a result of a member fee credit of \$2,495,165, a transfer to the Fire Capital Replacement Fund of \$847,077 in excess of minimum fund balance, and as well as \$1,062,817 use of fund balance (\$1,050,218 for one-time operational purchases provided as a result of FY19/20 underspend as well as \$12,599 for lateral hire training costs).

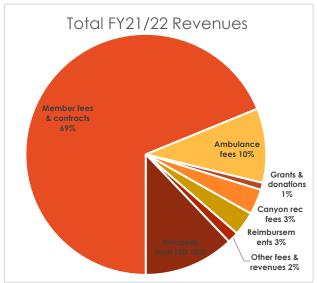
**Wildland Enterprise fund** – net assets are expected to decrease by \$5,369 due to a \$3,141 contribution to net assets in Wildland offset by the usage of net assets by Camp Williams (\$8,510) for the purchase a truck as part of its vehicle replacement plan.

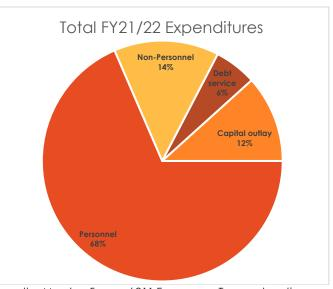
**Emergency Management** – no changes to fund balance are expected in FY21/22 for either the Emergency Management (EM) or EM Capital Replacement funds.

**Fire Capital Replacement fund** – fund balance is expected to decrease \$1,449,525 due to the net effect of interest income (\$20,000), proceeds from sale of assets (\$100,000), and transfers from the General Fund (\$4,518,380), offset by debt service payments (\$5,061,700) and cash purchases to be made totaling \$1,026,205.

## Total UFA FY21/22 Budget by Fund

	General Fund	 Wildland Fund	mergency anagement Fund	ire Capital placement Fund	Mar C	agement Capital Iacement
BEGINNING FUND BALANCE	\$ 10,089,481	\$ 600,000	\$ 930,000	\$ 3,775,000	\$	79,260
REVENUES						
Member fees & contracts	\$ 58,672,768	\$ 622,154	\$ 2,076,203	\$ -	\$	-
Ambulance fees	8,932,546	-	-	-		-
Grants & donations	241,850	168,000	443,441	-		-
SLCo Canyon Protection fees	3,037,591	-	-	-		-
Wildland reimbursements	-	2,078,000	-	-		-
UFSA Management fees	370,750	-	-	-		-
Miscellaneous intergovernmental	335,962	-	-	-		-
Class fees	41,200	-	-	-		-
Permit fees	196,500	-	-	-		-
Miscellaneous fees	39,000	-	-	-		-
Interest	60,000	-	3,000	20,000		-
Proceeds from sale of capital assets/materials	34,500	-	-	100,000		-
Reimbursements	770,091	-	-	-		-
Miscellaneous revenues	148,896	-	-	-		-
TOTAL REVENUES	\$ 72,881,654	\$ 2,868,154	\$ 2,522,644	\$ 120,000	\$	
EXPENDITURES						
Personnel	\$ 61,074,548	\$ 2,543,897	\$ 1,376,042	\$ -	\$	-
Non-Personnel	11,327,470	399,615	965,876	682,905		-
Debt service	188,061	141,192	-	5,061,700		-
Capital outlay	101,800	46,000	-	11,151,825		-
TOTAL EXPENDITURES	\$ 72,691,879	\$ 3,130,704	\$ 2,341,918	\$ 16,896,430	\$	-
OTHER FINANCING SOURCES/(USES)						
Proceeds from issuance of long-term debt	\$ -	\$ -	\$ -	\$ 10,808,525	\$	-
Transfers in	180,726	257,181	-	4,518,380		-
Transfers out	(4,775,561)	-	(180,726)	-		-
NET OTHER FINANCING SOURCES/(USES)	\$ (4,594,835)	\$ 257,181	\$ (180,726)	\$ 15,326,905	\$	-
CONTRIBUTION/(APPROPRIATION) OF NET ASSETS	\$ (4,405,059)	\$ (5,369)	\$ -	\$ (1,449,525)	\$	-
ENDING FUND BALANCE	\$ 5,684,422	\$ 594,631	\$ 930,000	\$ 2,325,475	\$	79,260



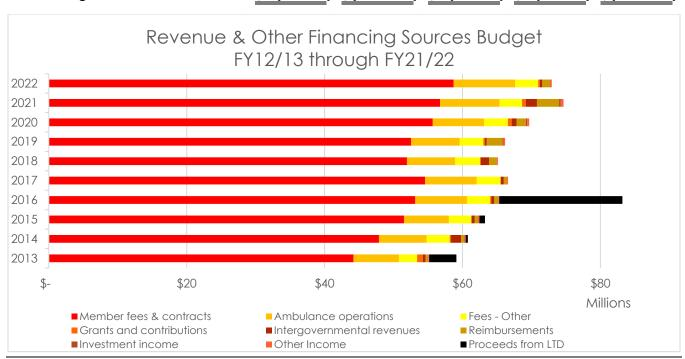


Emergency

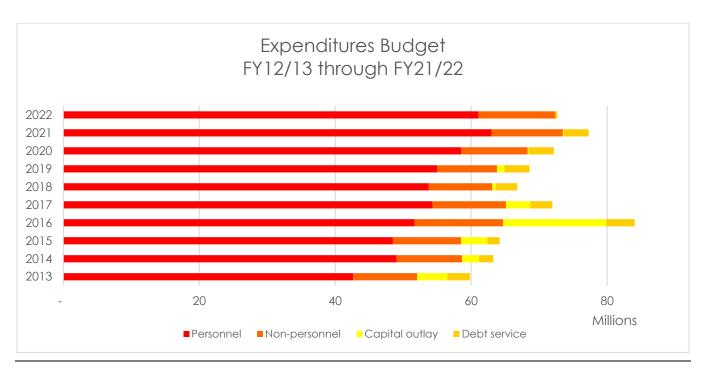
Note: For more information on UFA revenues and expenditures, see the Member Fee and 911 Emergency Transport sections, as well as individual division narratives.

## Ten Year General Fund Budget History

	Final <u>6/30/2013</u>	Final <u>6/30/2014</u>	Final <u>6/30/2015</u>	Final <u>6/30/2016</u>	Final <u>6/30/2017</u>
REVENUES					
Member fees & contracts	\$44,183,567	\$47,884,686	\$51,521,356	\$53,149,681	\$54,574,536
Ambulance operations	6,600,000	6,900,000	6,500,000	7,500,000	7,500,000
Fees - Other	2,639,857	3,363,714	3,241,010	3,380,215	3,429,214
Grants and contributions	808,554	190,477	72,469	139,684	66,848
Intergovernmental revenues	430,572	1,450,000	450,000	450,000	430,796
Reimbursements	299,593	436,000	469,942	509,287	423,472
Rent income	74,950	84,230	82,230	83,000	83,000
Investment income	60,000	65,000	55,000	50,000	50,000
Other income	-	18,220	15,771	10,000	10,000
TOTAL REVENUES	55,097,093	60,392,327	62,407,778	65,271,867	66,567,866
EXPENDITURES					
Personnel	42,638,617	49,045,447	48,492,868	51,703,526	54,330,546
Non-personnel	9,434,168	9,625,432	10,030,671	13,000,157	10,787,077
Capital outlay	4,431,761	2,512,582	3,865,610	15,151,517	3,592,105
Debt service	3,337,405	2,073,738	1,804,667	4,196,465	3,239,765
TOTAL EXPENDITURES	59,841,951	63,257,199	64,193,816	84,051,665	71,949,493
EXCESS (DEFICIENCY) OF REVENUES					
OVER (UNDER) EXPENDITURES	(4,744,858)	(2,864,872)	(1,786,038)	(18,779,798)	(5,381,627)
OTHER FINANCING SOURCES (USES)					
Proceeds from issuance of long-					
term debt	3,960,565	322,000	800,000	17,867,799	-
Proceeds from sale of assets	_	_	161,347	45,296	-
Transfers in	199,054	100,000	100,000	100,000	100,000
Transfers out	(105,043)	(19,393)	(161,347)	(45,296)	(21,391)
Total other financing sources (uses)	4,054,576	402,607	900,000	17,967,799	78,609
Net change in fund balances	\$ (690,282)	<u>\$ (2,462,265)</u>	\$ (886,038)	<u>\$ (811,999)</u>	\$ (5,303,018)



	Final <u>6/30/2018</u>	Final 6/30/2019	Final <u>6/30/2020</u>	Final 6/30/2021	Adopted 6/30/2022
REVENUES	<u> </u>	<u> </u>	<u> </u>	<u> </u>	<u> </u>
Member fees & contracts	\$ 51,947,709	\$ 52,556,108	\$ 55,695,287	\$ 56,738,665	\$ 58,722,768
Ambulance operations	6,967,000	7,045,000	7,429,259	8,653,481	8,932,546
Fees - Other	3,641,841	3,430,313	3,460,764	3,244,873	3,314,291
Grants and contributions	121,360	208,201	550,133	540,984	241,850
Intergovernmental revenues	1,167,723	284,696	699,829	1,618,493	370,750
Reimbursements	1,070,785	2,289,070	1,343,504	3,206,804	1,106,053
Rent income	94,896	94,896	94,896	94,896	94,896
Investment income	55,204	124,000	200,000	250,000	60,000
Other income	18,061	30,466		50,925	38,500
TOTAL REVENUES	65,084,579	66,062,750	69,473,672	74,399,121	72,881,654
EXPENDITURES					
Personnel	53,728,389	54,979,166	58,558,681	63,011,385	61,074,548
Non-personnel	9,372,198	8,833,460	9,748,018	10,491,610	11,327,470
Capital outlay	511,542	1,062,244	160,000	131,740	101,800
Debt service	3,167,766	3,708,762	3,708,762	3,659,367	188,061
TOTAL EXPENDITURES	66,779,895	68,583,632	72,175,461	77,294,102	72,691,879
EXCESS (DEFICIENCY) OF REVENUES OVER (UNDER) EXPENDITURES	(1,695,316)	(2,520,882)	(2,701,789)	(2,894,982)	189,775
OTHER FINANCING SOURCES (USES) Proceeds from issuance of long-term debt	_	_	-	_	
Proceeds from sale of assets	224,360	-	-	-	-
Transfers in	100,000	125,000	145,000	165,000	180,726
Transfers out	(661,154)	(263,456)	(449,648)	(285,621)	(4,775,561)
Total other financing sources (uses)	(336,794)	(138,456)	(304,648)	(120,621)	(4,594,835)
Net change in fund balances	\$ (2,032,110)	\$ (2,659,338)	\$ (3,006,437)	\$ (3,015,603)	\$ (4,405,059)



#### Summary of FY21/22 General Fund Budget Changes

#### REVENUE

New Revenue for FY21/22:	
3.5% Increase to Member Fees	\$ 1,984,103
Ambulance Revenue	279,065
Other Revenue & Financing Sources (Net)	258,733
Interest Income	(190,000)
Use of One-Time Fund Balance	1,050,218
Use of Fund Balance	 -
AMOUNT AVAILABLE	\$ 3,382,119

Use of One-Time Fund Balance			1,050,218
Use of Fund Balance		_	-
AMOUNT AVAILABLE		\$	3,382,119
EXPENDITURES			
Carryover sworn wage costs from FY20/21	617,533		
COLA/CPI Adjustment	429,021		
Fire Inspector FTE	62,492		
6 New Firefighter positions	240,876		
HR Analyst	76,835		
Station 117 PL Ambulance to 24 hour	190,000		
4.0% Health Insurance Decrease	(222,722)		
Other	(160,123)		
Personnel Total		\$	1,233,912
VECC Member Fee	86,000		
Software Maintenance	114,559		
IT Professional Fees	140,900		
Grant Expenditures	186,850		
Training and Fitness Test Validation (One-time)	123,000		
Cancer Reduction Initiative (One-time)	524,100		
ZOLL Warranty (One-time)	152,618		
Other (One-time)	250,500		
Other	399,620		
Non-Personnel Total			1,978,147
Debt Service Total			200,000
Capital Outlay Change			(29,940)
EXPENDITURE TOTAL		\$	3,382,119
		\$	

Changes between the proposed and adopted budget include:

- General Fund
  - o Increase in ambulance revenue \$32,546
  - o Net increase to personnel cost related to COLA/CPI and VEBA changes \$10,046
  - o Increase in overtime for lateral hire training \$12,600
  - o Increased books and training costs for Advanced EMT (AEMT) school \$22,500
  - o Decrease in transfer to the Capital Replacement Fund \$12,600
- Capital Replacement Fund
  - o Decrease in transfer from General Fund \$12,600
  - o Increase in capital outlay for storage area network (SAN) replacement \$212,000

#### FY21/22 General Fund Budget Transfers between Divisions

The table below shows the net effect of expenditure transfers in the FY20/21 General Fund budget:

	Special Enforcement	Finance	Emergency Ops	Training	IT	Info Outreach	Logistics	Admin	Fire Capital
Description	1086	1088	1089	1093	1094	1096	1098	1099	5540
Assistant Chief of Emergency Operations			(225,527)					225,527	
Business Technology & Intelligence Manager and GIS Analyst					302,483			(302,483)	
Communications staff (3)					346,223		(346,223)		
Communications goods & services					668,950		(668,950)		
Turnouts for Fire Training cadre				(6,000)			6,000		
Firefighter Specialist as Investigator (six months instead of three)	30,077		(30,077)						
Firefighters (2) as Events coordinators			(56,322)			56,322			
Website maintenance					(10,000)	10,000			
Software consolidation		(3,260)			3,260				
Capital lease debt payments		(3,471,306)							3,471,306
SWAT medic program	54,000		(54,000)						
Net effect	84.077	(3,474,566)	(365,926)	(6.000)	1.310.916	66.322	(1.009.173)	(76.956)	3.471.306

#### **UFA's General Fund Forecast**

The goal of the General Fund forecast is to assess UFA's ability over the next few years to continue to successfully provide services based upon service levels proposed in the annual budget and based upon the goals set by the UFA Board. The forecast provides an overview of UFA's financial health based on various assumptions and provides a financial outlook beyond the annual budget cycle. Forecasting is a useful method to help make informed financial decisions that will ensure UFA's future vitality and economic stability. It is intended to serve as a planning tool to bring a longer-term perspective to the annual budget process. While a forecast is designed to model the future, unforeseen circumstances and events do arise that affect the accuracy of the forecast. Examples of unpredictable items includes such things as future interest rates, fuel prices, and technological changes that could impact staffing needs and operating costs.

The State of Utah requires interlocal entities to maintain a minimum fund balance in its general fund of 5% of total revenues. UFA's Board has set a policy statement to retain an additional 3.5% minimum unassigned fund balance. Forecasted budgets are developed to preserve the Board's 8.5% threshold.

UFA GENERAL FUND		Actual FY18/19		Actual FY19/20	Estimate FY20/21	Budget FY21/22	Projection FY22/23	Projection FY23/24
BEGINNING UNASSIGNED FUND BALANCE	\$	9,165,915	\$	10,881,482	\$12,840,278	\$10,600,000	\$ 8,375,697	\$ 6,958,214
Changes in prior year encumbrances		1,404,475		(55,230)				
Transfer from Emergency Services Fund		125,000		145,000	165,000	180,726	180,726	180,726
Transfer to Fire Capital Replacement Fund		(131,733)		(28,416)	(1,290,808)	(4,518,380)	(3,750,255)	(3,750,255)
Transfer to Wildland Fund		(100,000)		(151,302)	(257,273)	(257,181)	(257,181)	(257,181)
UNRESTRICTED FUND BALANCE	\$	10,463,657	\$	10,791,534	<u>\$11,457,197</u>	\$ 6,005,165	\$ 4,548,986	\$ 3,131,503
Member fees		52,555,107		55,695,287	56,688,665	58,672,768	61,019,679	63,460,466
Ambulance operations		7,819,934		8,785,001	8,700,000	8,932,546	9,111,197	9,293,421
SLCo Canyon Recreation & other fees		3,441,742		3,464,328	3,556,914	3,685,041	3,685,041	3,685,041
Grants & donations		41,621		120,805	528,039	241,850	241,850	241,850
Intergovernmental		289,672		758,019	1,903,343	335,962	335,962	335,962
Reimbursements		2,080,408		1,232,929	1,565,490	770,091	770,091	770,091
Rental income		94,896		94,896	94,896	94,896	94,896	94,896
Investment income		320,416		256,371	50,000	60,000	60,000	60,000
Proceeds from sale of assets		-			-	34,500	34,500	34,500
Miscellaneous revenue		104,103		155,281	34,425	54,000	54,000	54,000
REVENUES	\$	66,747,899	\$	70,562,917	<u>\$73,121,772</u>	<u>\$72,881,654</u>	<u>\$75,407,216</u>	\$78,030,227
Salary & benefits		53,503,217		56,269,846	60,382,848	61,074,548	63,517,530	66,058,231
Non-personnel		8,166,102		8,539,450	9,831,362	11,327,470	11,440,745	11,555,152
Capital outlay		951,993		45,513	105,392	101,800	101,800	101,800
Debt service	_	3,708,762	_	3,659,364	3,659,367	188,061	195,583	203,407
EXPENDITURES	\$	66,330,074	\$	68,514,173	<u>\$73,978,969</u>	<u>\$72,691,879</u>	\$75,255,658	<u>\$77,918,590</u>
ENDING UNASSIGNED FUND BALANCE	\$	10,881,482	\$	12,840,278	\$10,600,000	\$ 8,375,697	\$ 6,958,214	\$ 5,580,698
Projected underspend		-		-	-	2,180,756	2,257,670	2,337,558
Unassigned Fund Balance:								
5% State requirement		3,337,395		3,528,146	3,656,089	3,644,083	3,770,361	3,901,511
Above 5% state requirement		7,544,087		9,312,132	6,943,911	4,731,614	3,187,853	1,679,187

#### Assumptions:

- No change is estimated for interfund transfers in(out) with Emergency Services and Wildland
- Member fees are estimated to increase 4% each fiscal year
- Ambulance operations are estimated to increase 2% annually
- Recreation & other fees, grants and donations, intergovernmental, reimbursements, rental income, investment income, and miscellaneous revenue are estimated to remain the same
- Salary & benefits are estimated to increase 4% each fiscal year
- Non-personnel costs are estimated to increase 1% each year with no change for capital outlay
- Debt service is estimated to match the capital replacement plan
- Projections estimate 3% underspend each fiscal year

#### Challenges:

- Balancing increased cost and demand for service with the desire to keep member fees low
- Meeting the variety of expectation from all members while ensuring the value of the regional model is achieved
- Maintaining the goal of "top 3" sworn full-time total compensation compared to 15 largest fire agencies on the Wasatch Front

# FY21/22 General Fund Revenue & Expenditure Summary

	GL	ACTUAL FY17-18	ACTUAL FY18-19	ACTUAL FY19-20	BEGINNING FY20-21	FINAL FY20-21	PROPOSED FY21-22	TENTATIVE FY21-22	ADOPTED FY21-22	% INCREASE BEGINNING FY21 to FY22
		10	10	10	10	10	10	10	10	BUDGET
BEGINNING UNASSIGNED FUND BALANCE							10,600,000	10,600,000	10,089,481	
REVENUES							14.55%	14.54%	13.84%	
MEMBER FEES	1031	51,368,396	52,505,107	55,645,287	56,688,665	56,688,665	58,672,768	58,672,768	58.672.768	3.50%
CAMP WILLIAMS CONTRACT	1031900	529,313	0	0	0	0	0	0	0	0.00%
AMBULANCE FEES	1032	7,462,090	7,819,935	8,785,001	8,025,000	8,653,481	8,900,000	8,932,546	8,932,546	11.31%
GRANTS & DONATIONS	1033	100,627	41,621	120,805	134,200	540,984	241,850	241,850	241,850	80.22%
SLCO CANYON PROTECTION FEES	1034150	3,175,714	3,175,713	3,175,714	2,996,273	2,996,273	3,037,591	3,037,591	3,037,591	1.38%
UFSA MANAGEMENT FEES	1034160	294,723	289,672	317,150	339,654	339,654	370,750	370,750	370,750	9.16%
FEDERAL ASSISTANCE	1034220	0	0	440,869	0	1,278,839	0	0	0	0.00%
MISC INTERGOVERNMENTAL	1034200	864,771	1,159,360	428,056	300,549	1,566,314	335,962	335,962	335,962	11.78%
MIDA CONTRACT	1034201	50,000	50,000	50,000	50,000	50,000	50,000	50,000	50,000	0.00%
CLASS FEES	<u> </u>	161,544	76,926 154,210	82,337 171,250	96,900 193,000	27,400	41,200	41,200	41,200	-57.48%
PERMIT FEES MISC FEES	<del> </del>	119,120 35,260	35,004	27,714	39,500	191,500 29,700	196,500 39,000	196,500 39,000	196,500 39,000	1.81% -1.27%
INTEREST	1039105	189,139	320,416	256,371	250,000	250,000	60,000	60,000	60,000	-76.00%
PROCEEDS FROM SALE OF CAPITAL ASSETS/		244,062	3,159	0	0	0	34,500	34,500	34,500	100.00%
RENTAL INCOME	1039300	94,896	94,896	94,896	94,896	94,896	94,896	94,896	94,896	0.00%
USAR REIMBURSEMENTS	1039450/451	1,012,851	921,048	804,873	688,635	1,483,635	746,091	746,091	746,091	8.34%
WILDLAND REIMBURSEMENTS	1039500	190,990	0	7,401	0	82,855	0	0	0	0.00%
INSURANCE REIMBURSEMENTS	1039525	0	18,123	99,075	24,000	74,000	24,000	24,000	24,000	0.00%
MISCELLANEOUS REVENUES	`	78,896	82,710	56,119	0	50,925	4,000	4,000	4,000	100.00%
TOTAL REVENUES		65,972,392	66,747,900	70,562,917	69,921,272	74,399,121	72,849,108	72,881,654	72,881,654	4.23%
PERSONNEL EXPENDITURES										
SALARIES	100	31,649,695	31.867.358	34,255,258	36,791,813	37,702,878	38.125.008	38,160,953	38.160.953	3.7%
SALARIES - PART TIME	105	1,182,637	1,262,340	1,240,996	1,349,201	1,349,201	1,158,712	1,158,712	1,158,712	-14.1%
OVERTIME	120	3,352,459	4,659,120	4,168,706	3,436,000	4,643,274	3,659,382	3,659,382	3,659,382	6.5%
OVERTIME - PART TIME/CADRE	125	102,393	151,927	286,987	310,020	304,196	343,982	343,982	356,582	15.0%
STANDBY PAY	129	0	0	39,272	60,072	60,072	74,215	74,293	74,293	23.7%
OTHER BENEFITS	130	13,329,044	190,674	307,887	382,817	382,817	194,965	195,106	195,106	-49.0%
MEDICAL/DENTAL/LIFE INSURANCE	132	0	5,544,401	5,613,881	6,484,445	6,488,506	6,262,277	6,262,277	6,262,277	-3.4%
RETIREMENT CONTRIBUTIONS	133	0	7,167,383	7,702,480	8,214,690	8,303,336	8,371,848	8,378,227	8,378,227	2.0%
PAYROLL TAX	134	0	819,181	845,885	955,639	964,828	981,776	984,245	984,245	3.0%
WORKERS COMP	135	827,134	760,073	744,411	864,193	874,791	907,317	907,451	907,451	5.0%
VEBA CONTRIBUTION	136	0	0	0	0	0	589,032	553,932	553,932	100.0%
UNIFORM ALLOWANCE	140	352,645	334,325	349,209	369,600	369,600	378,388	378,388	378,388	2.4%
UNEMPLOYMENT INSURANCE	145	22,432	88	380	5,000	5,000	5,000	5,000	5,000	0.0%
VAC/SICK PAYOUTS SALARIES - USAR DEPLOYMENT	160	240,353 0	220,631 18	256,441 19,431	0	0 132,664	0	0	0	0.0%
OVERTIME - USAR DEPLOYMENT	171	446,934	256,548	244,942	0	528,054	0	0	0	0.0%
BENEFITS - USAR DEPLOYMENT	172	52,313	10,496	15,938	0	67,396	0	0	0	0.0%
SALARIES - NON-USAR DEPLOYMENT	180	82,427	43,756	32,484	0	133,855	0	0	0	0.0%
OVERTIME - NON-USAR DEPLOYMENT	182	376,375	159,525	104,118	0	622,722	0	0	0	0.0%
BENEFITS - NON-USAR DEPLOYMENT	183	3,561	7,423	6,865	0	78,195	0	0	0	0.0%
TOTAL PERSONNEL EXPENDITURES		52,020,401	53,455,266	56,235,570	59,223,490	63,011,385	61,051,902	61,061,948	61,074,548	3.1%
NON PERSONNEL EXPENDITURES										
ART & PHOTOGRAPHIC SERVICES	200	1,599	1,464	209	3,300	3,300	1,000	1,000	1,000	-69.7%
AUDITOR	205	8,900	8,900	8,900	8,990	8,990	8,990	8,990	8,990	0.0%
AWARDS & BANQUET	207	42,769	32,176	11,605	25,000	25,000	38,000	38,000	38,000	52.0%
BANK FEES	209	0	15,155	16,699	18,000	18,000	14,450	14,450	14,450	-19.7%
BEDDING & LINEN	210	13,238	11,176	10,105	15,000	15,000	15,000	15,000	15,000	0.0%
BOOKS & PUBLICATIONS	215	46,577	40,178	57,178	61,614	42,634	54,622	59,242	59,242	-3.8%
CLOTHING PROVISIONS	219	354,044	367,276	469,255	353,394	385,510	975,704	975,704	975,704	176.1%
COMMUNICATION EQUIP NONCAP	220	112,190	61,387	38,922	84,500	84,500	134,500	134,500	134,500	59.2%
COMMUNITY OUTREACH	222	100	70	80	3,500	3,500	3,500	3,500	3,500	0.0%
COMPUTER COMPONENTS	225	137,650	126,401	140,708	124,000	115,000	108,850	108,850	108,850	-12.2%
NONCAP EQUIPMENT - FINANCED	227	134,221	14,380	2,503	0	0	0	0	0	0.0%
COMPUTER LINES	230	186,709	195,304	185,467	201,750	201,750	208,242	208,242	208,242	3.2%
COMPUTER SOFTWARE NONCAPITAL CONTRACT HAULING	235 242	20,375	15,688 5,000	9,089 0	1,000	167,331	1,000	159,497	1,000 1,000	2.7%
DINING & KITCHEN SUPPLIES	242	4,327	2,610	5,288	4,500	1,000 4,500	5,000	1,000 5,000	5,000	0.0%
EDUCATION & TRAINING & CERT	250	137,707	110,335	100,132	230,220	224,240	260,452	278,332	278,332	20.9%
ELECTRONICS DISPOSAL	251	0	120	4,720	1,000	1,000	1,000	1,000	1,000	0.0%
FACILITIES MANAGEMENT	255	1,163	0	0	0	0	0	0	0	0.0%
FOOD PROVISIONS	260	30,818	46,164	36,872	52,200	52,200	56,100	56,100	56,100	7.5%
GASOLINE, DIESEL, OIL & GREASE	265	479,977	497,803	427,677	500,000	500,000	500,000	500,000	500,000	0.0%
GRANT EXPENDITURES	266	99,576	95,044	105,896	40,000	427,779	226,850	226,850	226,850	467.1%
HEAT & FUEL	270	126,654	122,535	123,662	125,000	125,000	119,000	119,000	119,000	-4.8%
HONOR GUARD/PIPE & DRUM BAND	272	4,443	11,422	4,549	9,000	9,000	9,000	9,000	9,000	0.0%
HOSTING SERVICES	274	0	47,912	44,702	51,000	41,000	60,000	60,000	60,000	17.6%

	GL	ACTUAL FY17-18	ACTUAL FY18-19	ACTUAL FY19-20	BEGINNING FY20-21	FINAL FY20-21	PROPOSED FY21-22	TENTATIVE FY21-22	ADOPTED FY21-22	% INCREASE BEGINNING FY21 to FY22
	- GL	10	10	10	10	10	10	10	10	BUDGET
IDENTIFICATION SUPPLIES	275	9,717	13,720	14,947	18,000	18,000	18,000	18,000	18,000	0.0%
JANITORIAL SUPP & SERV	280	54,869	70,025	75,141	86,000	89,543	84,000	84,000	84,000	-2.3%
LIABILITY INSURANCE	290	417,051	442,871	487,503	569,050	612,413	548,000	548,000	548,000	-3.7%
INTERGOVERNMENTAL	293	11,623	4,000	4,000	4,200	4,200	4,200	4,200	4,200	0.0%
LIGHT & POWER	295	286,854	272,602	272,288	290,000	290,000	274,000	274,000	274,000	-5.5%
LINE OF DUTY DEATH	297	0	13,255	0	0	0	0	0	0	0.0%
MAINT. & REPAIR OF FIRE HYDRANTS	300	34,832	0	5,000	0	0	0	0	0	0.0%
MAINT. OF MACHINERY & EQUIP	305	107,276	105,233	116,420	171,950	171,950	329,168	329,168	329,168	91.4%
MAINT, OF BUILDING & GROUNDS	315	263,332	190,050	204,902	287,000	287,000	302,700	302,700	302,700	5.5%
MAINT. OF OFFICE EQUIPMENT	325	0	0	5,415	1,000	21,000	20,000	20,000	20,000	1900.0%
MAINTENANCE OF SOFTWARE	330	342,685	387,652	471,151	498,396	484,896	612,955	612,955	612,955	23.0%
MEDICAL SUPPLIES	335	527,304	506,859	586,788	526,100	593,109	526,100	526,100	526,100	0.0%
MISCELLANEOUS RENTAL	340	34,614	22,913	26,086	45,800	45,800	47,600	47,600	47,600	3.9%
NON-USAR DEPLOYMENT COSTS	342	28,032	12,624	8,313	0	22,766	0	0	0	0.0%
OFFICE SUPPLIES	345	53,787	59,196	47,940	42,550	28,550	28,550	28,550	28,550	-32.9%
PROFESSIONAL FEES	350	632,023	977,779	1,320,346	1,443,750	1,597,540	1,832,675	1,832,675	1,832,675	26.9%
MEDICAID ASSESSMENT (AMBULANCE)	355	292,304	334,200	325,274	400,000	405,800	400,000	400,000	400,000	0.0%
POSTAGE	365	7,709	7,360	8,289	11,200	11,200	9,500	9,500	9,500	-15.2%
PRINTING CHARGES	370	8,704	15,234	10,475	19,250	19,250	19,250	19,250	19,250	0.0%
MEDICAL SERVICES	380	206,551	165,580	110,900	160,070	197,070	166,805	166,805	166,805	4.2%
RENT OF BUILDINGS	385	146,670	146,670	146,670	147,000	147,000	147,000	147,000	147,000	0.0%
SANDY CONTRACT	390	861,047	0	0	0	0	0	0	0	0.0%
SANITATION	400	35,495	28,823	28,672	32,000	32,000	31,750	31,750	31,750	-0.8%
SMALL EQUIP. NONCAP	410	484,320	428,861	418,283	484,050	591,391	486,145	486,145	486,145	0.4%
PHOTO EQUIPMENT	412	6,219	509	2,406	525	525	5,625	5,625	5,625	971.4%
CANINE EXPENSES	414	5,248	2,439	3,587	5,000	5,000	5,000	5,000	5,000	0.0%
MEMBERSHIPS & SUBSCRIPTIONS	415	41,270	39,674	34,588	39,360	43,860	67,860	67,860	67,860	72.4%
TELEPHONE	420	104,468	101,562	85,729	77,500	77,500	71,750	71,750	71,750	-7.4%
TELEPHONE-CELLULAR	421	189,255	145,577	153,971	200,300	200,300	219,500	219,500	219,500	9.6%
TRAINING SUPPLIES/CONSUMABLES	424	0	0	437	22,000	22,000	22,000	22,000	22,000	0.0%
TRAVEL & TRANSPORTATION	425	114,123	104,885	91,009	103,600	103,600	120,000	120,000	120,000	15.8%
MILEAGE REIMBURSEMENT	426	1,083	837	965	2,000	2,000	2,000	2,000	2,000	0.0%
TUITION REIMBURSEMENT	427	51,643	47,951	34,275	60,000	60,000	60,000	60,000	60,000	0.0%
VECC/DISPATCH FEES	435	749,572	740,944	740,004	830,000	830,000	916,000	916,000	916,000	10.4%
VEHICLE MAINTENANCE	440	664,990	847,916	773,956	825,000	875,000	835,000	835,000	835,000	1.2%
VISUAL & AUDIO AIDS	450	2,238	719	647	2,500	2,500	2,500	2,500	2,500	0.0%
	455									
WATER & SEWER		78,550	86,659	93,369	85,200	85,200	84,800	84,800	84,800	-0.5%
REIMBURSEMENTS DUE TO UFA	800	0	42,334	74,168	38,200	57,413	43,780	43,780	43,780	14.6%
TRAINING PROPS - NONCAP TOTAL NON PERSONNEL EXPENDITURES	503	226 <b>8,798,720</b>	3,153 <b>8,199,163</b>	7,068 <b>8,595,201</b>	9,596,850	0 10,491,610	0 11,304,970	0 11,327,470	0 <b>11,327,470</b>	0.0% <b>18.0%</b>
IOTAL NON PERSONNEL EXPENDITURES		6,776,720	0,177,103	6,575,201	7,576,650	10,471,610	11,304,770	11,327,470	11,327,470	16.0%
DEBT SERVICE EXPENDITURES										
CAPITAL LEASE PAYMENTS	221	2,711,415	3,312,497	3,189,208	3,259,526	3,259,526	0	0	0	-100.0%
INTEREST EXPENSE	277	350,746	286,384	355,798	280,825	280,825	64,196	64,196	64,196	-77.1%
WAREHOUSE LOAN	437	105,579	109,881	114,357	119,016	119,016	123,865	123,865	123,865	4.1%
TOTAL DEBT SERVICE EXPENDITURES	437	3,167,740	3,708,762	3,659,364	3,659,367	3,659,367	188,061	188,061	188,061	-94.9%
IOIAL DEBI SERVICE EXPENDITORES		3,167,740	3,708,782	3,037,304	3,037,367	3,037,307	100,001	100,001	100,001	-74.7/0
CAPITAL OUTLAY EXPENDITURES										
	21/	115 700	001 /50	14741	25 240	24.240	21.000	21 000	21 000	27.097
CAPITAL OUTLAY - CASH CAPITAL OUTLAY - FINANCED	216 217	115,789 45,927	881,650 27,970	14,741 -1,644	25,240 0	34,240 0	31,800 0	31,800	31,800 0	26.0% 0.0%
	217			-1,644	70,000	70,000		-		
CAPITAL OUTLAY COMPUTER SOFTWARE		-16,340	34,983				70,000	70,000	70,000	0.0%
CAPITAL OUTLAY - COMPUTER SOFTWARE CAPITAL OUTLAY - TRAINING PROPS	236 502	57,637 22,455	0 22,280	0 10,940	0 36,500	0 27,500	0	0	0	0.0%
TOTAL CAPITAL OUTLAY EXPENDITURES	502					131,740	101,800	101,800		
IOTAL CALITAL CUITAT EXICENDITURES		225,469	966,883	24,038	131,740	131,740	101,000	101,000	101,800	-22.7%
TOTAL EXPENDITURES		64,212,329	66,330,074	68,514,173	72,611,447	77,294,102	72,646,733	72,679,279	72,691,879	0.1%
TRANSFERS IN/(OUT)										
TRANSFER IN FROM SPECIAL REV FUND (EM)	1034100	100,000	125,000	145,000	165,000	165,000	180,726	180,726	180,726	9.5%
TRANSFER TO WILDLAND	1080200	-92,000	-100,000	-151,302	-257,273	-268,936	-257,181	-257,181	-257,181	0.0%
DEBT SERVICE TRANSFER TO FIRE CAPITAL REPLACEMENT FUND	1080100	0	0	0	0	0	-3,671,303	-3,671,303	-3,671,303	100.0%
TRANSFER TO EM CAPITAL REPLACEMENT	1000100	U	0	U	U	0	-5,0/1,303	-3,071,303	-3,671,303	100.0%
FUND	1080110	0	0	0	0	-16,685	0	0	0	0.0%
NET TRANSFERS IN/(OUT)		8,000	25,000	-6,302	-92,273	-120,621	-3,747,758	-3,747,758	-3,747,758	3961.6%
(CONTRIBUTION)/APPROPRIATION -										
CAPITAL REPLACEMENT FUND	1080100	-569,154	-131,733	-28,416	-894,244	-1,274,123	-862,443	-859,677	-847,077	-5.3%
(CONTRIBUTION)/APPROPRIATION OF NET AS		-569,154	-131,733	-28,416	-894,244	-1,274,123	-862,443	-859,677	-847,077	-5.3%
ENDING UNASSIGNED FUND BALANCE							6,192,174	6,194,941	5,684,422	
LINDING UNASSIGNED FUND BALANCE		1			1	8.5% Revenue		6,194,941	5,684,422	
						2.2/0 NEVELIDE	♥,1,2,1,→	0,1,7,7,7	0,004,422	1

#### Conclusion

The FY21/22 Proposed budget is a transparent and responsible financial plan that will enable UFA to continue to provide our constituents with high quality service and to enhance and protect the safety and well-being of our community. We look forward to working with you as we work through the process of the final adoption of the budget. Please let us know if you have any questions or concerns.

Respectfully,

Tony Hill

Chief Financial Officer Unified Fire Authority Kate Turnbaugh

Assistant Finance Director Unified Fire Authority

#### **COMMUNITY EVENTS**

<b>Fee Type</b>	Description	Amount
Event staffing	Full-time employee	\$60
(per hour)	Two Emergency Medical Technicians (EMTs)	\$80
	2 Paramedics (PMs)	\$110
Event equipment (per hour unless	Large first aid trailer (28' graphic-wrapped trailer staffed with 4 EMTs and golf cart)	\$180
otherwise noted minimum daily charge	Small first aid trailer (15' graphic-wrapped trailer staffed with two EMTs and side-by-side)	\$120
of 3 hours; maximum daily charge of 10 hours)	Fire Safety trailer (28' graphic-wrapped trailer staffed for educational purposes with two personnel)	\$115
noorsy	Engine 911 (28' graphic-wrapped enclosed trailer with gold cart, staffed for educational purposes with two personnel)	\$115
	BLS Ambulance (staffed with two State-licensed EMTs)	\$125
	ALS Ambulance (staffed with two State-licensed PMs)	\$150
	Side-by-side vehicle	\$50
	Golf cart	\$40
	First aid tent (portable tent with walls and optional table/chairs or staff) PER DAY	\$100

#### MEDICAL

Fee Type	Description	Amount
EMT Course	Student tuition, unaffiliated attendee	\$1,350
	Student tuition, UFA employee	\$675
	Student tuition, UFA family member	\$1,013
CPR/AHA	CPR class fee, including book & card	\$50
	Healthcare provider card, ACLS card, PALS card	\$5 per card
	Healthcare provider card w/ mannequin rental	\$7 per card
	Heartsaver card	\$20 per card
	CPR book	\$15 per book

#### PREVENTION FEES & PERMITS

MATERIAL	SOLID LBS	LIQUID GAL.	GAS CUB. FT	FEE'S UFA
Above Ground Tanks			≤ 500 cub. ft.	\$195
Installation (flammable)			R-3 Occup. Exempt	\$75/hour
Below Ground Tanks			≤ 500 cub. ft.	\$195
Installation (flammable)			R-3 Occup. Exempt	\$75/hour
Above Ground Tanks				\$395
Installation (flammable)		<u>&gt;</u> 500 gal		\$75/hour
Below Ground Tanks				\$395
Installation (flammable)		<u>≥</u> 500 gal		\$75/hour
Pyroxylin plastics. Cellulose nitrate (pyroxylin) plastics (annually)	<u>&gt;</u> 25 lbs			\$195
Body Shop / Garage under				
5,000 sq. ft. (annually)				\$195
Fireworks - Outdoor Public Display (per event) Cities, County Exempt				\$485 \$75/hour, per inspector
Open Flame Proximal Audience Indoor Approved Fireworks (per event)				\$195 \$75/hour
Application of Flammable Finishes, Spray or Dip.		More than 9 sq ft for flammable liquid spray application or ≥ 55 gal for dip tank operations		\$195
Hazardous Materials (annually)	≤ 500 lbs	≤ 55	≤ 200 cub. Ft. Corrosive or Oxidizer ≥ 504 cub. Ft. Oxygen	\$195
Hazardous Materials (annually)	_ ≥ 500 lbs	<u> </u>	≥ 200 cub. Ft. Corrosive or Oxidizer ≥ 504 cub. Ft. Oxygen	\$240
"H" Occupancy Hazardous Materials Permit Dispense and Use (annually)	_ 556 165	<u>-</u> 60 ≤ 500 gal. tank	≤ 500 cub. Ft.	\$195
"H" Occupancy Hazardous Materials Permit Dispense and Use (annually)		≥ 500 gal. tank	≥ 500 cub. Ft. or any highly toxic gas	\$485
Other Occupancy Hazardous Materials Permit Dispense and Use. (annually)		<u>≥</u> 500 gal. tank	<u>≥</u> 500 cub. Ft.	\$195
Aerosol Products (annually)			≥ 500 lbs. Level 2 or 3 Aggregate Qty.	\$195
Flammable Cryogenic Fluid (annually)		Indoors ≥ 1 gal Outdoors ≥ 60 gal.		\$195

#### **RECORDS**

Fee Type	Description	Amount
Flat Fee	Medical Record (No charge to the patient)	\$10 per report
	NFIR Fire reports – (No charge to property owner)	\$5.00
	Investigative reports with NFIR Fire report	\$10.00
	Investigative reports, NFIR Fire report, and photos	\$15.00
Product	Page size up to 11x14, black & white per page	\$0.25
	Page size up to 11x14, color per page	\$0.50
	Page size 11x17, black & white per page	\$0.50
	Page size 11x17, color per page	\$1.00
	Larger paper formats	Reproduction cost
	Maps in larger formats, black & white minimum	Reproduction cost
	Maps in larger formats, color minimum	Reproduction cost
	CD/DVD	Reproduction cost
	Audio, video, or other media	Reproduction cost
	Photographs (i.e. negatives, prints, slides, digital images)	Reproduction cost
Fee for Service	Search, compilation, and redaction necessary to complete th	e request:
	First fifteen minutes	No charge
	In excess of 15 minutes - charge necessary for completing	
	the request is the salary of the lowest paid employee	
	who, in the discretion of UFA, has the necessary skill and	
	training to perform the requested work.	
	Fees for the US Postal Service or an authorized delivery	Service's current
Fee for Deliver	y service	rates

#### SPECIAL ENFORCEMENT

Fee Type	Description	Amount
Blasting permit	Annual permit	\$350 per year
K9 Stand-By	Explosive Detection Canine use for special events	\$75/hour



## **Table of Contents**

#### Message from the Fire Chief

#### **About UFA**

#### **UFA Sustaining Goals 2021-2023**

Best Practices
Community and Partner Involvement
Resilient Culture
Professional Development
Well-being of our People

#### **UFA Key Initiatives 2021-2023**

Enhanced Leadership Improved Emergency Services Delivery Improved Community Involvement Improve Behavioral Health

#### **UFA Facts**

#### Acknowledgments

### Message from the Fire Chief

UFA adopted its first written three-year strategic plan in December 2017. The UFA spent all of 2017 gathering input from stakeholders on what we do well and how we could do better (there were significant opportunities for us to do better). In January 2017, the UFA received the results of a State Audit with 51 findings and 126 recommendations. Senior leadership was removed, and I was invited to lead the organization. The UFA used the strategic planning process to focus on how we could improve the UFA and provide value for our communities. We established a three-year plan with six overarching goals. The leadership team adopted action items and prepared each year's budget proposals centered on advancing the organization toward the adopted vision, mission, and goals.

Near the end of the 2018-2020 plan, UFA surveyed the elected officials and professional staff from all municipalities to measure how they think UFA was performing compared to the same survey taken in 2018. Here are a few highlights of the results from that survey:

- **86.4%** have a <u>very favorable</u> impression of the UFA compared to 75.3% in 2018.
- **93.2%** feel the UFA personnel working in the stations are responsible to them and the community compared to 81.8% in 2018. (6.8% said probably so for a total of 100%)
- **91.5%** feel the UFA Liaison is responsive to them and their community compared to 81.8% in 2018. (6.8% said probably so for a total of 88.6%)
- **75.8%** feel UFA's executive leadership is responsive to them and the community compared to 66.2% in 2018. (19% said probably so for a total of 94.8%)
- **74.5%** believe the services UFA provides are worth taxpayer dollars compared to 66.2% in 2018. (16.9% said probably so for a total of 91.4%)
- **66.1%** <u>strongly agree</u> that UFA feels like my local fire department compared to 62.3% in 2018. (23.7% somewhat agree for a total of 89.8%)

I am proud of the work that has been done and pleased that the people we serve feel we are doing well. In 2020, Division Chief Case and Assistant Chief Pilgrim led a process to gather input to build a new three-year plan that will take us from January 2021 to December 2023. This plan will be posted in all our facilities and drive our resource allocation for the next three budget cycles.

I am confident that we will accomplish the sustaining goals and achieve the key initiatives in this plan. This plan is embraced by the entire organization and will be moved forward by everyone in the organization. Following this plan will allow us to continue placing kind, competent people into the community solving problems and making life better for the people our firefighters and staff interact with.



Dan Petersen, Fire Chief

The Fire Chief serves as the Chief Executive Officer of the Unified Fire Authority.

## **About UFA**

#### Vision

To enhance and protect the safety and well-being of our community.

#### Mission

To save lives, protect property, and strengthen community relationships with professionalism, courage, and dedication.

#### **Values**

**Integrity** - We are honest, trustworthy, and accountable. Honor guides our actions.

**Professionalism** - Professionalism is the culmination of competence, knowledge, resourcefulness, quality, attitude, and cooperation relation to how we provide our services within the community and at all levels of the organization. This professionalism allows us to appropriately interface with each other and the public. Being professional also encapsulates the goal of doing right and being nice.

**Respect** - Valuing each other and acknowledging the diversity and worth that is inherent within all individuals.

**Accountability** - Being accountable to each other, to the organization, and to the citizens whom we serve is a fundamental value and will allow us to make the best decision: be in fiscal, procedural, ethical, or moral.

**Teamwork** - We each bring our own skills and experience, yet we recognize that we are better together. We support and depend on each other to achieve our goals - both as an organization and as individuals. Synergistic interactions are critical. This also includes communication, both vertically (up and down) and laterally.

**Dedication** - Dedication is a commitment not only to the duties of a firefighter, but also to each other as a team, to the citizens which we serve, and propels us forward in becoming the most competent professionals.

**Courage** - Courage and bravery are the foundations of our character. Bravery is the ability to overcome fear through fortitude, instinct, compassion for others, and training. Courage is the ability to act at all times with integrity and showing the fortitude to operate effectively under any condition.



# Sustaining Goals

These are the goals that will remain in focus beyond just this strategic plan. This is how we strive towards our vision and accomplish our mission. Staff will build specific initiatives and action items to accomplish these goals.

**Best Practices** 

Community and Partner Involvement

Resilient Culture

Professional Development

Well-being of our People



#### **Goal 1 - Best Practices**

Provide exceptional service and value to our communities with the goal of making life better.

Make intelligent data-driven decisions by enhancing the use of business intelligence (BI) capability that provides reporting and dashboarding.



# Goal 2 - Community and Partner Involvement

Provide meaningful interaction with all UFA communities and ensure UFA acts and is perceived as their local Fire Department.

Work together with a variety of public and private partners toward a common goal of reducing risk.



### Goal 3 - Resilient Culture

Reinforce a culture that invests in our people, the community and innovation - to ensure a highly reliable and resilient organization.

Value the importance of being nice, competent and professional when engaging with the community.

Demonstrate pride in our work and show humility in our actions.



## Goal 4 - Professional Development

Provide leaders intent to guide exceptional performance and deliver growth opportunities for UFA Staff.

Select the best people possible for all positions within our organization.



# Goal 5 - Well-being of our people

Enhance the behavioral health and physical well-being of our people.



# **Key Initiatives**

UFA has identified the following initiatives where there is both need and opportunity to improve service to our communities. These initiatives will be in sharp focus with the pace of improvement determined by the time and resources provided over the course of the three-year strategic plan.

Enhanced Leadership

Improved Emergency Services Delivery

Improved Community Involvement

Improve Behavioral Health

### Initiative 1 - Enhanced Leadership

Focused effort on providing the tools to effectively meet or exceed the expectations of leaders to provide for effective and sustained leadership.

- Establish programs for the development and preparation of personnel for leadership positions
- Continue delivering the Leadership Cohort with CenterPoint
- · Introduce and institutionalize a Mission-Driven Culture
- Establish leadership competencies for selected positions
- Establish a formal mentorship and task book program for the positions of Captain and Battalion Chief that culminates in an assessment to qualify personnel to act in those positions
- Prepare interested Chief Officers for the position of Fire Chief and establish an effective transfer of command for the Unified Fire Authority



# Initiative 2 - Improved Emergency Services Delivery

Review and act on the initiatives in the Standards of Cover (SOC) to improve delivery of emergency services.

- Determine the right staffing and configuration of resources to effectively solve the problems identified in the SOC
- Adopt and work towards achieving a benchmark for call processing and turnout time
- Establish regional fire and medical protocols that allow Salt Lake Valley agencies to perform critical assignments in a consistent and effective manner
- Support Operations personnel with programs, tools and opportunities that will enhance and improve their ability to provide effective emergency service delivery



# Initiative 3 - Improved Community Involvement

Enhance engagement with our communities as their local fire department through the support and administration of community events and activities.

- Enhance the Liaison Program to improve UFA's availability to municipal administrations
- Engage with the public in an effective and proactive manner during community activities
- Foster partnerships with local law enforcement agencies operating in the municipalities we serve, bringing added value to the community
- Increase our municipalities awareness of the services available from UFA that may help their communities
- Strengthen UFA's social media efforts to support and inform our communities
- · Improve outreach to the diverse populations within the UFA service area
- Support and improve recruitment efforts that reach diverse populations throughout our community



### Initiative 4 - Improve Behavioral Health

Taking care of our behavioral health and well-being to ensure UFA employees are mentally healthy and resilient throughout a career that often places them in stressful and traumatic situations.

- · Fortify existing employee behavioral health programs that are available
- · Expand the Peer Support Program
- · Provide training to improve behavioral health resiliency for all employees
- Identify and reduce the number of barriers for employees to seek and receive routine wellness checkups before any sign of a problem
- Improve both access and willingness of employees to quickly receive treatment at the first sign of an issue
- Improve and expand access for employees to receive treatment for depression, anxiety and post-traumatic stress disorder (PTSD)
- Expand access for employees to receive treatment to overcome suicidal thoughts or the desire to turn to substance abuse
- Improve programs for all employees to be aware of co-workers' mental health struggles and provide resources to help
- Continue to review our practices looking for opportunities to reduce unnecessary stressors





## **UFA Facts**

#### 2020 Statistics

**31,226** Total Incidents (10% Increase) **59,056** Total Unit Responses (4.6% Increase) 4,625 Total Fire Inspections (4.3% Increase) 197 Fire Investigations (26% Increase) 10 Arrests for Arson by Special Enforcement 96 Special Enforcement Explosives-Related 104 SWAT Paramedic Deployments 153 Total Community Events (29% Decrease) 312 Station Tours/Drive-by Tours (4.3% Increase) 139 Wildland Deployments in Nine States 7 US&R Deployments (180 Total Personnel) 5 EMAC Deployments; California and Oregon (35 Firefighters) 9 **ECC** Activations 31 Firefighters Completed Recruit Camp 2020 36 New Firefighters Hired, Recruit Camp 2021 17 **Promotions** 

Part-Time EMS Staff Hired (15 Paramedics)

35

#### Personnel

**457** Sworn**55** Civilian

**150** Part-Time/Seasonal

#### Resources

**24** Fire Stations

Ambulances (5 Peak Load)

**12** Engines, Type 1

11 Engines, Type 6

**7** Ladder Trucks

**5** Engines, Type 1-3

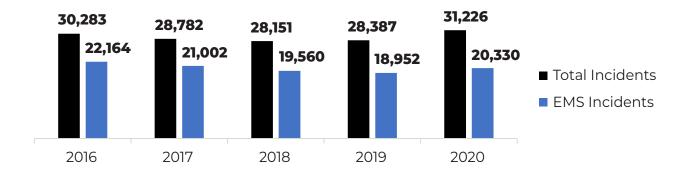
**3** HazMat

**3** Tactical Tenders

2 Heavy Rescue

**2** Water Rescue

1 Air & Light



## Acknowledgments

Many people contributed in the development of our strategic plan. The participation of the Strategic Plan Workgroup, multiple city staff members and leadership, private stakeholders and the UFA organization at large. The time and effort of all involved is much appreciated. This plan will continue to guide the organization in providing the highest level of service to our communities. Finally, the UFA Board has shown consistent support for our strategic planing process since the first plan was implemented in 2018. It is the hope that this plan will contribute to the continued success of Unified Fire Authority.

### Strategic Plan Workgroup

Assistant Chief Riley Pilgrim
Division Chief Bryan Case
Division Chief Jay Torgersen
Battalion Chief Embret Fossum
Captain Eric Holmes
Paramedic Chad Green

Paramedic Matthew McFarland
Paramedic Pete Young
Engineer Mike DeGering
Engineer Barrett LaJeunesse
HazMat Technician Kendall Perry
Senior Accountant Nyla Benedict

#### **Command Staff**

Fire Chief Dan Petersen
Chief Financial Officer Tony Hill
Chief Legal Officer Brian Roberts
Assistant Chief Dominic Burchett
Assistant Chief Stephen Higgs
Assistant Chief Riley Pilgrim

Operations Chief Dusty Dern
Fire Marshal Brad Larson
Director of Communications Nile Easton
Human Resources Director Arriann Woolf
Executive Assistant Cyndee Young

### **Board of Directors**

Alta Town Harris Sondak
Brighton Town Dan Knopp
Copperton Township Kathleen Bailey
Cottonwood Heights City Mike Peterson
Eagle Mountain City Tom Westmoreland
Emigration Township Gary Bowen
Herriman City Jared Henderson
Holladay City Rob Dahle
Kearns Township Kelly Bush

Magna Township Trish Hull
Midvale City Robert Hale
Millcreek City Jeff Silvestrini
Riverton City Sheldon Stewart
Salt Lake County Catherine Kanter
Salt Lake County Dea Theodore
Taylorsville City Kristie Overson
White City Township Allan Perry

#### MEMBER FEE



Member Fee System Description
Service Demand Proportioning Among Members
Proportioning Service Maps
FY21/22 Member Fee Breakdown by Station
FY21/22 Member Fee Chart
Weighted Voting

## MEMBER FEE SYSTEM

The Board of Directors adopted the revised member fee system as part of the FY18/19 budget process. The fee system is designed to achieve the following objectives:

- Accurately assess each member for the services provided to their area, while benefiting from cost sharing of the regional delivery of overall services.
- Provide a method, based on the adopted budget, which can be updated with transparency each year, including a return of excess fund balance from the prior fiscal year.
- Provide an opportunity for individual members to have some control of their costs, based on their community's risk tolerance, with minimal financial impact to the other members.
- Provide a method to accurately and transparently assess the impact of new or separating members, by restructuring the member fee based on estimated cost adjustments.

The method provides a direct cost for staffing the Engine or Truck Company first due area in the UFA member's municipality or Salt Lake County and a shared cost for all the services that are regional. The regional costs are broken into Service Delivery, Support Services and Capital Replacement and shared equally between all the engine and truck companies, regardless of crew size.

- Service delivery includes those costs involved in providing service directly to the communities; EMS
  transport, battalion chiefs, fire inspection, fire investigation, bomb squad, community events, and
  station operational costs are examples of regional service delivery
- Support services includes those costs that support the service delivery; Fire training, EMS training, administration, finance, human resources, information technology, and most of logistics are examples of regional support services
- Capital Replacement is the debt service required to fund our capital replacement plan.

The adopted method makes it very simple to determine the cost of services for a community. For FY21/22, every three-person crew cost \$2,232,603 and a four-person crew costs \$2,654,017. This cost provides the full service as described above. As an example, a three-station municipality who staffs one three-person crew at each station would cost \$6,504,846. The additional ambulances are part of the total agency service delivery with their cost and revenue shared by all municipalities and factored into the member fee system.

When first due areas overlap between members, the percentage of emergency incidents within the member's portion of the first due area, over a three-year period, determines the percentage of that member's use of the engine/truck companies assigned to that station.

• Example: If 72% of the incidents one station is responding to were in one member's community, that member would pay for 72% of the staffing and regionalized costs for that station.

The individual member fee is determined by establishing the percentage of service provided by the engine and truck companies covering their community. The budget document will display the actual cost, based on that percentage, which each member pays for every division in the UFA. With the example above, Cottonwood Heights has three stations serving their community, however, they only are responsible to fund 1.71 of those stations in FY21/22 due to this overlap between members, reducing the cost to \$4,188,982.

After establishing the member fee for the fiscal year, the under expend from the prior year budget is credited back to the member. This credit is based on the percentage of the total member fee that member paid.

## MEMBER FEE SYSTEM

A member wishing to control their costs can do so during the annual budget process and through staffing levels inside of their first due response areas, where they are paying for 51% or more of the service. Each member has the opportunity to determine their risk tolerance for the community. The Fire Chief will assist the member in understanding their risk and will determine the level of risk tolerance for the firefighters providing the service.

A city requesting to join the UFA will require an analysis of their response area to determine a new proportional breakdown for all members. Each division will evaluate the impact of service to the new city. Typical impacts include station staffing and operating costs, fire prevention and investigation and adjustment to the capital replacement plan. This would cause a modification of the regionalized cost for engine and truck companies, thereby affecting the individual member fees.

A member separating from the UFA will modify the total cost of service in the same way as a new member joining. The direct costs for station staffing and any divisional budgetary reductions, if applicable, resulting from the member separating from service is removed from the total member fee. This causes a modification of the regionalized cost for engine and truck companies, thereby affecting the individual member fees.

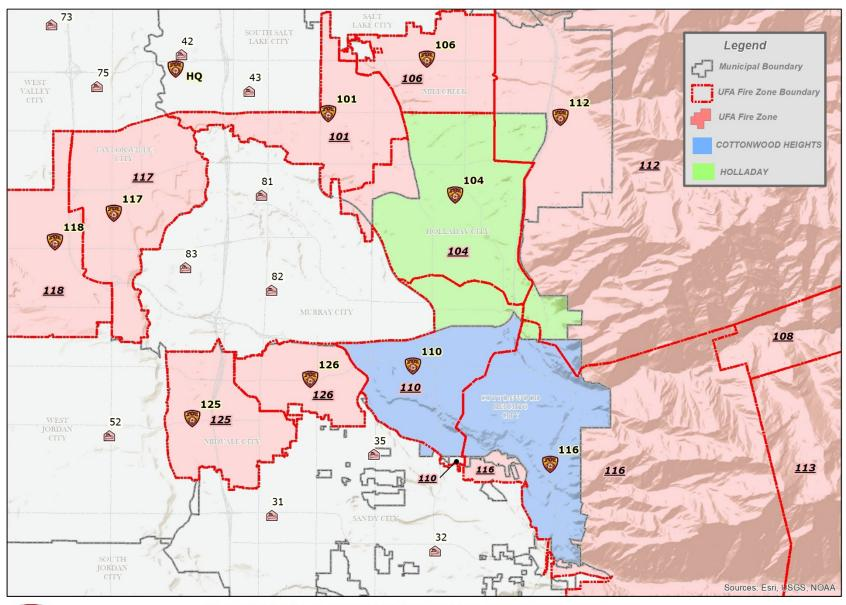
The UFA budget document will include a section on proposed member fees based on the proposed budget with a breakdown of station staffing and regionalized services for each member. The adoption of the annual budget will finalize the individual member fees.

#### Definitions:

- <u>First Due area</u>: The geographical area that the station serves where they are closer than any other station. These engine or truck companies assigned to that station are normally "first due" on incidents in this geographical area.
- Engine Company: A crew of three or four firefighters working on an apparatus with the capability
  of pumping water. The apparatus carries the tools necessary to assist the firefighters in solving
  most problems they face, including medical emergencies.
- <u>Truck Company</u>: A crew of three or four firefighters working on an apparatus with a fixed aerial ladder, a large assortment of ground ladders and the capability of pumping water. The apparatus carries the tools necessary to assist the firefighters in solving most problems they face, including medical emergencies.
- <u>Total Member Fee</u>: The total cost of UFA services less any external revenue.
- <u>Individual Member Fee</u>: The cost of services for each member.
- <u>Incidents in the first due area</u>: The total number of incidents inside the station's first due geographical boundary, regardless of the type of incident or which unit is responding.
- <u>Fully loaded cost of a 24/7 crew</u>: The total cost to staff one engine or truck company in its first due area along with the overtime required to maintain full staffing.

#### SERVICE DEMAND PROPORTIONING AMONG UFA MEMBERS

	SERVICE DEMAI	ND (2018-2020)	SERVICE DEMAN	ND (2017-2019)	Percentage
STATION - MEMBER	INCIDENTS	PERCENTAGE	INCIDENTS	PERCENTAGE	Difference
103 - Herriman	1,999	91.57%	1,757	89.42%	2.169
103 - UFSA	182	8.34%	207	10.53%	-2.20%
103 - Riverton	2	0.09%	1	0.05%	0.049
TOTAL	2,183	100%	1,965	100%	
104 - Holladay	4,196	70.88%	4,057	71.39%	-0.519
104 - UFSA	1,724	29.12%	1,626	28.61%	0.519
TOTAL	5,920	100%	5,683	100%	
110 - Cottonwood Heights	3,861	87.23%	3,937	87.68%	-0.45%
110 - Holladay	547	12.36%	540	12.03%	0.339
110 - UFSA	18	0.41%	13	0.29%	0.129
TOTAL	4,426	100%	4,490	100%	
112 - UFSA	2,921	84.54%	2,766	83.09%	1.46%
112 - Holladay	530	15.34%	560	16.82%	-1.48%
112 - Cottonwood Heights	4	0.12%	3	0.09%	0.039
TOTAL	3,455	100%	3,329	100%	
116 - Cottonwood Heights	2,254	83.79%	2,168	84.03%	-0.24%
116 - UFSA	296	11.00%	272	10.54%	0.469
116 - Holladay	140	5.20%	140	5.43%	-0.229
TOTAL	2,690	100%	2,580	100%	
101 8:	0 /0 - 1	-00 TE-1	2.1.1	22.12~	1 0000
121 - Riverton	2,405	92.75%	2,141	92.40%	0.359
121 - Herriman	188	7.25%	176	7.60%	-0.35%
TOTAL	2,593	100%	2,317	100%	
123 - Herriman	1,569	79.48%	1,316	74.73%	4.759
123 - Herriman 123 - Riverton	1,569	79.48%	1,316	74.73% 25.27%	
					-4.75%
TOTAL	1,974	100%	1,761	100%	



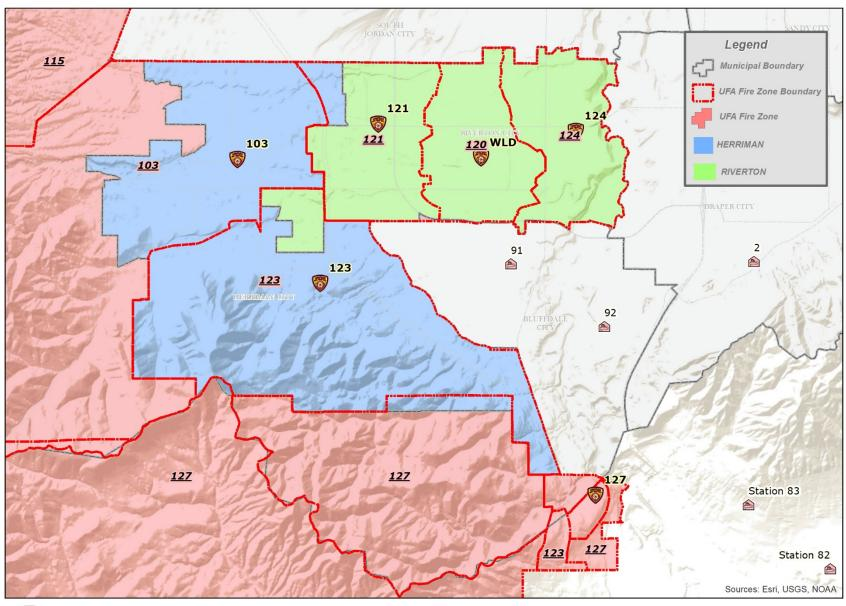


#### **UFA MEMBER SERVICE DEMAND DISTRIBUTION: 2018-2020**

The information in this map is provided as a visualization tool for reference purposes only. While Unified Fire Authority seeks to provide the most correct and complete data available, no warranty or guarantee is made as to the content, accuracy, timelinesse, or completeness of the data provided herein or its fitness for a particular purpose. Unified Fire Authority shall assume no liability for errors, omissions, or inaccuracies in the information provided or for actions taken by users of this product. Unified Fire Authority reserves the right to correct, update, modify or replace GIS products without notification.

Map prepared by Salt Lake County Surveyor April 4, 2021







#### UFA MEMBER SERVICE DEMAND DISTRIBUTION: 2018-2020

The information in this map is provided as a visualization tool for reference purposes only. While Unified Fire Authority seeks to provide the most correct and complete data available, no warranty or guarantee is made as to the content, accuracy, timeliness, or completeness of the data provided herein or its fitness for a particular purpose. Unified Fire Authority shall assume no liability for errors, omissions, or inaccuracies in the information provided or for actions taken by users of this product. Unified Fire Authority reserves the right to correct, update, modify or replace GIS products without notification.

Map prepared by Salt Lake County Surveyor April 4, 2021



#### **UFA MEMBER FEE BREAKDOWN BY STATION - FY 21-22**

	STAFFING	R	EGIONAL COSTS	S		UI	FSA	COTTONWO	OD HEIGHTS	HOLL	ADAY	HERR	IMAN	RIVE	RTON
STATION	ENGINES/TRUCKS	SERVICE DELIVERY	SUPPORT	DEBT SERVICE	TOTAL COST	FY21/22 %	AMOUNT	FY21/22 %	AMOUNT	FY21/22 %	AMOUNT	FY21/22 %	AMOUNT	FY21/22 %	AMOUNT
101	1,711,156	308,561	473,494	160,807	2,654,017	100.00%	2,654,017		0		0	·	0		0
102	1,711,156	308,561	473,494	160,807	2,654,017	100.00%	2,654,017		0		0		0		0
103	1,711,156	308,561	473,494	160,807	2,654,017	8.34%	221,345		0		0	91.57%	2,430,284	0.09%	2,389
104	1,711,156	308,561	473,494	160,807	2,654,017	29.12%	772,850		0	70.88%	1,881,168		0		0
106	1,711,156	308,561	473,494	160,807	2,654,017	100.00%	2,654,017		0		0		0		0
108	1,289,742	308,561	473,494	160,807	2,232,603	100.00%	2,232,603		0		0		0		0
109	1,711,156	308,561	473,494	160,807	2,654,017	100.00%	2,654,017		0		0		0		0
110	1,711,156	308,561	473,494	160,807	2,654,017	0.41%	10,881	87.23%	2,315,099	12.36%	328,037		0		0
111	1,711,156	308,561	473,494	160,807	2,654,017	100.00%	2,654,017		0		0		0		0
112	1,711,156	308,561	473,494	160,807	2,654,017	84.55%	2,243,972	0.12%	3,185	15.34%	407,126		0		0
113	1,289,742	308,561	473,494	160,807	2,232,603	100.00%	2,232,603		0		0		0		0
115	1,289,742	308,561	473,494	160,807	2,232,603	100.00%	2,232,603		0		0		0		0
116	1,289,742	308,561	473,494	160,807	2,232,603	11.00%	245,586	83.79%	1,870,698	5.20%	116,095		0		0
117A	1,711,156	308,561	473,494	160,807	2,654,017	100.00%	2,654,017		0		0		0		0
117B	1,711,156	308,561	473,494	160,807	2,654,017	100.00%	2,654,017		0		0		0		0
118	1,711,156	308,561	473,494	160,807	2,654,017	100.00%	2,654,017		0		0		0		0
119	1,289,742	308,561	473,494	160,807	2,232,603	100.00%	2,232,603		0		0		0		0
121	1,711,156	308,561	473,494	160,807	2,654,017	0.00%	0		0		0	7.25%	192,416	92.75%	2,461,601
123	1,711,156	308,561	473,494	160,807	2,654,017	0.00%	0		0		0	79.48%	2,109,413	20.52%	544,604
124	1,711,156	308,561	473,494	160,807	2,654,017	0.00%	0		0		0		0	100.00%	2,654,017
125	1,711,156	308,561	473,494	160,807	2,654,017	100.00%	2,654,017		0		0		0		0
126	1,711,156	308,561	473,494	160,807	2,654,017	100.00%	2,654,017		0		0		0		0
251	1,289,742	308,561	473,494	160,807	2,232,603	100.00%	2,232,603		0		0		0		0
252	1,711,156	308,561	473,494	160,807	2,654,017	100.00%	2,654,017		0		0		0		0
TOTAL:	38,539,265	7,405,460	11,363,844	3,859,364	61,167,932										
% of Total Expenditures	50.4%	9.7%	14.9%	5.1%	80.1%	UI	FSA	соттонис	OD HEIGHTS	HOLL	ADAY	HERR	IMAN	RIVE	RTON
			Membe	er Fee before credit	\$61,167,932	\$43,8	351,801	\$4,18	88,982	\$2,73	32,426	\$4,73	32,113	\$5,66	52,612
			Percent o	f total Member Fee	100.00%	71.	.69%	6.8	35%	4.4	17%	7.7	4%	9.2	26%
		Fund Balance Cr	edit (Under expend	d from previous FY)	\$2,495,165	\$1,78	88,805	\$170	0,877	\$11	1,461	\$193	3,033	\$230	0,990
			Men	nber fee with credit	\$58,672,768	\$42,0	062,996	\$4,01	8,105	\$2,62	20,964	\$4,53	9,081	\$5,43	31,622
	Percentage adjustment from FY20/21		3.50%	3.9	50%	3.0	)2%	1.7	<b>73</b> %	7.5	3%	1.5	50%		
	Total Number of Fire Stations with a First Due area serving Member				<u> </u>		3		4	3			4		
		al number of stations		•	24		7.33		71		04		78		13
				20/21 Member Fee	56,688,665		39,025		0,378		6,464		1,272		1,526
				se) from current fee	1,984,103		23,971		7,727		500		,809		096

#### MEMBER FEE CHART - FY21/22

Division budgets broken out by each UFA Member

	EXPENDITURES	REVENUE (1)	MEMBER FEE	UFSA	C. HEIGHTS	HOLLADAY	HERRIMAN	RIVERTON
		NE VENOE	100%	71.691%	6.848%	4.467%	7.736%	9.257%
Operations	\$49,407,652	\$11,209,593	\$38,198,059	\$27,384,507	\$2,615,929	\$1,706,341	\$2,955,103	\$3,536,179
Special Operations	\$119,182	\$0	\$119,182	\$85,443	\$8,162	\$5,324	\$9,220	\$11,033
Camp Williams	\$645,664	\$645,664	\$0	\$0	\$0	\$0	\$0	\$0
Fire Prevention	\$1,541,163	\$195,000	\$1,346,163	\$965,075	\$92,190	\$60,134	\$104,143	\$124,621
Fire Training	\$1,099,198	\$0	\$1,099,198	\$788,024	\$75,277	\$49,102	\$85,037	\$101,758
EMS	\$1,767,909	\$211,818	\$1,556,091	\$1,115,575	\$106,566	\$69,512	\$120,383	\$144,055
Special Enforcement	\$961,990	\$43,500	\$918,490	\$658,473	\$62,901	\$41,030	\$71,057	\$85,029
Urban Search and Rescue	\$736,008	\$706,091	\$29,917	\$21,448	\$2,049	\$1,336	\$2,314	\$2,770
Wildland	\$2,484,255	\$2,227,074	\$257,181	\$184,375	\$17,613	\$11,489	\$19,896	\$23,808
Emergency Mgmt	\$2,385,118	\$2,565,844	(\$180,726)	(\$129,564)	(\$12,377)	(\$8,073)	(\$13,981)	(\$16,731)
Administration	\$3,660,644	\$628,711	\$3,031,933	\$2,173,618	\$207,637	\$135,439	\$234,558	\$280,681
Finance	\$2,258,477	\$1,071,412	\$1,187,065	\$851,017	\$81,294	\$53,027	\$91,834	\$109,892
Information Outreach	\$919,568	\$34,678	\$884,890	\$634,385	\$60,600	\$39,529	\$68,457	\$81,919
Human Resources	\$804,164	\$0	\$804,164	\$576,512	\$55,072	\$35,923	\$62,212	\$74,445
Logistics	\$6,081,061	\$1,013,955	\$5,067,106	\$3,632,651	\$347,012	\$226,352	\$392,005	\$469,087
Information Technology	\$3,101,656	\$111,800	\$2,989,856	\$2,143,453	\$204,755	\$133,560	\$231,303	\$276,785
Debt Service	\$3,859,364	\$0	\$3,859,364	\$2,766,810	\$264,302	\$172,401	\$298,571	\$357,280
TOTAL COST	\$81,833,073	\$20,665,140	\$61,167,933	\$43,851,801	\$4,188,982	\$2,732,426	\$4,732,113	\$5,662,612
Less Excess Fund Balance		\$2,495,165	\$1,788,805	\$170,877	\$111,461	\$193,033	\$230,990	
TOTAL MEMBER FEE			\$58,672,768	\$42,062,996	\$4,018,105	\$2,620,964	\$4,539,081	\$5,431,622

<sup>(1)</sup> Revenue includes one-time use of fund balance

In April 2020, a revised and restated Interlocal Agreement was adopted by the governing bodies of all member agencies. Weighted voting was implemented as part of the new agreement. The following information defines weighted voting as outlined in the agreement and provides tables that identify the weighted vote effective July 1, 2021 with the adoption of the proposed budget. This table will be amended once the population numbers for 2020 are available from the Kem Gardner Policy Institute.

For all matters related to the governance of the Authority, each Board Member will be entitled to one vote on the Board and matters, unless otherwise specifically stated herein, will be passed by a vote of at least a majority of the Board at a duly noticed meeting; i.e., the affirmative vote of at least a majority of all Board Members rather than a majority of a quorum of the Board Members present at the particular meeting.

In regards to any proposed vote of the Board, to be taken pursuant to the above, to adopt a fiscal year's tentative or final budget, or to adopt any budget amendment, any two Board Members (or alternates) representing separate Parties who are present at a Board Meeting may call for a "weighted vote," at which time, after an opportunity for discussion and deliberation by the Board, a vote will be taken on such issue based upon a weighted voting system with the weight of each Board Member's vote being determined as follows:

A "Member Fee Percentage" will be calculated by computing the percentage each Party is paying for the Authority's services in comparison to the total of all Member Fees (Member Fees for this calculation do not include payments for County-wide services provided for by Salt Lake County). UFSA will not be considered a Party for this calculation as its Member Fee in comparison to the total of all Member Fees will be allocated among its member entities in proportion to each Party's taxable value for that fiscal year as calculated by the Utah State Tax Commission.

A "Population Percentage" will be calculated by comparing a Party's population to the total population of the communities served by the Authority, using the most recently available census data, as updated by the Kem C. Gardner Policy Institute or other agency subsequently designated by the State of Utah for population estimates.

Each Party's Member Fee Percentage and its Population Percentage will then be averaged (i.e. 50 percent allocation by Member Fee Percentage and 50% by Population Percentage) to create the final "Weighted Voting Percentage" for that Party.

The County's Weighted Voting Percentage will be divided and allocated equally to each of the County's Board Members for the purposes of a weighted vote. In no event will the total percentage of weighted voting allocated to the County Board Members exceed the County's Weighted Voting Percentage.

When weighted voting is requested under this paragraph, approval of the budget or amendment will pass with an affirmative vote of the majority of the weighted vote, i.e. a vote that exceeds fifty percent of the total weighted vote of all Board Members rather than a majority of a quorum of the Board Members present at the particular meeting.

## **FY21/22 WEIGHTED VOTE**

50% POPULATION (2019 DATA) - 50% MEMBER FEE - JULY 1, 2021

30// OF GENTION (2013 BNTN) 30// WEINBERT 22 30E1 1, 2021							
<u>MEMBER</u>	<u>POPULATION</u>	MEMBER FEE	WEIGHT				
Alta Town	0.09%	1.00%	0.54%				
Brighton	0.06%	1.41%	0.74%				
Copperton Metro Township	0.19%	0.11%	0.15%				
Cottonwood Heights City	7.72%	6.89%	7.30%				
Eagle Mountain City	9.15%	7.26%	8.20%				
Emigration Metro Township	0.37%	0.88%	0.63%				
Herriman City	11.28%	7.46%	9.37%				
Holladay City	7.15%	4.55%	5.85%				
Kearns Metro Township	8.08%	4.63%	6.36%				
Magna Metro Township	6.33%	4.05%	5.19%				
Midvale City	8.01%	8.00%	8.01%				
Millcreek City	14.00%	19.01%	16.51%				
Riverton City	10.25%	9.45%	9.85%				
Salt Lake County - Deputy Mayor (50%)	1.13%	6.33%	3.73%				
Salt Lake County - Council (50%)	1.13%	6.33%	3.73%				
Taylorsville City	13.77%	11.73%	12.75%				
White City Metro Township	1.28%	0.91%	1.09%				
TOTAL	100.00%	100.00%	100.00%				

2019 POPULATION							
Municipality	<u>Population</u>	% of Total					
Alta Town	374	0.09%					
Brighton Town	260	0.06%					
Copperton Metro Township	799	0.19%					
Cottonwood Heights City	33,161	7.72%					
Eagle Mountain City	39,301	9.15%					
Emigration Metro Township	1,601	0.37%					
Herriman City	48,472	11.28%					
Holladay City	30,719	7.15%					
Kearns Metro Township	34,727	8.08%					
Magna Metro Township	27,179	6.33%					
Midvale City	34,419	8.01%					
Millcreek City	60,169	14.00%					
Riverton City	44,052	10.25%					
Salt Lake County Unincorporated	9,726	2.26%					
Taylorsville City	59,174	13.77%					
White City Metro Township	5,512	1.28%					
TOTAL	429,645	100.00%					

Source: Kem Gardner Policy Institute, University of Utah: July 1, 2019

Salt Lake and Utah County Subcounty Estimates

MEMBER FEE: July 1, 2021

#### **Member FUNDING TO UFA** % of UFSA % OF FUNDING UFSA\* \$42,062,996 71.69% Alta Town 1.40% 1.00% Brighton 1.97% 1.41% Copperton Metro Township 0.11% 0.16% Cottonwood Heights City \$4,018,105 6.85% **Eagle Mountain City** 10.13% 7.26% 1.23% 0.88% **Emigration Metro Township** \$4,539,081 7.74% Herriman City \$2,620,964 4.47% **Holladay City** Kearns Metro Township 6.46% 4.63%

\$5,431,622

58,672,768

5.66%

11.17%

26.53%

8.83%

8.83%

16.37%

1.26%

100.00%

4.06%

8.01%

19.02% 9.26%

6.33%

6.33%

11.74%

0.91%

100.00%

TOTAL

Magna Metro Township

Salt Lake County - Deputy Mayor (50%)

Salt Lake County - Council (50%)

White City Metro Township

Midvale City

Millcreek City

**Riverton City** 

**Taylorsville City** 

<sup>\*</sup>UFSA is weight is divided between service area members based on taxable value



Since its inception in 2004, through July 2008, Unified Fire Authority had a contract with Gold Cross Ambulance to provide ambulance transport services within its jurisdiction, with the exception of Draper and Riverton. Gold Cross billed patients for transport and then remitted a Paramedic Aboard fixed fee (PMA) to UFA for each transport utilizing a UFA Paramedic (PM), who had the ability to provide both Advanced Life Support (ALS) and Basic Life Support (BLS).

Beginning July 2008, UFA assumed ambulance transport responsibility from Draper and Riverton, and after negotiation with Gold Cross Ambulance, UFA obtained licenses to provide 911 emergency ambulance transport services on the west side of UFA's jurisdiction. UFA began providing 911 emergency ambulance services to all communities within UFA jurisdiction July 2009.

The 2008 agreement between UFA and Gold Cross provided UFA with the exclusive license from the Bureau of Emergency Medical Services to provide 911 Ambulance Service, defined as all ambulance transports that are initiated by 911 emergency call to UFA's dispatch service or initiated by call to Gold Cross's seven-digit telephone number and are designated for referral to UFA. Gold Cross is available to provide back up to the UFA for 911 Ambulance Service in UFA's service area, but only at the request of the UFA.

The 2008 agreement also provided Gold Cross with the exclusive license to provide all Non-911 Ambulance Services, including Interfacility transfers. Municipality sponsored events, in which sponsors request UFA's assistance for ambulance stand-by service, is excluded from this agreement.

UFA Transport services expanded in 2011 with Midvale City and in 2013 with Eagle Mountain City joining the UFA. In July 2017, Draper City separated from UFA and provided its own ambulance transport service within its community. Also in July 2017, the number of UFA frontline ambulances reduced from 26 (combination of jump units and staffed units) to 10 (staffed units). Ambulances transitioned from ALS to BLS and most of the Heavy apparatus became ALS units. All part-time firefighter employees transitioned from assignments on the heavy fire apparatus to EMS-only personnel working on the ambulances.

Five of the UFA's ten ambulances were staffed with EMS personnel, five with full-time Firefighters and five with part-time EMS. In Fall 2017, one part-time EMS 24-hour ambulance converted to two peak demand ambulances and a third peak demand BLS ambulances was added staffed with part-time EMS.

Multiple factors resulted in these changes:

- Importance of communities in having as many four-person crews as possible.
- Difficulty in hiring and retaining qualified part-time Firefighters.
- Separation of Draper City from UFA and the closing of fire stations 107 and 120.
- Reduction in ambulances to facilitate with increasing the staffing on heavy apparatus.
- No longer utilizing part-time Firefighters on heavy apparatus.





Under the new staffing model, it became evident that changing ambulances from ALS to BLS was affecting the transport volume and ALS/BLS billing rate; thereby affecting the revenue. Mutual aid arrangements with neighboring agencies were utilized to transport patients when ALS ambulance transport was needed, as well as when UFA ambulances were unavailable for BLS transport. There were several pockets of the UFA that also required a third unit to achieve ALS care, causing an excessive response to a routine emergency.

Staff also identified the challenges in its dependency on the part-time EMS only program. In 2017, UFA was staffing eight 24-hour seats and six 12-hour seats with part-time staff. This required a total roster of 130 part-time employees. This roster experienced significant turnover and was causing challenges when needing experienced personnel to staff the ambulances.

Chief Petersen called for an evaluation of the 911 Emergency Transport program, first, to evaluate the net cost of providing transport services and second, to evaluate the options to serve our communities best.

Assistant Chief of Emergency Operations, Stephen Higgs, headed a discussion on the cost of a variety of options and then established an Ambulance Staffing Committee to study options with respect to 911 Emergency Transport. Personnel from across UFA were brought together to study the issues, ultimately Six options were identified and reviewed for their effectiveness and efficiency.

Options reviewed by the Ambulance Staffing Committee:

- Option #1: No changes to current staffing Operate with nine 24-hour BLS ambulances (five staffed with full-time Firefighters and five staffed with part-time EMS) and three peak demand BLS ambulances staffed with part time EMS
- Option #2: Reduce the dependency on the part-time program and hire full-time Firefighters to staff the 24-hour ambulances, continue staffing peak demand ambulances with part time EMS staff
- **Option #3:** Eliminate the part-time program Staff five full-time Firefighters on five ambulances and full-time EMS only on all remaining ambulances
- Option #4: Eliminate part-time program and full-time Firefighter positions on ambulances and staff all ambulances with full-time EMS only at the BLS level
- **Option #5:** Eliminate part-time and full-time Firefighter positions and staff all ambulances with full-time civilian EMT's and Paramedics (Single medic, single EMT)
- **Option #6:** Eliminate all ambulance transport by UFA and collect Paramedic Aboard fee from transporting agency

The options were examined for several months, including a six-month beta test using full-time staff and pairing one EMT with one Paramedic on all units at three fire stations.

Option #2 was recommended to Chief Petersen, including the implementation of a single PM/single EMT (1-1) staffing model. This proposal did not have unanimous agreement among those on the committee; however, the majority of the committee felt the option was the best for both the organization and the communities served.

The recommendation also required the transition from five full-time Firefighter ambulances and four part-time EMS ambulances to one full-time Firefighter ambulance with eight blended full-time and part-time EMS ambulances. The peak demand ambulances would transition from BLS to a Paramedic and EMT and continue to staff from the part-time EMS only employee group.

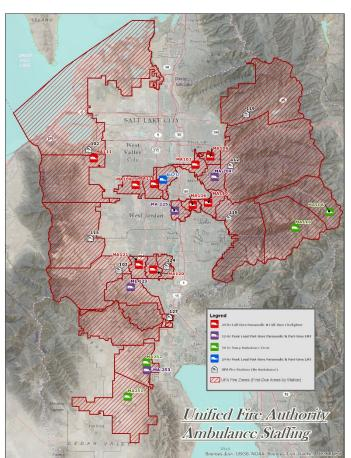
This change represented a significant departure from the historical method of providing ALS care. Two Paramedics had been on ALS units since the inception of ALS care at the UFA (Salt Lake County) in the 1970's, however, as mentioned before, this model offered more for the community and the organization.

The following identified why the 1-1 model was important to the Vision, Mission, and Values:

- Every incident has a Paramedic on the first arriving unit; a second Paramedic will arrive either at the same time or quickly thereafter.
- A UFA PM can care for the patients from first touch to the hospital.
- A four-person crew can be back in service quickly with three personnel until their PM returns.
- There is no need for a third unit for normal ALS incidents.
- UFA does not lose transport revenue with mutual aid agencies providing transports.
- Deployment is consistent across the UFA, allows the CAD to work without interference.
- Allows for rotation of personnel between the heavy apparatus and ambulances.
- No employee is permanently assigned to an ambulance
- Provides expansion of the Firefighter's role in patient care.
- Eventually staffing nine 24-hour ambulances with career Firefighters will enhance the service capacity.

Primary challenges encountered with the transition to single Paramedic-single EMT (1-1):

- This implementation is a major change for Paramedics, and outside of traditional practice.
- EMT's require more training on supporting their partner PM; an Advanced EMT program should be available for Firefighters.
- There is a return to part-time working on the same crew as career staff.
- The need to hire 24 new Firefighter positions (eight per day) to replace the part-time EMS only on the 24-hour ambulances.



In November 2018, the UFA Board of Trustees accepted the recommendation presented by Chief Petersen and authorized six new Firefighter positions immediately and accepted the plan to transition the 24-hour ambulances from part-time EMS to full-time Firefighters. The FY19/20 budget proposed nine additional positions, with nine positions to complete the transition proposed in the FY20/21 budget.

The one EMT and one PM (1-1) process was launched February 2019 and has succeeded in providing Advanced Life Support (ALS) to the public with every emergency response unit in the UFA service area.

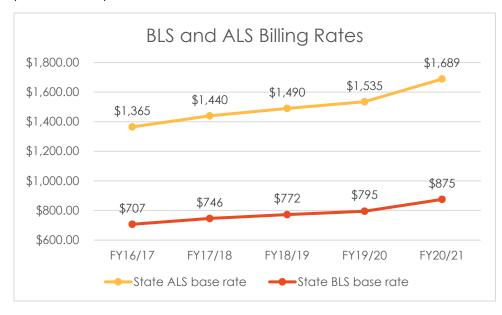
To improve response times and increase UFA's ability to service its communities' transport needs, the UFA Board approved adding two peak load ambulances. Peak load ambulances were added in Eagle Mountain in July 2019 and in Herriman City in October 2019.

In April 2021, UFA expanded peak load service in Taylorsville with UFA's first 24-hour peak load ambulance stationed at Station 117. We will also increase to peak load service in Holladay (from six

to seven days per week) beginning July 1, 2021. In order to accommodate continued growth in Eagle Mountain, a peak load ambulance is planned to convert to full-time 24-hour coverage in June 2022.

### Financial Aspect of 911 Emergency Transport

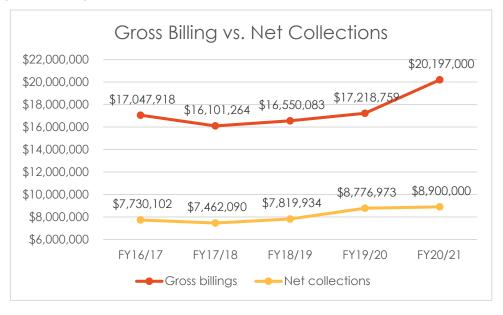
UFA contracts with Gold Cross to provide ambulance billing services. UFA is responsible for quality assurance (QA) on all transport patient care reports. Crewmembers prepare patient care reports for QA review, which is then performed by Emergency Medical Services (EMS) staff to ensure that reports are accurate and complete prior to being sent to Gold Cross for billing. Gold Cross converts these reports into a billable format for reimbursement, as well as receiving and applying payments, correspondence with patients, and pre-collection services.



of The State Utah authorizes **UFA** to bill different rates for Basic Life (BLS) and Support Life Advanced Support UFA reviews the (ALS). actual service provided to the patient during treatment and transport to determine which rate to The ALS rate is utilize. applied when advanced procedures administered require a Paramedic and the BLS rate is applied to all other transports. Historically, been billing has

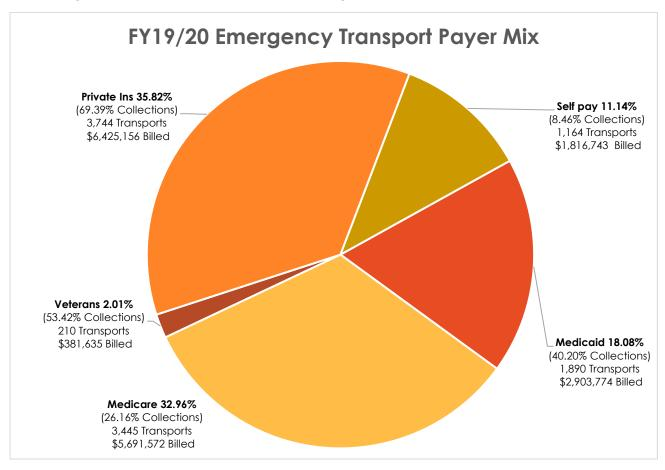
approximately 64% ALS and 36% BLS. With BLS ambulances in operation for FY17/18, the actual split was 60% ALS and 40% BLS. After implementing 1-1 staffing model, UFA was able to return the ALS/BLS split to 63%/37% in FY18/19 and 64%/36% in FY19/20.

Gross collection rates are determined by comparing net payments made to amounts billed. Net collection rates are determined by comparing net payments made, less contractual discounts, to amounts billed. The following chart shows the aross collection versus net collections from FY16/17 to FY20/21. Gross collection rates have run from 44% to 51% of total billing. Note: FY20/21 figures are based on estimates



Payer mix affects the ability to collect for transport bills; the percentage of revenue from private insurance, government insurance and self-paying individuals. UFA segments its accounts into five different payer categories, which comprise our payer mix. Each of these payer types has a different collection rate.

The following chart shows the FY19/20 Payer mix along with collection and activity data for each:



Fixed payers pay a fixed amount set by the government and UFA is unable to collect the balance above the allowable amount. The balance must be written off as a contractual discount, which creates a difference in collection rates. Medicaid collection was 51.4% in FY19/20; however, after applying the state assessment for Medicaid, the actual collection rate drops to 40.2%.

Privately insured individuals are billed the remaining balance after private insurance meets its payment obligation. Self-pay (uninsured) patients typically do not have the means to pay for their transport and collection on these accounts is generally the most difficult.

The following chart represents the fully loaded cost of operating ALS transport service. The operational salaries and wages represent the cost of staffing the ambulances. We have allocated non-personnel costs based on what may be eliminated if 911 emergency transport were to no longer be provided by UFA.

911 Emergency Transport Costs	Actual 6/30/2019	Actual 6/30/2020	Estimated 6/30/2021	Budget 6/30/2022
Gross billings	\$16,550,083	\$17,218,759	\$20,197,000	\$20,232,546
Net collections received during FY	\$7,819,934	\$8,776,973	\$8,900,000	\$8,932,546
Gross collection rate	47%	51%	44%	44%
Operational salaries & wages	\$3,950,265	\$4,867,272	\$5,441,675	\$5,817,693
Operational benefits	\$1,188,616	\$1,531,809	\$1,913,986	\$2,148,373
Contract services	\$348,048	\$395,611	\$389,325	\$400,000
Maintenance & supplies	\$437,029	\$364,212	\$339,946	\$373,064
Administration & overhead	\$219,968	\$173,873	\$271,410	\$279,408
Depreciation	\$596,625	\$449,456	\$401,582	\$339,087
Medicaid assessment	\$334,200	\$325,274	\$310,000	\$400,000
Non-capital equipment purchases	\$0	\$108,022	\$37,500	\$113,264
Interest on long-term debt	\$12,575	\$38,937	\$34,316	\$25,877
Total Costs	7,087,325	8,254,465	9,139,739	9,896,766
Net Revenue/(Expenditure)	732,609	522,508	(239,739)	(964,220)

<sup>\*</sup>Note: Budgeted FY21/22 collections shown above assume no increase in net collections. Ambulance collections for FY20/21 are estimated conservatively at \$8,932,546. Any excess revenues collected by UFA are included in the calculation of the next budget year's member fee credit.

### OFFICE OF THE FIRE CHIEF



### Dan Petersen

Dan began his fire service career in 1979 as a Volunteer Firefighter in Josephine County, Oregon. From 1980 to 1988 he worked for Valley Fire Service (now known as Rural Metro) serving as a Firefighter, Engineer, and Captain. Dan worked for Medford Fire-Rescue in Oregon from 1988 through 2010 serving as a Firefighter, Acting Captain, Shift Battalion Chief, Training/EMS Chief, and Deputy Chief of Administration. Between October 2010 and January 2017, he

served as the Fire Chief for Jackson County Fire District 3 in Southern Oregon. On January 17, 2017, Dan became the Fire Chief for the Unified Fire Authority and moved to Salt Lake from Oregon.

Dan holds a master's degree in Management from Southern Oregon State University, a Bachelor of Science in Fire Administration from Western Oregon State University, and an Associate of Science in Fire Science from Rogue Community College. Dan is a graduate of the National Fire Academy Executive Fire Officer Program.

Dan is originally from the Chicagoland area and a big fan of the Chicago Cubs and Blackhawks. He and his wife Jenni have been married since 1984 and have two children; one serving as a Nurse in Portland, Oregon, and the other serving as a Firefighter in Colorado Springs, Colorado.

The Fire Chief serves as the Chief Executive Officer of the Unified Fire Authority. The Chief Legal Officer, Brian Roberts, works directly for the UFA Board of Directors.

### OFFICE OF THE FIRE CHIEF INCLUDES:

- Chief Legal Officer Brian Roberts
- Chief Financial Officer Tony Hill
- · Assistant Chief Riley Pilgrim, Administration and Planning
- Assistant Chief Steve Higgs, Emergency Services
- Assistant Chief Dominic Burchett, Support Services
- Director of Communications Nile Faston
- Division Chief Clint Mecham, Emergency Management
- Executive Assistant / Board Clerk Cyndee Young

### Statement of Purpose and Services Provided

The goal of Information Outreach (IO) is to improve the safety and well-being of the public through proactively communicating UFA's Vision, Mission and Values with internal and external stakeholders.

Information Outreach accomplishes this through:

- Reputation and Brand Management
- Media Relations
- Internal Communications
- Social Media Strategy
- Website Management
- Community Relations & Education (station tours, community events, CERT classes, CPR classes)

### Division Manager Budget Message

Information Outreach's budget for FY21/22 reflects continued support of the tactics and strategies it employs to provide communication and outreach support to UFA and its communities.

Three items that are classified as projects are included in the FY21/22 Information Outreach budget:

- 1. \$6,000 to produce educational and marketing material for public usage regarding both PulsePoint and the Push to Survive campaign.
- 2. \$14,000 Centennial commemoration: 2021 is the 100<sup>th</sup> anniversary of the forming of the Salt Lake County Fire Department that formed the foundations of the Unified Fire Authority. To commemorate this, we propose purchasing specially designed challenge coins (\$12,000) and banners (\$2,000) as part of the official commemoration in late fall. (Commemorative coins will be purchased by those interested to reimburse the cost of the coins.)
- 3. \$6,000 Photographic equipment and drone purchasing: UFA has been increasing its community engagement through its improvement of video and photo documenting of our activities. To continue growing that, and also increase our ability to record our activities at incidents for training purposes, we propose to purchase three drones (one for each PIO). We would also purchase two new camera lenses and one gimbal.

There is an increase to put back \$2,000 for media monitoring that was taken out as a budget reduction for the last fiscal year. We also propose increasing recruitment advertising by an additional \$8,000 (total of \$16,000) for production of a new recruitment video and placement of recruitment ads.

IO has also included website maintenance \$10,000 in its FY21/22 budget that was formerly budgeted in IT.

To address an increased demand for UFA at community events, we are seeking to transfer two full-time firefighters from Emergency Operations to IO from June 1 to October 1 each year to improve UFA's presence and support of community events. The estimated cost being transferred to IO is \$56,141.

### For Future Budget Consideration

Information Outreach is also evaluating converting one of the PIO positions into a Staff Captain position to better manage the staffing needs of the hundreds of community events that need UFA support every year. While those events have decreased due to the pandemic, we anticipate getting back to normal levels within two years. The estimated additional cost is \$19,665.

Some benefits of this upgrade are:

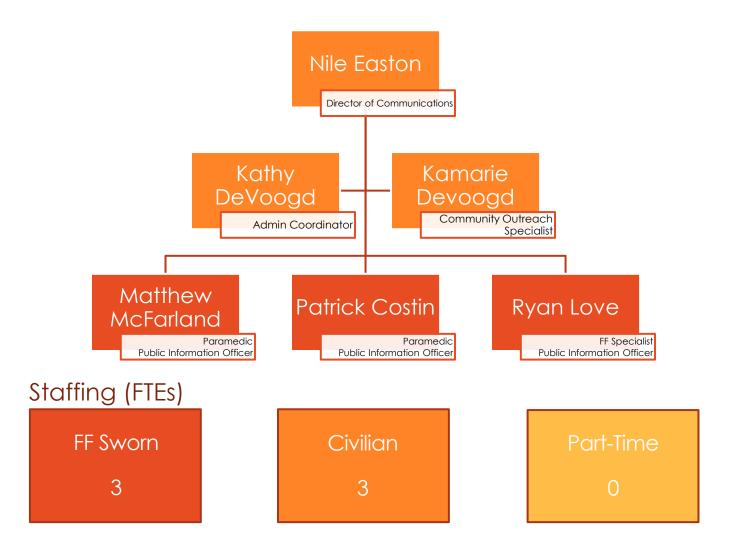
- 1. A leadership level position to staff and be responsible for ensuring proper staffing and management of community events. Managing up to 20 staff during busy event weekends.
- 2. A career ladder within the division: This change would allow a PIO who enjoys the work to have something to aspire to if they want to stay in the division.
- 3. Maintain longer-term relationships and trust within our communities.
- 4. Continuity within the division: Currently PIOs stay in Information Outreach for two to three years. The Unit Leader position would encourage one to stay on longer and share their knowledge and experience by mentoring new sworn PIOs as they come into the division.

Information Outreach has a broad range of responsibilities and tasks that would benefit from a structured leadership position within the sworn members of the group. The Unit Leader would provide a legitimate sworn personnel leadership position to facilitate operational tasks and coordination of duties, particularly with the division's management of more than 200 annual community events.

During the event season, traditionally between April and October, it is common for Information Outreach to support as many as six separate events in a day. Support includes staffing multiple UFA employees who are under our charge at each event and providing the expected levels of service and participation to our communities. This in itself warrants an examination of our chain of command and the appropriate span of control, but these events are far from the sole duties tasked to our division. The addition of an official leadership position below the command staff level will also give a stronger voice to internal communications as the PIOs often work directly with captains and chief officers on a multitude of levels. These communications include liaison work, PIO work, as well as event organization and crew participation, all of which regularly require PIOs to skip the established chain of command.

The Unit Leader Position would provide an opportunity for advancement within the division and allow an avenue for career growth to someone vested in the PIO position. The nature of the work and wide breadth of commitments requires a lot of working knowledge. This position is an opportunity to share that knowledge with new PIOs and improve their mentoring and on boarding.

### Organizational Structure



### Performance Measures

#### Media Relations

Goal: Achieve 24 proactively pitched stories and coverage.

Goal: Gain at least 300 media mentions.

#### Internal Communications

Goal: Produce monthly videos to improve internal communications.

Goal: Produce a monthly UFA newsletter.

Goal: Produce a weekly podcast

#### Social Media

Goal: 10% increase in followers on UFA social media platforms.

### Website Management

Goal: Decrease the site's bounce rate 65% to 55%.

Goal: Increase web visits from 3,800 to 4,500.

### Community Relations

Goal: Manage at least 1,000 community tours annually.

Goal: Staff 200 community events annually.

Budget prepared by Director of Communications Nile Easton

### FY20/21 Accomplishments

#### Media Relations

- Pitched 33 proactive stories to media aimed at improving the safety of our residents.
- Gained 383 total media mentions, with dozens occurring by out of state and national media during our deployments to California and Oregon

#### Internal Communications

- Produced 12 "Questions for the Chief" videos to help address concerns from employees
- Produced podcasts aimed primarily at internal audiences that had 7,233 total downloads.
- Creatively found solutions to continue recognizing and honoring our employees during COVID-19

#### Social Media Results (followers)

- Instagram: (4,175) 33% increase
- Twitter: (13,265) 33% increase
- Facebook: (13,361) 9% increase
- YouTube: (2,340) 616% increase

#### Website Management

- Website bounce rate 58.7%
- 192,875 page views
- 70 community articles posted

### **Community Relations**

- 312 tours and off-site visits or drive-bys
- Events: 153 staffed community events

#### Additional accomplishments from 2010 Action Items

- Successfully planned and held Class 53 graduation via live stream due to COVID-19
- Became proficient and hosting monthly ZOOM board meetings
- Hosted Zoom only vacation draw
- Provided funeral support to one member and one retiree death.
- Promoted department recruitment that saw 902 individuals subscribed to the 2020 interest list.
- Hosted two social-distanced workshops at Fire Training for 80 potential recruits
- Launched a new video series "Where Did Your Journey Begin" to promote working at UFA.

### FY21/22 Action Items

- Support the Liaison program to improve monthly reports to reflect UFA's month to month efforts with information that our communities want most (Initiative 3)
- Improve community posts to our website and provide critical information to our communities via social media during emergency events (Initiative 3)
- Use social media tools, pitches to local media and the creation of videos to highlight the different services that UFA can provide to our communities (Initiative 3)
- Target diverse communities with fire safety programs like apartment safety, etc. (Initiative 3)
- Create materials to market working at UFA that can reach diverse populations (Initiative 3)
- Produce a bi-monthly podcast targeting improved mental health of our employees (Initiative 4)

### **Budget Detail**

### Revenue

### Contribution from UFSA \$2,678

UFA provides public information support to its member, UFSA. The portion of these fees related to Information Outreach covers for time worked on UFSA's behalf by the Director of Communications.

#### **Event Billings \$20,000**

UFA has a fee structure used when providing medical standby staffing at private events (events not organized by the cities/communities we serve). This fee structure was developed based on the hourly rates of various ranks and specialties and taking this extra staffing into account may require paying overtime to those working. The fee reflects the possibility of utilizing various ranks with the intent to solely cover the cost of providing these services. Examples of these events include standby paramedic service to professional soccer and rugby matches, marathons, and various other private events required to have medical staffing for their mass gathering permits.

### Sale of Materials (Centennial Coins) \$12,000

UFA will purchase specially designed challenge coins to commemorate the anniversary and sell them to interested parties to cover the cost of the coins (\$10 each).

### Personnel

#### Transfer of Firefighters from Emergency Operations Division \$56,141

IO proposes a transfer of two Firefighters from Emergency Operations to Information Outreach for four months to provide additional staffing for the event season (July – October 2021 and June 2022). The benefits are outlined below:

- 1. Ensures UFA's level of service to city and town events meets what is asked by our communities.
- 2. Provides a broader width of experience and learning for newer firefighters when working directly with the public.
- 3. Frees up the three full-time PIOs to focus on delivering content for our communities via the media (through events and outreach) UFA website, and various social media tools.

Currently, UFA's full-time PIOs handle all logistics, planning, equipment preparation, and equipment delivery. This represents a huge time commitment and is difficult to manage while still performing PIO duties. These two additional FTEs during event season would enable the PIOs to continue to perform their duties during those months. Prior to COVID-19, the number of community events was growing rapidly. Even during 2020, the division still had almost 500 requests. The majority of events take place during summer months and this is when additional positions could be fully utilized. The addition of two full-time individuals would ensure that our seasonal community engagement commitments are met with the level of service that has come to be expected.

These two positions will be selected from the firefighter rank. This will allow for people earlier in their career to be exposed to the full scope of our department's service model, and potentially increase interest in future full-time positions that open within Information Outreach.

With the proposed period of increased staffing spanning four months, we'd like to give the option of a two-month commitment to candidates, potentially using four individuals throughout the event season. Doing so would lessen the burden and hopefully increase the appeal for prospective individuals, as well as increasing the number of firefighters who are exposed to our multi-faceted approach to community service. These positions would be supervised by one an appointed member of Information Outreach, while coordinating with all three PIO's to optimize service to all of our communities.

#### Overtime \$59,000

UFA pays overtime for on-call PIO response, event staffing, CERT and other community class instruction, as well as special projects. The on-call PIO is available 24/7 for all media and public inquiries, as well as for response to all working incidents, and is responsible for immediate/timely responses at any hour, which, due to the unpredictable nature of calls and incidents, the use of overtime varies greatly.

Information Outreach coordinates UFA's participation in more than 200 non-emergency related events annually. Most of these are orchestrated and staffed during normal work week hours, but many take place at night or weekends and often require infrastructure support consisting of First-Aid trailers, vehicles (trucks, golf carts, E-911, OHVs), the Fire Safety Trailer, or tents with First-Aid gear, all of which need to be brought to and returned from the event. Ideally the staffing of these events is done by part-time EMS, but this has proven to be an ineffective model in practice and therefore UFA is increasing the number of sworn full-time employees as event staff to fulfill these commitments to the communities we serve.

The organization and delivery of CERT classes falls largely on the IO division, who generally conducts the planning and logistics during the traditional work hours. IO also provides the actual classes to city and county employees, in addition to community partners, at night and on Saturdays. Information Outreach also relies on subject matter experts within the UFA ranks, which includes paying firefighters to act as photographers, website developers, and cinematographers for a multitude of projects.

### Event Overtime (Cadre) \$26,000

The part-time EMS roster is the primary staffing for our service to community events but does have limitations. The event overtime budget supports the use of full-time sworn employees to deliver the level of service expected by communities, in the non-emergency response setting. Using full time employees with the part time staff at community events allows for more leadership training opportunities internally, and more importantly provides oversight and a stronger medical response if incidents do arise. With the addition of mandatory event participation in the new recruit two-year journeyman task books, we anticipate increased use of this budgeted line item.

### Standby Pay for Public Information Officers \$15,224

In November 2018, UFA Policy Volume I, Chapter 3, Section 6205 Standby Leave/Pay was approved recognizing the importance of supporting mission critical services outside of normal business hours. PIOs rotate availability 24/7 for media calls and fire-related incidents as mentioned above. Compensation is at a rate of eight hours accrued time for each week they are on standby. This time may be used as paid leave throughout the year or may be paid out at the end of the year.

### Capital Outlay

None

### Non-Personnel Detail by Account

Account	Description		Account Total
10-96-207	AWARD AND RECOGNITION CEREMONIES		\$28,000
	Graduation, promotion, and award ceremonies	16,000	
	PROJECT: Centennial coins	12,000	
10-96-215	BOOKS & PUBLICATIONS		\$100
	Firefighter Handbooks for the High School Intern Program		

Account	Description		Account Total
10-96-219	CLOTHING PROVISIONS		\$1,000
	T-shirts for high school intern program	500	,,,,,,,,,,,,,,,,,,,,,,,,,,,,,,,,,,,,,,,
	Attire for civilian positions (3) including: shirts, hats, jackets	500	
10-96-250	EDUCATION, TRAINING & CERT		\$2,400
	Utah PIO Annual Conference registrations and quarterly		
	luncheons	1,650	
	PROJECT: Drone pilot training for three PIOs	750	
10-96-260	FOOD PROVISIONS		\$7,500
	Snacks and drinks for community events	500	
	Community Pancake Breakfasts (4)	2,000	
	Food for retirement parties and ceremonies	5,000	
10-96-345	OFFICE SUPPLIES		\$250
	General office supplies		
10-96-350	PROFESSIONAL FEES (\$10,000 transferred from Information Technology)		\$32,000
	Recruitment advertising	16,000	
	Web Maintenance	10,000	
	PROJECT: PulsePoint and Push to Survive outreach	6,000	
10-96-365	POSTAGE		\$100
	Shipping costs for public requests for UFA tee shirts/patches		
10-96-370	PRINTING CHARGES		\$4,500
	Printing for media kits, training manuals for classes, recruiting		
	posters and brochures, community posters	2,500	
	PROJECT: Centennial Banners	2,000	
10-96-410	SMALL EQUIPMENT		\$3,400
	Supplies for CERT and other classes (Includes fire extinguishers,		-
	propane, etc.)	3,000	
	Supplies for media events	400	
10-96-412	PHOTO EQUIPMENT		\$5,625
	Batteries, cases, maintenance	525	
	PROJECT: Gimbal	300	
	PROJECT: Camera Zoom lens	1,200	
	PROJECT: Drones (3)	3,600	
10-96-415	MEMBERSHIPS & SUBSCRIPTIONS		\$4,200
	Salt Lake Tribune annual subscription	100	
	Media Monitoring – Critical Mention (50% shared with EM)	2,000	
	Recruit engagement tools – MailChimp, Simple Text	1,000	
	Podcast hosting service – BuzzSprout)	200	
	Online survey service – Survey Monkey)	900	

## Appendix A

### Fee Schedule

Fee Type	Description	Amount
Event staffing	Full-time employee	\$60
	Two Emergency Medical Technicians (EMTs)	\$80
	2 Paramedics (PMs)	\$110
Event equipment (per hour unless	Large first aid trailer (28' graphic-wrapped trailer staffed with 4 EMTs and golf cart)	\$180
otherwise noted minimum daily charge	Small first aid trailer (15' graphic-wrapped trailer staffed with two EMTs and side-by-side)	\$120
of 3 hours; maximum daily charge of 10 hours)	Fire Safety trailer (28' graphic-wrapped trailer staffed for educational purposes with two personnel)	\$115
110013)	Engine 911 (28' graphic-wrapped enclosed trailer with golf cart, staffed for educational purposes with two personnel)	\$115
	BLS Ambulance (staffed with two State-licensed EMTs)	\$125
	ALS Ambulance (staffed with two State-licensed PMs)	\$150
	Side-by-side vehicle	\$50
	Golf cart	\$40
	First aid tent (portable tent with walls and optional table/chairs or	
	staff) PER DAY	\$100

										% INCREASE
		ACTUAL	ACTUAL	ACTUAL	BEGINNING	FINAL	PROPOSED	TENTATIVE	ADOPTED	BEGINNING
	GL	FY17-18	FY18-19	FY19-20	FY20-21	FY20-21	FY21-22	FY21-22	FY21-22	FY21 to FY22
		IO 96	IO 96	IO 96	IO 96	IO 96	IO 96	IO 96	IO 96	BUDGET
REVENUE	1000000			1.500						0.07
GRANTS & DONATIONS	1033200	0	0	1,500	0	0	0	0	0	0.0%
CONTRIBUTION FROM UFSA	1034160	0 19.958	0 19.800	0 23,805	20.000	20.000	2,678	2,678 20.000	2,678	100.0%
EVENT BILLINGS	1035400	19,958	19,800	23,805	20,000				20,000	0.0%
SALE OF MATERIALS FEDERAL ASSISTANCE	1039200	0	0	5.747	0	49,425	12,000	12,000	12,000 0	100.0%
CERT CLASS FEES			3.234		0	0	0	0	0	
TOTAL REVENUE	1035103	2,510 <b>22,468</b>	23,034	0 <b>31,052</b>	20,000	69,425	34,678	34,678	<b>34,678</b>	0.0% <b>73.4%</b>
TOTAL REVERSE		22,400	20,004	31,032	20,000	07,425	34,070	34,070	34,070	75.478
PERSONNEL EXPENDITURES										
SALARIES	100	329,339	352,333	369,845	427,825	429,965	477,203	479,041	479,041	12.0%
SALARIES, EVENT EMT	105	35,887	29,089	19,356	30,000	30,000	30,000	30,000	30,000	0.0%
OVERTIME	120	36,279	78,873	57,462	59,000	59,000	59,000	59,000	59,000	0.0%
OVERTIME, EVENT EMT	125	1,679	19,435	15,649	26,000	26,000	26,000	26,000	26,000	0.0%
STANDBY PAY	129	0	0	11,589	14,553	14,553	15,224	15,224	15,224	4.6%
OTHER BENEFITS	130	131,322	791	806	1,431	1,431	1,446	1,455	1,455	1.7%
MEDICAL/DENTAL/LIFE INSURANCE	132	0	48,087	56,334	83,002	83,002	75,050	75,050	75,050	-9.6%
RETIREMENT CONTRIBUTIONS	133	0	70,908	74,003	86,374	86,887	95,594	95,940	95,940	11.1%
PAYROLL TAX	134	0	19,229	19,155	27,555	27,586	28,466	28,606	28,606	3.8%
WORKERS COMP	135	7,460	6,205	6,753	8,408	8,455	8,863	8,867	8,867	5.5%
VEBA CONTRIBUTIONS	136	0	0	0	0	00	10,545	8,174	8,174	100.0%
UNIFORM ALLOWANCE	140	2,765	2,520	2,485	2,520	2,520	3,102	3,102	3,102	23.1%
VAC/SICK PAYOUTS	160	0	0	0	0	0	0	0	0	0.0%
TOTAL PERSONNEL EXPENDITURES		544,731	627,470	633,436	766,668	769,399	830,493	830,459	830,459	8.3%
NON PERSONNEL EXPENDITURES										
AWARDS AND BANQUETS	207	0	0	0	15,000	15,000	28,000	28,000	28,000	86.7%
BOOKS & PUBLICATIONS	215	144	107	0	100	100	100	100	100	0.0%
CLOTHING PROVISIONS	219	1,838	1,439	769	1,000	1,000	1,000	1,000	1,000	0.0%
COMPUTER SOFTWARE NONCAPITAL	235	0	0	0	2,600	2,600	0	0	0	-100.0%
EDUCATION & TRAINING & CERT	250	430	797	500	2,400	2,400	2,400	2,400	2,400	0.0%
FOOD PROVISIONS	260	301	384	2,048	9,500	9,500	7,500	7,500	7,500	-21.1%
OFFICE SUPPLIES	345	599	327	299	250	250	250	250	250	0.0%
PROFESSIONAL FEES	350	530	30,000	10,488	14,000	24,000	32,000	32,000	32,000	128.6%
POSTAGE	365	0	0	0	0	0	100	100	100	100.0%
PRINTING CHARGES	370	12	3,976	3,273	4,500	4,500	4,500	4,500	4,500	0.0%
SMALL EQUIP. NONCAP	410	8,162	21,966	17,219	7,400	56,825	3,400	3,400	3,400	-54.1%
PHOTO EQUIPMENT	412	6,219	509	2,406	525	525	5,625	5,625	5,625	971.4%
MEMBERSHIPS & SUBSCRIPTIONS	415	2,685	2,626	3,504	400	400	4,200	4,200	4,200	950.0%
TOTAL NON PERSONNEL EXPENDITURES		20,920	62,130	40,505	57,675	117,100	89,075	89,075	89,075	54.4%
CAPITAL OUTLAY						***************************************		***************************************		
CAPITAL OUTLAY-MACH. & EQUIP.	216	5,921	0	0	0	0	0	0	0	0.0%
TOTAL CAPITAL OUTLAY		5,921	0	0	0	0	0	0	0	0.0%
TOTAL EXPENDITURES		571.571	689,600	673.941	824.343	886.499	919.568	919.534	919,534	11.5%
		37 1,37 1		0,0,741	027,040		717,300	717,334	717,304	11.3/0
NET EFFECT ON UFA GENERAL FUND BUDGET		-549,104	-666,566	-642,889	-804,343	-817,074	-884,890	-884,856	-884,856	10.0%
NET EFFECT ON UFA GENERAL FUND BUDGET (EXCLUDING NET EFFECT OF TRANSFERS)							-818,568	-818,534	-818.534	1.8%

### Statement of Purpose and Services Provided

Salt Lake County Division of Emergency Management serves our citizens by directing and coordinating resources for disaster and emergencies through mitigation, prevention, preparation, response and recovery.

Emergency management is one of the functions that is required by state statute for counties to provide to their citizens. When Unified Fire Authority came into being in July 2004 part of the interlocal that formed UFA specified that the emergency management function within Salt Lake County (SLCo) would be the responsibility of UFA. As a result, UFA functions as an agent of Salt Lake County providing the emergency management function for the approximately 1.2 million citizens and visitors within the 16 cities and towns, 5 metro townships and unincorporated areas that comprise Salt Lake County. This service is provided within the framework of five "pillars" that constitute the core functions of emergency management. These five pillars are mitigation, prevention, preparation, response and recovery. Below is a sample of the services provided by the Emergency Management Division.

- Preparation, execution, maintenance and oversight of:
  - o Comprehensive Emergency Management Plan
  - o Multi-Hazard, Multi-Jurisdiction Mitigation Plan
  - Emergency Communications Plan
- Coordination and direction of response and recovery from large and/or severe emergencies affecting Salt Lake County
- Support of all cities, towns, townships and unincorporated areas of Salt Lake County for disaster/incident mitigation, prevention, preparation and response
- Primary coordination point for emergency management activities with the State of Utah
- Oversight of Salt Lake County Local Emergency Planning Committee (LEPC)
- Basic and advanced National Incident Management System (NIMS) training for all full-time SLCo employees
- Maintenance of SLCo NIMS training records
- Basic and advanced Emergency Support Function (ESF) training to designated SLCo employees
- Operations and maintenance of the SLCo Emergency Coordination Center (ECC)
- Operations and maintenance of the SLCo Joint Information Center (JIC)
- Grant administration and support for relevant state and federal grant programs
- Backup and support of State of Utah Division of Emergency Management
- SLCo Policy Group guidance during incidents/disasters
- County wide direction for Schools Aid Families in Emergencies (S.A.F.E.) Neighborhoods program
- Planning and execution of federally required exercises
- Coordination and distribution of information from the State Intelligence Analysis Center

### Division Manager Budget Message

The Salt Lake County Division of Emergency Management (SLCo EM) is a division that is unique to Unified Fire Authority (UFA) and falls under a 50-year agreement that was created between Salt Lake County Government and Unified Fire Authority's charter document in 2004. As a result, all the funding for this Division comes directly from Salt Lake County.

To more easily manage the budget due to the difference between UFA's fiscal year and Salt Lake County's calendar year budget cycles, UFA bills Salt Lake County twice a year. These invoices are sent to Salt Lake County in July and January, each being for half of the annual budget amount for the division.

2020 was a defining year for the emergency management community in general and Salt Lake County Emergency Management specifically. In 2020, our division had one enhanced watch activation, seven Level II activations and one Level I activation. While the number of activations may not seem out of the ordinary compared to previous years, closer examination will reveal that the Salt Lake County Emergency Coordination Center (ECC) has been in a constant state of activation since February 28, 2020. As of the writing of this document that is 375 days; the facility remains activated. Also, included in the number of activations is the first time the EM staff and the ECC have been activated to Level I since the 2002 Winter Olympic Games. Salt Lake County Emergency Management had or has three incidents that have risen to the level of having Presidential Disaster Declarations. These incidents include the ongoing COVID-19 response, the Magna Earthquake (which included a major hazardous materials release) that occurred on March 18, 2020, and the straight-line wind event that occurred on September 8, 2020. This is the first time that Salt Lake County has ever had three or more Presidentially declared incidents/events active at a single time.

SLCo EM staff has performed brilliantly throughout the course of it all. Providing outstanding leadership, partnership and support to departments and divisions within Salt Lake County government, our municipalities, state and federal partners whenever and wherever requested. Examples would include sharing unified command with the Salt Lake County Mayor and Salt Lake County Health Department for the first eight months of the COVID-19 response, providing coordination and planning for fire and law enforcement agencies during the Magna Earthquake, including a plan to evacuate the entirety of Manga Township in the event it became necessary, collection and processing of damage assessment data and other critical information for the quake and straight-line wind event from our local partners. The list goes on and on.

I am extremely proud of the SLCo EM program and, above all, the people that make it successful. Once again, I will state that SLCo EM staff performed brilliantly and will continue to do so as we move through the ongoing issues associated with COIVD-19, earthquake recovery, and straight-line wind recovery as well as whatever new challenges the future may hold. We will continue to look for better ways to assist the citizens of Salt Lake County. Our highly qualified team is dedicated and strives to help our citizen meet their emergency management needs.

In FY19/20, Salt Lake County embarked on a project for "forklifting" the current emergency operations plan (EOP) to a comprehensive emergency management plan (CEMP). This projected was interrupted by COVID-19, earthquake and windstorm operations. However, very early on in the COVID-19 response, various continuity of operations plans (COOP) within Salt Lake County government were completed. Work continues on the main body of the CEMP as well as a strategic implementation plan that looks at various ordinances and statutes that need to be considered or revised. This project is being conducted using the assistance of a contractor.

It was planned that beginning in FY20/21, the Intelligence Specialist position would no longer be funded by Complex Coordinated Terrorist Attack (CCTA) grant funds. COVID-19 operations dictated that this

actually occur in April 2020 so that the Intelligence Specialist could be used for the COVID response without creating conflict with the CCTA grant. Due to COVID-19, the completion date and performance period of the CCTA grant has been extended until May 2022. As a result, the remainder of the CCTA grant (\$343,785) will be expended in FY21/22.

Two Municipal Emergency Management Specialists were hired in December 2019. These two specialists are UFA employees contracted to participating municipalities to function as their emergency managers or provide additional support to existing emergency management programs. Currently, one specialist is assigned to Holladay, Midvale and Unincorporated Salt Lake County. The other specialist is assigned to the five Metro Townships, Copperton, Emigration Canyon, Kearns, Magna and White City. The costs for these positions are budgeted fully in the UFA General Fund Administration budget, offset by reimbursement revenue paid by the agencies they serve. They are placed in the Emergency Management Division for supervision and continuity of planning and operations purposes. Both of these Emergency Management Specialist were critical to the successful navigation of the declared and undeclared emergencies that their respective municipalities faced in 2020, providing leadership, direction and coordination. Their services continue to be essential in assisting their respective municipalities navigate the FEMA recovery process including applying for Public Assistance grants. This program began as something of an experiment at its inception. Due to the outstanding work of these Municipal Emergency Management Specialists, the program has been proven during the events of 2020.

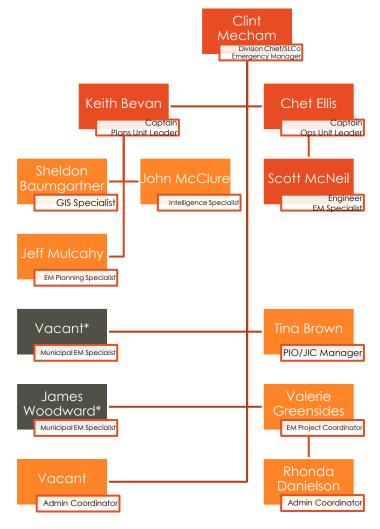
The lessons learned during the course of FY20/21 regarding mission readiness and capabilities of the Salt Lake County Emergency Coordination Center ensure fast-paced response and recovery operations, planning, training and exercise tempo for the Emergency Management Division for FY21/22 as a result of providing coordination, direction and leadership during three Presidentially declared disasters, overseeing the ongoing development of a Salt Lake County Comprehensive Emergency Management Plan, the continuation of the Greater Salt Lake Complex Coordinated Terrorist Attack Response Plan, rehabilitating and improving the physical Emergency Coordination Center facility and a myriad of other programs, plans and committees.

#### For Future Budget Consideration

During FY19/20, SLCo EM changed existing staffing for the recently vacated Operations Specialist position. There were two Operations Specialists assigned to the Operations Unit. One of the lessons learned through the various large-scale incidents occurring during the last year is that there is a large gap in the area of logistics. To that end, the open Operations Specialist position was upgraded to become a Logistics Unit Leader. This change provides additional emphasis in areas such as ECC facility readiness and direction for emergency support function (ESF) 7 and other more tactical functions such as the establishment of points of distribution in the event of incident or disaster. The Emergency Management Division was in the process of filling this position when in the impact of COVID-19 to Salt Lake County forced a budgetary stress test. As a result of this stress test, the allocated position is unfunded by Salt Lake County. Currently, the joint plan between Salt Lake County and the Emergency Management Division is to reinstate the funding lost to the stress test with Salt Lake County's 2022 budget cycle. We will amend the budget if funded by Salt Lake County.

Due to the substantial revenue impacts expected for Salt Lake County as a result of COVID-19, budget actions were necessary to maintain a positive fund balance. Salt Lake County reduced the various department and division budgets, including emergency management, which resulted in a \$375,000 drop to the FY20/21 budget. These budget reductions are expected to continue through at least part of UFA's FY21/22 budget cycle. A list of effects of this loss includes: delay in filling Logs Unit Leader position (\$135,000); hold on capital improvement projects (\$80,000); travel & transportation (\$35,000); education, training, & certification (\$8,000); food provisions (\$10,000); ECC activation-related activities (\$10,000); maintenance to buildings and grounds (\$12,000), and professional fees (\$85,000).

## Organizational Structure



### Staffing (FTEs)



<sup>\*</sup> The Municipal EM Planners are budgeted and expensed through the Administration budget, and they report directly to Chief Mecham and the jurisdictions they provide service.

### Performance Measures

- Staff respond 100% to Salt Lake County Emergency Coordination Center (SLCo ECC) within 1 hour
- Fill 90% of resource requests within 3 hours during the initial response phase of an incident for issues and items dealing with life safety, conservation of property and conservation of the environment.
- Deploy 90% of out of state resource requests within 8 hours (i.e. Emergency Management Assistance Compact, EMAC)
- Deploy 90% of Salt Lake County based resources to in state resource requests within 4 hours (i.e. neighboring county requests)
- Coordinate completion of 100% of out of state reimbursement packages within 60 days of completion of deployment
- Provide minimum of four tabletop/functional exercises for SLCo Government personnel
- Continue coordination with the State of Utah on plans and procedures development (i.e. EMAC, Incident Management Team (IMT), concept of operations, pre-designated staging locations)
- Successful completion of the FY2017 Complex Coordinated Terrorist Attack (CCTA) grant requirements of completion, evaluation and finalization of a CCTA Prevention/Response Plan
- Successful completion and promulgation of the Salt Lake County Comprehensive Emergency Management Plan (CEMP) and annexes

Performance Measures	2018 Actual	2019 Actual	2020 Actual	2021 Projected
Number of Activations	15	12	10	12
Training Hours Delivered	14,200	15,200	680	5,000
Training Hours Received (Staff)	1,980	2,120	210	500
Exercises Delivered	6	8	2	2
Exercises Participated In	2	6	2	2
Liaison Hours	180	190	12,390	7,000
Accreditations Received	2	1	1	1
Average Recall Time of Staff	51 min	48 min	48 min	45 min

### FY2020-2021 Accomplishments

- Activated to "Enhanced Watch" (BLUE) level: severe weather (snow) February 3, 2020
- Activated to "Level 3" (Yellow) level: COVID-19 positive cruise line patient transfer February 28-March 1, 2020
- Activated to "Level 2" (Orange) level five times, 208 days (since July 1, 2020):
  - o Ongoing COVID-19 response March 1, 2020 (311 days)
  - o Civil Unrest May 20-25, 2020
  - o Parley's Canyon fire August 6-8, 2020
  - o Straight Line wind event September 8-20, 2020
  - o Neff Canyon fire September 21 October 5, 2020
  - Vice Presidential Debate October 7-9, 2020
- Coordinated five Emergency Management Assistance Compact (EMAC) missions for the State of Utah, including:
  - California deployments (3) 53 days total in August, September, and October 2020
  - o Oregon deployments (2) September 9-15, 2020
- 375 continuous days of activation as of this writing
- Over 500 persons working in organizational structure, including UFA and SLCo staff
  - UFA staff overseeing testing operations
  - UFA staff overseeing/coordinating vaccinations for all first responders in Salt Lake County
- Delivery of National Mutual Aid System (NMAS) training to entire State of Utah fire departments as part of an effort to lead the state is streamlining EMAC process

### FY2021-2022 Action Items

- Continue to prepare Salt Lake County for catastrophic incidents/emergencies (Goal 1)
- Continue to foster a culture of readiness in Salt Lake County (Goal 2)
- Reduce complexity of the systems within emergency management in Salt Lake County (Goal 1)
- Successfully complete Complex Coordinated Terrorist Attack (CCTA) grant through performance period by September 2020 (Initiative 2)
- Successfully complete and promulgate the Salt Lake County Comprehensive Emergency Management Plan (CEMP) and its associated annexes by December 2021 (Goal 2)
- Successfully complete and implement an updated Interlocal Agreement (ILA) with Salt Lake County defining the roles and expectations of the emergency management division by June 2022. This is a lesson learned from the emergency responses experienced in 2020 (Goal 2)
- Prove for memorialization and maintenance of emergency management processes, procedures and plans in conjunction with above mentioned CEMP and ILA by June 2022 (Goal 1)
- Integration of processes, procedures and plans with existing technology systems and programs to minimize time consumption and reduce number of disparate systems (Goal 1)
- Re-establish countywide C.E.R.T. committee and train-the-trainer program Two train-the-trainer courses and one program manager course annually (Goal 2)
- Continue & expand training and exercise on SLCo government Ongoing (Initiative 1)
- Emergency Management Accreditation Program accreditation attained by December 2022 (Goal 1)

## Budget Detail

### Revenue

### Emergency Management Performance (EMPG) Grant \$100,000

Every year Salt Lake County Emergency Management qualifies for and applies for the federal Emergency Management Performance Grant (EMPG). There are two subprograms of this grant program. One is competitive projects and the second is for salary reimbursement. Emergency Management qualifies for the highest level allowed by the State of Utah for salary reimbursement. These funds are collected at the rate of \$25,000 per quarter and can be used to reimburse up to 50% of salary for full-time emergency management salaries. Currently these funds partially reimburse the salaries for the Division Chief and the Deputy Emergency Manager.

### Complex Coordinated Terrorist Attack (CCTA) Grant \$343,441

The main purpose of this grant program is to develop a threat-specific annex to the Salt Lake County Comprehensive Emergency Management Plan (CEMP). Included in the development of the planning is training and exercising of the new plan and various programs to contribute prevention and response. These measures include development and delivery of training of a suspicious activity reporting (SAR) program for first responders, a community awareness program (CAP) for citizens, rescue task force (RTF) training for first responders and tactical emergency critical care (TECC) for first responders and citizens. The focus of the CCTA grant program is to create a plan that outlines how Salt Lake County will prevent, mitigate, response to and recover from a coordinated attack. In order to finish vetting the plan, a number of workshops and a virtual full-scale exercise still need be conducted. The remainder of the funds from this grant will be used for final contractor costs, travel, personnel costs (including overtime and backfill) associated with the final vetting.

#### Salt Lake County Fees \$2,076,203

The Emergency Management Division and program is primarily funded through Salt Lake County (SLCo) government. This includes funding for staff, equipment and programs. In the role of emergency management, UFA assumes the role as an agent of SLCo in order to perform this specific function. Each fiscal year, SLCo pays a specified amount to UFA to fulfil the county-wide emergency management function. UFA operates on a fiscal year and SLCo operates on a calendar year. Therefore, in order to keep the budget cycles aligned, twice a year (in January and July) an invoice is submitted to SLCo from UFA for half of the specified funds. UFA submits its annual budget request for emergency management through the standard SLCo budget process including mid-year adjustments, if necessary. Capital improvements for the SLCo Emergency Coordination Center are also made through the standard SLCo capital improvement request process. As stated earlier, the Emergency Management Division was subjected to a budgetary reduction that affected Salt Lake County system wide due to COVID-19. Tentatively, Salt Lake County is looking to restore the Emergency Management budget in their CY22 budget cycle. Should that occur this will be mid-year for UFA FY21/22 budget cycle and will potentially increase the

#### Interest Income \$3,000

A separate PTIF account exists for this special revenue fund. Interest earned on funds held in this account is allocable to emergency management.

### Personnel

#### Overtime \$121,235

The basic mission of the Emergency Management Division dictates that staff being available to respond to any number of situations and levels of emergency on any given day at any given time. This may include things as small as issues with the physical Emergency Coordination Center facility lasting a few hours to as large as a county-wide man-made or natural disaster that may last days or even weeks. This is in addition to the responsibilities of planning, training, exercise, mitigation, preparation and liaison duties that can and do occur on a regular basis requiring extra staff time. In past years, overtime for the Intelligence Specialist was excluded from this overtime line item due to its eligibility for reimbursement by the CCTA grant. The increase in overtime for FY20/21 reflects overtime for that position.

#### Cadre Overtime \$15,000

Emergency Management utilizes UFA staff to assist with training and exercises, including Emergency Support Function (ESF) training and other support for its division.

### Standby Leave/Pay \$17,408

In November 2018, UFA Policy Volume I, Chapter 3, Section 6205 Standby Leave/Pay was approved recognizing the importance of supporting mission critical services outside of normal business hours. In order to provide these services, employees are required to be on call from time to time as part of their regular work duties. This requirement places limitations on employees required to be on-call and will provide standby leave/pay as additional compensation. Emergency Management requires six of its staff to serve a rotational on-call duty assignment for ECC facility issues as well as needs of all jurisdictions within Salt Lake County, including SLCo government.

### Capital Outlay

None

### Interfund Transfers Out

### Contribution to Fire Ops (Transfer to General Fund) \$180,726

This is the annual fee paid by Emergency Management for administrative overhead services provided by UFA General Fund staff. The calculation includes partial Fire Chief, Administration, Finance, Legal, Human Resources, Facilities, Fleet, Communications, and Information Technology services.

Division	Support Percentage	General Fund	Emergency Management
Administration	3-20%	26,888	
Finance	2.5-9%	64,318	
Human Resources	3-5%	21,242	
Logistics	1-5%	14,431	
Information Technology	5%	24,293	
Les Olson contract	10%	60,000	
Emergency Management	13-20%		(\$30,446)
Interfund Transfer from EM to Fire		\$211,172	(\$30,446)

### Non-Personnel Detail by Account

Account	Description		Account Total
40-40-219	CLOTHING PROVISIONS		\$3,000
	Standard EM Uniform (including boots) for civilian staff	2,000	
	T-shirts/Hoodies for ESF staff	1,000	
40-40-220	COMMUNICATION EQUIPMENT - NONCAPITAL		\$3,000
	Replacement/new satellite phones or cell phones	1,500	
	Equipment & cables for Radio and Ops rooms	500	
	Equipment for go-kits/IMT	1,000	
40-40-222	COMMUNITY OUTREACH		\$1,000
	Informational pamphlets and flyers	500	
	Branded handouts (i.e. notebooks, pens, etc.)	500	
40-40-225	COMPUTER COMPONENTS < \$5,000		\$15,000
	Rotation of cache computers (6)	10,000	
	Staff computer rotation (2)	5,000	
40-40-230	COMPUTER LINES		\$14,500
	Upkeep and subscription costs for 10% of data lines for ECC (Syringa)		

Account	Description		Account Total
40-40-235	COMPUTER SOFTWARE – NONCAPITAL		\$153,800
	AdobePro	200	
	First Two (5 users)	1,200	
	ESRI ArcGIS Primary User licenses (2), Government viewer		
	license (EM portion; \$39,500 budgeted by IT)	10,000	
	Interra (EM portion; \$14,000 budgeted by IT)	41,000	
	Alert Sense Integrated Public Alert & Warning System (IPAWS) interface	13,010	
	Trap Wire intelligence collaboration platform	48,500	
	Webex virtual presence system	13,300	
	SLCo Aerial Imagery Surveyor's office (EM portion; \$2,500 budgeted by IT)	2,500	
	Earth Networks (2 licenses) GIS/weather	1,190	
	Critical Mention media monitoring (EM portion; \$2,000 budgeted by Info Outreach)	2,000	
	Dropbox annual group storage software subscription	4,800	
	Adobe Creative Cloud (2)	1,900	
	Radar 24 weather awareness	500	
	TPass visitor management solution (2 licenses)	3,500	
	Room kit mini software to support alternate video conferencing methods	6,000	
	Microsoft Office 365 (10 users)	4,200	
40-40-250	EDUCATION, TRAINING & CERTIFICATION		\$2,600
	Governor's Public Safety Summit (4)	800	
	Certified Emergency Manager (CEM) recertification (1)	500	
	Utah Emergency Management Association (UEMA) Conference (4)	400	
	ESRI Conference	900	
40-40-260	FOOD PROVISIONS		\$10,000
10 10 200	Food provided to staff, ESFs, and others during ECC activations, training and exercises, CERT Train-the-Trainer and program management courses, as well as other division activities		
40-40-265	GASOLINE, DIESEL, OIL & GREASE		\$22,000
	Funds for staff vehicle fuel and periodic maintenance for daily and emergency activities		
40-40-268	CCTA GRANT EXPENDITURES		\$343,441
	Grant program close-out: full-scale exercise, grant- allowable travel, Trauma Emergency Critical Care (TECC) training, UTA suspicious package training development		
40-40-270	HEAT & FUEL		\$7,900
	Annual utility costs for EM portion (45%) of ECC facility		4.,.

Account	Description		Account Total
40-40-275	IDENTIFICATION SUPPLIES		\$2,500
	Access control cards	1,000	
	ID card supplies (i.e. lanyards, carabineer, card holders)	1,000	
	Lobby management visitor badge supplies	500	
40-40-280	JANITORIAL SERVICES & SUPPLIES		\$27,000
	EM portion of annual janitorial services contract for ECC facility (45%)	18,000	·
	Janitorial supplies	9,000	
40-40-295	LIGHT & POWER		\$61,900
40 40 270	EM portion of annual utility costs of ECC facility (45%)		φ01,700
40-40-305	MAINTENANCE OF MACHINERY & EQUIPMENT		\$31,000
	Crestron A/V Equipment smart net support	11,000	•
	CompuNet maintenance agreement for A/V system	15,000	
	Service for small equipment (snowblowers, chain saws, ATV's, Telehandler, etc.)	5,000	
40-40-315	MAINTENANCE OF BUILDINGS & GROUNDS		\$55,000
	Landscape maintenance	6,000	
	Tree maintenance and fertilization	8,000	
	Upgrade card access system	6,000	
	Facilities repair/upgrades performed by SLCo personnel	20,000	
	ECC painting projects	7,000	
	PROJECT: Security upgrades (i.e. signage, card access, remove magnets, sensors etc.)	8,000	
40-40-325	MAINTENANCE OF OFFICE EQUIPMENT		\$7,000
	Copier maintenance agreement	2,000	
	Lobby management hardware support	1,500	
	Service Large Format Printers	1,000	
	ESRI ARC GIS Server Maintenance (50%)	2,500	
40-40-330	MAINTENANCE OF SOFTWARE		\$12,900
	1&1 IONOS SLCo EM website/email support	500	
	WIX website builder	1,100	
	MYBD Solutions – Filemaker hosting/maint/messenger	3,800	
	Tpass lobby management software support/hosting	2,500	
	SLCo EM website maintenance agreement	4,000	
	PROJECT: Crestron Telepresence Room based endpoint multiscreen	1,000	
40-40-340	MISCELLANEOUS RENTAL		\$19,500
	Copier lease agreement (4)	13,500	
	Point-to-point space rental	6,000	
40-40-345	OFFICE SUPPLIES		\$10,000
	Miscellaneous office supplies		

Account	Description		Account Total
40-40-350	PROFESSIONAL FEES		\$41,000
	Contractor for training and exercise	20,000	
	Photographer & Videographer for website	8,000	
	CERT course instructors	3,000	
	Programmer for A/V system	10,000	
40-40-370	PRINTING CHARGES		\$4,000
	Year End Report booklets	1,500	
	Training and exercise materials	2,000	
	Business Cards	500	
40-40-400	SANITATION		\$1,200
	Annual utility cost for ECC facility		
40-40-410	SMALL EQUIPMENT - NONCAPITAL		\$37,235
	Fitness equipment for ECC (\$6,100 budgeted by Logistics)	5,000	
	Furniture for additional seating in conference rooms	12,300	
	PROJECT: Flat deck for 1-ton truck	5,500	
	PROJECT: Storage units for EM Storage Room	12,435	
	PROJECT: Storage Bin for Generator Trailer	2,000	
40-40-415	MEMBERSHIPS & SUBSCRIPTIONS		\$7,000
	Comcast Cable TV service	5,400	
	UEMA membership (10)	250	
	International Association of Emergency Managers (IAEM)		
	membership (5)	1,000	
	Law Enforcement Administrator & Directors (LEADs)	100	
	National Information Officer's Association (NIOA)	80	
	Other professional memberships	170	
40-40-420	TELEPHONE		\$11,000
	SIP lines for conference room calling	1,500	
	Salt Lake County Gate access phones (2)	1,500	
	Landline service	8,000	
40-40-421	TELEPHONE - CELLULAR		\$34,000
	Satellite phones mobile	6,000	
	Emergency satellite service ECC	18,000	
	Cell phone	10,000	
40-40-425	TRAVEL & TRANSPORTATION		\$10,000
	Travel for conferences, training & education		
40-40-440	VEHICLE MAINTENANCE		\$8,000
	Tire replacement (3 vehicles)	2,000	
	General upkeep and repair of fleet	6,000	
40-40-455	WATER & SEWER		\$9,400
-	Annual utility cost for ECC facility		

	GL	ACTUAL FY17-18 ES 40	ACTUAL FY18-19 ES 40	ACTUAL FY19-20 ES 40	BEGINNING FY20-21 ES 40	FINAL FY20-21 ES 40	PROPOSED FY21-22 ES 40	TENTATIVE FY21-22 ES 40	ADOPTED FY21-22 ES 40	% INCREASE BEGINNING FY21 to FY22 BUDGET
PROJECTED BEGINNING FUND BALANCE							930,000	930,000	930,000	
REVENUE										
	4033100	0	0	0	0	75,000	0	0	0	0.0%
	4033200	133,888	76,129	155,196	100,000	159,462	100,000	100,000	100,000	0.0%
	4033210	14,680	241,909	434,522	235,316	235,316	343,441	343,441	343,441	45.9%
	4034100 4034200	0	0	1,268,111	0	1,757,343 0	0	0	0	0.0%
	4034200	155,331 2,151,305	27,528 2,286,330	2,418,703	2,083,566	1,888,703	2,076,203	2,076,203	2,076,203	-0.4%
	4039105	3,430	34,459	27,629	20,000	20,000	3,000	3,000	3,000	-85.0%
	4039160	17,500	0	0	0	0	0	0	0	0.0%
	4039160	5,845	2,010	0	0	0	0	0	0	0.0%
	4039510	1,101	874	28,179	0	0	0	0	0	0.0%
TOTAL REVENUE		2,483,080	2,669,239	4,332,340	2,438,882	4,135,824	2,522,644	2,522,644	2,522,644	3.4%
PERSONNEL EXPENDITURES		***************************************	***************************************	***************************************	***************************************	***************************************	***************************************	***************************************		***************************************
SALARIES	100	639,755	645,289	960,842	836,603	1,277,915	849,148	853,096	853,096	2.0%
OVERTIME	120	107,901	124,356	724,311	122,983	1,120,887	121,235	121,235	121,235	-1.4%
OVERTIME - CADRE	125	0	0	0	15,000	15,000	15,000	15,000	15,000	0.0%
STAND BY PAY OTHER BENEFITS	129	0 237 463	0 4.710	0	16,584	16,584	17,408	17,473	17,473	5.4%
MEDICAL/DENTAL/LIFE INSURANCE	130 132	237,463	4,710 76,795	10,080 117,011	6,014 105,628	11,014 178,313	2,534 85,906	2,554 85,906	2,554 85,906	-57.5% -18.7%
RETIREMENT CONTRIBUTIONS	133	0	138,928	237,516	196,964	297.659	195,765	196,531	196,531	-10.7%
PAYROLL TAX	134	0	28,351	52,984	42,320	63,735	51,252	51,559	51,559	21.8%
WORKERS COMP	135	17,853	14,082	37,110	15,061	48,692	13,873	13,883	13,883	-7.8%
VEBA CONTRIBUTION	136	0	0	0	0	0	19,297	14,965	14,965	100.0%
UNIFORM ALLOWANCE	140	5,475	4,560	5,660	4,080	8,080	3,840	3,840	3,840	-5.9%
VAC/SICK PAYOUTS	160	11,577	3,377	10,757	0	0	0	0	0	0.0%
SALARIES - CCTA	191	0	47,250	48,740	0	7,500	0	0	0	0.0%
OVERTIME - CCTA	192	8,666	43,920	23,579	0	20,500	0	0	0	0.0%
BENEFITS - CCTA TOTAL PERSONNEL EXPENDITURES	193	215 <b>1,028,905</b>	27,779 1,1 <b>59,397</b>	28,273 <b>2,256,863</b>	0 1,361,237	4,689 <b>3,070,568</b>	0 1,375,258	0 <b>1,376,042</b>	0 <b>1,376,042</b>	0.0% 1.1%
NON PERSONNEL EXPENDITURES			***************************************	***************************************	***************************************					*******************************
BOOKS & PUBLICATIONS	215	82	200	25	0	0	0	0	0	0.0%
CLOTHING PROVISIONS	219 220	2,339	6,809	5,014	6,000	6,000	3,000	3,000	3,000 3,000	-50.0%
COMMUNICATION EQUIP NONCAP COMMUNITY OUTREACH	222	45,065 997	6,252 15,516	4,617 2,982	5,000 8,000	5,000 8,000	3,000 1,000	3,000 1,000	1,000	-40.0% -87.5%
COMPUTER COMPONENTS	225	27,971	60,338	28,266	22,000	22,000	15,000	15,000	15,000	-31.8%
COMPUTER LINES	230	14,125	14,100	17,635	14,500	14,500	14,500	14,500	14,500	0.0%
COMPUTER SOFTWARE<5000	235	5,488	4,810	8,225	204,600	204,600	153,800	153,800	153,800	-24.8%
EDUCATION & TRAINING & CERT	250	10,898	13,235	8,120	2,000	2,000	2,600	2,600	2,600	30.0%
ECC ACTIVATION RELATED	251	104	9,141	375,046	0	77,614	0	0	0	0.0%
FACILITIES MANAGEMENT FOOD PROVISIONS	255	19,423	17,240	23,928	0	0	0	0	0	0.0%
GASOLINE, DIESEL, OIL & GREASE	260 265	33,274 15,309	21,381 20,178	13,525 19,824	10,000 22,000	10,000 22,000	10,000 22,000	10,000 22,000	10,000 22,000	0.0%
GRANT EXPENDITURES	266	30,188	85,393	0	0	149,462	0	0	0	0.0%
GRANT EXPENDITURES - CCTA	268	19,116	125,273	468,666	235,316	202,627	343,441	343,441	343,441	45.9%
HEAT & FUEL	270	4,917	5,997	6,929	7,000	7,000	7,900	7,900	7,900	12.9%
IDENTIFICATION SUPPLIES	275	468	0	775	2,500	2,500	2,500	2,500	2,500	0.0%
JANITORIAL SUPP & SERV	280	22,160	20,983	23,445	24,000	24,000	27,000	27,000	27,000	12.5%
LIGHT & POWER	295	48,979	46,401	47,617	55,000	55,000	61,900	61,900	61,900	12.5%
MAINT, OF MACHINERY & EQUIP	305	180	1,077	5,650	31,000	31,000	31,000	31,000	31,000	0.0%
MAINT. OF BUILDING & GROUNDS MAINT. OF OFFICE EQUIPMENT	315 325	19,172 499	50,212 1,637	35,907 8,655	54,000 7,010	54,000 7,010	55,000 7,000	55,000 7,000	55,000 7,000	1.9% -0.1%
MAINTENANCE OF SOFTWARE	325	35,058	98,270	107,331	28,900	28,900	12,900	12,900	12,900	-55.4%
MISCELLANEOUS RENTAL	340	710	880	13,235	19,500	19,500	19,500	19,500	19,500	0.0%
OFFICE SUPPLIES	345	9,605	16,871	7,888	10,000	10,000	10,000	10,000	10,000	0.0%
PROFESSIONAL FEES	350	12,836	42,726	90,877	225,000	274,200	41,000	41,000	41,000	-81.8%
POSTAGE	365	37	143	0	0	0	0	0	0	0.0%
PRINTING CHARGES	370	13,779	4,266	3,136	4,000	4,000	4,000	4,000	4,000	0.0%
SANITATION SANALL FOLIR NONCAR	400	600	754	588	1,000	1,000	1,200	1,200	1,200	20.0%
SMALL EQUIP. NONCAP MEMBERSHIPS & SUBSCRIPTIONS	410 415	195,936 6,994	84,152 6,837	19,844 23,728	47,518 7,000	47,518 7,000	38,019 7,000	37,235 7,000	37,235 7,000	-21.6% 0.0%
TELEPHONE  MEMBERSHIPS & SUBSCRIPTIONS	420	53,478	39,444	6,024	11,000	11,000	11,000	11,000	11,000	0.0%
TELEPHONE-CELLULAR	420	24,891	14,816	33,740	34,000	34,000	34,000	34,000	34,000	0.0%
TRAVEL & TRANSPORTATION	425	33,649	47,972	19,864	20,000	5,000	10,000	10,000	10,000	-50.0%
VEHICLE MAINTENANCE	440	7,791	8,424	6,234	8,000	8,000	8,000	8,000	8,000	0.0%
WATER & SEWER	455	4,367	5,516	5,064	8,500	8,500	9,400	9,400	9,400	10.6%
TOTAL NON PERSONNEL EXPENDITURES		821,267	897,244	1,442,404	1,134,344	1,362,931	966,660	965,876	965,876	-14.9%
CAPITAL OUTLAY EXPENDITURES  CAPITAL OUTLAY-MACH. & EQUIP.	216	96,913	357,930	525,343	0	8,926	0	0	0	0.0%
COMPUTER SOFTWARE>5000	236	8,895	0	36,306	0	0	0	0	0	0.0%
TOTAL CAPITAL OUTLAY EXPENDITURES		105,808	357,930	561,649	0	8,926	Ō	0	0	0.0%
TOTAL EXPENDITURES		1,955,980	2,414,571	4,260,916	2,495,581	4,442,425	2,341,918	2,341,918	2,341,918	-6.2%
OTHER FINANCING SOURCES/(USES)										
CONTRIB TO FIRE OPS	237	-100,000	-125,000	-145,000	-165,000	-165,000	-180,726	-180,726	-180,726	9.5%
TRANSFER TO CAPITAL PROJECTS FUND	4045100	-57,500	-40,000	-60,000	0	0	0	0	0	0.0%
		-1F7 F00	-145 000	-205 000	-145 000	-145 000	-100 704	-100 707	-100 707	0 507
NET TRANSFERS IN/(OUT)  CONTRIBUTION/(APPROPRIATION) OF NET ASSETS		-157,500 369,600	-165,000 89,668	-205,000 -133,576	-165,000 -221,699	-165,000 -471,601	-180,726 0	-180,726 0	-180,726 0	9.5%

### **ADMINISTRATION & PLANNING**



### Riley Pilgrim, Assistant Chief

Assistant Chief Riley Pilgrim is approaching his 20<sup>th</sup> year in the fire service. He began his career in 2001 with the State of Utah, working in a variety of programs including engines, a college internship hand crew and the Lone Peak Hot Shots.

In 2007, Riley joined Unified Fire Authority as a firefighter/EMT. He attained the ranks of Firefighter Specialist, Captain, Wildland Division Chief, Battalion Chief and in January 2020, Assistant Chief. During his time at UFA, he has been involved with Utah Task Force 1, the Wildland Division, and multiple other specialty programs. He has travelled the country in response to large-scale wildland and all-hazard incidents and has a deep background in Emergency Management. Chief Pilgrim is a gualified Type 3 Incident Commander, Operations and Planning

Section Chief, and a Division Supervisor. He maintains these qualifications through active involvement in local and state incidents. He is currently an active executive board member on the Utah State Chief Fire Chiefs Association.

Chief Pilgrim has a Master's degree in Public Service from Utah Valley University, a Bachelor's of Science in Emergency Services Administration, and two Associates of Science (Wildland Fire Management and Fire Officer). He recently received his Supervising Fire Officer credential from the Utah Fire & Rescue Academy.

Chief Pilgrim was born and raised in Orem, Utah, and currently resides in Saratoga Springs with his wife and three children. He enjoys spending time with his family in the outdoors and coaching football and other youth sports in his spare time.

### **ADMINISTRATION & PLANNING OVERSEES:**

- Administration
- Human Resources
- Safety/Risk Management
- Committees/Workgroups/Programs
  - Strategic Planning
  - Professional Development
  - Policy Development
  - o Government Affairs (Community Liaisons)

### Statement of Purpose and Services Provided

Administration provides general leadership, support, and counsel for all sections and divisions within UFA. The budget spans personnel and expenditures for both the Office of the Chief and the Administration and Planning Section.

The personnel and line-items associated with the Administrative budget assist in the achievement of the organizational vision and mission by providing and overseeing the following areas: legal services, policy oversight, records and compliance, risk management, safety, behavioral health and wellness, labor relations, professional standards and ethics, travel, governmental relations, professional development, and strategic planning.

### Division Manager Budget Message

We are pleased to present to the Board of Directors our budget for FY21/22. This year, we will support our newly implemented strategic goals and initiatives focusing on leadership and the wellbeing of our employees:

- Enhance operational culture through leadership development. Provide support and growth opportunities for all current and future leaders and establish a mission-driven culture focused on the values of UFA.
- Increase focus on improving the behavioral health, wellness, and resiliency of members while employed and long into retirement
- Investment in the physical health and wellness of our employees
- Continue to strive for a safe and productive work environment

#### Developing a Mission Driven Culture \$93,000 (One-time use of fund balance)

Working towards a mission driven culture is a key initiative in the UFA 2021-2023 Strategic Plan. To advance UFA and to strengthen our cultural foundation, we are requesting to bring in an outside company to work with senior management to assess our organization and facilitate the process. The provider will conduct the following activities:

- Conduct a Mission Driven Culture assessment, planning process, and guidance in moving forward
- Design, develop, and deliver training to UFA leadership on mission-driven culture principles
- Establish and deploy operational culture measurement tool
- Assist in the development of doctrinal components that will enhance current UFA doctrine and policies
- Assist with developing foundational operational doctrine and evaluation tools to track progress

For the initial assessment and plan, we will use one-time funding to cover the cost. During next fiscal year, we will evaluate the value and determine if the program will require on-going funding for the following budget year.

#### Behavioral Health and Wellness

The primary focus of the Behavioral Health and Wellness Program this year will be on resiliency and coping skills training for all our department members. The Peer Support team will receive and implement the Resiliency/Mind Shield training program with the members. The program has been implemented in several departments throughout the state already with great success. We aim to increase awareness in our ranks regarding the need for more vigilant use of the Peer Support Team for CISD activation on all significant traumatic events. Furthermore, we will continue our current efforts for excellent behavioral health treatment for our members and their families. A portion of this program is funded by remaining grant funds.

#### Crucial Conversation Leadership Training \$15,000 (One-time use of fund balance)

During the process of revamping the employee performance evaluation, the working group recommended providing our leaders with training on how to handle challenging conversations. The new evaluation process captures how the employee is doing today, identifies areas for growth, enhances an employee's self-awareness, encourages feedback, promotes continuous learning, and offers an opportunity for impactful dialogue to strengthen the employee supervisor relationship.

With the working group recommendation, we propose providing this training for department leaders to help them develop skills to have difficult conversations. Furthermore, the skills will improve decision-making, commitment to action, productivity, and most of all build relationships of trust and respect.

#### Minimum Physical Fitness Standard Test Validation \$15,000 (One-time use of fund balance)

Firefighting is a job that requires remarkable physical fitness. UFA is requesting to use a contracted provider to assess and validate the proposed physical job performance standard for structural firefighters. In selecting the provider, UFA will bring in the Local 1696 leadership team.

The applicable standard will be used in the following situations: candidate pre-employment, incumbent annual evaluations, return to work evaluation following extended or significant illness or injury, and initial fitness for duty evaluation. The goal is to ensure that UFA has a fair and valid evaluation tool for firefighters to ensure that all candidates/employees possess the physical abilities to perform the essential job functions safely and effectively.

### Property, Casualty, and Cyber Insurance \$548,000

Utah Local Governments Trust (ULGT) is now covering our insurance lines of property, liability, cyber, earthquake, and flood. The change provided substantial savings over the commercial market, negated the need for a broker and their associated fee. The rate for our comprehensive general liability, auto physical damage, property with the underlying earthquake, and flood insurance will remain the same; however, we will see an increase in the premium with the recent property appraisal values. The excess earthquake/ flood coverage and cyber insurance will also increase approximately 20% due to market pricing hardening. The market increases occur because of losses throughout the insurance industry in these lines. Overall, this is still a decrease from the FY20/21 budget of \$21,050.

#### Physical Fitness and Wellness Resources \$20,000

UFA is beginning its second year of our fitness standard. We have identified resources to assist our personnel with improving their overall health and fitness. Healthier and physically fit workforces decrease work leave, reduce workers' compensation claims, and increase overall wellness both now and into retirement. This will also assist employees in achieving the proposed physical performance standard successfully. The following supportive measures will be available:

- Classes for nutrition and fitness
- Individual offerings assessing body fat, resting metabolic rate, submaximal cardiac evaluation, and other fitness assessments are offered based upon the needs and desire of the employee
- Class offerings (approximately \$200 per individual) are intended for those individuals who will benefit from the support of a group and who require a little more assistance

After annual physical examinations, employees referred for cardiac stress tests will be referred to a focused program to assist the employee in making improvements to their modifiable factors that necessitated the stress test.

Due to the restrictions with the COVID-19 pandemic, we were unable to fully utilize all the additional resources last budget year. As we return to the new normal, we plan on continuing with this program and initiating the resources in FY21/22.

Transfer of Business Technology & Intelligence Manager and Data Analyst position to IT \$302,427

In the FY21/22 budget, the Business Technology & Intelligence Manager and Data Analyst allocations will transfer from the Administration budget to the Information Technology (IT) budget.

#### Compassionate Leadership Training \$10,000

Over the last three years, UFA has been offering "Leading with Compassion" training to department supervisors. This training addresses implicit biases, stereotyping, and other issues that are commonly found in the fire service. Attendees learn communication, active listening, and conflict resolution skills applicable in the station and field operations, routine employee encounters and other areas of human interaction. This is an evidence-based training program and has been successful implemented in other metro departments in the country.

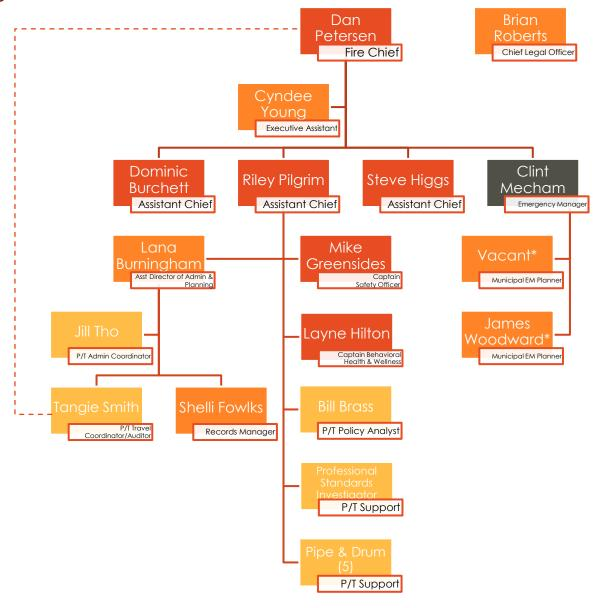
### Records Management

Identify an Electronic Records Management system or process that will allow for division accountability regarding the creation and management of digital records, ease of access, document integrity, necessary safeguards, and long-term or permanent storage as needed according to the Record Retention Schedule. No budgetary impact this fiscal year.

#### Travel

During the FY20/21 budget, we experienced a sharp decline in travel due to the COVID-19 pandemic. Due to the unknown impact on travel, the budget was reduced to \$103,600. We anticipate in this upcoming fiscal year travel will start to increase as we return to a new normal. Administration still sees the benefit of employees attending external training, site visits, and networking with outside agencies. Administration stands by the value of bringing in outside evaluators for promotional processes, given not only their expertise but also non-biased views of the processes and personnel.

### Organizational Structure



<sup>\*</sup> Division Chief Mecham is budgeted and expensed through the Emergency Management budget, and he reports directly to Chief Petersen. The Municipal EM Planners are budgeted and expensed through the Administration budget, and they report directly to Chief Mecham and the jurisdictions they provide service.

### Staffing (FTEs)



### Performance Measures

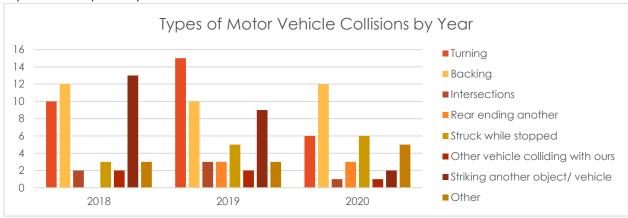
#### Office of the Chief/Administration & Planning

- Publish Command Staff Highlights within five days of each weekly meeting
- Distribute/file all minutes from all internal meetings where minutes are taken within five days of meeting
- Publish and distribute the UFA and UFSA agendas & packets the Friday before each meeting
- Publish and distribute the draft UFA and UFSA Board Minutes within five days of each meeting
- All applicable documentation from meetings are signed, completed, and appropriately recorded/filed/distributed in a timely manner
- Provide an annual Board orientation meeting for all new Board Members
- Ensure board members have completed necessary Utah State Auditor trainings, have taken UFA/UFSA
  oaths, signed oaths and ethics documents, designated alternates, proper paperwork for
  appointments and all is documented
- Conduct semi-annual meetings with City Managers and Chief Financial Officers to review relevant administrative matters
- Initiate Professional Standards & Ethics inquiries/investigations within two working days 90% of the time
- Review the Strategic Plan Goals and Initiatives quarterly in connection with division action-items to evaluate and ensure effectiveness
- Build leadership development strategies; continue with formal and informal training and professional development programs designed to help employees develop their leadership skills
- Start the Employee Performance and Development Evaluation process in the first quarter of the calendar year and have it completed within three months
- Review, update, and recommend revisions of no less than two policies monthly

Policies, Procedures, and Guidelines	2019	2020
Created, updated, or modified UFA Policies and Procedures	50	68
UFA Standard Operational Guidelines		12
UFA Board policies		69

#### Risk Management-Safety/Behavioral Health and Wellness

- Complete the U of U Behavioral Health Assessment Program to fulfill Behavioral Health & Wellness grant
- Review UFA's Behavioral Health Program quarterly for utilization and referral rates to outside providers
- Initiate Behavioral Health After Action Reviews within two hours of initial request
- Provide a monthly executive summary of the previous month's motor vehicle collisions, property and liability claims, and lost-time workers compensations claims to Command Staff
- Quarterly driver training will be provided focusing on the leading causes of accidents
- The goal of the education and awareness is to reduce accidents by 10% in 2021 Review EAP provider reports on a quarterly basis to evaluate utilization rates and effectiveness



#### **Records and Compliance**

- Administer the Health Insurance Portability & Accountability Act (HIPAA) training to all UFA employees through in person training or ZOOM gathering to ensure that all employees understand procedures for maintaining privacy
- Provide HIPAA training to all new UFA Employees (Full and Part-time). Provide HIPAA training to newly hired business associates (Les Olson)
- Continue educating employees on Government Records Access and Management Act (GRAMA);
   as it pertains to the management of UFA information through its lifecycle
- Manage records, including requests (HIPAA and GRAMA), retention, and destruction of records that have met their lifecycle according to the UFA Record Retention Schedule

Training Attendance	2017	2018	2019	2020
New Hire HIPAA Training Classroom	66	137	51	81
Other HIPAA Training/Refresher (LMS)	6	15	607	553
HIPAA for Public Information Officers	5	3	0	5
HIPAA Refresher/ Biggest Risks	260	3	0	0
GRAMA training (LMS)			571	0
GRAMA training stations			23	0
Electronic Records & Record Destruction Training			15	18

Records Requests	2017	2018	2019	2020
Medical Record	828	661	744	674
Fire	210	238	279	302
Environmental	132	146	211	190
Other GRAMA	17	14	41	42
Total	1,187	1,059	1275	1208

### FY20/21 Accomplishments

#### Office of the Chief/Administration & Planning

- Developed a new three-year community based strategic plan
- Completed 72% of the initiatives for the Strategic Plan 2018-2021
- Adopted a full set of Board Policies that establish exclusive control for the Board of Directors for policy matters for the UFA
- Implemented a minimum fitness standard with a three-year phase in period. All operational personnel walked through the evaluation in 2020
- Hosted a workshop on "Compassionate Leadership" by Professor Bendersky from UCLA for the 2020 Captain Boot Camp and a separate presentation for UFA Leadership
- Implemented the new Employee Performance and Development evaluation process that focuses more on performance and development instead of scores
- Created a new Behavioral Health and Wellness Officer position who works full-time counseling and assisting our personnel in their behavioral health
- Began a behavioral health assessment program through the University of Utah to establish a baseline
  and provide initial treatment for our personnel. In addition, the University will use the information as
  part of a research program to improve the health of Firefighters
- Transitioned to a new Employee Assist Provider (EAP) Blomquist Hale with a program tailored for first responders and their families

- Employees received approval in December for a mid-budget wage increase on January 1, 2021, to maintain the "Top 3" position in wages after a six month delay due to concerns of the pandemic's impact on the economy
- Reduced the number of years for employees to reach the top step from eleven to nine
- Approved a policy on withdrawal from the UFSA that allowed two cities to transition from UFSA to a
  direct contract member in a positive healthy manner
- Worked with HR and Operations on revising the leave practice policies to overcome challenges
- Completed over 80 UFA policies and guidelines
- Maintained all platforms (Policy Drive and Target Solutions) with new policies, procedures, and guidelines as they were approved
- Maintained database of replaced policies and procedures as part of records management
- As part of the process of educating employees on retirement, provided resources and education for twelve retirees with retirement information

### Risk Management-Safety/Behavioral Health and Wellness

- Ten employees began a cohort with the Skaggs Wellness Center to improve their overall health and fitness in the fall 2020
- Equipment was purchased to provide full-time sworn employees opportunities to become familiar with tasks proposed for the minimum fitness standard, making equipment available for members to use away from the Fire Training campus
- Majority of full-time firefighters participated in orientation of the proposed minimum fitness standard
- Health and Safety Officer provided 649 hours of support in 2020 for COVID-related issues. This includes
  developing policy and procedures, referring members to testing sites, tracking, and supporting
  members who tested positive for COVID-19, tracking members exposed on or off the job,
  administering antigen tests for employees and submitting their results to the State Health Department
- Health and Safety Officer participated as a member of our COVID command team, tracking 606 cases of employees having symptoms or being exposed to a possible or known person with COVID-19 without protective equipment. During this same period, 76 employees acquired COVID
- Broadened our partnership with Utah Local Governments Trust to provide insurance coverage for our property, liability, excess flood/earthquake, and cyber exposures
- Facilitated the appraisals of property and contents to ensure proper valuation for insurance
- Provided safety and risk management training for employees in topics such as firefighter health and safety, powered industrial truck (forklift) operations, infectious diseases, and driver training
- Health & Safety Officer maintained involvement with Utah Local Governments Trust Trust Advisory Committee
- UFA Safety Officer continues as a contributing member with the Utah Safety Council
- Behavioral Health and Wellness Officer provided over 885 clinical hours to employees and referrals to over 150 employees and their families
- Established the UFA Peer Support team and implemented one of the Nation's most progressive programs
- Behavioral Health and Wellness Officer set-up 10 new specialty therapist vendors for referrals
- Provided sixteen Behavioral Health After Action Reviews (Formerly Critical Incident Stress Debriefings (CISDs)) within our department including attendance from participating public safety agencies
- Assisted seven other agencies set-up Peer Support Programs

#### **Records and Compliance**

- Provided training to all Division Records Administrators and prepared for annual record destruction
- Updated the UFA Record Retention Schedule with the approved State General Records Retention Schedules, and receive Command Staff approval
- As part of our compliance with HIPAA, the Security Risk team identified risks and implemented measures to eliminate or mitigate the risks
- Conducted a cost analysis for processing records to include staff time, supplies, and postage

## FY21/22 Action Items

### Office of the Chief/Administration & Planning

- Begin formal approach to a Mission Driven Culture in UFA by June 2022 (Initiative 1)
- Continue to re-evaluate the Employee Performance and Development Evaluation process and make revisions and enhancements in future years by December 2021 (Initiative 1)
- Continue the process of implementing the FYI leadership Competencies in all UFA positions by June 2023 (Initiative 1)
- Provide leadership training for our supervisors to include "Crucial Conversations", "Situational Leadership," and "Leading with Compassion" by June 2022 (Initiative 1)
- Work with Business Technology to implement a new document software program to provide a system that enables Administration the ability to store, edit, distribute, and track policy and compliance-related content by June 2022 (Goal 1)
- Revamp the Tuition Assistance program to better align it with the Professional Development Plan, including an analysis of utilization, need, and recommendations for revisions. Ensure the funds are utilized efficiently and effectively to support educational opportunities for UFA's employees by June 2022 (Goal 4)
- Complete the transition of the Professional Development Plan into policy by July 2021 (Initiative 1)
- Continue to update or write new policies, procedures, and guidelines for FY21/22 (Initiative 2)
- Formalize a program to educate firefighters on retirement by June 2022 (Goal 5)
- Transition to new policy format, either through new software or manually create a new format and system for managing policies by June 2022 (Initiative 2)

#### Risk Management-Safety/Behavioral Health and Wellness

- Proactively assess at least eight facilities for workers health and safety concerns by utilizing Utah Occupational Safety and Health (UOSH) Consultation Comprehensive Safety & Health Surveys by June 2022 (Goal 2)
- Provide focused quarterly driver training programs to increase competency and goal of decreasing the number of preventable annual vehicle collisions by December 2021 (Goal 1)
- Provide redacted synopsis of vehicle collisions, reported occupational injuries and illness, and other pertinent risk management considerations to employees monthly to increase awareness of trending issues by November 2021 (Goal 1)
- By August 2021, provide monthly executive summary of workers compensation, vehicle collisions, and other claims to Command Staff (Goal 1)
- Assess the implementation of data collection based upon the National Fire Incident Reporting System - Fire Service Casualty Module (NFIRS-5) by March 2022. This module is to collect information on incidents where firefighters become ill or injured. Data provided has the potential of better assessing the causation of employee illness, injuries, and assist with the data collection for the annual NFPA report (Goal 1)
- Implementing the Resiliency/Mind Shield training program with the Peer Support Team by March 2022 (Initiative 4)
- Provide training to the Peer Support team to improve their knowledge, skills, and ability to effectively provided behavioral health support to co-workers by June 2022 (Initiative 4)
- Identify and implement additional Behavioral Health programs to address the needs of department membership by June 2022 (Initiative 4)

### **Records and Compliance**

- Provide training and information as needed for all Division Records Administrators. Meet with Division Records Administrators individually to ensure that the Records Retention Schedule is meeting the needs of their division by January 2022 (Goal 1)
- Records Destruction schedule for destruction of records that have met retention. Involve Division Records Administrators in process as needed for approval of destruction and care of division records by February 2022 (Goal 1)
- Record Retention Schedule prepare for updates based on needs of each division. Prepare the Records Retention Schedule for Chief and Attorney approval and release by June 2022 (Goal 1)
- HIPAA Policy training provide training for all stations through in-person gatherings or ZOOM by June 2022 (Initiative 2)
- HIPAA Training for Business Associates Conduct HIPAA Training for Business Associates that have access to electronic Protected Health Information (ePHI) such as LesOlson through the Target Solutions Learning Management System (LMS) (ongoing) (Goal 1)
- Collect Q&A through in-person HIPAA Training and make available to all employees through the Learning Management System (LMS) by July 2022 (Initiative 2)
- Electronic Records Management identify or provide a process for safe use and storage of electronic records through the records lifecycle by August 2022 (Goal 1)
- Security Risk Management identify risks and implement measures to eliminate or mitigate risks to
  electronic Protected Health Information (ePHI). The Security Risk Management Team will meet
  quarterly to discuss the health of our servers/systems and to address security issues regarding
  Protected Health Information (Initiative 2)
- Identify an Electronic Records Management system or process that will allow for division accountability regarding the creation and management of digital records, ease of access, document integrity, necessary safeguards, and long-term or permanent storage as needed according to the Record Retention Schedule by July 2022 (Goal 1)

## **Budget Detail**

### Revenue

#### Behavioral Health Grant \$201,850

The remaining funds from the 2018 FEMA Assistance to Firefighters Grant will continue to enhance the behavioral health program and resources for our employees. The grant was accepted back in the fall of 2019, and as part of the grant, UFA is responsible for a 10% match. UFA met its match during FY19/20.

#### Contribution from UFSA \$89,201

UFA provides financial management and administrative services to its member, UFSA. The portion of these fees related to Administration covers time worked on UFSA's behalf by the District Clerk and other administrative staff.

#### Municipal Emergency Manager Reimbursement \$210,660

UFA offers the opportunity to share staffing costs for emergency planning needed to help meet their obligations to members and other interested agencies, with the goal to assist them with their Emergency Management responsibilities. This cost is separate from the Member Fee and was estimated to cost \$21,066 daily for one year of service, including salary and benefit costs, equipment, training, travel, etc. Agencies contracting with UFA to share emergency planning are Holladay City, Midvale City, and the Greater Salt Lake Municipal Services District (MSD). The positions report to Chief Mecham in Emergency Management but the costs are budgeted for in the Administration budget.

Records Requests \$4,000 (see fee schedule in Appendix A for breakdown of records fees)

Based on historical trends and no increase in costs, Records and Compliance project approximately \$4,000 in revenue from records requests. UFA adheres to the Health Insurance Portability & Accountability Act (HIPAA) pertaining to medical records and the Government Records Access and Management Act (GRAMA) for all other records.

- UFA charges a reasonable flat fee for medical records. The cost for a patient care report (\$10) is based on the salary of the lowest paid employee with the necessary skill and training to fulfill the request, in addition to supplies and postage used. Note: No charge to patient for a copy of their report.
- UFA charges a flat fee for fire reports, investigative reports, and investigative photos.
- UFA charges a reasonable fee to cover its cost to provide all other records; this may include the cost of the product, providing the service, and delivery. Staff time is calculated based on the salary of the lowest paid employee with the necessary skill and training to fulfill the request.
- UFA does not charge for the following:
  - o Staff time for the first fifteen minutes of a GRAMA request.
  - o A property owner for a copy of a fire report pertaining to their property.
  - o If we determine that: (a) releasing the record primarily benefits the public rather than a person; (b) the individual requesting the record is the subject of the record; or (c) the requester's legal rights are directly implicated by the information in the record, and the requester is impecunious.

### Personnel

### Transfer of Assistant Chief from Emergency Operations \$231,267

In order to be consistent with accounting for all Assistant Chiefs, the Emergency Services Assistant Chief's salary and benefits have been transferred from Emergency Operations to Administration.

### Transfer of Two Full-Time Allocations to Information Technology (IT) \$302,427

Funding for two Information Technology positions will transfer from Administration to IT to centralize the cost of IT and Communications into the IT division. Salary and benefit costs related to these positions are:

- Business Technology & Intelligence Manager \$166,457
- Data Analyst \$135,970 (note: funding for this position is being reallocated in IT to professional services rather than filling the vacant position.)

#### Municipal Emergency Managers \$196,947

UFA provides Emergency Management services to three governmental agencies allowing the agencies to share staffing costs for emergency planning needed to help meet their obligations, with the goal to assist them with their Emergency Management responsibilities. Personnel costs associated with the two individuals serving as Municipal Emergency Managers are reimbursed by the agencies separate from UFA Member Fees.

#### Overtime \$60,000

Overtime covers the Safety Officer Health and Safety call-out for significant fire and hazmat incidents, employee-related injuries and accidents, urgent behavioral health counseling, and peer support. Furthermore, it includes other administrative staff after-hours, special projects, professional standards, and periodic extra hours to cover regular duties.

#### Peer Support Overtime – Behavioral Health Grant \$15,000

This overtime is covered as part of the grant for the Peer Support members. It will cover the initial and ongoing training. In addition, the team will attend the train-the-trainer course on behavioral health resiliency and coping. The members will then teach the curriculum to all the employees.

## Capital Outlay

None

## Non-Personnel Detail by Account

Account	Description		Account Total
10-99-200	ART AND PHOTOGRAPHIC SERVICES		\$1,000
	Photographer, images, and framing		
10-99-207	AWARDS		\$10,000
	Employee Service Awards (Plaques) & Recognition Coins		
10-99-215	BOOKS AND PUBLICATIONS		\$7,000
	Leadership resources, compliance training materials, publications for legal, and other training materials	5,000	• •
	Behavioral Health & Safety textbooks/reference materials	1,000	
	FYI Leadership books (10)	1,000	
10-99-219	CLOTHING PROVISIONS		\$2,750
	Civilian staff in the Administration Section not receiving a clothing allowance 3 shirts and 1 jacket or sweater  Clothing provisions for Municipal Emergency Managers (2)	2,350 400	
		400	
10-99-222	COMMUNITY OUTREACH		\$3,500
	Red Cross Luncheon	1,000	
	Burn Camp	1,000	
	National Fallen Firefighter Foundation	1,000	
	Firefighter Combat Challenge	500	
10-99-250	EDUCATION & TRAINING & CERT		\$45,700
	Conferences (Metro Planners, IAFC, FORCE, miscellaneous) Legal, organizational, and local conference, and seminars	11,000	
	Compliance Conferences for certifications (2)	2,000	
	Safety Officer- Health and Safety Conference	1,600	
	OSHA for Public Sector Safety & Health certificate program	4,200	
	Occupational Health & Safety through University of Utah	400	
	American Mental Health Counselors conference	600	
	Behavioral Health conferences	1,000	
	J. Curt Varone webinars	1,000	
	Leadership Training Programs	7,500	
	Training for Municipal Emergency Managers (2)	1,400	
	PROJECT (One time use of Fund Balance): Crucial Conversations training	15,000	

Account	Description		Account Total
10-99-260	FOOD PROVISIONS		\$7,500
	Refreshments for leadership training	1,500	
	Refreshments and meals for Fire School 101	1,500	
	Labor meetings meal or refreshments	500	
	Coffee and water supplies	2,000	
	Miscellaneous snacks and meals for meeting and events	2,000	
10-99-266	GRANT EXPENDITURES		\$186,850
	Initial behavioral health evaluations and follow-up care,		<b>ψ</b> 100,000
	statistical program tracking for grant performance	159,850	
	Employee assistance program	17,000	
	Treatment/counseling of members – supportive		
	behavioral health programs that include oversight and		
	training	10,000	
10-99-272	HONOR GUARD & PIPE AND DRUM		\$9,000
	Uniforms, equipment, and training		
10-99-275	IDENTIFICATION SUPPLIES		\$15,000
	Badges, promotion, and service pins		
10-99-290	LIABILITY INSURANCE		\$548,000
	Liability coverage for real property (including earthquake/flood), automobile, and cyber risk		
10-99-340	MISCELLANEOUS RENTAL		\$1,800
	Rental of the postage machine		
10-99-345	OFFICE SUPPLIES		\$11,800
	Supplies for General Fund divisions at the ECC	11,500	, ,
	Office supplies for Municipal Emergency Managers	300	
10-99-350	PROFESSIONAL FEES		\$280,700
10-77-030	Professional Leadership Development (1 Cohort Sessions)	24,000	<b>\$200,700</b>
	CenterPoint Executive Coaching (50 units) x 2	5,500	
	Lobbyist	40,000	
	Document shredding (Shred-it)	1,200	
	Behavioral Health counseling (U of U Contract)	45,000	
	Employee Assistance Program (EAP)	27,000	
	Physical Fitness & Wellness Resources	20,000	
	PROJECT: Compassionate Leadership	10,000	
	PROJECT (One-time use of Fund Balance): Mission Driven	02.000	
	Culture PROJECT (One-time use of Fund Balance): Minimum fitness	93,000	
	standard validation	15,000	
10-99-365	POSTAGE		\$6,200
10-77-303	Outgoing mail for all divisions in Fire Headquarters		<b>Ψ</b> 0, <b>2</b> 00

Account	Description		Account Total
10-99-370	PRINT CHARGES		\$7,300
	Manuals, prints, special projects, business cards, envelopes, thank you notecards, notice of privacy practices, etc.	7,000	
	Printing needs for Municipal Emergency Managers	300	
10-99-410	SMALL EQUIP. NONCAP		\$5,700
	Supplies, chairs, shelving, office equipment, furniture, etc.	5,000	•
	PROJECT: 9lb blow hammers for fitness standard (5)	700	
10-99-415	MEMBERSHIPS AND SUBSCRIPTIONS		\$16,700
	International Association of Fire Chiefs (All Chief Officers)	6,000	
	Chief Legal Officer memberships and subscriptions	7,000	
	Safety and Behavioral Health Officer memberships	2,000	
	Chambers/Clubs	1,000	
	International Public Management Association (IPMA-HR)	300	
	Society of Human Resource Management (SHRM) National and local membership	400	
10-99-425	TRAVEL AND TRANSPORTATION		\$120,000
	Travel costs for conferences and site visits for all General Fund divisions and on-site testing/training facilitators	105,000	
	External Travel - Bringing in professionals for leadership development and promotional process raters, etc.	15,000	
10-99-427	TUITION REIMBURSEMENT/ASSISTANCE		\$60,000
	Average of 21 participants, each with a cap of \$3,000/year; some take semesters off, or reach their overall \$15,000 cap, so this amount accounts also for new individuals who start a degree program. The number of participants has declined over the past few years.		

## APPENDIX A

## Fee Schedule

Fee Type	Description	Amount		
Flat Fee	Medical Record (No charge to the patient)	\$10 per report		
	NFIR Fire reports – (No charge to property owner)	\$5.00		
	Investigative reports with NFIR Fire report	\$10.00		
	Investigative reports, NFIR Fire report, and photos	\$15.00		
Product	Page size up to 11x14, black & white per page	\$0.25		
	Page size up to 11x14, color per page	\$0.50		
	Page size 11x17, black & white per page	\$0.50		
	Page size 11x17, color per page	\$1.00		
	Larger paper formats	Reproduction cost		
	Maps in larger formats, black & white minimum	Reproduction cost		
	Maps in larger formats, color minimum	Reproduction cost		
	CD/DVD	Reproduction cost		
	Audio, video, or other media	Reproduction cost		
	Photographs (i.e. negatives, prints, slides, digital images)	Reproduction cost		
Fee for Service	Search, compilation, and redaction necessary to comple	te the request:		
	First fifteen minutes	No charge		
	In excess of 15 minutes - charge necessary for completing the request is the salary of the lowest paid employee who, in the discretion of UFA, has the necessary skill and training to perform the requested work.			
Fee for Delivery	Fees for the US Postal Service or an authorized delivery service	Service's current rates		

				administr	AllON				1	
										% INCREAS
		ACTUAL	ACTUAL	ACTUAL	BEGINNING	FINAL	PROPOSED	TENTATIVE	ADOPTED	BEGINNING
	GL	FY17-18	FY18-19	FY19-20	FY20-21	FY20-21	FY21-22	FY21-22	FY21-22	FY21 to FY2
		Admin 99	Admin 99	Admin 99	Admin 99	Admin 99	Admin 99	Admin 99	Admin 99	BUDGET
<u>REVENUE</u>										
GRANTS & DONATIONS	1033200	0	10,250	0	94,200	422,386	201,850	201,850	201,850	114.3%
FEDERAL ASSISTANCE	1034220	0	0	10,828	0	1,723	0	0	0	0.0%
CONTRIBUTION FROM UFSA	1034160	110,364	105,389	110,364	136,195	136,195	89,201	89,201	89,201	-34.5%
MUNICIPAL EM PLANNER REIMBURSEMENT	1034200	0	0	112,474	196,749	196,749	210,660	210,660	210,660	7.1%
RECORDS	1035110	4,556	4,053	3,822	4,500	4,500	4,000	4,000	4,000	-11.1%
TOTAL REVENUE		114,920	119,692	237,488	431,644	761,553	505,711	505,711	505,711	17.2%
PERSONNEL EXPENDITURES										
SALARIES	100	1,107,387	1.270.985	1,359,481	1,654,738	1,608,702	1,635,983	1,644,766	1,644,766	-0.6%
OVERTIME	120	27,986	32,170	53,530	50,000	65,346	60,000	60,000	60,000	20.0%
OVERTIME - CADRE	125	0	0	0	94,200	94,900	15,000	15,000	15,000	-84.1%
OTHER BENEFITS	130	399,758	24,160	27,272	26,238	26,238	3,061	3,086	3,086	-88.2%
MEDICAL/DENTAL/LIFE INSURANCE	132	0	116,580	121,551	139,162	128,223	139,970	139,970	139,970	0.6%
RETIREMENT CONTRIBUTIONS	133	0	215,746	240,853	302,114	293,007	315,519	316,841	316,841	4.9%
PAYROLL TAX	134	0	58,940	67,498	86,164	81,590	73,258	73,806	73,806	-14.3%
WORKERS COMP	135	15,950	12,258	13,674	22,660	22,973	23,541	23,558	23,558	4.0%
VEBA CONTRIBUTION	136	0	0	0	0	0	48,032	42,874	42,874	100.0%
UNIFORM ALLOWANCE	140	4,440	3,600	3,794	4,680	4,680	5,520	5,520	5,520	17.9%
VAC/SICK PAYOUTS	160	66,523	0	96,891	0	0	0	0	0	0.0%
TOTAL PERSONNEL EXPENDITURES		1,622,045	1,734,440	1,984,544	2,379,956	2,325,659	2,319,884	2,325,421	2,325,421	-2.3%
NON PERSONNEL EXPENDITURES				***************************************		***************************************		***************************************		
ART & PHOTOGRAPHIC SERVICES	200	1,599	1,464	209	3,300	3,300	1,000	1,000	1,000	-69.7%
AWARDS & BANQUET	207	42,769	32,176	11,605	10,000	10,000	10,000	10,000	10,000	0.0%
BOOKS & PUBLICATIONS	215	594	2,456	6,822	8,500	8,500	7,000	7,000	7,000	-17.6%
CLOTHING PROVISIONS	219	-364	630	1,407	3,000	3,000	2,750	2,750	2,750	-8.3%
COMPUTER COMPONENTS	225	0	1,519	0	0	0	0	0	0	0.0%
COMMUNITY OUTREACH	222	100	70	80	3,500	3,500	3,500	3,500	3,500	0.0%
COMPUTER SOFTWARE NONCAPITAL	235	0	0	0	900	900	0	0	0	-100.0%
EDUCATION & TRAINING & CERT	250	12,743	20,081	15,033	31,820	31,820	45,700	45,700	45,700	43.6%
FACILITIES MANAGEMENT	255	1,163	0	0	7 400	7 400	7 500	7 500	0	0.0%
FOOD PROVISIONS  GRANT EXPENDITURES	260 266	10,460	12,997 0	6,240 42,239	7,400 0	7,400 327,486	7,500 186,850	7,500 186,850	7,500 186,850	1.4%
HONOR GUARD & PIPE BAND	272	4,443	11,422	42,237	9,000	9,000	9,000	9,000	9,000	0.0%
IDENTIFICATION SUPPLIES	272	8,631	12,963	12,055	15,000	15,000	15,000	15,000	15,000	0.0%
LIABILITY INSURANCE	290	0,031	0	0	569,050	559,050	548,000	548,000	548,000	-3.7%
LIABILITY CLAIMS	290	0	0	0	0	53,363	0	0	0	0.0%
LINE OF DUTY DEATH	297	0	13,255	0	0	0	0	0	0	0.0%
MISCELLANEOUS RENTAL	340	0	0	0	0	0	1,800	1,800	1,800	100.0%
OFFICE SUPPLIES	345	10,977	10,687	9,332	11,800	11,800	11,800	11,800	11,800	0.0%
PROFESSIONAL FEES	350	82,328	205,980	92,348	156,500	156,500	280,700	280,700	280,700	79.4%
POSTAGE	365	5,903	5,890	5,106	8,000	8,000	6,200	6,200	6,200	-22.5%
PRINTING CHARGES	370	6,419	5,167	2,592	7,300	7,300	7,300	7,300	7,300	0.0%
SMALL EQUIP, NONCAP	410	5,428	6,062	1,262	20,925	20,925	5,700	5,700	5,700	-72.8%
MEMBERSHIPS & SUBSCRIPTIONS	415	13.828	13.698	8.034	17,600	17.600	16,700	16,700	16,700	-5.1%
TRAVEL & TRANSPORTATION	425	109,837	104,885	91,009	103,600	103,600	120,000	120,000	120,000	15.8%
TUITION REIMBURSEMENT	427	0	0	0	60,000	60,000	60,000	60,000	60,000	0.0%
TOTAL NON PERSONNEL EXPENDITURES	,	316,859	461,405	309,922	1,047,195	1,418,044	1,346,500	1,346,500	1,346,500	28.6%
			,	,		,.	,			
CAPITAL OUTLAY										
CAPITAL OUTLAY-MACH. & EQUIP.	216	8,710	0	0	0	0	0	0	0	0.0%
TOTAL CAPITAL OUTLAY		8,710	0	0	0	0	0	0	0	0.0%
TOTAL EXPENDITURES		1,947,613	2,195,844	2,294,466	3,427,151	3,743,703	3,666,384	3,671,921	3,671,921	7.1%
		1,747,010	2,170,044	2,2,7,700	0,727,101	5,7-5,700	0,000,004	0,071,721	0,071,721	7.176
NET EFFECT ON UFA GENERAL FUND BUDGET		-1,832,693	-2,076,153	-2,056,979	-2,995,507	-2,982,150	-3,160,673	-3,166,210	-3,166,210	5.7%
NET EFFECT ON UFA GENERAL FUND										
BUDGET (EXCLUDING NET EFFECT OF TRANSFERS)							-3,114,629	-3,120,166	-3,120,166	4.2%
	Transfer	from Adamini-1	ation to IT for B	reinoce Teich o		nd CIC Amel				/•

## Statement of Purpose and Services Provided

The Human Resources Division supports the mission and vision of UFA by providing expert assistance to, and acting as a resource for, employees and supervisors. Assistance is provided in a variety of functional areas, including compensation, benefits administration, new hire/promotional processes and employee relations issues such as performance, engagement and discipline. We provide this assistance in accordance with UFA values, the expectations of UFA leaders and in a professional, confidential, responsible and caring manner.

### Specific responsibilities include:

- Recruitment and selection
- New-hire and promotional examination development and administration
- Job analysis and classification
- Wage and benefit comparison studies
- Benefits administration
- Supervisor and new-hire training and orientation
- Supervisor and employee consultation
- Workers' compensation administration
- Assistance to ill or injured employees as they return to work
- Medical services coordination, including annual employee physicals
- Drug and Alcohol Testing program
- Employee Service Award program (commemorative coins)
- Maintenance of employee records and analysis of employee data, including administration of the HRIS system (Kronos)
- Facilitation of the resolution of complaints, grievances and appeals
- Assistance with professional standards inquiries and investigations
- Policy research and development
- Liaison with Gallagher Benefit Services, Utah State Retirement Systems, SelectHealth, CompuSys (VEBA administration), APA Benefits, and other related providers

## Division Manager Budget Message

The Human Resources Division is committed to assisting all UFA Divisions as they fulfill their purpose, by providing resources that allow them to best recruit, select, retain, manage, and develop employees.

Building on previous years' budget processes, the Human Resources Division continued to look closely at all HR budget line items for opportunities to increase efficiencies and reduce expenditures. We eliminated a \$1,500/year (\$4,500 paid every three years) long-time subscription to an HR Law and Policy program that was up for renewal this year as we have identified means to access similar resources through memberships and subscriptions to other professional organizations to which we already belong. In the upcoming fiscal year, we plan to thoroughly examine the different tools/programs we use for screening new hires, and initiate RFPs/RFQs as necessary, to ensure we are obtaining the most useful information for the lowest price.

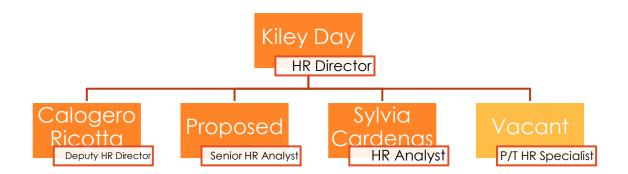
In the upcoming year, we intend to focus significant attention on evaluating and modifying the process that we use to compare wages and analyze compensation for our Civilian positions with the goal of creating a system that is as comprehensive as the one we have developed for the sworn Firefighter ranks. We have been using a salary data subscription service that focuses on public jurisdictions within the state to classify civilian positions. That system has allowed us to perform basic analysis and wage comparisons, but there are additional tools and practices (e.g. broader-reach salary survey systems, compensable factor point systems, desk audits) which will allow us to perform more complex, in-depth analysis, produce more detailed and timely reviews, and explore different kinds of compensation strategies. The goal, as it is with the sworn Firefighter process, is to attract, secure and retain the best employees to fill positions which are vital in the support they provide to UFA's mission.

In an ongoing effort to enhance the well-being of our employees and to assist in the initiative of looking for opportunities to reduce unnecessary stressors, training for employees will be a key focus for the Human Resources Division in FY21/22. We anticipate offering educational opportunities and resources to help employees better understand and utilize their benefits, including those, like the VEBA program, that help them prepare for successful retirement. We will also work closely with the Administration and Planning Section as they establish programs to develop and prepare individuals for leadership positions, build leadership competencies, explore tuition assistance program changes, and fortify programs that enhance behavioral health resiliency.

We are proposing to add a broad-focus HR Analyst position in October 2021 and to reclassify a HR Technician to an HR Analyst. Revamped processes and programs have stretched the HR Division to its capacity in providing necessary support services to UFA Divisions. The sworn firefighter wage comparison analysis is much more thorough and has been brought under the HR umbrella rather than being prepared in large part by Local 1696. The entry-level hiring process is now conducted on an annual basis, rather than every two years, and the process has expanded to include open houses, testing workshops, multiple test dates, more thorough applicant screening prior to hire and an a more extensive onboarding process. In addition, with the adoption of the Professional Development Plan and as a follow-up to the State Audit, the promotional processes for day-staff positions and higher level ranks (Division Chiefs, Operations Chief, Assistant Chief) have become more thorough and are coordinated and standardized through the HR Division rather than being handled by individual Chief Officers. For example, as part of those promotional processes, we now involve external evaluators in interview and assessment panels and conduct department-wide 360 evaluations to invite feedback from employees who have worked with the potential candidates. These improvements have assisted in the selection of key employees and provide valuable professional development tools to all participants in the process.

This new position will also allow us to accomplish projects and programs where we have been unable to invest the time necessary to best utilize our existing resources or perform at more than a basic level. Examples of this are the civilian compensation program described above and working with the Business Technology and Intelligence Manager to ensure that information and data within the HRIS and payroll system (Kronos), the benefits reporting system (Navigate) and the applicant tracking system (ApplicantPro) is accurate and reliable and is also able to be retrieved and utilized easily, effectively and efficiently. The addition of this new position will be key to our division as we work toward the sustaining goals of establishing valuable dashboards and assisting UFA Division leaders in making intelligent data-driven decisions.

## Organizational Structure



## Staffing (FTEs)

Sworn 0



Part-Time 1

## Performance Measures

- Conduct audits at least annually to maintain accurate employee data in the Kronos HRIS System (position information, employee benefit and compensation information, etc.).
- Conduct thorough wage comparison studies for sworn and civilian positions by deadlines established as part of the annual budget process.
- Research and propose policy revisions to reflect up-to-date best practices, on a rotating basis, so
  that 20% or more of the applicable policies are evaluated and revised annually.
- Assist all new and retiring/resigning employees with the applicable onboarding and termination
  processes. Contact all employees retiring or resigning within three working days of notice, to
  schedule an exit meeting.
- Conduct audits and file required federal reports associated with EEO and Workers' Compensation reporting by the established deadlines.
- Contact every employee who is facing a significant work-related or personal injury or illness within three working days (of becoming aware) to assist with processes and provide access to benefits.

Description	FY17/18 Actual	FY18/19 Actual	FY19/20 Actual	FY20/21 YTD	FY21/22 Estimated
External Recruitments conducted (not FF or EMS)	21	14	18	0	10
Employees hired (full and part-time)	90	145	117	41	125
Employees retired and resigned (full-time)	37	19	17	15	20
Applications received	441	1698	1820	1214	2000
<ul> <li>Non-Firefighter positions</li> </ul>	-	876	744	0	700
<ul> <li>FT Firefighter</li> </ul>	-	463	654	641	700
<ul><li># taking written exam</li></ul>	-	318	423	397	475
<ul> <li>PT Wildland Firefighter and PT EMS</li> </ul>	-	359	422	573	350
Promotional processes conducted	6	11	10	7	12
Employees assisted with significant illness/injury	44	72	79	56	75
Employee service coins issued	115	100	80	107	100
Open Enrollment changes processed	40	26	64	44	75
FLEX program participants	262	264	258	246	280
Civilian pay classification reviews conducted	-	27	21	8	25

## FY20/21 Accomplishments

- Administered an entry-level firefighter process and established a one-year hiring list while making innovative accommodations related to the social distancing aspects of COVID-19.
- Administered promotional/selection processes for Captain, Battalion Chief and several Staff Captains and Firefighter Specialists.
- In conjunction with the Safety Officer, administered approximately 1,000 COVID tests; conducted
  contract tracing for 90+ employees with a positive COVID result and provided information for daily
  reports of the Incident Management Team related to COVID cases and incident responses.
- Participated in researching and facilitating compliance of the organization regarding the HRrelated provisions of the Coronavirus Aid, Relief and Economic Security Act (CARES). In association with increased work-from-home situations, assisted in developing a Telework policy.
- Revised existing policies, and created new ones, related to the hiring, promotion, selection and development of sworn and civilian employees.
- Assisted the Administration and Planning Section in conducting an RFP process and selecting a new Employee Assistance Program provider.

- Modified the policies and programs that employees utilize to manage injuries and illness based on recommendations from the Staffing Workgroup and Command Staff.
- Conducted a thorough wage comparison study for all sworn Firefighter ranks which assisted the
  organization in reaching the goal of matching wages for the sworn staff to the top three
  compared to the identified comparison agencies.
- In conjunction with the Safety Officer, revised the Drug and Alcohol Testing policy and delivered associated training to employees and supervisors in the form of podcasts and an LMS video.
- Offered seminars regarding the specifics of social security for sworn employees in retirement and general financial planning for retirement; continued to relay ongoing webinars and related articles to employees throughout the year to help them better understand and utilize their available benefits.

## FY21/22 Action Items

- Assist Information Outreach in identifying and improving recruitment efforts for entry-level sworn and civilian positions that reach diverse populations by July 2021 (Initiative 3)
- Review, revise and develop policies associated with pay practices, compensation strategy and the application of various service dates by July 2021 (Goal 1)
- Complete an RFP/RFQ process for new-hire screening processes and drug and alcohol testing/MRO services to ensure competitive pricing and effective practices by October 2021 (Goal 1)
- Identify opportunities and create action plans, specific to our Division, to assist in fortifying existing behavioral health programs and reduce unnecessary stressors for our employees by October 2021 (Initiative 4)
- Administer an entry-level firefighter process, that includes a new provision that will enhance the
  organization's ability to recruit and hire experienced paramedics, by November 2021 (Goals 3)
- Improve the job description format to reflect key tracking data for EEO and FLSA reporting, and to better utilize the Kronos HRIS system; update all sworn and civilian job descriptions, including the addition of leadership competencies by December 2021 (Goal 1)
- Complete a wage comparison study for all sworn firefighter ranks by January 2022 (Goal 1)
- Work with the Business Technology and Intelligence Manager to ensure that information and data
  within the HRIS and payroll system (Kronos), the benefits reporting system (Navigate) and the
  applicant tracking system (ApplicantPro) is accurate, reliable and beneficial and is also able to
  be retrieved and utilized effectively, easily and efficiently by March 2022 (Goal 1)
- Administer promotional examination for Captain in Spring 2022 utilizing third-party developers and administrators and establish the two-year promotional list (Initiative 1)
- Provide several educational opportunities (e.g. podcasts, webinars, seminars) to help employees better understand and utilize their benefits, including those, like the VEBA program, that help them prepare for successful retirement by May 2022 (Goal 5)
- Develop a comprehensive Civilian Classification and Compensation Program that utilizes complex wage comparison analysis, best practices and current compensation strategy to determine appropriate pay grades for all civilian positions and includes an updated rotation schedule for evaluating positions on an on-going basis by June 2022 (Goal 1)
- Assist Administration and Planning Section in revamping the Tuition Assistance program to maximize utilization in coordination with the Professional Development Plan, including an analysis of utilization, need, and recommendations for revisions by June 2022 (Goal 4)
- Work closely with the Administration and Planning Section as they establish programs to develop and prepare individuals for leadership positions and incorporate established leadership competencies by June 2022 (Initiative 1)

## **Budget Detail**

### Revenue

None

### Personnel

#### Proposed HR Analyst \$77,401

Our proposal is to add an HR Analyst grade 27 position as a full-service HR professional. This position will facilitate enhancement of the compensation, allocation tracking, and business intelligence programs as discussed earlier. The position will also provide much-needed depth within the Division with a wide array of responsibilities, including training, facilitating resolution of employee relations issues and conducting hiring and promotional processes. This position will not be filled until October 1, 2021. The annual cost associated with the new allocation is anticipated to be approximately \$103,201 (FY21/22 cost is 75% \$77,401). This assumes that we fill the position as a journey/senior-level Analyst with a base salary of \$65,000, which is near the midpoint of the pay range for the position.

#### Reclassification of an HR Technician to an entry-level HR Analyst \$4,660

Sylvia Cardenas has expanded her role within the Division and is performing more complex duties with more autonomy. In addition to being the primary contact for the Division regarding all benefit programs and the open-enrollment process, she has greatly increased her scope in the areas of recruitment and selection. In addition to working closely with Calogero to administer the entry-level firefighter testing and hiring process, she also assists Division managers as they fill vacant position through promotional or hiring processes. She conducts recruitment, screens applications, facilitates interviewing processes and completes all onboarding activities. This increased level of scope and responsibility warrants a reclassification of her position from an HR Technician grade 19 to an HR Analyst grade 22. In conjunction with the reclassification, we are proposing a 6.7% increase which would amount to a \$4,660 increase to our salary and benefits line items.

#### Part-Time HR Specialist Position \$13,469

The part-time HR Specialist position is not new but is currently vacant. The position will remain vacant until the incoming HR Director can participate in the selection process. This position will not be filled until January 1, 2022.

#### Overtime \$12,500

The amount budgeted for overtime for staff positions remains the same as FY21/22. Overtime hours are anticipated for after-hour injuries and accidents, new-hire and promotional testing processes, orientations, benefit fairs, new-hire benefits processing, and special projects. With the addition of the proposed new HR Analyst position, the expectation is that the workload of the Division can be more evenly distributed and will eliminate the need for an increase in the overtime budget.

## Capital Outlay

None

## Non-Personnel Detail by Account

Account	Description		Account Total
10-92-215	BOOKS AND PUBLICATIONS		\$200
	HR reference books for leadership & professional development		
10-92-219	CLOTHING PROVISIONS (\$750 transferred from Administration)		\$750
	Three shirts and one jacket (in keeping with Planning and Administration Section recommendations) for five staff		
10-92-250	EDUCATION & TRAINING & CERT		\$6,200
	SHRM Utah Chapter annual conference for 4 participants	500	
	Various HR related local seminars and workshops or webinars (Employment Law, Benefits Administration, Selection Processes, Employee Engagement, Leave Management, etc.)	800	
	Registration at KRONOS Works (HRIS system) for two attendees; anticipated to be an annual cost for one staff member but this year in preparation for moving to a new platform we will send two	3,150	
	Registration at a national HR conference (i.e. IPMA or SHRM) for one attendee; anticipated to be an annual cost but will rotate attendance through the HR staff	1,750	
10-92-260	FOOD PROVISIONS		\$10,900
	<ul> <li>Meals for evaluators, administrators, and facilitators of:</li> <li>Three large promotional examination processes (8 days)</li> <li>One entry-level examination process (seven paramedic lateral testing dates, four written test dates and four oral board days plus workshops and orientation)</li> <li>Ten other sworn or civilian selection processes</li> </ul>		
10-92-350	PROFESSIONAL FEES		\$77,650
	Arthur J. Gallagher & Co. Benefit/Insurance Brokers contract	54,000	-
	Job posting fees (i.e. Western Fire Chiefs, other Industry-specific professional associations)	2,000	
	Personal History Questionnaire processing fee for background investigations for full-time and part-time new-hire final		
	candidates (assume 100 part-time, 60 full-time @ \$17.50 each)	2,800	
	More extensive new-hire screening for 60 full-time candidates  @ \$80 each (HireRite)	4,800	
	Third-party examination consultants and developers; anticipate written examination development and supervisory practices		
	exam for Captain 2022 process  Third-party written examination scoring, shipping/rental fees for entry-level examination; anticipating 500 candidates	4.750 9,300	
10.00.275		7,300	6050
10-92-365	POSTAGE Shipping costs for return of rented exams, service/retirement awards and certified letters		\$250

Account	Description		Account Total
10-92-380	MEDICAL SERVICES		\$166,805
	University of Utah HealthCare: annual physicals with some follow-up for fitness-for-duty testing, assumes 455 annual physicals @\$260; 50 full-time new-hires @\$330; 100 part-time Hep-B titers @\$37 and 50 part-time EMS Hep-B immunizations @\$195 and \$5,000 for follow-up or fitness-for-duty testing	153,250	
	Random, reasonable Suspicion, post-accident and pre- employment drug screening + MRO services; assumes 165 new hires @ \$47; 75 random tests @ \$72 and 5 reasonable suspicion tests @\$80	13,555	
10-92-410	SMALL EQUIPMENT NONCAP		\$300
	Miscellaneous cell phone covers and screen protectors	100	
	Miscellaneous report covers, certificates and exam supplies	200	
10-92-415	MEMBERSHIPS & SUBSCRIPTIONS		\$2,850
	Technology Net Company (Wasatch Area Compensation Group Database) salary survey membership	650	
	IPMA-HR (International Public Management Association) national and local chapter memberships (4)	1,150	
	SHRM (Society for Human Resource Management) national memberships (4)	850	
	SHRM Utah Chapter memberships (4)	200	

HUMAN RESOURCES										
	GL	ACTUAL FY17-18 HR 92	ACTUAL FY18-19 HR 92	ACTUAL FY19-20 HR 92	BEGINNING FY20-21 HR 92	FINAL FY20-21 HR 92	PROPOSED FY21-22 HR 92	TENTATIVE FY21-22 HR 92	ADOPTED FY21-22 HR 92	% INCREAS BEGINNING FY21 to FY2 BUDGET
<u>REVENUE</u>										
FEDERAL ASSISTANCE	1034220	0	0	7,179	0	3,246	0	0	0	0.0%
PERSONNEL										
SALARIES	100	286,231	309,988	305,629	332,169	332,169	369,806	373,060	373,060	12.3%
OVERTIME	120	9,980	12,479	18,253	12,500	40,148	12,500	12,500	12,500	0.0%
OTHER BENEFITS	130	113,199	6,174	7,443	8,182	8,182	1,808	1,824	1,824	-77.7%
MEDICAL/DENTAL/LIFE INSURANCE	132	0	36,252	37,435	38,449	38,449	48,825	48,825	48,825	27.0%
RETIREMENT CONTRIBUTIONS	133	0	54,233	56,794	56,939	56,939	66,987	67,567	67,567	18.7%
PAYROLL TAX	134	0	22,842	23,006	25,412	25,412	28,613	28,862	28,862	13.6%
WORKERS COMP	135	200	442	539	698	698	785	792	792	13.5%
VEBA CONTRIBUTION	136	0	0	0	0	0	8,935	5,499	5,499	100.0%
TOTAL PERSONNEL		409,610	442,410	449,098	474,349	501,997	538,259	538,929	538,929	13.6%
NON PERSONNEL										
BOOKS & PUBLICATIONS	215	71	158	0	200	200	200	200	200	0.0%
CLOTHING PROVISIONS	219	0	0	0	450	450	750	750	750	66.7%
COMPUTER SOFTWARE NONCAPITAL	235	0	0	0	260	260	0	0	0	-100.0%
EDUCATION & TRAINING & CERT	250	5,598	1,738	1,625	7,135	7,135	6,200	6,200	6,200	-13.1%
FOOD PROVISIONS	260	979	2,736	4,072	9,100	9,100	10,900	10,900	10,900	19.8%
MISCELLANEOUS RENTAL	340	0	1,800	0	0	0	0	0	0	0.0%
PROFESSIONAL FEES	350	73,567	85,354	68,725	76,100	76,100	77,650	77,650	77,650	2.0%
POSTAGE	365	129	215	243	250	250	250	250	250	0.0%
MEDICAL SERVICES	380	206,551	165,580	110,900	160,070	197,070	166,805	166,805	166,805	4.2%
SMALL EQUIP. NONCAP	410	75	118	0	300	300	300	300	300	0.0%
MEMBERSHIPS & SUBSCRIPTIONS	415	5,257	2,434	2,583	2,400	2,400	2,850	2,850	2,850	18.8%
TUITION REIMBURSEMENT	427	51,643	47,951	34,275	0	0	0	0	0	0.0%
TOTAL NON PERSONNEL		343,869	308,084	222,422	256,265	293,265	265,905	265,905	265,905	3.8%
TOTAL EXPENDITURES		753,479	750,494	671,520	730,614	795,262	804,164	804,834	804,834	10.2%
NET EFFECT ON UFA GENERAL FUND BUDGET		-753,479	-750,494	-671,520	-730,614	-795,262	-804,164	-804,834	-804,834	10.2%
NET EFFECT ON UFA GENERAL FUND BUDGET (EXCLUDING NET EFFECT OF TRANSFERS)							-804.164	-804.834	-804.834	10.2%



## Tony Hill, Chief Financial Officer

Tony joined Unified Fire Authority in January 2016 as the Chief Financial Officer. Prior to coming to UFA, Tony worked for Salt Lake County for 15 years, working both in the Mayor's Finance and the Auditors Office.

Tony earned his Master's degree in Professional Accountancy from Weber State University and a Bachelor degree in Accounting from the University of Utah. When he is not working, Tony enjoys playing sports and spending as much time as possible with his wife, Jennifer.

## FINANCE OVERSEES:

- Accounting
- Accounts Payable and Accounts Receivable
- Payroll
- UFSA Financial Operations
- UFA's VEBA Financial Operations

## Statement of Purpose and Services Provided

The mission of the UFA Finance Division is to safeguard the fiscal health of the organization and maintain transparency with UFA's Board of Directors, UFA divisions, and the community at large. We value a culture of accountability and integrity. We are committed to maintaining an open-door policy and providing UFA stakeholders with timely, accurate, and relevant information in addition to excellent customer service and support.

The Finance Division is responsible for providing financial management, customer service, and analysis for Unified Fire Authority, Unified Fire Service Area, and UFA Health & Welfare Trust. Specific responsibilities include:

- Budget development & management
- Financial reporting
- Accounts payable
- Accounts receivable & billing
- Payroll
- Cash Receipting
- Ambulance collections
- Purchasing card administration
- Financial policy administration
- Internal/external audits
- Long-term financing
- Treasury management

- Bank fraud protection
- Tax regulations
- Accounting software administration
- Capital asset inventory management
- Surplus property sale collections and tracking of property disposals
- USAR financial management oversight
- Grants coordination
- Contract administration
- Procurement/formal bidding process
- Recordkeeping for compliance officer

## Division Manager Budget Message

Thank you for the opportunity to present the Finance Division Budget for FY21/22. The Finance Division is responsible for maintaining and promoting a fiscally sound organization that conforms to legal requirements, generally accepted accounting principles, and financial management principles. We are committed to continue to look for ways to be a strategic partner for command staff and all UFA divisions, and to align our priorities and performance measures to the sustaining goals and initiatives adopted by the UFA Board.

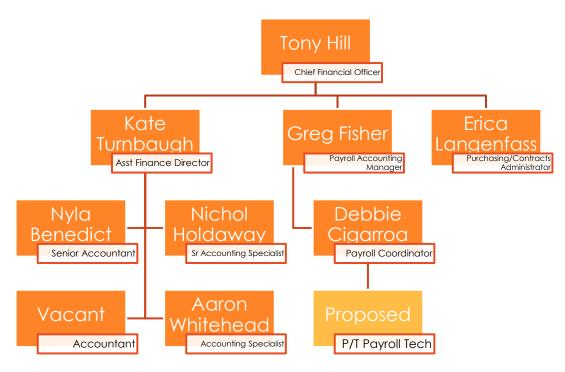
In April 2021, after working for the fire department for 28 years, our AP/AR Manager retired. This allowed for a review of our division structure. We decided to reclass this position to a Senior Accountant to provide more depth within the division, and with the savings, we request a new part-time position to help meet the growing needs in payroll. Our payroll processes continue to get more complicated and this part-time position will help relieve some of that workload. This new part-time position will be paid for with the savings realized by re-classing the AP/AR manager position and will not be adding any costs to our budget.

We have a flat non-personnel budget request for FY21/22 outside of 2 requests.

- \$38,875 increase in ambulance billing services. This is a product of additional ambulance revenues being budgeted for in FY21/22 and this increase will be covered by a portion of the additional revenue.
- \$8,500 for UFA's Other Postemployment Benefits (OPEB) Valuation. This has been a cost in prior budget years. GASB 75 now requires a full valuation biennially (\$8,500 cost) with an update in the off year (\$2,500 cost). We are scheduled for a full valuation in FY21/22.

This budget requests a transfer to IT of \$3,260 for non-capital computer software (\$3,000 for data collection software to prepare data for CMS Medicare reporting and \$260 for 2 Dropbox subscriptions).

## Organizational Structure



## Staffing (FTEs)







## Performance Measures

- Maintain UFSA's Aa2 bond rating
- Receive Unqualified opinion from outside auditor on all audited financial statements
- 100% timecard approvals by both employee and supervisor
- Maintain an average account payable vendor aging of less than 30 days
- Complete internal audits performed on p-card transactions (10% quantity, 25% dollars spent)
- Semi-monthly preparation of budget-to-actual reports for UFA divisions
- Monthly preparation of disbursements lists for UFA Board consent agenda
- Quarterly preparation of budget-to-actual reports for UFA and UFSA Board review

Description	FY18/19	FY19/20	FY20/21 Estimated	FY21/22 Projected
Payroll checks processed	14,528	14,411	14,770	15,150
Percentage of timecards approved	99%	99.9%	100%	100%
Purchase orders processed (A/P)	343	208	220	220
Vendor payments processed (A/P)	1,618	1,496	1,557	1,550
Average vendor invoice aging days(A/P)	24	25	27	25
Purchasing card transactions processed	7,447	7,393	6,800	7,000
Purchasing card spend internal audit sample	23%	37%	35%	35%
Customer invoices created (A/R)	495	654	775	735
Procurement processes coordinated	n/a	50	70	75
Agreements managed/administered	n/a	n/a	75	85
Unqualified opinion on Financial Report	Yes	Yes	Yes	Yes
Bond rating on UFSA Series 2016 lease revenue bonds	Aa2	Aa2	Aa2	Aa2
Bond rating on UFSA Series 2021 lease revenue bonds	n/a	n/a	Aa2	Aa2

## FY20/21 Accomplishments

- Received GFOA Award for Distinguished Budget (third year in a row)
- No audit findings or recommendations reported for 2020 UFA, UFSA, and UFA Health & Welfare Trust audit (VEBA) financial audits
- UFSA's Aa1 bond rating affirmed, assigned Aa2 to the 2021 lease revenue bonds
- Issued \$35,750,000 Lease Revenue Bond for UFSA station construction with a 1.82% interest cost
- Issued \$19,500,000 Tax Revenue Anticipate Note (TRAN) for UFSA with a 0.337% interest cost
- Implemented electronic payment process for UFSA impact fees
- Provided accurate information to allow an informed separation by Herriman and Riverton from UFSA as well as assistance in joining by Town of Alta
- Continued to expand budget documents for employee, Board, and public use
- On-time payment of employee payroll and payroll tax/retirement obligations
- Supported implementation of payroll policies/practices (Vacation Buyback and system configuration for time-and-a-half Operations overtime)
- Managed needs of vendors, customers, employees, and other stakeholders amidst the COVID-19 pandemic (analysis of payroll costs related to external reimbursements, increased demand for A/R invoice preparation, transitioned to electronic vendor W-9 records, increased use of ACH electronic vendor payment)
- Restructured the Finance division roles following the retirement of our AP/AR Manager to increase depth in accounting and help redistribute payroll duties.
- Streamlined contract approval process through Adobe Sign
- Continued to improve procurement process, RFP evaluation, and refine contractual language
- Worked with Policy Analyst and UFA divisions to rewrite Finance policies
- Participation in outside advisory committees as well as internal groups, such as IT Governance, Fire Station Construction/Steering Committee, etc.
- Continuing professional education including Foundations of Leadership Certificate and National Institute of Government Procurement Annual Forum, as well as various webinars relating to procurement
- Educate staff on purchasing policies and assist with formal bid process
- Completed clean-up of vendor accounts with no activity since 2015
- Updated the Material Request (MR) Form to comply with changes and make it more user-friendly
- Working with new Technology & Business Intelligence Manager to streamline the procurement and payment processes (especially for the Les Olson invoices)
- Transition accounting system for UFSA from QuickBooks to Caselle

## FY21/22 Action Items

- Ensure timely payments on all current debt payments by December 2021 (Goal 1)
- Review audit findings and recommendations for UFA, UFSA, and UFA Health & Welfare Trust and develop a corrective plan by June 2021 (Goal 1)
- Review division budget proposals for action items and the related costs/benefits, performance measures, and outcomes in comparison to the Strategic Plan by April 2022 (Goal 1)
- Compile and submit UFA budget document by September 2021 in an effort to achieve the GFOA Award for Distinguished Budget (Goal 1)
- Work with divisions to update capital replacement plan by April 2022 (Initiative 2)
- Coordinate with UFA divisions and its billing agent to implement data collection processes and compile data for Medicare Ground Ambulance Data Collection System by June 2022 (Goal 1)
- Work with Chief Legal Officer, Policy Analyst, and UFA divisions to rewrite Finance policies, such as Purchasing, Pcard, and Surplus by June 2022 (Goal 1)
- Strengthen controls and awareness to mitigate banking fraud risk by September 2021 (Goal 3)
- Digitize non-vendor contracts by June 2022 (Goal 1)
- Centralize real property records and documents by June 2022 (Goal 1)
- Streamline general ledger cost import process in Kronos by December 2021 (Goal 1)
- Improve ability to adapt/accommodate staff working remotely by September 2021 (Initiative 2)

## **Budget Detail**

### Revenue

#### Ambulance service fees \$800,000

As detailed in section 6 of the budget, UFA receives payments for ambulance transports performed by our staff. The portion of these fees related to Finance covers \$400,000 for third party billing company services and \$400,000 for the Medicaid Assessment match due to the State of Utah.

### Contribution from UFSA \$112,516

UFA provides financial management and administrative services to its member, UFSA. The portion of these fees related to Finance covers for time worked on UFSA's behalf by the CFO, Payroll Accounting Manager, Assistant Finance Director, and Senior Accountant to perform daily accounting activities, budgeting, debt financing and property tax duties, as well as year-end audit and financial statement preparation.

#### Interest Income \$60,000

Interest is earned on funds held in savings for this fund. Due to decreasing interest and PTIF rates, we have decreased the budget for interest income.

#### Rent \$94,896

UFA leases a portion of its warehouse out to a related party, Salt Lake Utah Task Force One (UTTF-1). As part of the agreement between the two entities, UTTF-1 pays monthly rent of \$7,908 to UFA. This rental income offsets UFA's annual long-term debt obligation for the warehouse totaling \$188,061 (principal and interest).

#### Miscellaneous Revenue \$4,000

From time to time, UFA receives miscellaneous payments that do not fit in an established category/account, such as payments for garnishment processing, restitution, rebates, etc.

### Personnel

#### Restructure due to Retirement

In April 2021, after working for Salt Lake County Fire and UFA for 28 years, our AP/AR Manager retired. As a result of her retirement, we reviewed our division structure. We decided to reclassify this position to a Senior Accountant to provide additional depth within the division. With the savings, we request a new part-time position to help meet the needs in payroll. Our payroll processes continue to get more complicated and this part-time position will help relieve some of that workload. This new part-time position will be paid for with the savings realized by reclassifying the manager position and is not expected to create additional costs in the Finance budget.

#### Overtime \$15,000

The Finance division utilizes minimal overtime to cover time spent processing payroll, preparing budget documents, and producing financial reports.

## Capital Outlay

None

### **Debt Service**

### Warehouse Loan - \$123,865 Principal & \$64,196 Interest

UFA entered into an agreement in 2012 with a related party, UFSA, to borrow funds used to purchase the Logistics warehouse in West Jordan, Utah. Total annual payments on this loan are \$188,061 through 2032.

It should be noted that UFA has no legal debt limits.

### Interfund Transfers

### Transfer from Emergency Management for Administrative Support \$180,726

This is the annual fee paid by Emergency Management for administrative overhead services provided by UFA General Fund staff. The calculation includes partial Fire Chief salary, Administration, Finance, Legal, Human Resources, Facilities, Fleet, Communications, and Information Technology services. A more detailed breakdown of the calculation is provided in the Emergency Management division narrative.

#### Transfer to Wildland Enterprise Fund \$257,181

UFA transfers funds to the Wildland Fund to partially cover the costs of the Division Chief, Wildland Coordinator, and WL Program Coordinator (\$100,000) as well as the Fuels crew (\$157,181). For more information about the background of the transfer, see the Wildland division narrative.

#### Transfer to Fire Capital Replacement Fund for Debt Service \$3,671,303

UFA has moved its accounting for capital leases to the Fire Capital Replacement fund for FY21/22 in order to match the debt service payments related to capital purchases with the capital outlay itself. As a result, the General Fund will transfer a portion of its member fees to capital replacement to fund the debt service requirements. In FY21/22, the amount to be transferred to cover debt service payments is \$3,671,303.

### Transfer to Fire Capital Replacement Fund in Excess of 8.5% Unrestricted Fund Balance \$862,443

UFA transfers fund balance in excess of the Member Fee Credit and its 8.5% of revenue minimum unrestricted fund balance to Fire Capital Replacement Fund. The proposed FY21/22 transfer is \$862,443.

## Non-Personnel Detail by Account

Account	Description		Account Total
10-88-205	AUDITOR		\$8,990
	Fee for external audit of UFA financial statements		
10-88-209	BANK FEES		\$14,450
	Client analysis fees from Wells Fargo	9,450	<b>4</b> 1, 1, 100
	Online payment credit card processing fees	5,000	
10-88-219	CLOTHING PROVISIONS		\$500
	Two tops for each employee (10 * \$50)		Ψ
10-88-250	EDUCATION, TRAINING & CERTIFICATIONS		\$10,550
10 00 200	Kronos software conference registration (2 * \$3,000)	6,000	<b>Ψ10,000</b>
	NIGP annual forum	850	
	UGFOA 2022 conference (3 * \$150)	450	
	UGFOA 2021 conference – delay due to COVID (3 * \$150)	450	
	GFOA GAAP update (3 * \$100)	300	
	Other education to maintain licenses & educate staff	2,500	
10-88-293	INTERGOVERNMENTAL		\$4,200
10 00 110	Fee for external audit of UFA Health & Welfare Trust		¥ 1/200
10-88-350	PROFESSIONAL FEES – AMBULANCE BILLING		\$400,000
	Fees paid for ambulance billing & collection services		•
10-88-351	PROFESSIONAL FEES – OTHER		\$42,625
	Fees for third-party administration of COBRA, flex		, , , , ,
	spending (FSA), Health reimbursement (HRA)	33,000	
	Advertisement of public hearings to meet State		
	budget requirements	550	
	Application fee for GFOA budget award	575	
	GASB 75 UFA OPEB full actuarial valuation	8,500	
10-88-355	MEDICAID ASSESSMENT		\$400,000
	Fees paid to State of Utah to self-fund Medicaid program (results in higher Medicaid collections funded by Federal match)		
10-88-370	PRINTING CHARGES		\$4,050
	Printing of FY21/22 approved budget books (90 * \$45)		
10-88-385	RENT OF BUILDINGS		\$147,000
	Rent paid to Salt Lake County for ECC		
10-88-410	SMALL EQUIPMENT NONCAPITAL		\$4,000
	Miscellaneous office equipment	2,000	
	Office furniture for new part-time employee	2,000	
10-88-415	MEMBERSHIPS & SUBSCRIPTIONS		\$2,500
	Professional accounting organization memberships (UACPA, AGA, GFOA, UGFOA, NIGP)		, , , , , ,

	GL	ACTUAL FY17-18	ACTUAL FY18-19	ACTUAL FY19-20	BEGINNING FY20-21	FINAL FY20-21	PROPOSED FY21-22	TENTATIVE FY21-22	ADOPTED FY21-22	% INCREASE BEGINNING FY21 to FY22
	GL	Finance 88	Finance 88	Finance 88	Finance 88	Finance 88	Finance 88	Finance 88	Finance 88	BUDGET
REVENUE		Tillance 00	rindiice oo	Tilldilee oo	Tillance oo	Tillance oo	Tindrice oo	rindice oo	Tillance oo	DUDULI
AMBULANCE FEES	1032	607,271	682,248	720,885	761,125	795,125	800,000	800,000	800,000	5.1%
CONTRIBUTIONS FROM UFSA	1034160	69,773	69,697	69,697	82,628	82,628	112,516	112,516	112,516	36.2%
MISC FEES	1034166	56	111	87	0	0	0	0	0	0.0%
INTEREST INCOME	1039105	189,139	320,416	256,371	250,000	250.000	60,000	60,000	60,000	-76.0%
MISC REVENUE	1037103	66,058	82,710	50,930	0	0	4,000	4,000	4,000	100.0%
			***************************************							
USAR REIMBURSEMENTS	1039450	0	0	0	0	7,603	0	0	0	0.0%
RENTAL INCOME (USAR SUBLEASE)	1039300	94,896	94,896	94,896	94,896	94,896	94,896	94,896	94,896	0.0%
TOTAL REVENUE		1,027,192	1,250,078	1,192,866	1,188,649	1,230,252	1,071,412	1,071,412	1,071,412	-9.9%
PERSONNEL PERSONNEL										
SALARIES	100	663,552	707,408	788,252	818,283	818,283	843,685	851,354	851,354	4.0%
OVERTIME	120	22,268	10,342	8,866	15,000	20,994	15,000	15,000	15,000	0.0%
OTHER EMPLOYEE BENEFITS	130	280,731	8,432	9,149	10,023	10,023	4,111	4,150	4,150	-58.6%
MEDICAL/DENTAL/LIFE INSURANCE	132	0	104,753	108,032	111,645	111,645	114,601	114,601	114,601	2.6%
RETIREMENT CONTRIBUTIONS	133	0	130,675	146,499	153,791	154,928	153,658	155,092	155,092	0.8%
PAYROLL TAX	134	0	50,063	55,897	62,966	63,425	64,909	65,496	65,496	4.0%
WORKERS COMP	135	436	1,023	1,248	1,728	1,741	1,782	1,798	1,798	4.0%
VEBA CONTRIBUTION	136	0	0	0	0	0	21,866	13,968	13,968	100.0%
TOTAL PERSONNEL EXPENDITURES	136	966,986	1,012,696	1,117,943	1,173,436	1,181,039	1,219,612	1,221,459	1,221,459	4.1%
TOTAL PERSONNEL EXPENDITURES		700,700	1,012,070	1,117,743	1,173,436	1,161,037	1,217,012	1,221,437	1,221,437	4.1/0
FINANCE NON PERSONNEL										
AUDITOR	205	8,900	8,900	8,900	8,990	8,990	8,990	8,990	8,990	0.0%
BANK FEES	209	0	15,155	16,699	18,000	18,000	14,450	14,450	14,450	-19.7%
CLOTHING PROVISIONS	219	0	810	407	450	450	500	500	500	11.1%
COMPUTER SOFTWARE NONCAPITAL	235	0	0	0	3,260	3,260	0	0	0	-100.0%
EDUCATION & TRAINING & CERT	250	6,174	2,050	4,189	9,750	9,750	10,550	10,550	10,550	8.2%
INTERGOVERNMENTAL	293	4,000	4,000	4,000	4,200	4,200	4,200	4,200	4,200	0.0%
PRINTING CHARGES	370	0	2,500	3,488	4,050	4,050	4,050	4,050	4,050	0.0%
SMALL EQUIP. NONCAP	410	4,942	5,758	5,722	2,000	2,000	4,000	4,000	4,000	100.0%
MEMBERSHIPS & SUBSCRIPTIONS	415	1,082	1,621	1,778	1,800	1,800	2,500	2,500	2,500	38.9%
TOTAL FINANCE OPERATIONS	710	25,098	40,794	45,183	52,500	52,500	49,240	49,240	49,240	-6.2%
		·								
UFA OPERATIONS										
NONCAP EQUIPMENT - FINANCED	227	134,221	14,380	2,503	0	0	0	0	0	0.0%
LIABILITY INSURANCE	290	391,955	437,871	480,709	0	0	0	0	0	0.0%
LIABILITY CLAIMS	290	25,096	5,000	6,794	0	0	0	0	0	0.0%
PROFESSIONAL FEES-AMB BILLING	350	314,966	348,048	395,611	361,125	389,325	400,000	400,000	400,000	10.8%
PROFESSIONAL FEES-OTHER	350	50,128	40,758	28,328	34,125	34,125	42,625	42,625	42,625	24.9%
MEDICAID ASSESSMENT (AMB)	355	292,304	334,200	325,274	400,000	405,800	400,000	400,000	400,000	0.0%
RENT OF BUILDINGS	385	146,670	146,670	146,670	147,000	147,000	147,000	147,000	147,000	0.0%
SANDY CONTRACT	390	861,047	0	0	0	0	0	0	0	0.0%
REIMBURSEMENTS TO UFA	800	0	0	0	0	0	0	0	0	0.0%
UFA OPERATIONS TOTAL		2,216,387	1,326,927	1,385,889	942,250	976,250	989,625	989,625	989,625	5.0%
CADITAL OUTLAY	100									
CAPITAL OUTLAY	017	45.007	07.070	1 / / /						0.00
CAPITAL OUTLAY	217	45,927	27,970	-1,644	0	0	0	0	0	0.0%
CAPITAL OUTLAY TOTAL		45,927	27,970	-1,644	0	0	0	0	0	0.0%
DEBT SERVICE										
CAPITAL LEASE PAYMENTS	221	2,450,502	3,312,497	3,189,208	3,259,526	3,259,526	0	0	0	-100.0%
INTEREST EXPENSE	277	340,186	286,384	355,798	280,825	280,825	64,196	64,196	64,196	-77.1%
WAREHOUSE LOAN	437	105,579	109,881	114,357	119,016	119,016	123,865	123,865	123,865	4.1%
DEBT SERVICE TOTAL		2,896,267	3,708,762	3,659,364	3,659,367	3,659,367	188,061	188,061	188,061	-94.9%
TOTAL EXPENDITURES	I I I I I I I I I I I I I I I I I I I	6,150,665	6,117,148	6,206,735	5,827,553	5,869,156	2,446,538	2,448,385	2,448,385	-58.0%
NET EFFECT ON UFA GENERAL FUND	1000		444		4 40	4 40				
BUDGET NET EFFECT ON UFA GENERAL FUND		-5,123,473	-4,867,071	-5,013,869	-4,638,904	-4,638,904	-1,375,126	-1,376,973	-1,376,973	-70.3%
BUDGET (EXCLUDING NET EFFECT OF TRANSFERS)							-4,849,692	-4,851,539	-4,851,539	4.6%

## **EMERGENCY SERVICES**



## Stephen H. Higgs, Assistant Chief

Assistant Chief Higgs began his fire service career in 1977 with the Salt Lake City Fire Department serving as a Firefighter/Paramedic, Lieutenant, Captain, Battalion Chief and Deputy Chief over fire operations. In April 2000 after 23 years with Salt Lake City, Steve accepted the position of Fire Chief with Midvale City Fire Department. In July of 2011, Midvale Fire merged with the Unified Fire Authority. Assistant Chief Higgs oversaw the Fire Prevention, Fire

Training, and Medical divisions. In March 2017, Chief Higgs was chosen to oversee Emergency Operations.

Steve holds degrees in building construction and fire science. He has completed Executive Fire Officer Course work at the National Fire Academy and is a graduate of the Senior Executives in State and Local Government, Harvard University, John F. Kennedy School of Government.

Steve and his wife Melissa were both born and raised in Salt Lake City. They have three adult children and 12 grandchildren. They enjoy traveling and spending time with their family.

### **EMERGENCY OPERATIONS DIVISIONS:**

- Emergency Operations
- Special Operations
- Fire Training
- Emergency Medical Services (EMS)
- Urban Search & Rescue (USAR)
- Camp Williams (Enterprise Fund)
- Wildland (Enterprise Fund)

## Statement of Purpose and Services Provided

Emergency Operations provides emergency response services to over 430,000 residents who live in the communities of Alta, Brighton, Copperton, Cottonwood Heights, Eagle Mountain, Emigration Canyon, Herriman, Holladay, Kearns, Magna, Midvale, Millcreek, Riverton, unincorporated Salt Lake County, Taylorsville, and White City. The operations response area covers over 550 square miles. Firefighters, divided into three operational battalions, respond from 24 fire stations, and staff 24 heavy fire apparatus and 14 ambulances.

Our fire service members provide the full range of emergency response services which include fire suppression and rescue, basic (Emergency Medical Technicians/EMT) and advanced life support (Paramedics), ambulance transport, technical and specialized rescue services, hazardous materials response, water rescue and wildland fire response. Operations members responded on 31,226 incidents in 2020, representing a ten percent increase over 2019.

## Division Manager Budget Message

2020 has been both a challenging and fruitful year; with challenges comes growth and opportunities. Some steps that were taken early in the year to manage the impacts of the COVID-19 pandemic, and subsequently the earthquake that hit Magna on March 17, 2020 were initiating a COVID Incident Management Team and Continuity of Operations Plan.

In June 2020, three additional 24-hour ambulances were converted to full-time staffing. The remaining three ambulances will be converted June 2021, when the 2021 Firefighter hires complete their recruit training. This marks a major strategic planning milestone to convert eight 24-hour ambulances to full-time staffing that began June 2019, thereby reducing our reliance on part-time staffing. Each ambulance will be staffed with a full-time Firefighter Paramedic and EMT.

With the reduction of part-time members, our past management challenges have lessened. The turnover and rate of hiring have declined due to the additional compensation for the Paramedic rank. With the conversion of the remaining three 24-hour ambulances to full-time, we anticipate maintaining a roster of approximately 70 to 80 part-time members that will staff the Peak Load Ambulances, greatly reduced from our previous roster of over 130. This budget reflects a decrease in overall part-time salaries and overtime of \$170,489.

The part-time savings discussed above includes the cost of staffing Peak Load Ambulance (PLA) 204, seven days per week (\$25,000). Peak-Load Ambulance 204 was placed in service six days each week in 2018 to help provide ambulance coverage in the Holladay and Millcreek response areas. Over the past two years, we have seen an increase in response and transport demand.

This budget also reflects an adjustment to the staffing hours for the Part-time Peak Load Ambulance (PLA) located at Station 117. The PLA at Station 117 is currently staffed 12 hours each day (9:00 – 21:00). With recent changes to closest forces - automatic vehicle location dispatching we are seeing a need to staff PLA-217 for a full 24 hours each day. The additional cost of staffing this PLA for 24 hours is estimated at \$190,000. Staffing this PLA for 24 hours will allow us to meet the increased demand and lessen the impact on neighboring agencies.

This budget reflects a proposed increase of \$240,876, to convert the Peak Load Ambulance in Eagle Mountain to a 24-hour ambulance staffed with a full-time Firefighter EMT and Paramedic. The part-time

savings discussed above will offset the cost of hiring six additional Firefighters to staff the ambulance in this fiscal year. In the future, UFA should recognize \$191,000 savings on peak load staffing from the reduction in part-time staffing costs. This conversion would not take place until June 2022 due to hiring and training the Firefighters. The addition of an ambulance staffed 24/7 with a Firefighter EMT and Paramedic (PM) will allow for a transport to occur at any time without affecting coverage for the next call or transport from Station 251 or 252. The ambulance will also improve the ability to assemble an effective firefighting force when required by adding two more Firefighters on-duty each day in Eagle Mountain.

COVID-19 presented challenges with staffing during 2020. Prior to the pandemic, we had been adjusting the minimum staffing overtime and felt like we were landing in a good space. However, with the impacts of COVID, including the changes made in March to assemble an Incident Management Team (IMT) and addressing COVID leave for our members, we have seen a dramatic increase in leave. Some of the leave costs were offset by member CARES funding in 2020. Without the impact of COVID-19, we will be in a good space with minimum staffing overtime.

The strategy of over-hiring has been successful in smoothing the impact from retirement vacancies that occur after hiring takes place in February. This past year we experienced seventeen vacancies, fourteen of these since July 2020. The over-hire helps to offset the vacancy impact, especially during the summer months. We anticipate over-hiring up to eleven positions as we move into 2021, as we have received notice from three members of their intention to retire in spring 2021.

Emergency Operations (Ops) has been an active participant in the new hiring process and is gearing up to train 36 new Firefighters in 2021. The hiring fills existing vacant positions including nine new Firefighter positions authorized by the Board in the FY20/21 Budget for transitioning part-time to full-time on the remaining three ambulances as discussed above. This will require Fire Training to operate concurrent recruit school deliveries for the third year in a row.

The FY21/22 budget includes the transfer of two Firefighters from Ops to Information Outreach from June through September. During this time there are numerous community events that require support from Information Outreach, these Firefighter Specialists will help to support and facilitate these events. It is anticipated that the practice of over hiring to smooth for retirement vacancies will help cover these positions.

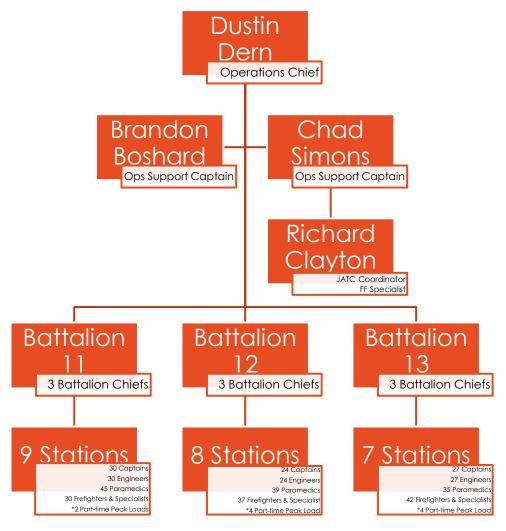
This budget also reflects an increase in Program & Project overtime of \$32,000 to fund Professional Development Training for Ops Battalion Chiefs and Captains. This will allow the officers to attend specific leadership development training and workshops.

UFA's dispatch costs increased for FY21/22 by approximately \$86,000 due primarily to a 11% rate increase assessed by Valley Emergency Communications Center (VECC).

### For Future Budget Consideration

We are constantly monitoring our utilization of overtime to maintain minimum staffing in Ops. The strategy of utilizing overtime is often less expensive than hiring additional FTE's to cover vacancies when they occur. This strategy has a balance point. In order to not overutilize current overtime funding, we are examining the potential of hiring additional firefighters in future years. This strategy will drive us closer to the staffing multiplier and reduce the impact on overtime moving forward.

## Organizational Structure



## Staffing (FTEs)



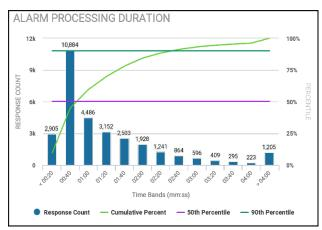
## Performance Measures

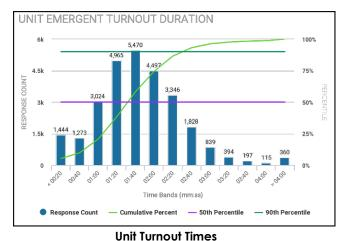
The tables below show the Call Processing Times, the time it takes the 911 center to answer and process the emergency call, the fire crew turnout times, the time it takes once the crew is notified to rolling out the door of the station, and the total response time from 911 call to arrival on scene. These are global times and include emergent and non-emergent responses to urban, as well as rural areas, such as the canyons and undeveloped or sparsely developed areas.

The Engine or Truck Company Captain makes the determination to respond with lights and siren or without, based on information provided at the time of dispatch.

We measure our response time continuum to the 50<sup>th</sup> and 90<sup>th</sup> percentile as shown in the tables below. These tables indicate performance system wide.

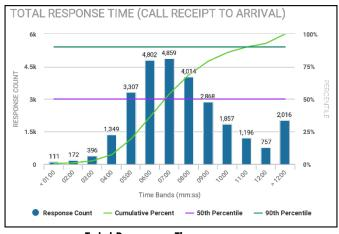
Tables on the following pages show total response time by community for first due emergent calls as well as the total number of responses compared to total emergent responses and the corresponding percentage. Total emergent numbers include all emergency calls both arrived and cancelled, all charts are based on January 1, 2020 – December 31, 2020 data.



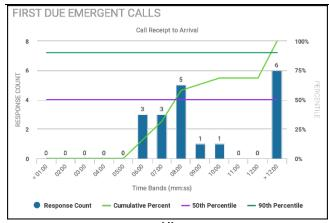


## **Alarm Processing Times** 50<sup>th</sup> Percentile – 00:45 90<sup>th</sup> Percentile – 02:31

50<sup>th</sup> Percentile – 01:31 90<sup>th</sup> Percentile – 02:28

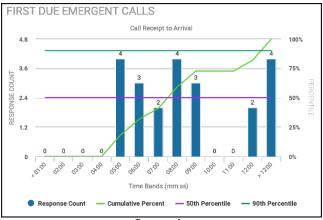


**Total Response Time** 50<sup>th</sup> Percentile – 06:45 90<sup>th</sup> Percentile – 10:59



#### Alta

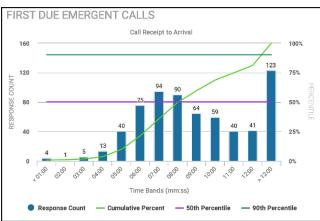
50th Percentile - 07:44 90th Percentile - 22:13 Total Incidents 105 Total Emergent 23 Emergent Percent 21.9%



#### Copperton

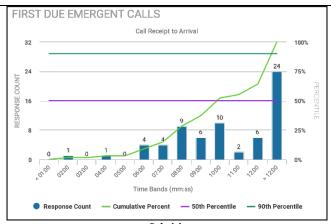
50th Percentile - 07:43 90th Percentile - 12:57

Total Incidents 54 Total Emergent 22 Emergent Percent 40.7%



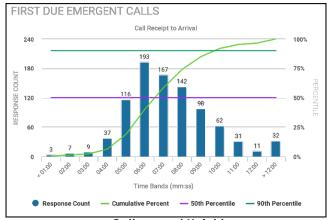
#### Eagle Mountain

50th Percentile - 08:01 90th Percentile - 15:52 Total Incidents 1,278 Total Emergent 731 Emergent Percent 57.2%



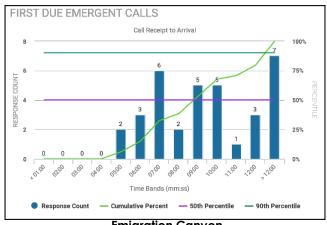
### **Brighton**

50th Percentile - 09:48 90th Percentile - 21:20 Total Incidents 225 Total Emergent 77 Emergent Percent 34.2%



#### **Cottonwood Heights**

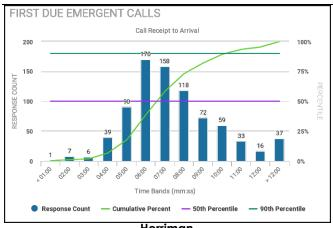
50th Percentile - 06:30 90th Percentile - 09:40 Total Incidents 2,095 Total Emergent 965 Emergent Percent 46.1%

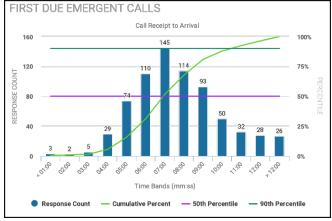


#### **Emigration Canyon**

50th Percentile - 08:56 90th Percentile - 15:44

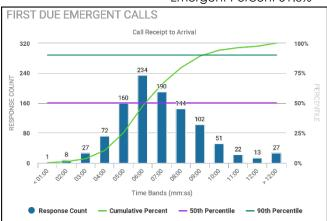
Total Incidents 90 Total Emergent 38 Emergent Percent 42.2%





#### Herriman

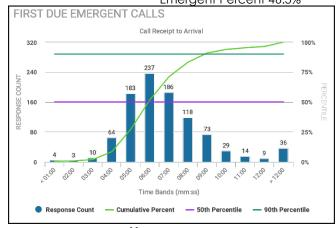
50th Percentile - 06:56 90th Percentile - 10:26 Total Incidents 1,476 Total Emergent 757 Emergent Percent 51.3%



#### Holladay

50th Percentile - 06:32 90th Percentile - 10:09

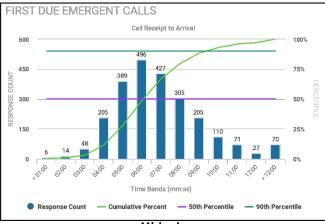
Total Incidents 1,843 Total Emergent 853 Emergent Percent 46.3%



#### **Kearns**

50th Percentile - 06:06 90th Percentile - 09:04

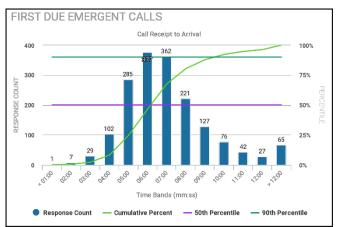
Total Incidents 2,253 Total Emergent 1,090 Emergent Percent 48.4%



#### Magna

50th Percentile - 05:54 90th Percentile - 08:50

Total Incidents 1,998 Total Emergent 997 Emergent Percent 49.9%

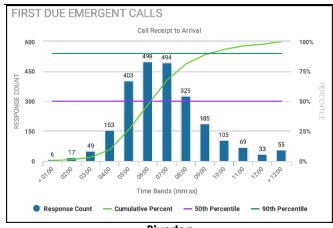


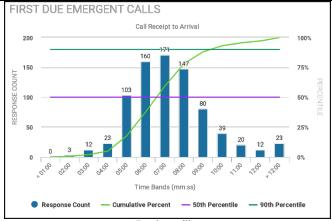
#### Midvale

50th Percentile - 06:08 90th Percentile - 09:16 Total Incidents 3,674 Total Emergent 1,805 Emergent Percent 49.1%

### Millcreek

50th Percentile - 06:04 90th Percentile - 09:18 Total Incidents 5,156 Total Emergent 2,506 Emergent Percent 48.6%



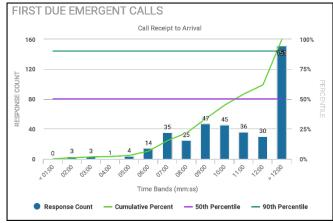


#### Riverton

50<sup>th</sup> Percentile – 06:34 90<sup>th</sup> Percentile – 09:24 Total Incidents 1,857 Total Emergent 842 Emergent Percent 45.3%

### Taylorsville

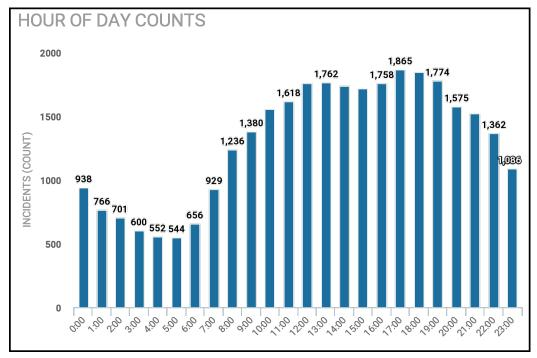
50<sup>th</sup> Percentile – 06:07 90<sup>th</sup> Percentile – 09:12 Total Incidents 4,966 Total Emergent 2,494 Emergent Percent 50.2%

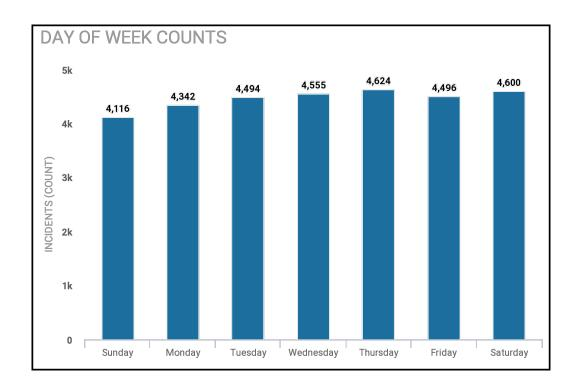


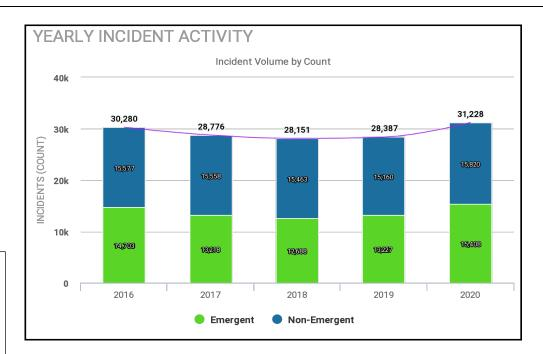
#### **Unincorporated Salt Lake County**

50<sup>th</sup> Percentile – 10:34 90<sup>th</sup> Percentile – 17:49 Total Incidents 962 Total Emergent 455 Emergent Percent 47.3%

These charts show responses by time-of-day and day-of-week. This is valuable information for planning the staffing of peak load ambulances to meet high demand times for service delivery (January 2, 2020 – December 31, 2020).





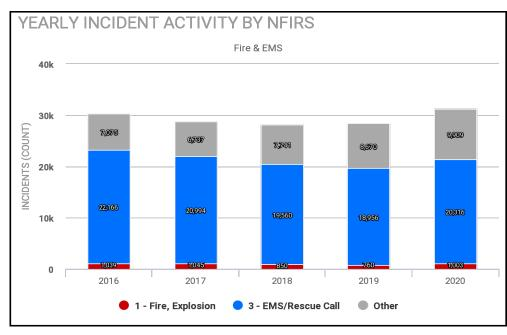


### **Total Incidents**

5 Year Total **146,822** 

Highest Annual Volume Year **2020** 

Incident Count for Year 2020 **31,228** 



**Fire, Explosion** – responses that required immediate intervention including extinguishment **EMS/Rescue** – all responses medical in nature

**Other** – represents responses to the following types of incidents: (Note: These descriptions are not comprehensive and are intended to give a general description of the types of incidents)

- Overpressure/explosion
- Overheated mechanical equipment
- Biologic hazard
- Electrical hazard, lines down
- Bomb threats

- Hazardous materials chemical release
- Hazardous condition CO alarm
- Public and private service assistance
- Smoke investigation unauthorized burning
- Weather related severe storm

### FY20/21 Accomplishments

- Maintained minimum daily staffing of 121 on-duty while dealing with COVID impacts (108 fulltime Firefighters on-duty supplemented by thirteen part-time)
- Improved retention and stability of managing the part-time program (Outcome 6-A 1-O)
- Implemented a new Versaterm CAD with drop-boarder Automatic Vehicle Location response
- Supported two Urban Search & Rescue deployments (Louisiana & Oregon)
- Supported three EMAC deployments (California & Oregon)
- Improved ISO rating from Class 3 to Class 2
- Completed first year review of Fitness Standard
- Standard of Cover (SOC) Work Group has completed the first working draft of the document
- Continued development of Operational Guidelines/Procedures (Outcome 1-T)
- Developed and delivered Captain Boot Camp with 56 participants
- Participated in the Captain promotional process
- Participated in the new hire planning and process

### FY21/22 Action Items

- Continue developing the Standard of Cover and data analytics process (Goal 1)
- Determine the right staffing and configuration of resources to effectively solve the problems identified in the SOC. This will be an ongoing process (Initiative 2)
- Improve data collection to support trend analysis for stated strategic outcomes through the Interra project, CAD modifications and in support of the Standard of Cover process (Initiative 2)
- Continue development of Standard Operational Guidelines and Minimum Operational Performance Standards (Initiative 2)
- Begin work on reviewing and establishing regional fire and medical protocols for the Salt Lake Valley agencies to perform critical assignments in a consistent and effective manner (Initiative 2)

## **Budget Detail**

#### Revenue

#### Ambulance Service Fees \$7,978,046

As detailed in section 6 of the budget, UFA receives payments for ambulance transports performed by our staff. The portion of these fees related to Emergency Operations covers staffing and dispatch costs.

#### SHSP Grant Revenue \$40,000

UFA was awarded State Homeland Security Program grants to reimburse for its purchase of rescue task force (RTF) equipment. This reflects an estimate of grant funds remaining from the previous budget cycle.

#### Salt Lake County Canyon Protection Fees \$3,037,591

UFA receives payments, semi-annually from Salt Lake County for emergency response to Emigration, Big Cottonwood, and Little Cottonwood Canyons. These fees are preserved through June 2021.

#### Jordan Applied Technology Center \$96,502

Jordan Applied Technology Center (JATC) is funding a portion of one Firefighter Specialist for JATC program instruction. The Firefighter Specialist assigned to the JATC coordinates and provides instruction for EMT and Firefighter certification courses. This position will be a direct report to the principal of the JATC for the duration of the school year. In the off-school time period, the position will work in Operations under the direction of the Operations Support Captain over staffing.

#### Military Installation Development Authority (MIDA) Contract \$50,000

UFA has a contract to provide emergency response services, pre-incident planning and coordination, and significant event response services to the Utah Data Center of the National Security Administration.

#### Urban Search & Rescue Training Backfill \$40,000

Ops staff who are members of Urban Search & Rescue (UT-TF1) participate in training activities to maintain skill sets and certifications. UT-TF1 pays for the backfill costs incurred during these training opportunities.

#### Personnel

#### Transfer of Assistant Chief to Administration \$231,267

In order to be consistent with accounting for all Assistant Chiefs, the Emergency Services Assistant Chief's salary and benefits have been transferred from Emergency Operations to Administration.

#### Transfer of Firefighter Specialists to Training Division \$235,882

Ops will transition six Firefighter Specialists to Fire Training as adjunct instructors to assist with delivering concurrent training for new recruit Firefighters. Operations will retain the full FTE's year-round with Training picking up the overtime during the recruit training. The length of assignment will be approximately sixteen weeks each year from mid-January to the end of May.

#### Transfer of Firefighter Specialist to Special Enforcement \$59,828

Ops will transfer a Firefighter Specialist to Special Enforcement to assist with conducting new hire background investigations and staffing during other high demand periods for its division. In FY20/21, this position transferred out of Ops for three months to assist with background investigations. Due to the success of that transfer, it is proposed to increase the timeframe from three to six months for the training Investigator to transfer in to Special Enforcement, also providing assistance during peak workloads.

#### Transfer of Two Firefighter Specialists into Information Outreach \$56,141

Two Firefighters will be transferred from Operations to Information Outreach for four months from June through September. During this time there are numerous community events that require support from Information Outreach, these Firefighter Specialists will help to support and facilitate these events.

#### Transfer of Wildland Specialists into Wildland Division \$123,128

Ops will transfer three Wildland Specialist position to cover seasonal wildland duties in the Wildland Division such as Engine Boss, Fuels Crew Supervisor and Assistant Fire Management Officer during the wildfire season. When this transfer occurs, the vacant seat will be filled with a Firefighter (non-specialist). At the end of the wildland season, these Firefighter Specialists will return to their assigned positions on Engine 103, where they serve with the Wildland Duty Officer (WLDO) and will be involved in wildland training to UFA members during the off season. The impact to Ops will be one-half of the anticipated cost, as Wildland covers one-half of the cost when the Specialist is working in that division.

#### Elimination of Roving Battalion Chief (BC) Position

With a recent Battalion Chief retirement, we have been able to realize the final position adjustments from eliminating the District Chief positions and moving to the single Operations Chief. This will eliminate the need for a roving BC, the savings realized will be shifted to overtime to account for the additional overtime hours that were previously covered by the roving BC.

#### Overtime \$3,068,582

Description	Budget	Description	Budget
Project & program	\$250,000	Fair Labor Standards Act (FLSA)	\$381,000
Minimum staffing	\$2,287,582	Vacation buyback	\$150,000

Program and Project Overtime reflects an overall increase of \$50,000 which includes a request of \$32,000 to fund Professional Development Training for Ops Battalion Chiefs and Captains. The training will consist of leadership at the company officer level, task management while on incident, human factors related to incident response, and specific communication and operational equipment training.

Adjustments have been made to transfer \$54,000 SWAT training costs from Ops to Special Enforcement. Holdover and late call costs as well as reimbursable costs related to EMAC, Urban Search & Rescue, and Wildland that have traditionally impacted the Project & Program line item are being moved to the Minimum Staffing line item to manage those costs and reimbursements more accurately.

Items remaining in Program & Project Overtime include annual medical evaluations, liaison duties, and all other non-staffing overtime. These adjustments to this fund will improve our ability to manage and track Project and Program Overtime expenses more accurately.

#### **Adjustments in Part-Time Staffing**

With the conversion of the 24-hour ambulances to full-time Firefighter positions and changes to part-time staffing, we are realizing an overall decrease in part-time funding of \$195,489. This budget includes a \$25,000 increase in part-time salaries to staff PLA 204 seven days each week and \$195,000 increase the 12-hour peak load ambulance #217 to a 24-hour peak load ambulance staffed with part-time EMS staff (additional cost \$195,000).

	FY20/21	FY21/22	Increase/ (Decrease)
Part-time EMS wages for planned staffing	\$1,319,201	\$913,712	\$(405,489)
Request 24-hour peak load ambulance #217 (up from 12-hour)	-	190,000	190,000
Request for one additional day of staffing peak load			
ambulance #204 (from six to seven days per week)	-	25,000	25,000
Part-time EMS staffing wages	\$1,319,201	\$1,128,712	\$(190,489)
Overtime savings from converting part-time to full-time	\$45,000	\$35,000	\$(10,000)
Request 24-hour peak load ambulance #217 (up from 12-hour)	-	5,000	5,000
Part-time EMS staffing overtime	\$45,000	\$40,000	\$(5,000)

## Capital Outlay

None

## Non-Personnel Detail by Account

Account	Description		Account Total
10-89-235	Computer Software Noncapital		\$300
	ONXMAPS mapping software utilized on interface fires	200	
	Dropbox accounts fees for BC's and Divisions	100	
10-89-250	Education & Training & CERT		\$21,000
	Leadership & professional development courses, specialized training - Kronos & TeleStaff system training	6,000	
	Captain & BC Boot Camp – outside professional support Company Officer development	15,000	
10-89-260	Food Provisions		\$3,000
	Food for emergency incidents without Logistics support Support of internal training deliveries (Boot Camps) OPS leadership meetings & trainings		
10-89-266	Grant Expenditures		\$40,000
	RTF equipment/supplies allowable under SHSP grant		
10-89-410	Small Equipment Noncapital		\$5,000
	Miscellaneous equipment & supplies for stations not covered by Logistics (incidentals)		
10-89-415	Subscriptions & Memberships		\$4,000
	Gym memberships for selected stations (#102, 103, 112 & 125) that have inadequate fitness equipment and space		
10-89-426	Mileage Reimbursements		\$2,000
	Mileage reimbursement for members required to travel between multiple stations		
10-89-435	VECC/Valley Dispatch Services		\$916,000
	Dispatch fees for VECC	903,330	
	Dispatch fees for Utah Valley (Eagle Mountain)	12,670	

			EMERGEN	CY OPERAL	IONS		· · · · · · · · · · · · · · · · · · ·	Ţ		·
	GL	ACTUAL FY17-18	ACTUAL FY18-19	ACTUAL FY19-20	BEGINNING FY20-21	FINAL FY20-21	PROPOSED FY21-22	TENTATIVE FY21-22	ADOPTED FY21-22	% INCREASE BEGINNING FY21 to FY22
		Ops 89	Ops 89	Ops 89	Ops 89	Ops 89	Ops 89	Ops 89	Ops 89	BUDGET
<u>REVENUE</u>			***************************************					***************************************		***************************************
AMBULANCE FEES	1032	6,349,897	6,646,347	7,487,700	6,749,375	7,683,488	7,945,500	7,978,046	7,978,046	18.2%
GRANTS	1033200	27,925	0	60,103	40,000	53,919	40,000	40,000	40,000	0.0%
SLCO CANYON PROTECTION FEES	1034150	3,175,714	3,175,713	3,175,714	2,996,273	2,996,273	3,037,591	3,037,591	3,037,591	1.4%
FEDERAL ASSISTANCE	1034220	0	0	305,634	0	1,207,404	0	0	0	0.0%
MISC INTERGOVERNMENTAL	1034200	864,771	291,587	314,005	102,000	1,367,765	96,502	96,502	96,502	-5.4%
MIDA	1034201	50,000	50,000	50,000	50,000	50,000	50,000	50,000	50,000	0.0%
WILDLAND REIMBURSEMENTS	1035200	0	0	7,401	0	82,855	0	0	0	0.0%
USAR REIMBURSEMENTS	1039450	63,986	79,967	32,545	46,000	61,006	40,000	40,000	40,000	-13.0%
COST RECOVERY	1039520	12,838	0	0	0	0	0	0	0	0.0%
DONATIONS	1039350	1,000	0	0	0	0	0	0	0	0.0%
TOTAL REVENUE		10,546,131	10,243,614	11,433,102	9,983,648	13,502,710	11,209,593	11,242,139	11,242,139	12.6%
PERSONNEL EXPENDITURES	-		***************************************	***************************************		***************************************		***************************************		***************************************
SALARIES	100	25,019,135	25,284,689	27,394,077	29,149,615	30,023,964	30,027,937	30,027,937	30,027,937	3.0%
SALARIES - PART-TIME EMS	105	1,146,750	1,233,251	1,221,640	1,319,201	1,319,201	1,128,712	1,128,712	1,128,712	-14.4%
OVERTIME	120	2,518,304	0	0	0	0	0	0	0	0.0%
OVERTIME - PROJECT & PROGRAM	120	0	300,109	441,059	200,000	235,607	250,000	250,000	250,000	25.0%
OVERTIME - MINIMUM STAFFING	120	0	3,259,682	2,586,801	2,320,000	3,242,213	2,287,582	2,287,582	2,287,582	-1.4%
OVERTIME - FLSA	120	0	344,857	362,600	347,000	347,000	381,000	381,000	381,000	9.8%
OVERTIME - VACATION BUYBACK	120	0	0	145,847	0	200,000	150,000	150,000	150,000	100.0%
OVERTIME - PART-TIME EMS	125	54,480	87,485	81,048	45,000	45,000	40,000	40,000	40,000	-11.1%
OTHER BENEFITS	130	10,672,764	119,834	232,140	300,000	300,000	175,000	175,000	175,000	-41.7%
MEDICAL/DENTAL/LIFE INSURANCE	132	0	4,599,316	4,627,725	5,372,667	5,361,311	5,165,650	5,165,650	5,165,650	-41.7%
RETIREMENT CONTRIBUTIONS	133	0	5,814,956	6,265,323	6,624,168	6,705,807	6,681,683	6,681,683	6,681,683	0.9%
PAYROLL TAX	134	0	500,283	521,785	571,309	583,356	577,929	577,929	577,929	1.2%
WORKERS COMP	135	717.706	665,881	648,264	738,383	746,747	780,836	780.836	780,836	5.7%
VEBA CONTRIBUTION	136	0	0 000,001	040,264	730,303	0	418,862	418,862	418,862	100.0%
UNIFORM ALLOWANCE	140	317,310	300,200	314,015	332,605	332,023	340,421	340,421	340,421	2.3%
UNEMPLOYMENT INSURANCE	145 160	5,267 148,323	88 145,301	380	5,000 0	5,000 0	5,000 0	5,000	5,000 0	0.0%
VAC/SICK PAYOUTS				95,728				0		
SALARY - NON-USAR DEPLOYMENT	180	82,427	43,756	32,484	0	133,855	0	0	0	0.0%
OVERTIME - NON-USAR DEPLOYMENT	182	376,375	159,525	104,118	0	622,722	0	0	0	0.0%
BENEFITS - NON-USAR DEPLOYMENT TOTAL PERSONNEL EXPENDITURES	183	3,561 <b>41,062,402</b>	7,423 <b>42,866,636</b>	6,865 <b>45,081,899</b>	0 <b>47,324,948</b>	78,195 <b>50,282,001</b>	48,410,612	48,410,612	48,410,612	0.0% <b>2.3%</b>
IOIAL PERSONNEL EXPENDITURES		41,062,402	42,000,030	45,061,677	47,324,746	50,262,001	40,410,012	40,410,612	40,410,012	2.3%
NON PERSONNEL EXPENDITURES										
BOOKS & PUBLICATIONS	215	81	1,223	0	0	0	0	0	0	0.0%
CLOTHING PROVISIONS	219	334	0	0	0	0	0	0	0	0.0%
COMPUTER SOFTWARE NONCAPITAL	235	261	0	415	600	600	300	300	300	-50.0%
EDUCATION & TRAINING & CERT	250	11,049	5,255	9,007	12,000	12,000	21,000	21,000	21,000	75.0%
FOOD PROVISIONS	260	6,754	7,528	7,194	2,000	2,000	3,000	3,000	3,000	50.0%
GRANT EXPENDITURES	266	28,784	37,142	0	40,000	53,919	40,000	40,000	40,000	0.0%
INTERGOVERNMENTAL	293	7,623	0	0	0	0	0	0	0	0.0%
MAINT. OF MACHINERY & EQUIP	305	1,268	-41	0	0	0	0	0	0	0.0%
NON-USAR DEPLOYMENT COSTS	342	28,032	12,624	8,313	0	22,766	0	0	0	0.0%
PROFESSIONAL FEES	350	27,552	9,480	4,000	8,000	8,000	0	0	0	-100.0%
PRINTING CHARGES	370	0	1,098	0	0	0	0	0	0	0.0%
SMALL EQUIP. NONCAP	410	71,393	91,348	3,445	10,000	10,000	5,000	5,000	5,000	-50.0%
MEMBERSHIPS & SUBSCRIPTIONS	415	3,887	2,658	3,132	4,000	4,000	4,000	4,000	4,000	0.0%
MILEAGE REIMBURSEMENTS	426	1,083	837	965	2,000	2,000	2,000	2,000	2,000	0.0%
VECC/VALLEY DISPATCH SERVICES	435	0	0	740,004	830,000	830,000	916,000	916,000	916,000	10.4%
TOTAL NON PERSONNEL EXPENDITURES		188,102	169,152	776,474	908,600	945,285	991,300	991,300	991,300	9.1%
TOTAL EXPENDITURES		41,250,504	43,035,788	45,858,373	48,233,548	51,227,286	49,401,912	49,401,912	49,401,912	2.4%
NET EFFECT ON UFA GENERAL FUND BUDGET		-30,704,373	-32,792,174	-34,425,271	-38,249,900	-37,724,576	-38,192,319	-38,159,773	-38,159,773	-0.2%
NET EFFECT ON UFA GENERAL FUND BUDGET (EXCLUDING NET EFFECT OF TRANSFERS)							-38,558,246	-38,525,700	-38,525,700	0.7%
	Tr	ansfer from On	erations to Adm	inistration for A	cristant Chief E	morgonov Onc	-225,527			
										ļ
Transf	er from Ope	erations to Spec	ial Enforcemer	t for Investigate	or (3 additional r for SWAT Param	months, 6 total)	-30,077	***************************************		

## Statement of Purpose and Services Provided

UFA Special Operations is comprised of the Hazardous Materials (HM) Program, Heavy Rescue (HR) Program and personnel that perform water rescue, ice rescue and backcountry/avalanche rescue. These programs are strategically spread throughout UFA response areas and operate as crews in UFA fire stations. In addition to providing medical and fire response, these crews respond with advanced skills and abilities to manage highly technical incidents. The personnel that contribute to these programs have committed thousands of hours to become subject matter experts in their respective disciplines.

UFA Hazmat stations #109, 124 and 126 operate with specialized equipment to detect, monitor and mitigate dangers involved in hazardous materials incidents. Hazmat personnel respond with specialized PPE and apparatus and are highly trained and equipped to mitigate leaks, spills, and provide response support to/with other responding UFA crews on fires or technical rescue incidents.

UFA Heavy Rescue stations #117 and 121 provide technical rescue capability to include rope rescue, confined space rescue, heavy machinery/vehicle extrication, trench rescue, structure collapse rescue and perform Rapid Intervention Team (RIT) functions on working fires and other complex incidents. The majority of UFA Heavy Rescue program personnel are subject matter experts, instructors in advanced rescue disciplines, water rescue specialists and leaders within Utah Task Force 1.

Specialized rescue teams perform water rescue from both static and dynamic water sources year-round. Station 123 performs surface water and ice rescue work using specialized PPE and boats. Stations 116, 117, and 121 are all trained and equipped to perform swift water rescue. Our heavy rescue programs also partner with other search and rescue agencies to perform rescues in the backcountry.

Many of the personnel that are assigned to these programs are also members of Utah Task Force 1. As the Sponsoring Agency for UT-TF1, UFA realizes benefits to within these programs as much of the training and certification comes by way of the task force.

### Division Manager Budget Message

In support of the UFA Special Operations Division programs, the Special Operations budget captures the costs to purchase and maintain technical equipment and personal protective garments as well as provide the necessary training to sustain the programs and assigned personnel. All other aspects having operational significance with regard to Special Operations are captured within the Emergency Operations budget.

These programs are all unique and yet are complements and supplements to one another. In recognizing this, the Special Operations budget takes into consideration how these programs can reduce redundancies.

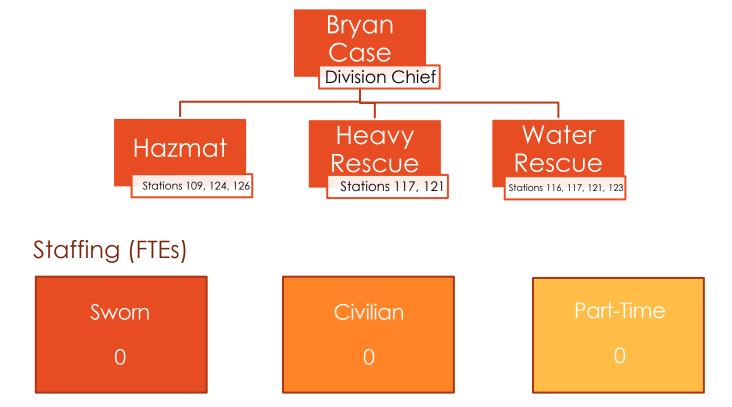
There is a continued effort to focus on updating the technology and specialized equipment within each of the programs. Much of this gear and PPE requires routine care and maintenance, and in some cases, replacement due to updates to industry standards and/or evolving technologies. Remaining response-ready is greatly dependent on our ability to keep pace with these changes. We will continue to gauge our performance and abilities by supporting our personnel to attend and benefit from industry leading trainings, networking with others in the industry and by training with other response agency partners, locally and abroad.

Within UFA Special Operations, we have many subject matter experts with a high degree of training and education that comes through thousands of hours of personal and professional development. The ongoing plan remains to leverage this base through the respective committees, to continue best practices, and further develop the Special Operations programs that we are proud to call our own.

New initiatives for the FY21/22 budget include adding to the existing capability with key purchases such as portable training props for the Hazmat program and equipment/supplies to enhance heavy rescue response capability to include new confined space communications equipment and replacement airbags. This year will also see efforts to hold a dedicated rescue school to develop personnel to fill vacancies in the UFA Heavy Rescue program (\$19,832 increase over FY20/21). Efforts continue this year to leverage State and Federally subsidized trainings for our Hazmat program that will ultimately tie into the Utah SHSP/Region 2 grant focus areas for a broader effect and improved response; this progressive plan will span three years.

Special Ops proposes to account for personnel costs related to training overtime in its division budget for FY21/22. Training cadre expenses associated with providing internal heavy rescue and water rescue training are expected to be \$29,832 and are detailed in the Personnel section.

## Organizational Structure



None (personnel are accounted for in Emergency Operations)

### Performance Measures

- Maintain effective leadership and oversight of the special operations functions of UFA
- Review and update method of records maintenance to capture certifications and training records of/for the personnel assigned to UFA special operations programs
- Maintain a standardized annual training schedule for UFA special operations programs
- Engage UFA Special Operations programs/teams/crews with other partnering agencies
- Complete processes to promote personnel to the position of Technician within both the Heavy Rescue (HR) and Hazmat (HM) programs to maintain prescribed UFA staffing levels.
- Develop and maintain a replacement schedule for Special Operations critical equipment
- Find unique and effective ways to host valuable outside/external training events for special operations to ensure that our personnel are keeping with industry standards
- Bridging the capabilities and resources between UFA Special Operations stations/crews with that
  of Utah Task Force 1 to the mutual benefit of all programs
- Establish and maintain a capital replacement plan for Special Operations programs
- Sustain hazmat awareness and operations training throughout UFA by leveraging Special Operations programs to assist Fire Training in delivery of required training

## FY20/21 Accomplishments

- Assigned two new HM Paramedics to the Hazmat Program
- Completed purchase of new Hydrafusion kits for Heavy Rescue program stations
- Re-configure of HM Committee with new appointments and delegated responsibilities
- Adoption of updated job descriptions for HM and HR Technicians
- Updated HR Library in Learning Management System (LMS)
- Furthered process to train additional water rescue instructors to UFA/UT-TF1 programs
- Completion of all annual water rescue certification/refresher courses (ICE, Swiftwater)
- Successful internal UFA Hazmat School trained 2 new Hazmat Technicians
- Completion of a UFA co-hosted a joint Hazmat Technician school with SLCFD
- Successful internal UFA HR Technician test process and resultant promotional register

### FY21/22 Action Items

- Develop an organic means of training UFA personnel in heavy rescue disciplines to create a pipeline of promotable personnel into the UFA Heavy Rescue program (Goal 1)
- Engage in evolution-based training among special operations stations/crews to ensure cohesion and operational effectiveness and efficiency (Goal 1)
- Sustain hazmat awareness and operations training throughout UFA by leveraging Special
   Operations programs to assist Fire Training in delivery of required training (Goal 1)
- Instruction/certification of personnel through an organic UFA Hazmat Technician school (Goal 4)
- Enhance recruitment among new UFA firefighters to build interest in special operations programs by presenting at recruit school, paramedic school, and through the UFA website (Goal 1)
- Create opportunities to engage UFA engine and truck companies in special operations trainings (Initiative 2)
- Look for opportunities to engage special operations crews in training and education with community partners (Goal 2)
- Complete and maintain comprehensive special operations libraries for each program with immediate access through UFA IT systems. This will support both existing program members and those that want to become members. (Goal 1)
- Provide more opportunities to instruct technical disciplines (Goal 4)
- Conduct annual refresher of UFA wellness and resiliency education/training to support personal and professional health (Initiative 4)
- Complete a GIS/mapping of the Jordan River Corridor within UFA response districts (Initiative 2)
- Review/update task books for Special Operations programs (Goal 1)
- Complete review/update/development of all pertinent UFA HR/HM/Water response policies and operational protocols (Goal 1)

## Budget Detail Revenue

None

#### Personnel

#### Overtime - Cadre \$29,832

UFA Rescue Technician School is a five-week technical rescue course to train UFA firefighters that wish to become members of the UFA Heavy Rescue Program. Attendees are highly trained in rope rescue, trench rescue, confined-space rescue, extrication and structure collapse response. Graduates of this school are eligible to compete in a promotional process to become Heavy Rescue Technicians. This school will be offered biennially beginning in FY21/22 and will be instructed by current UFA Heavy Rescue Technicians to the NFPA 1006 Technician level. The school will be held at UFA facilities and will be assisted by on-duty Heavy Rescue Companies. Overtime cost (including prep, instruction, and testing hours) is estimated to be \$20,397 (based on 200 hours to instruct four disciplines at Step 10 Specialist II wage).

Water Rescue will also be using cadre to instruct annual water/flood rescue refresher and ice rescue refresher courses with estimated overtime costs of \$6,740 and \$2,695, respectively.

## Capital Outlay

#### Training Prop - Leak Prop \$6,500

We propose purchasing a training prop for the UFA Hazmat Program. This prop allows UFA Hazardous Materials personnel to train on common and uncommon leaks that we might encounter in a residential, commercial or industrial setting. This portable prop can be moved and shared among various stations to allow hazmat crews to train on low- and high-pressure leaks from varied pipe materials, size and fitting types. It features valves, flanges and other plumbing elements that would typically be exercised to block, bleed or otherwise control a leak. The prop can also be manipulated to change configurations to create new and unique training challenges.

#### Four-Gas Monitors \$10,800

Four gas monitors are being purchased to replace older units with new technology that has a better service plan for the unit consumable filters which are rather expensive for the monitors that we are using now. The monitors are to be housed (one each) at our hazmat stations 109, 124, and 126. Their purpose is common and know to us as the units will still be used to measure levels of oxygen, flammable gases, carbon monoxide and hydrogen sulfide.

### Non-Personnel Detail by Account

Account	Description		Account Total
10-90-219	CLOTHING PROVISIONS		\$13,600
	Heavy Rescue: Safety clothing and PPE (jump suits, rope gloves, helmets, cold-weather gear)	6,000	
	Hazmat: Safety clothing and PPE (Tyvek suits, cold gloves)	6,500	
	Water Rescue: Safety clothing (Ice suit)	1,100	
10-90-250	EDUCATIONAL TRAINING CERTIFICATIONS		\$2,800
	Heavy Rescue:		
	Excavator/machine rental for trench tech course	1,500	
	Scrap vehicles for extrication course (use & transport)	500	
	Water: certification packets for water rescue/ice rescue/ advanced water rescue	800	
10-90-305	MAINTENANCE OF MACHINERY & EQUIPMENT		\$4,250
	Hazmat: calibration gases (including exotics)	2,500	
	Heavy Rescue: Amkus Ultimate, Stanley power unit, Paratech, small engines, power tool batteries/service	1,500	
	Water: rescue suit repair, other general for water cache	250	
10-90-350	PROFESSIONAL FEES		\$6,000
	Water:		
	Avalanche Forecast Center training for canyon station crews (annual refresher training)	1,000	
	Agency Instructor Trainer to develop additional UFA Water Rescue Instructors. Rescue 3 Int'l will be the certifying body	4,500	
	Heavy Rescue: "Rigging Lab Academy" annual subscription	500	

Account	Description		Account Total
10-90-410	SMALL EQUIPMENT NONCAP		\$45,400
	Heavy Rescue:		
	Miscellaneous tools/hardware equipment, headlamps, saw blades, etc.	2,000	
	Rope	7,000	
	Extrication	3,000	
	Lift/Move	2,500	
	Confined Space	300	
	Trench/Lumber	1,500	
	Respiratory	1,000	
	PROJECT: Rescue school texts and supplies	3,000	
	Hazmat:		
	Miscellaneous tools/hardware equip	1,000	
	Refrigerant leak detectors	1,000	
	PROJECT: Powered air purifying respirator (PAPR) units to replace expired units (14)	19,600	
	Water:		
	Equipment includes miscellaneous rescue hardware and equipment repair items, avalanche probes/beacons/shovels, rescue paddleboards (2)	3,500	

			SP	ECIAL OPE	rations		·	Ţ	·	
	GL	ACTUAL FY17-18 Spec Ops 90	ACTUAL FY18-19 Spec Ops 90	ACTUAL FY19-20 Spec Ops 90	BEGINNING FY20-21 Spec Ops 90	FINAL FY20-21 Spec Ops 90	PROPOSED FY21-22 Spec Ops 90	TENTATIVE FY21-22 Spec Ops 90	ADOPTED FY21-22 Spec Ops 90	% INCREASE BEGINNING FY21 to FY22 BUDGET
<u>REVENUE</u>										
TOTAL REVENUE		0	0	0	0	0	0	0	0	0.0%
PERSONNEL EXPENDITURES			***************************************	***************************************	***************************************	······································	***************************************	***************************************		·····
CADRE OVERTIME	125	0	0	3176	9620	9620	28,782	28,782	28,782	199.2%
PAYROLL TAX	134	0	0	45	139	139	417	417	417	198.9%
WORKERS COMP	135	0	0	0	241	241	633	633	633	162.7%
TOTAL PERSONNEL EXPENDITURES		0	0	3,221	10,000	10,000	29,832	29,832	29,832	198.3%
NON PERSONNEL EXPENDITURES										
CLOTHING PROVISIONS	219	0	0	4,579	10,100	10,100	13,600	13,600	13,600	34.7%
EDUCATION & TRAINING & CERT	250	0	0	252	3,800	3,800	2,800	2,800	2,800	-26.3%
MAINT. OF MACHINERY & EQUIP	305	0	0	5,193	7,250	7,250	4,250	4,250	4,250	-41.4%
PROFESSIONAL FEES	350	0	0	0	6,000	6,000	6,000	6,000	6,000	0.0%
SMALL EQUIP. NONCAP	410	0	0	86,947	65,200	65,200	45,400	45,400	45,400	-30.4%
TOTAL NON PERSONNEL EXPENDITURES		0	0	96,972	92,350	92,350	72,050	72,050	72,050	-22.0%
CAPITAL OUTLAY										
CAPITAL OUTLAY-MACH. & EQUIP.	216	0	0	0	0	0	17,300	17,300	17,300	100.0%
TOTAL CAPITAL OUTLAY		0	0	0	0	0	17,300	17,300	17,300	100.0%
TOTAL EXPENDITURES		0	0	100,192	102,350	102,350	119,182	119,182	119,182	16.4%
NET EFFECT ON UFA GENERAL FUND BUDGET		0	0	-100,192	-102,350	-102,350	-119,182	-119,182	-119,182	16.4%
NET EFFECT ON UFA GENERAL FUND BUDGET (EXCLUDING NET EFFECT OF TRANSFERS)							-119,182	-119,182	-119,182	16.4%

## Statement of Purpose and Services Provided

It is the purpose and service of the Unified Fire Authority Fire Training division to match the best practices in the industry. Increase our member's knowledge, skills, and abilities to meet or exceed Unified Fire Authority Standards within the framework of ISO, NFPA, OSHA, and State requirements. We strive to increase our performance in saving life and property and ensuring the safety of our members through purposeful and meaningful training.

## Division Manager Budget Message

Thank you for the opportunity to prepare the proposed budget for the UFA Fire Training division. In preparation, we have kept UFA's professional development in mind along with our department's mission, vision, and values, strategic plan, and professional development plan.

Once again, we anticipate another busy and productive year in Fire Training. As a division our direct contact training delivered to our department was 2,424 hours. We also supported 38,796 indirect fire related training hours captured through LMS. As we look forward in FY21/22, I anticipate maintaining or exceeding those hours. We plan to accomplish this by maintaining the cadre program and continuing an organized and efficient training calendar. By doing so we will be able to plan ahead, utilize more of our member's talents (increasing knowledge, skills, and abilities within our department), and sustain an efficient and effective approach to the budget.

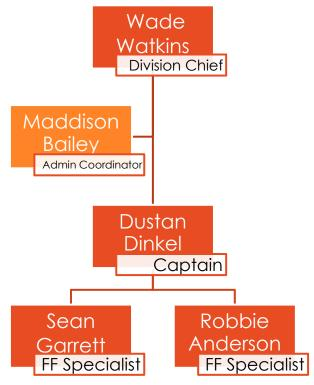
A few major agenda items we will accomplish this year include: a sixteen-week recruit camp with the assistance of six firefighter specialists from Emergency Operations (Ops), instruct an Apparatus Driving Operator (ADO)-Pumper course, heavy involvement in the hiring process, continued advancement of the Firefighter Apprentice Program, continued promotion of a mentorship program for new firefighters, providing monthly training topics and packaged lesson plans for Ops, four cadre-assisted training events to Ops, one live fire event and multiple individual crew trainings involving live fire, promotional processes, put the mobile forcible entry prop into operation, and continuing to improve the Magna training site. We also plan on continuing construction of phase two in our burn building, finishing the new burn cube, and initiating the planning process for capital improvements.

In an effort to recognize the full cost of UFA's recruit camp in Fire Training's budget, six Firefighters are transferred from Emergency Operations as adjunct instructors to assist with delivering concurrent recruit training for (30) new Firefighter recruits. The length of assignment will be approximately eighteen weeks each year from February to the end of May with an estimated cost of \$235,882. Our budget also includes an increase to cadre overtime of \$30,000 to deliver rescue task force (RTF) training in addition to requests for specialized classes and recruit academy.

Each member of the Fire Training division brings an extraordinary sense of passion, pride, and ownership to our division, UFA, and the fire service. This drive supports the learning and capability of our front-line firefighters as they serve the community with the skills they have learned and practiced through training.

Fire Training reallocated \$6,000 to Logistics as their division is the ordering point for turnout replacement. Each year Fire Training anticipates replacing two sets due to continual exposure to high heat and wear on the training ground. This streamlines the budget and ordering process.

## Organizational Structure

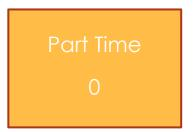


<sup>\*</sup> Training utilizes personnel from Emergency Operations for eighteen weeks to help with recruit camp each year. All costs (salary, overtime, and benefits) are covered by the Training division budget for the time they are assigned to the position. Their absence from Operations does require overtime shifts to cover their shifts. These positions are not represented on the organizational chart above or staffing below.

## Staffing (FTEs)







### Performance Measures

- Deliver a sixteen-week Firefighter Recruit Academy that prepares our newly hired fire personnel to successfully function in the Firefighter position effectively and safely
- Deliver an Engineer School to our personnel, preparing them to successfully function in the Engineer position
- Deliver four separate hands-on training scenarios for each UFA employee in Operations focusing on improving knowledge, skills, and abilities
- Work in conjunction with Operations to deliver two multi-company live fire drills
- Develop and support Rescue Task Force video-based training
- Increase Tractor Drawn Aerial task book completions
- Continue to support the Firefighter Apprenticeship program including a mentorship program for UFA's newest employees
- Increase our Cadre teaching program, delivering high quality trainings to Operations, while increasing the depth of our employees by empowering them to teach
- Host division team building days at the training tower, building upon relationships, and providing a better understanding of what Fire Training does and other divisions do
- Continue to be greatly involved in all aspects of the Firefighter hiring process
- Create and provide monthly training lessons for Operations personnel
- Work with the Operations Working group to update and improve UFA's standard operating procedures and policies
- Deliver UFRA Officer 1, Instructor 1, Company Officer Inspector courses, and Apparatus Driver Aerial course to our personnel
- Maintain direct contact training hours to around 3,300 hours in FY21/22
- Lead the Valley Training Fire Alliance (VTA) to support improvements related to valley wide guidelines.

	2017	2018	2019	2020
UFA Recruit camp graduates	0	9	25	31
Engineer school graduates	34	15	16	0
HazMat tech trainees	0	5	9	2
New State certifications	74	75	11 <i>7</i>	152
Direct Training Hours	2,200	2,974	3,349	2,424
Indirect Training Hours	17,222	19,467	38,796	39,000

### FY20/21 Accomplishments

- Planned and successfully completed a concurrent sixteen-week recruit camp graduating 33 new Firefighters, working seven days a week for nine of the sixteen weeks
- Supported 38,796 hours of fire-related training for Operations personnel through LMS
- Successfully maintained the new Firefighter Apprenticeship program supporting a career path for our new Firefighters within UFA's professional development plan
- Direct training contact hours by Fire Training staff totaling 2,424 hours
- Delivered a search and rescue class to all Emergency Operations personnel
- Continued to build relationships with local agencies to deliver joint Active Shooter Hostile Event trainings to all UFA and police Operations personnel, resulting in multiple training deliveries (including Unified Police Department, Cottonwood Heights PD, Riverton Police Department, Herriman Police Department, Salt Lake Community College, and Utah Highway Patrol)
- Standardized the Fire Training yearly calendar
- Had involvement in every phase of the Firefighter hiring process
- Delivered UFRA courses, Officer I, Instructor I, ADO, and Company Officer Inspector courses
- Supported the Valley Training Alliance Rescue Task Force (RTF) committee in conjunction with all law enforcement agencies in the valley
- Completed a forcible entry mobile prop and developed a cadre to support delivery
- Successfully focused Fire Training efforts on our own department, meanwhile continuing good relationship and training opportunities for surrounding agencies
- Continued cleanup of training grounds and structures, making it a more professional atmosphere
- Assisted Logistics with annual hose testing

Below is a comprehensive list of Fire Training's direct training hours by specific areas of focus:

COURSE	2020 HOURS	COURSE	2020 HOURS
Recruit Academy	1,160	LMS Training	120
Acquire Structures	0	Peer Fitness Test	51
Engineer School/Training	56	UPD/SWAT/FBI Training	134
Search and Rescue	50	EMT/PM School	0
Hose Testing	202	Promotion Testing UFA	60
Fire School 101	0	Training for Fire Related Business	58
High School Fire Training	18	Military Training	10
Live Fire Evolutions	75	Kennecott Trainings	81
Live Fire Tuesdays	4	Training for Other Departments	37
Command and Control Training	0	Total Crew Training	120
Tracker Drawn Aerial	26	UFRA Certifications & Testing	28
Flashover	10	USAR Trainings	
Return to Work Agility Test	28	Confidence Maze	
Active Shooter/RTF	80	Wildland	16
TOTAL	CONTAC	T HOURS: 2,424	

## FY21/22 Action Items

Fire Training strives to remain in line with UFA's strategic plan, professional development plan and goals: providing best practices, pride of service, and investing in our human capital.

- Actively lead the Valley Training Alliance through training and operational standards (Goal 2)
- Prepare the Fire Training campus for future improvements (Initiative 2)
- Develop a five, ten, and 50-year capital plan for the Fire Training grounds and continue planning with Facilities to build a new warehouse and training facility in Magna (Initiative 2)
- Prepare 30 plus recruits to serve UFA's fifteen communities (Goal 3)
- Work with the Operations Policy Work Group on revisiting and updating UFA's standard operational guidelines and policies throughout the year (Goal 1)
- Deliver four training events for Operations personnel, capturing at least 85% of personnel with the remainder to be taught at the station from the Captain and crew members. This will be delivered via training staff in conjunction with cadre members. This will range from multi-company drills, company training, to one-on-one training (Goal 4)
- Maintain the apprenticeship program, working in the mentorship program with the new Firefighters throughout the year (Goal 4)

## Budget Detail Revenue

None

#### Personnel

#### Transfer of Firefighter Specialists from Emergency Operations \$235,882

Emergency Operations will transfer six Firefighters to Fire Training as adjunct instructors to assist with delivering concurrent recruit training for 30 new Firefighter recruits. The length of assignment will be approximately eighteen weeks each year from mid-January to the end of May.

#### Fire Training Staff Overtime \$72,000

Program	Cost	Comments
Engineer School	\$8,000	Engineer School is 200 hours over 20 days. Staff time assumes one hour before for preparation and one hour after for facility management and office duties.
Recruit Academy	\$35,600	Academy averages 1,160 hours over sixteen weeks. Student time is 50 hours per week. Staff time assumes an hour before for preparation and one hour after for facility management and office duties. An average of twelve hours per week per staff member for sixteen weeks. Cost is dependent on camp size and cadre personnel.
Standard facilitation requests	\$28,400	This is historically the required baseline of Fire Training division OT to operate and fulfill the average workload requests. This includes any extended training outside of a 40-hour work week.

#### Cadre Overtime \$83,440

Cadre overtime will support or deliver all required training hours, certifications, and documentation for 400 sworn Operations members. This meets or exceeds requirements set forth by ISO, NFPA, OSHA, and state requirements. To achieve this, we are supporting a Cadre program. This allows our subject matter experts to fill the role of instructors. This ensures we have the right, highly skilled, and regarded personnel teaching the right material. Training opportunities range from recruit academies, engineer school, engine ops, live fire, flashover, fire behavior, search, rapid intervention training (RIT), tiller training, forcible entry,

truck ops, active shooter hostile event (RTF), command and control, acquired structures, thermal imaging, and other related subjects. It is estimated we will utilize these instructors for 2,225 hours.

Program	Cost	Comments
Recruit Academy	\$44,200	Six cadre members support the training and education of recruits throughout a sixteen-week recruit academy. This requires extra support to ensure the effectiveness of the recruit camp.
Live Fire Support	\$10,000	Two cadre members augment the fire training staff at each live fire training. This ensures the safety of participants and staff while working in an Immediate Danger to Life and Health (IDLH).
RTF Training Support	\$10,000	Rescue Task Force (RTF) training support. Each year three training days per platoon are dedicated to this training/refresher. The RTF mission is supported by all Salt Lake Valley response agencies.
Support Classes	\$10,000	Certification classes, ADO-Pumper, engineer school, engine ops, flashover, fire behavior, search, RIT, tiller training, forcible entry, truck ops
Lateral Hire Orientation	\$9,240	PROJECT: Cadre members daily to assist four-week training necessary for lateral hires to maintain the quality of training prior to station assignment

## Capital Outlay

None

## Non-Personnel Detail by Account

Account	Description		Account Total
10-93-215	BOOKS & PUBLICATIONS		\$10,000
	Books and manuals for Engineer school	3,000	
	Apprenticeship Literature	500	
	Books and manuals for Recruit Academy	6,000	
	Leadership library	500	
10-93-219	CLOTHING PROVISIONS		\$8,000
	Replacement of fire gear (hoods, gloves, goggles, etc.)	1,000	
	Work clothes/gloves	1,000	
	Structure fire helmets for FT staff and FT cadre	3,000	
	PT clothes for recruits	3,000	
10-93-235	COMPUTER SOFTWARE		\$500
	iCloud storage subscription, simulation software		
10-93-242	CONTRACT HAULING		\$1,000
	Occasional hauling of shipping containers, equipment		
10-93-250	EDUCATIONAL TRAINING CERTIFICATIONS		\$9,300
	State fire certifications for personnel	6,000	
	Conference registration fees for FDIC & Fire World (4)	3,000	
	Conference registration for Utah Fire School (20)	300	

Account	Description		Account Total
10-93-260	FOOD PROVISIONS		\$2,000
	Food and beverages for long training events, rehab, recruit camps and engineer schools		• •
10-93-335	MEDICAL SUPPLIES		\$500
	Basic medical supplies for on-site care		
10-93-340	MISCELLANEOUS RENTAL		\$13,300
	Telehandler rental	10,000	
	Equipment rental for grounds maintenance	1,000	
	Restroom rental	2,300	
10-93-345	OFFICE SUPPLIES		\$2,000
	Recruit camp/ Engineer school binders and fillers		, ,
10-93-350	PROFESSIONAL FEES		\$1,200
	Alarm monitoring		1,
10-93-365	POSTAGE		\$500
	Mail certifications to personnel, packages		Ψ, σ,
10-93-370	PRINTING CHARGES		\$1,000
	Printing of School Course Books, Command worksheets		4.7000
10-93-410	SMALL EQUIPMENT NON-CAPITAL		\$22,000
	Smoke machine	1,500	
	Chain saws, rotary saws	4,000	
	Video surveillance equipment upkeep and upgrade	1,500	
	Various equipment needed for drill grounds	8,500	
	General hand tools	5,000	
	Ladders	1,500	
10-93-415	MEMBERSHIPS & SUBSCRIPTIONS		\$3,000
	Annual memberships to professional organizations or		
	renewals of subscriptions/access to reference materials,		
	including Cloud data storage and other applications	500	
	Sim U Share CTC software	2,500	
10-93-424	TRAINING SUPPLIES/CONSUMABLES		\$22,000
	Extrication vehicles, smoke fluid	4,000	
	Repairs & maintenance to Burn Buildings and burn cube	6,000	
	Consumables – fuel for fires, barrels, excelsior	9,000	
	Lumber for roof supports, cut boxes, decking, doll house	2 000	
	and fire behavior props	3,000	<b>.</b>
10-93-450	VISUAL & AUDIO AIDS  TV for training offices, audio visual for training purposes		\$1,500

				FIRE TRAI	NING				·	
	GL	ACTUAL FY17-18 Train 93	ACTUAL FY18-19 Train 93	ACTUAL FY19-20 Train 93	BEGINNING FY20-21 Train 93	FINAL FY20-21 Train 93	PROPOSED FY21-22 Train 93	TENTATIVE FY21-22 Train 93	ADOPTED FY21-22 Train 93	% INCREASE BEGINNING FY21 to FY22 BUDGET
REVENUE TOTAL REVENUE		0	0	0	0	0	0	0	0	0.0%
IOIAL REVENUE		U	U	U	U	U	U	U	U	0.0%
PERSONNEL		***************************************		***************************************		***************************************		***************************************		***************************************
SALARIES	100	376,785	377,655	389.585	537,697	585,501	575,361	575,781	575,781	7.1%
OVERTIME	120	76,615	77,892	88,821	72,000	72,000	72,000	72,000	72,000	0.0%
CADRE OVERTIME	125	46,233	40,019	70,839	44,200	44,200	74,200	74,200	83,440	88.8%
OTHER BENEFITS	130	144,458	5,396	4,582	5,928	5,928	234	236	236	-96.0%
MEDICAL/DENTAL/LIFE INSURANCE	132	0	53,743	69,960	105,319	116,675	104,447	104,447	104,447	-0.8%
RETIREMENT CONTRIBUTIONS	133	0	87,529	92,525	126,286	137,735	135,027	135,111	135,111	7.0%
PAYROLL TAX	134	0	9,531	10,584	12,262	12,955	13,306	13,339	13,339	8.8%
WORKERS COMP	135	7,305	8,158	11,277	15,233	16,284	15,530	15,531	15,531	2.0%
VEBA CONTRIBUTION	136	0	0	0	0	0	6,188	5,724	5,724	100.0%
UNIFORM ALLOWANCE	140	3,750	3,530	3,670	5,345	5,927	5,105	5,105	5,105	-4.5%
TOTAL PERSONNEL		655,146	663,453	741,844	924,270	997,205	1,001,398	1,001,474	1,010,714	9.4%
NON PERSONNEL						***************************************				
BOOKS & PUBLICATIONS	215	5,222	9,553	6,241	10,000	10,000	10,000	10,000	10,000	0.0%
CLOTHING PROVISIONS	219	8,563	10,650	11,951	14,000	14,000	8,000	8,000	8,000	-42.9%
COMPUTER SOFTWARE NONCAPITAL	235	0	0	0	500	500	500	500	500	0.0%
CONTRACT HAULING	242	0	5,000	0	1,000	1,000	1,000	1,000	1,000	0.0%
EDUCATION & TRAINING & CERT	250	2,694	2,730	3,685	9,300	9,300	9,300	9,300	9,300	0.0%
FOOD PROVISIONS	260	2,791	2,230	3,085	2,000	2,000	2,000	2,000	2,000	0.0%
MAINT. OF MACHINERY & EQUIP	305	174	376	154	0	0	0	0	0	0.0%
MAINT.OF BLDGS & GROUNDS	315	6,750	9,327	16,058	0	0	0	0	0	0.0%
MEDICAL SUPPLIES	335	0	124	122	500	500	500	500	500	0.0%
MISCELLANEOUS RENTAL	340	11,603	11,687	12,419	13,300	13,300	13,300	13,300	13,300	0.0%
OFFICE SUPPLIES	345	1,348	1,811	1,273	2,000	2,000	2,000	2,000	2,000	0.0%
PROFESSIONAL FEES	350	1,197	1,127	1,217	1,200	1,200	1,200	1,200	1,200	0.0%
POSTAGE	365	32	100	21	500	500	500	500	500	0.0%
PRINTING CHARGES	370	0	0	160	1,000	1,000	1,000	1,000	1,000	0.0%
SMALL EQUIP. NONCAP	410	31,289	27,359	23,065	22,000	22,000	22,000	22,000	22,000	0.0%
MEMBERSHIPS & SUBSCRIPTIONS	415	785	142	294	500	500	3,000	3,000	3,000	500.0%
TRAINING SUPPLIES/CONSUMABLES	424	0	0	437	22,000	22,000	22,000	22,000	22,000	0.0%
VISUAL & AUDIO AIDS	450	0	393	647	1,500	1,500	1,500	1,500	1,500	0.0%
TRAINING PROPS - NONCAPITAL	503	226	3,153	7,068	0	0	0	0	0	0.0%
TOTAL NON PERSONNEL		72,672	85,762	87,898	101,300	101,300	97,800	97,800	97,800	-3.5%
CAPITAL OUTLAY						***************************************	************************			***************************************
CAPITAL OUTLAY - MACHINERY & EQUIP	216	0	0	0	0	9,000	0	0	0	0.0%
CAPITAL OUTLAY-TRAINING PROPS	502	22,455	22,280	10,940	36,500	27,500	0	0	0	-100.0%
TOTAL CAPITAL OUTLAY		22,455	22,280	10,940	36,500	36,500	0	0	0	-100.0%
TOTAL EXPENDITURES		750,274	771,495	840,683	1,062,070	1,135,005	1,099,198	1,099,274	1,108,514	4.4%
NET EFFECT ON UFA GENERAL FUND BUDGET		-750,274	-771,495	-840,683	-1,062,070	-1,135,005	-1,099,198	-1,099,274	-1,108,514	4.4%
NET EFFECT ON UFA GENERAL FUND BUDGET (EXCLUDING NET EFFECT OF TRANSFERS)							-1,105,198	-1,105,274	-1,114,514	4.9%
	1									1

## Statement of Purpose and Services Provided

The purpose of the Unified Fire Authority Emergency Medical Services (EMS) Division is to Support Emergency Operations personnel with their delivery of excellent and effective patient care to the citizens and communities we serve. The EMS Division will assist UFA personnel with obtaining and maintaining required EMS Licensure. These efforts are facilitated by delivering initial and continuing medical training and education to UFA personnel. UFA EMS Division assists personnel by assigning and tracking necessary training hours through learning management system software, Target Solutions. Specific training hours are required for EMS Professional Licensure by Utah Bureau of Emergency Medical Services and NREMT. The EMS Division assists personnel with the biannual re-licensure process. We focus our training efforts utilizing excepted National Standards, American Heart Guidelines, State and local protocols and best practice principals. EMS service delivery is continually evaluated with a Quality Assurance/Continuous Quality Improvement (QA/CQI) process with the goal of improving patient care and patient outcomes and providing personnel with opportunities to sharpen and hone their skills as EMS providers.

The EMS Division contains Biotech and Medical & Fire Records management and reconciliation responsibilities. The focus of Biotech is to support field personnel's ability to provide and document patient care delivered to the citizens Unified Fire Authority serves. Biotech accomplishes this by managing the technologies used by field Paramedics and EMT's to deliver care. This includes Zoll patient care monitors, Auto-Pulse automated CPR devices, batteries and charging systems. Biotech supports the field and Medical Division by managing the Salto software and locks that allow access to the stations and controlled substance safes. Biotech supports the Records and Compliance Office by managing the software used to collect data and create records for every medical and fire incident UFA responds to. Biotech supports the EMS Division with improving documentation and the QA/CQI process.

There continues to be value in the EMS Division and its programs as we meet the needs of the UFA's Vision, Mission and Values and enhance the overall support of effective and efficient service delivery.

#### Services Provided

Initial Education and Quality Assurance

- EMT Course for new firefighter hires needing EMS licensure
- EMT Course for civilians
- Support of Advanced EMT training (External)
- Paramedic Training (UFRA Facilitated)
- Quality Assurance & Continuous Quality Improvement (QA/CQI)
- EMS Skills verification (New Hire & existing personnel)
- American Heart Guidelines and Certifications for personnel, CPR, Pediatric Advanced Life Support (PALS) & Advanced Cardiac Life Support (ACLS)
- American Heart Association Training Center Coordination
- Training Equipment Maintenance

#### Continuing Education

- Continuing Medical Education (CME)
- Scenario based medical training
- EMS Committee Management
- Sponsored Seminars & Training
- Training partners with area hospitals and other EMS agencies
- Associate and Community Instruction
- Naloxone Education Support

#### Support & Outreach

- Support Community CPR/Push to Survive/Stop the Bleed/Naloxone Initiative
- Records Management (Data Collection)
- Ambulance Billing and Review
- Report Review/Evaluation
- Hospital Interface & Partnership
- Medication Tracking (Controlled Substances) Target Solutions Check It
- Service on Outside Agency Committees: State/District/Alliance

#### BioTech

- Software management and maintenance
  - Electronic PCR software
  - Electronic NFIRS software
  - Electronic software installed on field tablets
  - Salto system-Station and Building Access & Controlled Substance Safes
- Durable Medical Equipment management and maintenance
  - Cardiac monitors
  - o Automatic CPR Device
  - o AED's
  - o Tablet Hardware, Mobile Data Terminals
- Other equipment
  - Salto locks & Controlled Substance Safes

## Division Manager Budget Message

The FY21/22 EMS Division proposed budget will have a continued focus on two core goals. First, facilitating and supporting the delivery of excellent patient care in the areas we serve and second, support and training for those providing patient care (UFA personnel).

We will increase our efforts and focus on the area of Quality Assurance & Continuous Quality Improvement (QA/CQI) processes. This effort will help us identify what we are doing well, where we have room to improve and where we need to focus on an effort to improve patient outcomes.

EMS Division will support Emergency Operations (Ops) personnel by providing worthwhile and pertinent training utilizing best practice guidelines and protocols and strive to be consistent with the UFA's vision, mission, values and updated strategic priorities. We will partner with area hospitals, working together to provide quality outreach training with the goal of improving overall patient care continuum. We will also partner with neighboring fire/EMS agencies with a focus on improving patient care and outcomes valley wide.

We will continue to support and bolster the role of Advanced EMT (A-EMT) within UFA. This support will come with the review of EMS protocols by the UFA Medical Director, identifying areas where the A-EMT can assist and support to their Paramedic partners providing appropriate ALS patient care. UFA will support initial A-EMT training through the existing tuition reimbursement program. Ongoing training will be provided to A-EMTs during ACLS/PALS and other continued training focused on Advanced Life Support patient care skills.

#### Paramedic School

In an effort to keep up with the demand of filling Paramedic seats in Emergency Operations as well as the time it takes to complete Paramedic training and licensure, UFA EMS Division sees value in supporting personnel interested and willing to attend school. We are proposing to support eight full time UFA personnel with Paramedic training through the Utah Valley University Paramedic program. We have increased the number of personnel sent through this program from one in FY19/20 to six in FY20/21 and now eight for FY21/22. Tuition, fees, and supplies have a cost of \$8,500/student, resulting in a \$17,000 increase.

#### Medical Director

A major change in the EMS Division was the transition to a new Medical Director in early 2021. Dr Kim Rowland dedicated nearly 30 years of service to Salt Lake County and UFA as our Medical Director and was instrumental in seeing the advancement of Emergency Medical services throughout the Salt Lake Valley during his many years of service to UFA and the citizens we serve. Our New Medical Director is Dr Graham Brant-Zawadzki. His initial focus will be on improving the QA/CQI process, Continuing Medical Education (CME), and a Medical Protocol & Policy review and update. UFA entered into a three-year contract for services. This change in medical directors resulted in a \$25,000 increase to professional fees.

#### QA/CQI Consultant \$18,000 (One-Time Use of Fund Balance)

This is a proposal introduced by Dr. Brant-Zawadzki to hire a professional quality improvement consultant for FY21/22. If this proves successful, we will propose it as an ongoing budget item in FY22/23. Objective data and nationally recognized performance measures should be utilized to drive practice, protocols, spending, and the training focus for UFA EMS personnel. We would like to capture the capabilities of a Quality Assurance/Continuous Quality Improvement (QA/CQI) professional to guide UFA EMS Division and Medical Director as we establish the foundation of a robust QA program. This consultant may also offer insight to ensure better interoperability with future EMS-PCR programs and existing hospital charting systems. We currently utilize a rotating cadre of UFA personnel to assist with QA reviews and while staff involvement will remain critical, we feel strongly that an expert trained in building and managing EMS CQI systems would measurably improve the efficiency and accuracy of our QA system.

#### Zoll X-Series Monitor Warranty \$152,618 (One-Time Use of Fund Balance)

EMS Division proposes the purchase of a three-year warranty for all X-Series monitors to cover repairs and maintenance needs until the end of equipment life (\$152,618). Zoll X-Series monitors (45) were purchased at the end of 2018 and put into service as part of a capital replacement rotation. This purchase included a one-year warranty, but in order to save funds the decision was made in 2018 not to purchase an extended warranty.

In January 2021, we entered the third year in service. We currently have 45 monitors, with 38 of those on frontline apparatus. The concern is that aging monitors will start to experience an increase in needed repairs and service. A cardiac/defibrillator monitor is required equipment for an ALS vehicle. We have BioTech personal who have been certified by Zoll to perform PMs and basic maintenance. More extensive repairs for monitors require manufacture service and can be quite expensive. Zoll has an extended warranty plan that can be purchased for our fleet of X-Series monitors. We have reviewed several options and determined that the three-year option to be most beneficial to UFA. Warranties off a "Worry Free Service Plan" that includes accidental damage coverage, discounts on associated supplies and batteries and full battery replacement upon failure. It also includes replacement of ECG & SPO<sub>2</sub> cables, except for accidental damage.

The warranty contract comes with onsite service by a local Zoll Service Tech and if a unit needs to be taken out of service, replacement/loaner monitors are provided by Zoll. This would push out and postpone the proposed Capital Replacement plan for new purchase and give us an extra two years before replacing. We could decide to delay replacement until FY23/24. The year remaining on this three-year warranty could be credited toward a new purchase of monitors and applied to a new extended warranty for those monitors.

In addition to the initiatives already discussed, EMS Division will play a key role in the effort to identify a new more user-friendly patient care and documentation program. This effort will focus on the user experience, NEMSIS and State reporting requirements, billing requirements, and the ability to gather data to improve our QA process.

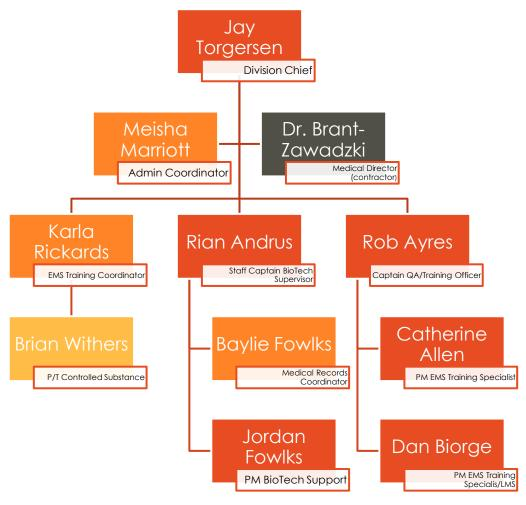
We support community CPR education and community events. This includes Push-To-Survive, Stop the Bleed, Naloxone Education. These efforts are facilitated by paying EMS Division personnel or EMS Cadre staff working overtime or extra hours to cover these classes and events. These training opportunities for UFA community partners and citizens focus on increasing the skills and abilities of participants enabling them to provide emergency care until professional responders arrive. This often makes a significant difference in a positive outcome for those involved. These efforts can be scaled up or back depending on a community's needs and or willingness to participate. EMS Division will support Ops crews and Information Outreach efforts to support community events and education.

#### For Future Budget Consideration

Some concepts that are being considered and evaluated in the next fiscal year for future year budget impacts are as follows:

- Associate Medical Directors: Broadening UFA partnership with Physicians affiliated with other healthcare organizations in the Salt Lake Valley. With UFA's size, we transport patients to every hospital in Salt Lake County and several hospitals in Utah County. Having a broader medical staff representation would facilitate more frequent interaction of EMS personnel and Physicians and provide training opportunities with a wider experience range and focus.
- Part-Time Paramedic School Scholarship/Sponsorship: We are investigating the idea of supporting
  UFA part-time personnel with Paramedic School training. We currently utilize part-time personnel
  on several peak load ambulances as well as event staffing. This would be an effort to reward
  exceptional part-time employees on a limited basis and assist them with a sponsorship to attend
  Paramedic School.

## Organizational Structure



## Staffing (FTEs)

FF Sworn
Civilian
Part-Time
1

## Performance Measures

The EMS Division's Performance Measures below outline our core missions and reflect training metrics, quality assurance efforts, training programs and community outreach initiatives.

EMS Training & Quality Improvement	FY18/19 Actual	FY19/20 Actual	FY20/21 Estimate
Utah BEMS Compliance	100%	100%	100%
NREMT Training Requirements	100%	100%	100%
AHA Compliance	100%	100%	100%
PALS/ACLS Renewals			285
BLS/CPR Renewals		547	547
NREMT Renewals		164	264
BEMS Renewals		132	258
CPR Certs by UFA		1,850	500

QA Reviews	FY18/19 Actual	FY19/20 Actual	FY20/21 Estimate
Transports Reviewed	10,850	10,453	10,000
Controlled Substance	1,400	1,787	1,800
Pediatric	920	857	1,000
Stroke	200	500	500
Chest Pain	725	1,043	1,000
Airway adjunct	555	388	500
Cardiac Arrests	490	590	600

EMT Program	FY 18/19	FY 19/20	FY 20/21	AEMT Program	FY 18/19	FY 19/20	FY 20/21
Public Students	55	44	0	Total Students	24	20	7
Recruit EMT School	0	6	8				

Narcotic Accountability Program	FY18/19 Actual	FY19/20 Actual	FY20/21 Goal
Narcotic Administration Review	100%	100%	100%
Internal Narcotic Audit	100%	100%	100%
DEA Audit		Passed	Passed

### FY20/21 Accomplishments

- Navigated the many challenges related to COVID
- Established COVID related EMS protocols, procedures & training
- Provided COVID guidelines, procedures, and protocols to protect EMS providers and ensure high quality EMS care
- Provided training opportunities given the challenges of COVID and social distancing
- Recruited and hired a new Medical Director
- Implementation of video laryngoscope for ALS airway management in the field
- Provided a two-year training outline and plan to meet NREMT licensing requirements
- Developed training and tracking system within Target Solutions for EMS licensing
- Scenario-based training provided to all personnel
- ACLS & CPR training and testing for all department personnel
- Check-It controlled substance tracking & PCR reconciliation
- Tracking of outstanding PCRs and fire reports with updates sent to personnel weekly
- A-EMT course for UFA personnel coop with PCFD
- EMT training completed for Non-licensed UFA recruits
- Successfully assisted personnel with transition to NREMT Licensure process
- Life Saving awards tracked and given out to UFA personnel and civilians
- Successfully passed all Utah State Bureau of EMS (BEMS) audits
- Successfully completed DEA audit of our controlled substance tracking program
- 426 CPR certification classes (COVID significantly reduced the number of class offerings)
- Instructed CPR, ACLS, and PALS courses to University of Utah Physician Assistant program
- Continued support of Rescue Task Force (RTF) training
- Trauma Training
- ePCR QA reviews to assist crews with improving documentation and patient care
- Quality assurance program continues to support and improve Emergency Medical Service delivery and the needs of our service providers

### FY21/22 Action Items

- Provide continued scenario based hands-on medical training opportunities to on-duty crews with increased frequency (Initiative 2)
- Increased focus and Medical Director involvement with the UFA QA/CQI process on an effort to improve patient care and provide needed support and training opportunities for our EMS providers (Goal 1)
- Comprehensive EMS Policy and Protocol Review (Goal 1)
- Continued support of public outreach programs to provide civilian CPR and EMT courses and support Push to Survive/Utah Naloxone/Stop the Bleed (Goal 2)
- Continued focus and refinement of UFA's updated electronic system for Controlled Substance inventory, tracking and accountability (Check-It). This will enable real time tracking of controlled substances and facilitate more efficient supply restocking procedures (Goal 1)
- Provide support to UFA personnel with EMS licensing process this includes training, tracking, and documentation through LMS and providing needed training to fulfill NREMT & BEMS licensing requirements (Goal 1)
- Develop EMS Skills evaluation and development process/program (Goal 4)
- Identify and implement a new electronic patient care report (ePCR) program this effort will focus
  on the user experience, NEMSIS and State reporting requirements, billing requirements, and the
  ability to gather data to improve our QA process (Goal 1)

## **Budget Detail**

#### Revenue

#### CPR/AHA Cards and Class fees \$8,100

UFA typically offers twelve citizen/community CPR classes for certification every year. Classes are capped at 15 students. The public course fee is \$50. This revenue also includes purchases of CPR cards as well (\$5-\$7 each). These classes have been postponed due to COVID. Based on CDC and State of Utah recommendations related to COVID-19, a decision will be made at the point where it is safe to hold public CPR classes. If it is determined that it is safe, we would like to commence the courses at the beginning of FY21/22.

#### **EMT School Tuition \$33,100**

UFA plans to offer a late summer/early fall EMT course, with a desired class size of 26 students. Class fee is \$1,350 per student (some discounts are offered, as shown in the Appendix 1). The class tuition is competitive with similar programs in the Salt Lake area. We will continuously evaluate the costs and benefits of the program and adjust as necessary with the goal of providing an excellent product that is market competitive and fits the overall mission of UFA. EMT School is a 144-hour course and is facilitated by full-time UFA Firefighter/EMTs who are paid overtime. Not all instruction by UFA personnel occurs at time-and-a-half, but for purposes of identifying potential costs associated with this program, an average OT rate of \$34.50 is used. UFA benefits from this EMT training program by funneling a number of graduates into our part-time EMT and Event EMT employee ranks. Although not required but encouraged, this citizen/community program provides an opportunity for new hire candidates to receive EMT training and be exposed to UFA prior to or as they are going through our hiring process.

Total program costs are shown below:	
Instructor Wages: \$34.50/hour X 514 hours	\$17,733
Books & Supplies: 26 Students X \$514	13,364
10% overhead	3,110
EMT school total cost	\$34,207

### Personnel

#### Overtime \$90,000

EMS division staff overtime includes after-hours work for training classes EMT classes, ACLS/PALS training and testing, RTF, part-time EMS training, community outreach programs, QA and complaint follow-up, as well as controlled substance delivery and audits. BioTech OT includes time for Zoll service calls, e-PCR tablets, hardware and software repairs, controlled substance safe and station Salto lock problems.

Туре	Estimated Overtime	Туре	Estimated Overtime
EMT class (public)	\$2,000	BioTech – Zoll & e-PCR service calls	\$10,000
EMT class (recruits)	2,000	BioTech - e-PCR implementation	10,000
ACLS/PALS training/testing	5,000	BioTech – safe & Salto locks	1,000
RTF	5,000	Controlled substance Check-It/audits	30,000
QA/CQI	10,000	Other	15,000

#### Overtime - Cadre \$109,360

EMS utilizes off-duty sworn personnel to assist with its program needs to supplement full-time staff. This assistance includes time for training and testing, classes and labs, Community Outreach programs, QA reviews, Controlled Substance delivery and audits, and Bio-Tech service calls & maintenance. A breakdown of the estimated costs is provided on the next page.

Туре	Estimated Overtime	Туре	Estimated Overtime
EMT class (public)	18,000	BioTech – Zoll service calls	9,000
EMT class (recruits)	12,000	CPR class (public)	3,000
ACLS/PALS training/testing	7,000	QA/CQI	20,000
RTF	10,000	Controlled substance delivery/audits	10,000
Advanced airway/cadaver lab	7,000	Other	10,000
PROJECT: Lateral hire orientation	3,360		

These new and/or expanded projects directly benefit UFA EMS personnel and are focused on improving skills and patient care delivery:

- Video Laryngoscope & Mechanical CPR device training: These devices are new to Operations
  personnel and have the ability to make a significant impact with patient care provided to critically
  ill patients.
- Quality Assurance/Continuous Quality Improvement (QA/CQI): With a new Medical Director, EMS
  would like to bolster our QA/CQI process. This will require a chart review process by staff in
  cooperation with the Medical Director. Chart reviews will be done in an effort to identify what we
  are doing well and areas needing attention and improvement. This will help focus and guide our
  training efforts with a goal to improve our patient care service and survival rates.
- RTF Training: EMS Division will partner with Fire Training Division and the RTF Committee to refocus
  and re-engage with RTF training. As a result of COVID, RTF training last year had to be scaled
  down significantly. We would like to scale this training opportunity back up for this year's session.
  EMS Division will focus on the trauma care and MCI portion of the classroom and scenario-based
  training. This will fulfill the NREMT Trauma training requirements for EMS personnel.
- Operating Room (OR) Intubations: UFA has been provided with an opportunity to focus on advanced airway training and procedures with one of our hospital partners. This is accomplished by working with an anesthesiologist in the OR and performing supervised patient intubations. This would be a great opportunity for Paramedics needing a refresher, to work alongside a physician and practice advanced airway management and techniques in a controlled and supervised setting. This could be used to support paramedics working at slower stations who don't perform these skills on a regular basis, newer less experienced medics and even those who just want to refresh themselves on this low frequency but highly crucial and beneficial skill.

#### Standby Leave/Pay funding for BioTech Staff \$8,769

In November 2018, UFA Policy Volume I, Chapter 3, Section 6205 Standby Leave/Pay was approved recognizing the importance of supporting mission critical services outside of normal business hours. In order to provide these services, employees are required to be on call from time to time as part of their regular work duties. This requirement places limitations on employees required to be on-call and will provide standby leave/pay as additional compensation. EMS Division requires two members of our BioTech section to be on call for one week in a four-week rotation split with two members from Logistics Division, Communications Section staff. While on call these BioTech staff members may be required to respond to a situation outside normal work hours as part of their on-call duties. It is expected that the on-call staff member will respond when called upon to do so. On-call BioTech staff must be available 24/7 at the on-call BioTech/Communications phone number. Two BioTech staff would accrue eight hours of standby pay for each week on call.

### Capital Outlay

None

## Non-Personnel Detail by Account

Account	Description		Account Total
10-95-215	BOOKS & PUBLICATIONS		\$40,242
	AEMT Books \$308 X 15 Students	4,620	-
	EMT Books \$350 X 44 Students (26 public & 18 recruits)	15,400	
	CPR Books \$15 x 44 students (26 public & 18 recruits)	660	
	PALS Books 2022 Renewal (2/Station + Divisions) \$50 x 58	2,900	
	PHTLS Books (2/Station & Divisions) \$50 X 58	2,900	
	Paramedic School Textbooks (incl PALS/ACLS) \$1,024 x 8	8,192	
	CPR Books (2/Stations & Divisions) \$15 x 58	870	
	CPR Books \$15 x 180 Community Students	2,700	
	Miscellaneous EMS books & publications	2,000	
10-95-219	CLOTHING PROVISIONS		\$1,622
10-75-217	EMT student shirts (1 per student) \$17 x 26	442	<b>Ϋ1,022</b>
	Staff uniform clothing (logo shirts for five civilians)	500	
	Paramedic School student clothing (8): UVU T-Shirt \$10,		
	Scrubs \$50, Polo Shirt \$25	680	
10-95-235	COMPUTER SOFTWARE - NONCAPITAL		\$3,136
	EMT Pass Testing Software (EMT Recruit Training) \$32 X 18	576	<b>4</b> -7
	EMS Protocol Mobile app	1,800	
	Adobe Creative Cloud subscription for podcast	360	
	SurveyMonkey for EMS provider and student feedback	400	
10-95-250	EDUCATION, TRAINING & CERT		\$148,582
	EMT Student fees – BEMS \$115 (26 public & 18 recruits)	5,060	
	AEMT Student fees – BEMS/NREMT \$181 X 15	2,715	
	AEMT Student fees – tuition \$1,011 X 15	15,165	
	NREMT EMT Student testing fee (recruits)\$100 X 18	1,800	
	21/22 New Hire BEMS renewal fees - \$30 X 25	750	
	21/22 New Hire NREMT renewal fees - \$25 X 25	625	
	AHA Blended Learning PALS/ACLS (25 new hires)	3,600	
	21/22 BEMS renewal fees - \$30 x 291 UFA Providers	8,730	
	21/22 NREMT renewal fees - \$25 x 299 UFA Providers	7,475	
	BEMS EMT course request fee \$100 X 2	200	
	PALS renewal cards for UFA personnel \$6 X 357	2,142	
	PHTLS renewal cards \$15 X 550	8,250	
	U of U Cadaver Lab 12 students/course \$1,930(4)	7,720	
	BEMS EMS Course Coordinator & Training Officer	7,720	
	endorsements \$50 X 10	500	
	BEMS Instructor Course & Refresher \$150 x 20	3,000	
	UVU Paramedic School tuition & fees \$8,500 x 8	68,000	
	American Heart Association (AHA) Cards: BLS, ACLS, PALS for UFA providers & community CPR courses (1,850)	9,250	
	AHA Cards: Heartsaver course \$18 x 200 cards	3,600	

Account	Description		Account Total
10-95-260	FOOD PROVISIONS		\$1,000
	Provisions provided for trainings, meetings & callbacks		
10-95-305	MAINT. OF MACHINERY & EQUIPMENT		\$164,418
	Autopulse preventative maintenance & repairs	3,000	
	Repairs & maintenance of training mannequin equipment, Fluke and Zoll X-Series testing/calibration	8,800	
	PROJECT (one-time use of fund balance): Three-year extended warranty for Zoll X-Series monitors (45)	152,618	
10-95-335	MEDICAL SUPPLIES		\$10,600
	Controlled Substances program meds and supplies	8,600	
	Medical supplies for training, courses, and CPR classes	2,000	
10-95-345	OFFICE SUPPLIES		\$1,500
	Miscellaneous office supplies		
10-95-350	PROFESSIONAL FEES		\$101,200
	UFA Medical Director	75,000	<u> </u>
	Outside instructors	5,000	
	BEMS Fleet Review Fee	3,200	
	PROJECT (one-time use of fund balance): QA/CQI consultant	18,000	
10-95-365	POSTAGE		\$250
	Postage for controlled substance orders, etc.		
10-95-370	PRINTING CHARGES		\$500
	Protocol book printing required by BEMS for EMS Vehicles		
10-95-410	SMALL EQUIPMENT. NONCAP		\$11,600
	Misc. supplies, camera supplies, batteries	2,000	
	Autopulse battery replacement \$800 X 12 (expiring)	9,600	
10-95-415	MEMBERSHIP & SUBSCRIPTIONS		\$110
	Podcast fees (SoundCloud app developer membership)		
10-95-450	VISUAL & AUDIO AIDS		\$1,000
	Presentation hardware, projectors, microphones, etc.		

## APPENDIX A

## Fee Schedule

<b>Fee Type</b>	<b>Description</b> Amount			
EMT Course	Student tuition, unaffiliated attendee	\$1,350		
	Student tuition, UFA employee	\$675		
	Student tuition, UFA family member	\$1,013		
CPR/AHA	CPR class fee, including book & card	\$50		
	Healthcare provider card, ACLS card, PALS card	\$5 per card		
	Healthcare provider card w/ mannequin rental			
	Heartsaver card	\$20 per card		
	CPR book	\$15 per book		

		Е	MERGENC'	Y MEDICAL	SERVICES	(EMS)				1
	GL	ACTUAL FY17-18	ACTUAL FY18-19	ACTUAL FY19-20	BEGINNING FY20-21	FINAL FY20-21	PROPOSED FY21-22	TENTATIVE FY21-22	ADOPTED FY21-22	% INCREASE BEGINNING FY21 to FY21
		EMS 95	EMS 95	EMS 95	EMS 95	EMS 95	EMS 95	EMS 95	EMS 95	BUDGET
REVENUE				***************************************	***************************************			***************************************		
PARAMEDIC / PA SCHOOL TUITION	1035300	77,950	0	11,500	13,500	13,500	0	0	0	-100.0%
CPR/AHA CLASS FEES	1035301	14,877	16,438	13,914	8,100	8,100	8,100	8,100	8,100	0.0%
EMT SCHOOL TUITION	1035302	66,207	57,254	56,923	75,300	5,800	33,100	33,100	33,100	-56.0%
FEDERAL ASSISTANCE	1034220	0	0	13,284	0	466	0	0	0	0.0%
GRANT	1033300	35,791	24,895	26,023	0	24,374	0	0	0	0.0%
TOTAL REVENUE		194,825	98,587	121,644	96,900	52,240	41,200	41,200	41,200	-57.5%
PERSONNEL EXPENDITURES			***************************************	******************************	***************************************					
SALARIES	100	617,036	619,706	868,262	748,501	757,769	757,351	759,202	759,202	1.4%
OVERTIME	120	210,994	212,406	142,827	90,000	90,466	90,000	90,000	90,000	0.0%
CADRE OVERTIME	125	0	4,987	116,275	76,000	69,476	106,000	106,000	109,360	43.9%
STANDBY PAY	129	0	0	0	8,640	8,640	8,769	8,769	8,769	1.5%
OTHER BENEFITS	130	266,964	5,180	5,739	6,486	6,486	910	918	918	-85.8%
MEDICAL/DENTAL/LIFE INSURANCE	132	0	104,402	134,556	107,213	107,213	114,601	114,601	114,601	6.9%
RETIREMENT CONTRIBUTIONS	133	0	147,993	198,050	160,534	162,754	165,441	165,747	165,747	3.2%
PAYROLL TAX	134	0	20,765	29,169	26,463	26,597	26,736	26,877	26,877	1.6%
WORKERS COMP	135	13,688	13,819	19,817	18,614	18,818	18,260	18,269	18,269	-1.9%
VEBA CONTRIBUTION	136	0	0	0	0	0	11,541	9,751	9,751	100.0%
UNIFORM ALLOWANCE	140	5,800	5,520	7,370	5,280	5,280	5,040	5,040	5,040	-4.5%
VAC/SICK PAYOUTS	160	0	0	17,124	0	0	0	0	0	0.0%
TOTAL PERSONNEL EXPENDITURES	100	1,114,481	1,134,778	1,539,188	1,247,731	1.253.499	1,304,649	1,305,174	1.308.534	4.9%
		.,,,,,,,,,,,,,,,,,,,,,,,,,,,,,,,,,,,,,,	.,	.,,,,,,,,,,,,,,,,,,,,,,,,,,,,,,,,,,,,,,	.,,	.,_00,	.,,,,,,,,,,,,,,,,,,,,,,,,,,,,,,,,,,,,,,	.,,,,,,,,,,,,,,,,,,,,,,,,,,,,,,,,,,,,,,	1,000,001	
NON PERSONNEL EXPENDITURES										
BOOKS & PUBLICATIONS	215	38,541	20,558	42,404	41,114	22,134	35,622	40,242	40,242	-2.1%
CLOTHING PROVISIONS	219	1,868	1,167	1,105	1,594	710	1,622	1,622	1,622	1.8%
COMPUTER SOFTWARE NONCAPITAL	235	0	0	424	2,660	2,660	3,136	3,136	3,136	17.9%
EDUCATION & TRAINING & CERT	250	73,750	58,793	54,748	129,515	123,535	130,702	148,582	148,582	14.7%
FOOD PROVISIONS	260	849	1,237	294	1,000	1,000	1,000	1,000	1,000	0.0%
GRANT EXPENDITURES	266	35,791	24,895	25,981	0	24,374	0	0	0	0.0%
IDENTIFICATION SUPPLIES	275	107	0	0	0	0	0	0	0	0.0%
MAINT. OF MACHINERY & EQUIP	305	3,511	0	3,217	17,800	17,800	164,418	164,418	164,418	823.7%
MEDICAL SUPPLIES	335	22,381	15,395	10,251	10,600	9,716	10,600	10,600	10,600	0.0%
OFFICE SUPPLIES	345	987	1,050	1,365	1,500	1,500	1,500	1,500	1,500	0.0%
PROFESSIONAL FEES	350	60,040	52,060	51,005	58,200	85,286	101,200	101,200	101,200	73.9%
POSTAGE	365	125	172	158	250	250	250	250	250	0.0%
PRINTING CHARGES	370	1,244	803	500	500	500	500	500	500	0.0%
SMALL EQUIP. NONCAP	410	14,907	17,964	43,056	16,400	16,400	11,600	11,600	11,600	-29.3%
MEMBERSHIPS & SUBSCRIPTIONS	415	6,719	6,441	5,024	2,360	2,360	110	110	110	-95.3%
VISUAL & AUDIO AIDS	450	2,238	326	0	1,000	1,000	1,000	1,000	1,000	0.0%
TOTAL NON PERSONNEL EXPENDITURES	430	263,059	200,860	239,531	284,493	309,225	463,260	485,760	485,760	70.7%
CAPITAL OUTLAY										
CAPITAL OUTLAY-MACH, & EQUIP.	216	16,074	0	0	0	0	0	0	0	0.0%
TOTAL CAPITAL OUTLAY	210	16,074	0	0	0	0	0	0	<b>0</b>	0.0%
TOTAL EXPENDITURES		1,393,614	1,335,638	1,778,719	1,532,224	1,562,724	1,767,909	1,790,934	1,794,294	17.1%
NET EFFECT ON UFA GENERAL FUND BUDGET		-1,198,789	-1,237,051	-1,657,075	-1,435,324	-1,510,484	-1,726,709	-1,749,734	-1,753,094	22.1%
NET EFFECT ON UFA GENERAL FUND BUDGET (EXCLUDING NET EFFECT OF TRANSFERS)							-1,556,091	-1,579,116	-1,582,476	10.3%
				Or	e-time use of fu	ind balance	170,618			

## Statement of Purpose and Services Provided

A FEMA Urban Search and Rescue Task Force is a team of individuals which serve as a resource for disaster response at local, state, federal, and international levels. It is comprised mainly of firefighters but includes structural engineers, medical professionals, canine/handler teams and emergency managers with highly specialized training in urban search and rescue environments.

Utah Task Force 1 (UT-TF1) is one of 28 Type I, Federal Urban Search & Rescue (US&R) Task Forces in the United States. This program brings a highly trained, multi-hazard Task Force that is especially designed to respond to a variety of emergencies/disasters including earthquakes, hurricanes, tornadoes, floods, terrorist acts and hazardous material releases. Fire department personnel that are task force members receive specialized training and skills that directly benefit UFA.

UT-TF1 has provided the required structural collapse technician training that UFA's heavy rescue specialists must have to be considered Heavy Rescue Technicians. UT-TF1 continues to partner with UFA for Special Operations program development and to enhance the technical expertise of many personnel within the department.

### Division Manager Budget Message

Unified Fire Authority is the primary entity or "Sponsoring Agency" (SA) that has executed a Memorandum of Agreement (MOA) with DHS/FEMA to organize and administer a Task Force. Salt Lake City Fire Department, Park City Fire District, Draper City Fire Department, West Valley City Fire Departments, West Jordan Fire Department and South Jordan Fire Department are support or "Participating Agencies" that contribute fire department personnel (members) to UT-TF1 by way of an MOU with UFA.

UT-TF1 is funded primarily through appropriation from Congress for direct task force support (task force support staff, equipment, maintenance, and training). Utah Task Force 1 receives this funding in the form of a "Cooperative Agreement" Grant. This agreement is a legal instrument between the Department of Homeland Security (DHS)/FEMA and UFA/UT-TF1 that provides funds to accomplish the public purpose, maintain a state of readiness and support the day-to-day management of the task force.

UT-TF1 is also an asset of the State of Utah -- this relationship is also defined by an MOU. On occasion, UT-TF1 receives grant funds from the state which is typically applied to the purchase of cache equipment and supplies.

UT-TF1 operates as a 501 (c)3 nonprofit organization within the Sponsoring Agency and is managed overall by senior leadership from UFA and Salt Lake City FD. This five-member Executive Board provides guidance, advisement on policy and oversight/approvals for procurement and contracts. The non-profit status affords/enables decreased labor costs and additional funding support where allowed.

When Activated or deployed by FEMA, UT-TF1 receives its funding via a "Response Agreement". This agreement between DHS/FEMA and the Task Force/UFA are specific to reimbursement of allowable expenditures incurred by the Sponsoring Agency because of an Alert or Activation. UT-TF1 is pursuing an interlocal agreement or MOU with the state to better define how UT-TF1 is deployed for in-state emergencies. Use of the Task Force at the Federal or State level should not result in a cost to the Sponsoring or Participating Agencies.

As the Sponsoring Agency, UFA absorbs some day-to-day soft costs associated with the Task Force. This is not a unique situation exclusive to UFA; all 28 sponsoring agencies in the system contribute in some manner to their respective task forces through these so-called soft costs. The UFA Fire Chief and Assistant Chief of Administration & Planning are members of the executive board and support annual task force budgeting activities. UFA Finance Division performs finance oversight as the Sponsoring Agency, specifically for monthly reconciliation of task force bank accounts, annual tax filing and financial statement review assistance, and quarterly report submissions. UFA Finance also processes task force payroll, assists with purchasing card administration, and selected vendor payments. UFA Logistics provides warehouse facility maintenance and UFA Fleet provides light maintenance of vehicles used by task force leadership. In return for these soft costs, the task force provides valuable training and experience. The Emergency Management Division and the Heavy Rescue program have benefited over the years from the training and major disaster response operations provided by the US&R program. Members receive leadership experience, budgeting experience, logistics management, medical and hazmat training, water rescue training, communications training – all critical elements of UFA response capability and all provided at little expense to UFA.

The US&R Program Manager functions as the UFA Special Operations Division Chief having responsibilities over UT-TF1 and the UFA Heavy Rescue, Hazardous Materials and Water Rescue programs for administrative management aspects related to these disciplines. Funding for this position comes primarily from the FEMA grant as the majority of responsibility is directed towards the US&R program. For this position, UT-TF1 pays salary and benefits equivalent to a UFA Captain. The additional salary and benefits associated with the position of Division Chief are funded by UFA (\$20,310 for FY21/22).

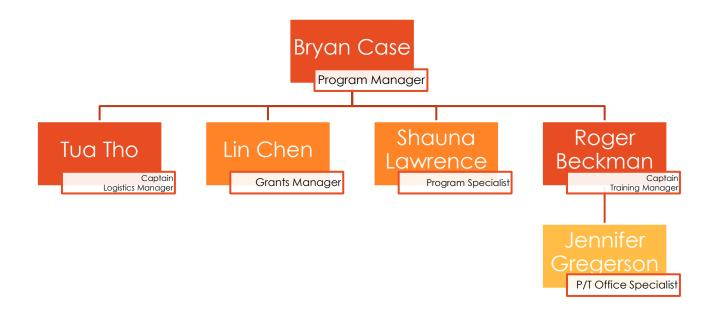
UT-TF1 is requesting the continuation of funds to support expenses beyond those budgeted within UT-TF1's Cooperative Agreement. UT-TF1 is requesting \$10,000 in FY21/22. These funds provide a means by which UT-TF1 can expand its ability to train personnel and purchase equipment/supplies.

Through the cooperative agreement grant, the Task Force reimburses UFA approximately \$110,036 (\$7,908 for monthly rent and \$15,140 for shared utilities) annually for warehouse/office leased space and utilities. UT-TF1 also reimburses purchases made on its behalf by UFA totaling \$28,640.

In accordance with the UT-TF1 2018-2021 Strategic Plan, we expect to make notable progress on the following goals in FY21/22:

- Secure additional funding sources
- Further enhancement of our local training site in Magna, Utah
- Further improve internal division continuity/succession planning
- Further our ability to support simultaneous deployments
- Strengthen relations/ties with the state of Utah
- Engage in more complex, real-world training
- Bring US&R and Utah SUSAR under one umbrella for the purposes of creating an in-state capability

## Organizational Structure



## Staffing (FTEs)

Sworn 3 Civilian 2

Part-Time 1

## Performance Measures

- Maintain effective leadership and responsibilities of UT-TF1 and support of the special operations functions/programs of UFA
- Upon request by FEMA US&R Branch or State of Utah request for disaster assistance UFA, accept or reject an activation order within one hour of notification
- Upon acceptance of an activation order, UT-TF1 will ready itself for deployment in no more than four hours for deployment by highway and six hours for deployment by air
- UT-TF1 will be self-sustaining for a minimum of 72 hours upon arrival at the mobilization location with the capability to extend that time frame when needed
- Capable of supporting simultaneous deployments (i.e. Type I TF and a Mission Ready Package)
- Submit all deployment personnel costs (salary, benefits, overtime and backfill) reimbursement requests to FEMA US&R Branch within forty-five (45) days, post-deployment
- Submit complete reimbursement request for all associated deployment expenses within ninety (90) days, post-deployment
- Complete and submit all FEMA Cooperative Agreement Grant requests and supplemental funding awards on time to ensure continued funding for the program
- Ensure reporting and regulatory requirements are met for any/all awards received from the State or FEMA US&R Branch
- Engage in real-world training events this may include modular deployment exercises, joint training missions with partnering agencies, other similar
- Host FEMA US&R certification courses and other system-prescribed regional and/or federal training events and meetings
- Maintain a minimum of 140 deployable members with a goal to reach 200
- Identify (and invite, if warranted) all eligible fire departments in SL County to consider becoming a Participating Agency

	2017	2018	2019	2020	2021*
Compliment of Rostered Members	186	210	190	216	190
Compliment of Trained Members	178	179	174	182	171
Compliment of Deployable Members	159	160	164	173	150

\*Note: Each Jan/Feb we recruit new members; our 2019/20 goal is to have 200 members. We are allowed a maximum of 210 (+10%) rostered members, per FEMA.

	2017	2018	2019	2020	2021*
Number of deployable Live Find Canine Teams	10	7	9	9	6
Number of deployable Human Remains (HRD)	1	1	1	1	1
Canine Teams					

\*Note: HRD teams are not required by FEMA but are recognized as a valuable capability for recovery operations.

	2019	2020	2021*
Rescue Specialists Trained	80	123	110

\*Note: UT-TF1 has a planned Structural Collapse Specialist (SCS) rescue training course in June 2021 which will add many new members through new Participating Agencies (PAs); this SCS was delayed due to COVID. UFA Heavy Rescue Technicians obtain required Structural Collapse Specialist certification through US&R at no expense to UFA. UT-TF1 has trained nearly all of the Heavy Rescue Specialists in UFA & all PAs.

## **URBAN SEARCH & RESCUE**

## FY20/21 Accomplishments

#### Administrative

- Successful submission of FY2020 FEMA \$1,024,000 Cooperative Agreement Grant
- Successful submit for \$50,000 grant from State of Utah DHS/DEM
- Completion of annual Member Readiness Event involving all members
- Successful submit for reimbursement from FEMA for hurricane Laura & Oregon Wildfire deployments
- Response to eight national-level deployment events
- Completed on-boarding of members from West Jordan and South Jordan Fire Departments
- Added one new Task Force physician
- Enhanced relations with outside agencies
  - o Utah National Guard CERFP (CBRN Enhanced Response Force Packages)
  - Utah Transit Authority
  - State of Utah (SERT/EOC)
- Initial success with legislation to create an agreement with State DEM regarding in-state deployments
- UT-TF1 personnel supported in Advisory Org and IST appointments and a new appointment to advisory Org in Planning

#### Logistics

- Completed purchase of one last new light fleet vehicle
- Initiated purchase of a replacement prime mover Kenworth tractor
- Purchase of new rescue equipment with state grant funds
- Completed recertification of UT-TF1 logistics techs in AMFAN/IATA training
- Completed updates to iCODES account, Type I ARM airlift plans and Type 4 cache load plans
- Updated MOU with Salt Lake County for parking facility
- Updated MOU with AmerisourceBergen for pharmaceutical cache access and management
- New COVID-related PPE for all members

#### **Deployments**

- Hurricane Laura Louisiana, Type I. Activated 8/26/2020; deployed 80 personnel by ground
- Tropical Cyclone Sally Louisiana, IST. Activated 9/12/2020; deployed one member
- Tropical Storm Delta Louisiana, IST. Activated 10/6/2020; deployed two members
- Tropical Storm Zeta Louisiana, IST. Activated 10/28/2020; deployed one member
- Tropical Storm Douglas Hawaii, IST. Activated 7/24/2020; deployed one member
- Magna Earthquake Utah, MRP. Activated 3/18/2020; deployed 17 members
- Oregon Wildfires Oregon, Type I. Activated 9/12/2020; deployed 80 members by ground
- Presidential Inaugural events Virginia, IST. Activated 1/14/2021; deployed one member

#### Training (restricted greatly due to COVID/FEMA US&R system suspension of meetings/trainings)

- Completed nearly 8000 hours of TF training in 2020
- 137 members attended FEMA US&R discipline specific training in 2020
- Attended joint Alaska cold-weather exercise w/UTNG (February 2020)
- Completed 274 hours of canine specific training for 15 members
- Completed Water Rescue training for 70 members
- Completed 88 hour so WRS/Boat Ops training for 43 members
- Completed Canine FSA, EOCE, FEMA Hazmat EOCE training sessions
- Completed breach/break refresher training for 22 members
- Completed member readiness event for all TF members
- Two mock deployments of MRP-W (Swift Water) to Moab

## **URBAN SEARCH & RESCUE**

## FY21/22 Action Items \*\*some carryover from FY20/21 due to COVID

- Increase number of deployable and trained task force members, goal max of 200 (Goal 1)
- Complete onboarding of members from new participating agencies (Goal 2)
- Increase the number of Live Find/Human Remains capable canine teams to twelve by December 2021 (Goal 4)
- Conduct multiple modular/Mission Ready Package Water (MRP-W) deployment exercises for at least 70 members of the task force in 2021 (Initiative 2)
- Exercise all phases of five Operation Readiness Exercise Evaluation Program (OREEP) mobilization modules for measurement of task force abilities and identify areas of improvement (Goal 1)
- Continuation of Task Force Leaders (TFLs) training; specific areas of responsibility and safety within the task force to enhance program awareness of critical task force needs (Initiative 1)
- Update the task force three-year strategic plan by December 2021 (Goall)
- Identify additional funding sources (i.e. grants) for which UT-TF1 will qualify (Goal 1)
- Review all current agreements and MOU's and update as necessary (Goal 2)
- Pursue funding solutions (through legislative means) on behalf of ESF9 desk at both Salt Lake County and State Division of Emergency Management positions (Goal 1)
- Assess current capability of UT-TF1 training facilities against future needs by January of each year and incorporate into annual budget process for UFA (Goal 1)
- Conduct Rescue Specialists Structural Collapse Specialists course in June 2021 (Goal 4)
- Complete purchase of a replacement Kenworth tractor vehicle by August 2021 (Initiative 2)
- Further discussions with the State of Utah for a dedicated funding source (ongoing) (Goal 1)
- Extend annual recruiting efforts among all UT-TF1 participating agencies (Goal 2)
- Development of a committee that includes a representative from each UT-TF1participating agency (Initiative 3)
- Further employ UT-TF1 supervisory members into projects/roles to support task force administration efforts (Goal 4)

## **Budget Detail**

#### Revenue

#### Reimbursement for warehouse and other pass-through costs \$43,780

UT-TF1 leases approximately 19,000 square feet of warehouse and office space in UFA's warehouse facility (6726 South Navigator Drive) and entered into a reimbursement agreement with UFA for its share (24%) of various costs, such as occupied warehouse storage, office space, and utilities. This includes charges for wireless data/service plans, office equipment, and other purchases made by UFA on UT-TF1's behalf.

#### Reimbursement for Personnel costs \$662,311

UT-TF1 reimburses UFA for salaries and benefits for staff performing task force daily operations, including 100% of four full-time allocations and one part-time allocation, as well as the majority of the cost for its Program Manager/Special Ops Division Chief.

## **URBAN SEARCH & RESCUE**

### Personnel

#### Overtime \$24,000

Budgeted personnel overtime is pooled for use by all UT-TF1 staff personnel and is generally utilized during preparation for audits, projects, and larger scale events. Most personnel overtime (not related to this budgeted overtime number) is tied to FEMA deployment activities and is reimbursable through response grants.

## Capital Outlay

None

## Non-Personnel Detail by Account

Account	Description		Account Total
10-87-350	PROFESSIONAL FEES		\$10,000
	UFA contributes funds to the task force to assist with expenses that are not normally covered by the grant. These funds would be used for modular water/boat rescue training as well as to assist the expense of purchasing supplies and equipment.		
10-87-800	REIMBURSEMENTS DUE TO UFA		\$43,780
	Utilities & services related to warehouse (USAR portion 24%)	15,140	
	Copier lease	2,400	
	Telephone and cellular phone service	12,500	
	Other goods and service payments made on USAR's behalf	13,740	

			urban s	EARCH & I	RESCUE (US/	AR)				
										% INCREASE
	GL	ACTUAL FY17-18 USAR 87	ACTUAL FY18-19 USAR 87	ACTUAL FY19-20 USAR 87	FY20-21 USAR 87	FINAL FY20-21 USAR 87	PROPOSED FY21-22 USAR 87	TENTATIVE FY21-22 USAR 87	ADOPTED FY21-22 USAR 87	BEGINNING FY21 to FY22 BUDGET
REVENUE										
USAR REIMBURSEMENTS	1039450	432,743	543,581	630,505	642,635	677,700	706,091	706,091	706,091	9.9%
USAR REIMBURSEMENTS - DEPLOYMENT	1039451	580,107	297,499	141,824	0	737,326	0	0	0	0.0%
TOTAL REVENUE		1,012,851	841,080	772,328	642,635	1,415,026	706,091	706,091	706,091	9.9%
PERSONNEL EXPENDITURES		***************************************	***************************************	***************************************	***************************************		***************************************	***************************************		***************************************
SALARIES	100	323,812	354,672	392,189	435,320	443,208	453,010	454,256	454,256	4.3%
OVERTIME	120	13,745	29,394	23,430	16,000	16,000	24,000	24,000	24,000	50.0%
OTHER BENEFITS	130	101,237	2,942	4,246	5,161	5,161	707	712	712	-86.2%
MEDICAL/DENTAL/LIFE INSURANCE	132	0	35,899	47,992	54,899	69,899	68,549	68,549	68,549	24.9%
RETIREMENT CONTRIBUTIONS	133	0	69,710	83,912	94,547	96,436	100,072	100,273	100,273	6.1%
PAYROLL TAX	134	0	13,871	14,290	14,948	15,062	15,384	15,479	15,479	3.6%
WORKERS COMP	135	3,457	5,750	6,180	7,942	8,116	7,883	7,885	7,885	-0.7%
VEBA CONTRIBUTION	136	0	0	0	0	0	9,863	8,707	8,707	100.0%
UNIFORM ALLOWANCE	140	1,435	2,160	2,725	2,760	2,760	2,760	2,760	2,760	0.0%
SALARIES - DEPLOYMENT	171	0	18	19,431	0	132,664	0	0	0	0.0%
OVERTIME - DEPLOYMENT	172	446,934	256,548	244,942	0	528,054	0	0	0	0.0%
BENEFITS - DEPLOYMENT	173	52,313	10,496	15,938	0	67,396	0	0	0	0.0%
VAC/SICK PAYOUTS	160	0	2,658	0	0	0	0	0	0	0.0%
TOTAL PERSONNEL EXPENDITURES		942,933	784,118	855,275	631,577	1,384,756	682,228	682,621	682,621	8.1%
NON PERSONNEL EXPENDITURES										
PROFESSIONAL FEES	350	0	10,000	10,000	10,000	10,000	10,000	10,000	10,000	0.0%
REIMBURSEMENT DUE TO UFA	800	0	32,247	74,168	38,200	48,200	43,780	43,780	43,780	14.6%
USAR DEPLOYMENT COST (NON-PR)	800	0	10,087	0	0	9,213	0	0	0	0.0%
TOTAL NON PERSONNEL EXPENDITURES		0	52,334	84,168	48,200	67,413	53,780	53,780	53,780	11.6%
TOTAL EXPENDITURES		942,933	836,452	939,443	679,777	1,452,169	736,008	736,401	736,401	8.3%
NET EFFECT ON UFA GENERAL FUND BUDGET		69,918	4,629	-167,115	-37,142	-37,143	-29,917	-30,310	-30,310	-18.4%
NET EFFECT ON UFA GENERAL FUND BUDGET (EXCLUDING NET EFFECT OF TRANSFERS)							-29,917	-30,310	-30,310	-18.4%

### Statement of Purpose and Services Provided

#### Wildland

UFA's Wildland Division provides highly trained and experienced wildland fire and all-risk response resources to local, State and Federal incidents. The Wildland Division oversees the training and certification of UFA personnel for response to wildland fires and all-hazard incidents. We also work with UFA Communities to educate residents on wildfire preparedness and provide mitigation services to reduce the risks of wildfire. The Wildland Program provides the following services:

- Wildland fire risk assessments for property and homeowners within UFA jurisdiction
- Wildland fire education and Community Wildfire Protection Planning to prepare communities to become Firewise and be recognized as Fire Adapted Communities
- Fulfilling legislative commitments for cost sharing agreements with the State of Utah
- Wildland fire mitigation services in areas with an increased risk of wildfire
- Training and certification for all UFA field personnel to improve safety and response to wildfire incidents at the local level
- Wildland Duty Officer (NWCG Incident Commander Type 4 or higher) for wildfires in UFA jurisdictions and neighboring entities upon request
- NWCG Qualified Type 3 Incident Commanders (and various other positions) for local Type 3 teams responding to wildfire and all-hazard incidents on the Wasatch Front
- Type I trainee hand crew
- Two Type IV Wildland Urban Interface engines
- Single Resource Program (UFA provides various incident overhead positions, Paramedics and incident management team members nationally; this program is operational year-round depending on UFA staffing needs)

### Camp Williams

The Camp Williams Fire Program provides professional, efficient and qualified wildland fire management to the Camp Williams Military Installation. This provides on Base fire response throughout the duration of Utah's wildland fire season. The Camp Williams resources also provide initial attack suppression to fires that occur in UFA Communities that have the potential of impacting the Base. They also participate in community education and wildland fire mitigation work on the Base. The Camp Williams Fire Program provides the following services:

- Wildland fire initial & extended attack for Camp Williams and surrounding UFA communities through staffing of a task force of wildland engines for fire response
- Wildland fire mitigation services in areas with an increased risk of wildfire
- Wildland fire educational outreach programs
- Community Wildfire Preparedness Plan (CWPP) development for Camp Williams and surrounding areas
- Wildland fire training for the Utah National Guard and UFA Operations resources
- Qualified and experienced Incident Commanders and overhead personnel for local wildfire incidents
- Specialized wildland fire management consultation for Camp Williams Military Installation and the UFA jurisdiction

## Division Manager Budget Message

#### Wildland

The Wildland Division has been a part of Unified Fire Authority (formerly Salt Lake County Fire) since the early 1990's. The program has grown into much more than just a traveling hand crew on an old red school bus. Our type 1 trainee hand crew, engines and overhead personnel are now some of the best in the Western United States. All Wildland Division resources are frequently name-requested because of their training, equipment, work ethic, and leadership. The training, experience, and leadership development that is brought back to UFA and its service members is invaluable and the cost associated with running these programs is almost all reimbursed by the state and federal government. Of the 453 sworn full-time firefighters currently on staff with UFA, over 20% came from the wildland program and of those, sixteen are Captains and nine are Chief Officers.

The Wildland Division is largely funded with revenue generated from Interagency deployments of Division resources. This source of revenue fluctuates based on wildfire severity spanning two seasons during the fiscal year. This requires a forecast of wildfire severity, estimated need for Division resources and projected revenue. The nature of wildfires and the ability to predict their occurrence and severity makes it difficult to predict revenue. In June 2020, the UFA Board authorized a transfer of \$250,000 from the General Fund to the Wildland Division Enterprise Fund due to the slow 2019 wildfire season. The active 2020 fire season and implementation of cost containment best practices resulted in us not needing to utilize the general fund short-term loan. To help avoid this moving forward, the Division is identifying a target of maintaining a 30% fund balance (total revenue). This target may take several years to fully fund, and we will evaluate this yearly to confirm the target is adequate. Funds that are above the targeted 30% minimum balance will be used for vehicle and equipment replacement.

The Division is currently faced with the challenge of an aging fleet and unsupported VHF handheld radios. We are developing a capital replacement plan to help guide future fleet and equipment purchasing with a focus on reaching and maintaining the 30% minimum fund balance target. We anticipate that some capital needs may require replacement prior to meeting the 30% target, however the Division will closely evaluate these needs and find solutions that will minimize the impact to the budget and will continue to allow contribution to fund balance. Future capital replacement needs are outlined below.

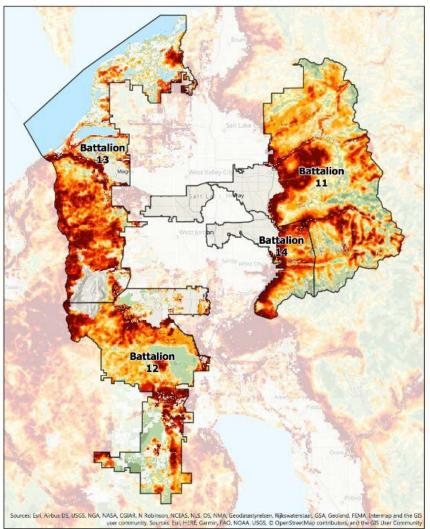
Description	Estimated Cost	Replacement Year
Hand Crew Superintendent Truck	\$80,000	FY22/23
Crew Carrier	\$250,000	FY23/24
Crew Carrier	\$250,000	FY23/24
Type 6 Engine	\$190,000	FY22/23
Type 6 Engine	\$190,000	FY23/24

UFA/UFSA is a participating member in the State of Utah's Cooperative Wildfire System (UCWS). This partnership is based on the simple principle of risk reduction wherein the State will pay the costs of large and extended attack wildland fires in exchange for local government providing initial attack and implementing prevention, preparedness and mitigation actions. The agreement requires that a certain amount of money (participation commitment) be spent annually by each of the participating members in these areas to reduce the risk of catastrophic wildfires. Because of this agreement, the workload on the Wildland Division has increased dramatically with project planning, community education, and management of Community Wildfire Protection Plans.

The Participation Commitment for UFA is \$157,181 for 2021. The Wildland Division is highly involved in providing the work necessary to meet the participation commitment outlined in the UCWS. This work includes:

- Training and community education
- Writing and updating Community Wildfire Preparedness Plans (CWPP's)
- Helping communities become Firewise
- Performing wildfire risk home assessments
- Fuels mitigation work including defensible space and Chipper Days

#### UFA Wildland Risk Index - Service Area Overview



To the left is a Wildland fire risk map for UFA. Everything in red is considered to be at high-risk for a catastrophic wildland fire. It is critical that we are members of the UCWS so that we can continue to mitigate these high-risk areas. By supporting a fuels crew through funding, UFA will be helping minimize this risk in the long run. The most important piece of the UCWS is that the homeowners are given the tools to take responsibility for their own property. The Fuels Crew uses this as their mission statement; providing education and support to homeowners that live in a high-risk environment to reduce the potential for catastrophic wildfires in the future.

In FY20/21, the Board approved funds to staff the Fuels Crew and the Division is seeking continued support through funding for FY21/22 (\$157,181). Last year, the Fuels Crew was staffed with nine seasonal crewmembers and faced challenges meeting the increased workload of fuel mitigation during a busy fire season.

For the 2021 season, the crew will be staffed with fourteen seasonal crewmembers with an estimated cost of \$365,000 to meet the increasing demand for mitigation work. The increase in personnel will be adjusted annually to meet deadlines for funds received through grants and contracted project work and will not result in an increase in the contribution from the General Fund. Costs will be funded through awarded grant funding (\$150,000) and contracted projects (\$18,000), transfer from General Fund (\$157,181) and revenue generated from initial attack responses (\$40,000). The Division is requesting the purchase and replacement of vehicles utilized by the Fuels Crew and the Division Chief be included in the General Fund Capital Replacement Plan (\$136,000). The services provided by the Division Chief and the Fuels Crew to UFA communities is invaluable and fleet replacement support from the General Fund will ensure sustainability and will allow mitigation work and initial attack fire response to continue moving forward. The crew will be available from May 1st-October 1st to complete project/mitigation work and for local initial attack wildland fire response in the UFA/UFSA service area, as well as be available for community education and outreach programs specific to wildland fires (defensible space, Firewise, etc.).

Last year, the Division took the initial steps in the certification process of being recognized as Type 1 Interagency Hotshot Crew, which has been a goal of the Division for over 20 years. Being nationally recognized as a Hotshot Crew puts our crew among the elite of the wildland firefighting community, will provide more deployment opportunities and will maintain a more consistent leadership team for the crew. At the completion of the 2020 wildfire season, the Wildland Division was able to objectively assess the value of continuing to pursue Hotshot status. Hotshot crews are used nationally for wildfire response and are among the first resources deployed, which results in the increased opportunity for deployments. Last year, the crew was placed on Hotshot Trainee status and received more frequent and longer duration assignments, which contributed to a higher number of days on assignment and generated revenue above the projected amount.

In order to be certified as a Hotshot Crew, the Hand Crew needs to maintain a minimum of seven permanent career leadership positions. Six of these positions are classified as variable schedule full-time employees (Variable FTE), typically working 16 pay periods during the wildland season, not working for eight pay periods during the off-season, but will receive benefits year-round. The variable schedule allows flexibility to minimize personnel costs during the off-season, provides opportunity for cost containment in slow fire seasons and maintains a consistent leadership team necessary for a Hotshot Crew. In February 2021, the Board approved the upgrade of three seasonal employees to Variable FTEs at a total cost of \$43,500 each year for salary and benefits and approved a mid-year budget amendment of \$20,695 for funding of these positions through the end of FY20/21. The Division is requesting Board approval for three additional Variable FTEs for FY21/22 to fill the remaining leadership positions at a total cost of \$43,000 each annually. If approved, it is our intent to hire for these positions at the beginning of the 2022 season resulting in a total cost of \$20,695, which is outlined in our Budget Detail. We believe continuing to pursue certification as a Hotshot Crew and funding the Variable FTEs has value by providing more opportunity for deployment and increased revenue, allowing the cost to be fully funded from Hand Crew deployments.

For the last three years, UFA has contributed \$100,000 to the Wildland budget in addition to partial funding for the Fuels Crew. The value of what is provided by this contribution comes in the form of:

- Wildland training for all UFA staff, both hands-on and classroom
- Management of the Single Resource Program, which gives full-time staff experience on wildland fires outside of UFA jurisdiction
- Participation as a community Liaison (Herriman City)
- Tracking and recordkeeping for the UCWS
- Wildland response within UFA jurisdiction, providing overhead and experience

In addition to funds transferred totaling \$257,181, the General Fund also provides administrative overhead services to the Wildland Fund. These services are provided as an in-kind contribution; no funds are transferred to compensate the General Fund for its services. The calculation includes the Emergency Services Assistant Chief, Administration, Finance, Legal, Human Resources, Facilities, Fleet, Communications, and Information Technology services.

General Fund Division	Support Percentage	Amount
Administration	2-5%	16,573
Finance	2-9%	53,009
Human Resources	3-11%	28,756
Logistics	1-15%	18,136
Information Technology	2-5%	21,997
Administrative Overhead Support Provided		\$138,471

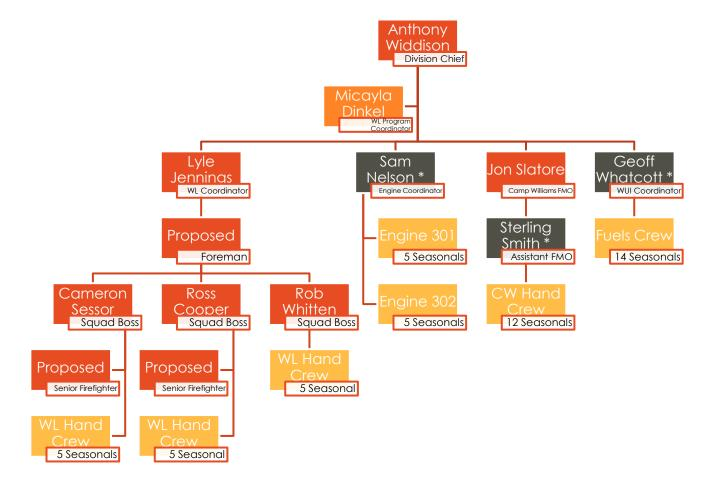
### Camp Williams

The Camp Williams fire program is completely funded by the Utah National Guard through a contractual agreement. The contract states that the Wildland Division will provide wildland fire suppression on the base year-round. From May 1st through October 31st the contract requires seasonal employees to be on Base, trained and readily available for wildland fires. This agreement states that a highly trained supervisor will be on call 24/7. In the FY20/21 budget, Camp Williams funded a seasonal Assistant Fire Management Officer (AFMO) position as a training platform for full-time firefighters to build depth and qualifications within the organization. This helped define a clear career path in the Wildland Division by providing a much-needed middle level position. It also took some of the burden from the Camp William FMO by sharing the 24/7 on-call duties. This position will be funded again in the FY21/22 budget.

The Camp Williams contract states that capital replacement of UFA assets assigned to the Base will be included in the budget as part of the agreement. The Fire Management Officer assigned to oversee the budget for Camp Williams has focused on containing non-personnel costs which has resulted in beginning unrestricted net assets of \$211,813. The Division will maintain a minimum 10% fund balance for Camp Williams moving forward. Funds that are above the targeted 10% minimum balance will be used for vehicle and equipment replacement. We are developing a capital replacement plan to help guide future fleet and equipment purchasing with a focus on maintaining 10% minimum fund balance. Camp Williams currently has funds available for immediate vehicle replacement needs and will continue to contribute to fund balance for future capital needs. Camp Williams capital replacement needs are outlined below.

Description	Estimated Cost	Replacement Year
AFMO Vehicle	\$46,000	FY21/22
Type 6 Engine	\$190,000	FY25/26
Type 5 Engine	\$190,000	FY28/29
FMO Vehicle	\$46,000	FY28/29

## Organizational Structure



<sup>\*</sup> Wildland utilizes personnel from Emergency Operations from April-October each year. These personnel are on loan from Operations and work under the title of Wildland Specialist. They fill leadership positions on the engines, fuels crew, and with Camp Williams. All costs (salary, overtime, and benefits) are covered by Wildland Fund budget for the time they are assigned to the position. Their absence from Operations does require overtime shifts to cover their shifts.

## Staffing (FTEs)



Note: Up to ten extra seasonal employees are hired and trained and are considered alternates. They are used to cover staffing shortages due to terminations, injuries, etc.

### Performance Measures

The UFA Wildland Division's primary responsibility is to prepare firefighters and citizens for the potential event of a wildland fire. This requires us to be actively engaged in all areas of wildland fire management. From preparedness to recovery, training, education and qualifications, the Division participates in a variety of activities. The following performance measures will be used to evaluate the efficiency and progress of the Division:

- Providing qualified incident commanders to all UFA wildfire response (ICT4 or above)
- Increase Red Card qualified personnel to a target of 100%
- Respond to requests for wildfire risk home assessments within 48 hours (utilizing Interra software as a database)
- Complete planned project work to fulfill the requirements of State of Utah Catastrophic Wildland Fire Reduction Policy (for 2021 that amount is \$157,181 of billable hours)
- Keep local initial attack fires small and low cost
- Track department task books and incident deployments in the Incident Qualification System to ensure personnel are meeting compliance with National Wildfire Coordinating Group (NWCG) requirements
- Participate in community events and educational opportunities

#### Wildland

- Update all Community Wildfire Preparedness Plans on a yearly basis
- Submit all fire bills to the State of Utah and UFA Finance for reimbursement within 21 days of assignment
- Provide quality and applicable training annually to full-time firefighters to ensure operational readiness for wildland fire response in the service area
- Actively pursue State and Federal grant money opportunities annually
- Work collaboratively with partnering agencies, such as the Forest Service, BLM and State of Utah to ensure all areas of fire management are addressed

#### **Camp Williams**

- Collaborate with the Utah National Guard to prepare personnel for fire response on the Camp Williams installation
- Reduce response time to wildland incidents that occur downrange
- Participate in Camp Williams community events
- Provide quality and applicable training to the Utah National Guard (Red Card, CPR/First Aid training)
- Provide training opportunities for Camp Williams fire personnel and for individuals within the Wildland Division

## FY20/21 Accomplishments

The 2020 wildfire season was historically busy for the nation, including large catastrophic fires throughout the Western States. The Division supported over 140 deployments to 8 different states, 3 Emergency Management Assistance Compact (EMAC) deployments to California and Oregon, provided initial attack to multiple local fires and completed over 5000 hours of project work for UFA Communities.

For FY20/21, the Fuels Crew was funded with a transfer from General Fund, State of Utah contracted project work and awarded grants. The crew conducted the majority of the 5,000 hours of mitigation work through chipping and fuels reduction projects. The crew responded to multiple local fires (including Crestwood, Parleys and Neff's fires), conducted wildfire risk home assessments and hosted Chipper Days for high-risk communities within UFA jurisdiction. (Initiative 3)

The busy wildfire season provided multiple opportunities for the Division to facilitate training and qualification advancement. We certified several high level positions in accordance with the National Wildfire Coordination Group (NWCG) and continued to supply the full-time staffing pool with qualified candidates (2 seasonal employees were hired as full-time firefighters with UFA. (Initiative 1)

The Division was able to participate in prevention, preparedness and mitigation work for UFA communities. We made great progress with the finalization of CWPP's, hosted FireWise days and completed countless hours of mitigation work. As stated before, over 5000 hours of mitigation work were done for UFA communities and over 250 home assessments were conducted. CWPP's for several UFA communities were all finalized and/or updated. (Initiative 3)

During the FY20/21 Budget Process the Board approved the upgrade of three Firefighter positions to Wildland Specialists. The promotional process was completed in February 2021 and three firefighters were promoted to the positions. The three specialists will be transferred to the Wildland Division from April-October and will return to Emergency Operations to work at Station 103 for the remainder of the year. (Goal 4)

The Wildland Division received Board approval for the upgrade of three seasonal positions to Variable FTEs. These are leadership positions on the Hand Crew that are required for certification as an Interagency Hotshot Crew. (Goal 4)

The 2020 wildfire season provided sufficient opportunity for our crew to be utilized as a Hotshot Trainee Crew, which contributed to a higher number of days on assignment and generated revenue above the projected amount. The Hand Crew is compliant with the certification process and will continue to work toward meeting minimum requirements outlined in the *Standards for Interagency Hotshot Crew Operations Guide*, with the goal of becoming a fully qualified Interagency Hotshot Crew by FY23/24.

Relationships were created and fostered with the State of Utah and Division of Forestry Fire and State Lands and other key players from the BLM and Forest Service. (Goal 2)

It was also a good opportunity to secure State of Utah contracted mitigation funds and apply for grant funding for wildfire prevention purposes. Several grants were submitted to various agencies for funding of mitigation work in our service area in the amount of \$185,000 and nine projects were secured under contract in the amount of \$235,500. This funding will help offset the cost of Wildland Division personnel.

### FY21/22 Action Items

We are fully committed to fulfilling the actions necessary to achieve the objectives found in the 2021-2023 Unified Fire Authority Strategic Plan. As a division of the organization, we take ownership of our portion of the plan and will implement the necessary actions to meet our commitment. We will continue to act on areas that will improve our service delivery and program operations.

#### Wildland

- Update and manage Community Wildfire Protection Plans already completed by January 2022 (Goal 2)
- Complete Community Wildfire Protection Plans for UFA Communities not already in place by January of 2022 (Goal 2)
- Use initial attack responses to train and mentor UFA Operations personnel on local wildland fire responses by July 2021 (Initiative 1)
  - Utilize the Incident Qualification System to evaluate current task books
  - Complete or initiate Firefighter I and IC5 task books for Operations Battalion Chiefs and other interested field personnel
  - Evaluate progress of those who have current qualifications; support the initiation of task books at the next level of the Incident Command System
- Train and staff the Fuels Crew to help complete project and mitigation work, and to be available for local wildland fires by July 2021 (increase the number of personnel to 15) (Initiative 2)
- Evaluate capital needs for all programs, create a Capital Replacement Plan and identify options for funding (Goal 1)
- Remain compliant with the certification process for the Hand Crew to be recognized as a Hotshot Crew by July 2024
- Fill the three remaining leadership positions for the Hand Crew as Variable Full-time Employees to meet the requirements for Hotshot Crew certification (Initiative 1)
- Have an active role in the Utah Training and Certification Committee to ensure UFA's training needs are being met (Initiative 1)

#### **Camp Williams**

- Work with the Utah National Guard to train 30 firefighting personnel to assist in fire suppression on Camp Williams by July 2021 (Goal 2)
- Complete State Certification for Camp Williams personnel to the Wildland Firefighter II level by the beginning of the 2021 fire season and implement the Wildland Professional Development plan for all employees (Goal 4)
- Limit the amount of time the Camp Williams Crew is off Base completing project work and initial attack in areas that do not impact the base (Initiative 2)

## Budget Detail Revenue

#### Wildland Reimbursements \$1,933,000

The UFA Wildland Division is predominantly funded by revenue generated by billable deployments to incidents outside of UFA's response area. The hand crew, engines and Single Resource Program deploy and bill using a cooperative agreement with the State of Utah, Division of Forestry, Fire and State Lands. We invoice based upon rates found in the State of Utah Fire Department Manual. This guide authorizes the billing amounts for all fire department resources in the State. For FY21/22 billable revenue is projected to be:

- \$1,005,000 for the Hand Crew
- \$600,000 for Engine 301/302
- \$400,000 for Single Resource
- \$58,000 for Fuels Crew

The revenue generated by these deployments is kept in an enterprise fund and are not part of the annual UFA operating budget. Each year, income is projected based upon revenue we expect to generate through the Wildland Division using historical trends and the anticipated fire season. Our operational expenses are simply a placeholder in the budget until the revenue generated returns to the Division.

Revenue received beyond the projected amount is used to cover operating costs. Any money remaining after all expenses are paid is placed into the Wildland Division fund balance to cover additional expenses as needed. This balance is helpful to cover expenses during times when revenue is not being generated (i.e., off-season projects, personnel costs, training and project work to meet the UFA participation commitment) and to utilize for Capital Outlay transfers.

#### Grants and Project Revenue \$168,000

Three grants were awarded to the Wildland Division by the State of Utah to be used for mitigation work in the communities of Mt. Aire and Hi Country Phase I and Emigration Canyon. These monies must be spent in these communities completing work outlined in the grant documents. The Fuels Crew will complete the work required. The grant money covers actual man-hours performing prevention and mitigation work in these communities.

### Interfund Transfers In

#### Transfer from General Fund \$257,181

This transfer is used to partially cover the costs of the Division Chief, Wildland Coordinator and the WL Program Coordinator (\$100,000) as well as the Fuels crew (\$157,181).

The duties of the Division Chief have shifted to include more of a workload that supports and benefits Operations of UFA. Approximately, 51% of the responsibilities of this position are related to UFA:

- Initial Attack and management of wildland fires in the Salt Lake Valley
- Attendance and participation in operational staff meetings
- Management of training and records for full-time firefighters
- Functions as a Wildland Duty Officer
- Manages the participation of the Utah Cooperative Wildfire System (UCWS)
- Attendance in Community Events and council meetings for educational purposes
- Participation in Community Liaison Program

The Wildland Division funded the Wildland Coordinator position in the FY18/19 budget. Because of the job responsibilities, the Wildland Division requests that 17% of the position is funded by UFA. Responsibilities for this position are:

- Oversee management of Salt Lake 1 Hand Crew
- Manage community fuel mitigation projects
- Function as a Wildland Duty Officer
- Co-coordinate and manage the Utah's Cooperative Wildfire System (UCWS)
- Coordinate educational programs for wildfire preparedness and reduction
- Actively provide training opportunities and classes for full-time firefighters (last year, eight wildland classes were offered to full-time UFA firefighters)
- Oversight of Community Wildfire Preparedness Plans

The WL Program Coordinator has taken a more active role in the recordkeeping and tracking for the full-time firefighters and the UCWS. The new State of Utah policies require all full-time staff to be red-carded and tracked in an electronic database. Because of these changes, the Wildland Division is utilizing \$10,000 of the \$100,000 from the General Fund transfer to cover those responsibilities.

The Wildland Division utilizes the \$157,181 contribution from General Fund to help cover costs for the Fuels Crew. The total cost for the Fuels Crew for FY21/22 season is estimated to be \$365,000. With grant and project revenue (\$168,000), a contribution from UFSA (\$157,181) to cover the participation commitment and revenue generated from delegated initial attack fire response (\$40,000), the Fuels Crew will be able to staff 14 seasonal wildland firefighters.

#### Personnel

#### Initial Attack/Fuels Crew \$365,000

This will be the third year that the Fuels Crew is supported by the Wildland Division. The crew will be based out of Station 120 in Riverton and be available for initial attack in the Salt Lake Valley during the peak season summer months. The crew's primary responsibility will be fulfilling the increasing demands of the UCWS by completing fuels mitigation work and supporting community education. The crew will be staffed with 14 seasonal crewmembers. The cost of the Fuels Crew will be funded by grant money (\$168,000), by transfer from General Fund (\$157,273) and revenue generated by initial attack fire response. Crew responsibilities are as follows:

- Initial and extended attack on wildland fires in the Salt Lake Valley (this allows full-time crews to get back in service sooner)
- Fuels mitigation work, wildfire risk home assessments and community education
- Pursue grant monies annually to help offset the cost of the crew

#### Transfer of Wildland Specialists from Emergency Operations \$81,695

Emergency Operations will transfer two Wildland Specialists to the Division for the wildfire season to fill the Engine Coordinator and Fuels Crew Supervisor positions. Emergency Operations will retain the full FTEs year-round with Wildland picking up the cost of two FTEs during the season. The Wildland Specialist position will transition to cover seasonal wildland duties in the Wildland Division such as Engine Boss, Fuels Crew Supervisor and Assistant Fire Management Officer during the wildfire season. At the end of the wildland season the Wildland Specialists will return to their assigned positions at Station 103, where they serve with the Wildland Duty Officer (WLDO) and will be involved in wildland training to UFA members during the offseason. The impact to Emergency Operations will be 50% of the anticipated cost, as Wildland covers 50% of the cost when the Specialists are transferred to the Division. These positions help facilitate succession planning for future Wildland Duty Officers.

#### Upgrade Three Seasonal Hand Crew Positions to Variable Full-Time Employees \$20,695

In order to be certified as a Hotshot crew, the hand crew needs to maintain a minimum of seven permanent career leadership positions. These positions are classified as variable schedule full-time employees (Variable FTE), typically working sixteen pay periods during the wildland season, not working for eight pay periods during the off-season but will receive benefits year-round. The Division is requesting Board approval for three additional Variable FTEs for FY21/22 to fill the remaining leadership positions at a total cost of \$43,500 each annually. If approved, it is our intent to hire for these positions at the beginning of the 2022 season resulting in an increase in personnel cost of \$20,695.

#### Overtime \$785,000

The overtime budget is broken down as follows:

- \$420,000 for the hand crew
- \$170,000 for Engines 301/302
- \$120,000 for Single Resource
- \$75,000 for the Division Chief and Fuels Crew

### Capital Outlay

None

#### **Debt Service**

#### Capital Lease - \$138,397 Principal & \$2,795 Interest

UFA entered into a master lease agreement in December 2015 with US Bank to finance apparatus and equipment. In FY19/20, the UFA Board approved transferring several vehicles from the General Fund to Wildland. As part of that asset transfer, Wildland absorbed the portion of debt remaining on one of the vehicles transferred. The debt transfer resulted in an increase in annual lease payments of \$49,398. Annual payments on this lease for Wildland Fund equipment is \$141,192 through December 2021.

#### Contribution to Net Assets

Wildland plans to set aside any extra revenue as well as funds from under expend for the future capital purchases. The Division will work toward achieving minimum fund balance (30% revenue) and maintaining it moving forward. Funds that are above the 30% minimum fund balance will be used for vehicle and equipment replacement. The FY21/22 budget includes a contribution to net assets of \$3,141.

Non-Personnel Detail by Account

Account	Description		Account Total
20-97-207	AWARDS AND BANQUETS		\$5,50
	End of season Wildland banquet	3,500	
	Employee recognition	1,000	
	Program Belt Buckles	1,000	
20-97-215	BOOKS AND PUBLICATIONS		\$85
	Training material		
20-97-219	CLOTHING PROVISIONS		\$20,00
	Uniforms for seasonal employees (shirts, sweatshirts, cold		
	weather clothing, hats, belts)	10,000	
	Seasonal PPE (Nomex shirts, pants, helmets, gloves)	10,000	
20-97-220	COMMUNICATION EQUIPMENT		\$50
	Cell phone replacement		
20-97-225	COMPUTER COMPONENTS		\$2,50
	Laptop replacement for one Wildland Specialist		
20-97-230	COMPUTER LINES		\$3,10
	50% internet service at Station 120 (50% paid by IT)		
20-97-235	COMPUTER SOFTWARE NONCAPITAL		\$2,20
	Software subscriptions: Onxmaps, Dropbox, Zoom, etc.	640	
	Microsoft Office 365 software	360	
	Monday software used for program task management	1,200	
20-97-250	EDUCATION, TRAINING AND CERTIFICATIONS		\$1,80
	Course registration fees for engine operator course (2)	1,000	
	Commercial Driver License (CDL) testing	300	
	PROJECT: Drone operator training (3)	500	
20-97-260	FOOD PROVISIONS		\$1,00
	Food for seasonal run, interviews, and preseason BBQ		
20-97-265	GASOLINE, DIESEL, OIL AND GREASE		\$25,00
	Fuel and fluids for vehicles		
20-97-270	HEAT AND FUEL		\$1,40
	50% utilities for Station 120 (50% paid by Logistics)		
20-97-280	JANITORIAL SUPPLIES AND SERVICE		\$50
	Cleaning supplies for Station 120		
20-97-295	LIGHT & POWER		\$2,50
	50% electricity for Station 120 (50% paid by Logistics)		, ,,,,
20-97-305	MAINTENANCE OF MACHINERY & EQUIPMENT		\$3,00
	Maintenance of Bendix King VHF Radios	500	40,00
	Maintenance/repair for chainsaws	2,500	
20-97-315	MAINTENANCE OF BUILDING & GROUNDS		\$50
	Ongoing repairs of Station 120		<b>400</b>

Account	Description		Account Total
20-97-335	MEDICAL SUPPLIES		\$2,000
	Medical supplies for all wildland crews		, , , , , ,
20-97-340	MISCELLANEOUS RENTAL		\$2,845
	Leasing of copy machine at Station 120 (\$202/month)	2,440	
	Rental of Olympic Oval for seasonal run	405	
20-97-345	OFFICE SUPPLIES		\$1,000
	Office supplies for Wildland Division		<b>¥</b> 1,000
20-97-350	PROFESSIONAL FEES		\$2,650
20-77-330	Personal history questionnaires for seasonal hires (53)		Ş <b>Z</b> ,030
20-97-365	POSTAGE		\$200
	Shipping fire shelters for repair		
20-97-380	PHYSICAL EXAMS		\$17,500
	Yearly physicals and drug screening for new hires (36)		
20-97-410	SMALL EQUIPMENT NON-CAPITAL		\$38,500
	Line gear, fire shelters	10,000	
	Hand tools, chain saws, chainsaw equipment	10,000	
	Hoses and fittings	10,000	
	GPS units, coolers, headlamps, other line gear items	5,000	
	PROJECT: Drone for Fuels Crew	3,500	
20-97-415	MEMBERSHIPS AND SUBSCRIPTIONS		\$3,120
	Membership to Fallen Firefighter Foundation (60 @\$52)		
20-97-420	TELEPHONE		\$4,700
	Division cell phones, tablets and hot spot service	4,100	7,7
	Landline phone service at Station 120	600	
20-97-425	TRAVEL & TRANSPORTATION		\$155,000
	Travel for Wildland deployments (car rentals, air travel,		
	lodging, and per diem reimbursements)	150,000	
	Travel for team meetings and training classes	5,000	
20-97-440	VEHICLE MAINTENANCE		\$35,000
	Wildland vehicle maintenance, including chippers		
20-97-455	WATER AND SEWER		\$850
	Utility fees for Station 120		7230

WILDLAND										
	GL	ACTUAL FY17-18 WL 97	ACTUAL FY18-19 WL 97	ACTUAL FY19-20 WL 97	BEGINNING FY20-21 WL 97	FINAL FY20-21 WL 97	PROPOSED FY21-22 WL 97	TENTATIVE FY21-22 WL 97	ADOPTED FY21-22 WL 97	% INCREASE BEGINNING FY20 to FY21 BUDGET
PROJECTED BEGINNING NET ASSETS		WL 77	WL 97	WL 97	WL 97	WL 97	290,000	290,000	290,000	BUDGEI
							270,000	270,000	270,000	
REVENUE									-	
WL REIMBURSEMENTS - HAND CREW	2031100	905,751	988,812	1,177,666	900,000	1,202,960	1,005,000	1,005,000	1,005,000	11.7%
WL REIMBURSEMENTS - ENGINE 302	2031110	23,365	107,656	141,314	250,000	407,674	300,000	300,000	300,000	20.0%
WL REIMBURSEMENTS - ENGINE 301 WL REIMBURSEMENTS - SINGLE RESOURCE	2031115	283,228 844,839	279,425 549,249	148,186 298,796	250,000 400,000	307,778 582,807	300,000 400,000	300,000 400,000	300,000 400,000	20.0%
WL REIMBURSEMENTS - SINGLE RESOURCE WL REIMBURSEMENTS - FUELS CREWS	2031120	044,639	0	33,954	400,000	148,566	58,000	58,000	58,000	100.0%
DONATIONS	2031350	0	1,826	0	0	0	0	0	0	0.0%
GRANTS & PROJECTS	2033100	0	0	77,061	150,000	90,000	168,000	168,000	168,000	12.0%
INTEREST	2039105	5,126	12,766	0	0	0	0	0	0	0.0%
DISPOSAL OF CAPITAL ASSETS	2039150	2,500	0	0	0	0	0	0	0	0.0%
TOTAL REVENUE		2,064,809	1,939,734	1,876,977	1,950,000	2,739,785	2,231,000	2,231,000	2,231,000	14.4%
PERSONNEL EXPENDITURES								***************************************		***************************************
SALARIES	100	466,728	700,956	819,578	733,773	958,087	854,977	857,051	857,051	16.8%
OVERTIME	120	1,078,824	955,364	737,432	725,000	1,298,000	785,000	785,000	785,000	8.3%
OTHER EMPLOYEE BENEFITS	130	112,655	382	608	1,322	1,322	1,322	1,325	1,325	0.2%
HEALTH/DENTAL INSURANCE	132	0	37,871	43,450	35,949	45,549	99,541	99,541	99,541	176.9%
RETIREMENT CONTRIBUTION	133	0	56,225	63,485	55,693	62,697	80,946	81,356	81,356	46.1%
PAYROLL TAX	134	0	76,419	81,932	102,580	119,973	115,727	115,886	115,886	13.0%
WORKERS COMP	135	36,174	19,262	33,053	34,972	56,135	36,330	36,365	36,365	4.0%
VEBA CONTRIBUTION	136	0	0	0	0	0	5,751	3,855	3,855	100.0%
UNIFORM ALLOWANCE	140	1,365	2,170	2,600	2,436	3,171	4,754	4,754	4,754	95.2%
UNEMPLOYMENT INSURANCE TOTAL PERSONNEL EXPENDITURES	145	23,924 1,719,670	15,351 1.864.000	40,561 1,822,699	25,000 <b>1,716,725</b>	30,000 <b>2,574,934</b>	25,000 <b>2,009,348</b>	25,000 <b>2.010.133</b>	25,000 <b>2,010,133</b>	0.0% 17.1%
		1,717,070	1,004,000	1,022,077	1,710,723	2,374,704	2,007,040	2,010,100	2,010,100	17.170
NON PERSONNEL EXPENDITURES										
AWARDS & BANQUET	207	2,480	4,093	3,644	4,000	4,000	5,500	5,500	5,500	37.5%
BOOKS & PUBLICATIONS	215	3,057	1,253	322	850	850	850	850	850	0.0%
CLOTHING PROVISIONS	219	14,058	19,246	19,868	20,000	20,000	20,000	20,000	20,000	0.0%
COMMUNICATION EQUIP NONCAP	220 225	0	947	1,419	15,500	15,500	500	500	500	-96.8%
COMPUTER COMPONENTS  COMPUTER LINES	230	3,461	3,533 447	2,458	5,000	5,000	2,500 3,100	2,500 3,100	2,500 3,100	-50.0%
COMPUTER SOFTWARE < 5000	235	512	1,501	3,064	6,000	6,000	2,200	2,200	2,200	416.7% -63.3%
EDUCATION, TRAINING & CERT	250	2,975	2,148	1,800	1,500	1,500	1,800	1,800	1,800	20.0%
FOOD PROVISIONS	260	11,722	5,524	17,971	1,000	1,000	1,000	1,000	1,000	0.0%
GASOLINE, DIESEL, OIL & GREASE	265	19,714	23,713	21,833	25,000	25,000	25,000	25,000	25,000	0.0%
HEAT & FUEL	270	782	894	1,297	750	750	1,400	1,400	1,400	86.7%
JANITORIAL SUPP & SERV	280	90	129	71	500	500	500	500	500	0.0%
LIGHT & POWER	295	1,041	2,076	2,428	2,500	2,500	2,500	2,500	2,500	0.0%
MAINT. OF MACHINERY & EQUIP	305	453	844	3,411	2,500	2,500	3,000	3,000	3,000	20.0%
MAINT, OF BUILDING & GROUNDS	315	5,976	9,675	446	2,000	3,000	500	500	500	-75.0%
MEDICAL SUPPLIES	335	4,210	1,663	2,148	1,000	1,000	2,000	2,000	2,000	100.0%
MISCELLANEOUS RENTAL	340	8,174	3,080	3,154	2,845	2,845	2,845	2,845	2,845	0.0%
OFFICE SUPPLIES PROFESSIONAL FEES	345 350	1,824	1,131	1,301 377	750 2,000	750 2,000	1,000 2,650	1,000 2,650	1,000 2,650	33.3% 32.5%
POSTAGE	365	7	5	184	50	50	2,630	2,630	200	300.0%
PHYSICAL EXAMS	380	0	8,205	9,610	14,525	14,525	17,500	17,500	17,500	20.5%
SANITATION	400	4,085	403	0	1,000	1,000	0	0	0	-100.0%
SMALL EQUIP. NONCAP	410	29,702	38,922	34,229	35,000	35,000	38,500	38,500	38,500	10.0%
MEMBERSHIPS & SUBSCRPITIONS	415	1,034	1,030	872	3,120	3,120	3,120	3,120	3,120	0.0%
TELEPHONE	420	10,537	3,559	3,707	7,000	7,000	4,700	4,700	4,700	-32.9%
travel & transportation	425	133,425	98,578	79,906	135,000	205,000	155,000	155,000	155,000	14.8%
VEHICLE MAINTENANCE	440	31,456	39,447	31,791	40,000	84,663	35,000	35,000	35,000	-12.5%
WATER & SEWER	455	285	921	1,071	850	850	850	850	850	0.0%
DEPRECIATION EXPENSE TOTAL NON PERSONNEL EXPENDITURES	901	60,692 <b>352,058</b>	0 <b>272,967</b>	0 <b>248,382</b>	0 <b>330,840</b>	0 <b>446,503</b>	0 <b>333,715</b>	0 <b>333,715</b>	0 <b>333,715</b>	0.0%
						440,300	000,710		000,713	
CAPITAL OUTLAY										
CAPITAL OUTLAY-MACH. & EQUIP.	216	-2	0	20,000	0	0	0	0	0	0.0%
TOTAL CAPITAL OUTLAY		-2	0	20,000	0	0	0	0	0	0.0%
DEBT SERVICE										
CAPITAL LEASE PAYMENTS	221	0	84,737	132,970	135,656	135,656	138,397	138,397	138,397	2.0%
INTEREST EXPENSE	906	7,889	7,057	8,222	5,536	5,536	2,795	2,795	2,795	-49.5%
TOTAL DEBT SERVICE		7,889	91,794	141,192	141,192	141,192	141,192	141,192	141,192	0.0%
TOTAL EXPENDITURES		2,079,615	2,228,761	2,232,273	2,188,757	3,162,629	2,484,255	2,485,040	2,485,040	13.5%
TRANSFERS IN/(OUT)										
	0001150	92,000	100,000	401,302	257,273	257,273	257,181	257,181	257,181	0.0%
	20,311.50			.0.,002	_0,,_,0			_0,,.01	20,,.01	
TRANSFER IN FROM GENERAL FUND TRANSFER TO GENERAL FUND	2031150 2097422	0 92,000	0	0 <b>401,302</b>	0 <b>257,273</b>	-250,000 <b>7,273</b>	0 <b>257,181</b>	0 <b>257,181</b>	0 <b>257,181</b>	0.0% <b>0.0%</b>
TRANSFER IN FROM GENERAL FUND	2097422	0	0							

## CAMP WILLIAMS

## Budget Detail Revenue

#### Camp Williams Contract \$622,154

The Camp Williams Program is funded by the Utah National Guard (UNG). The money is allocated for the following uses:

- \$554,304 is allocated for personnel costs
- \$67,850 is allocated for equipment, facilities, vehicle repair, and maintenance

Note: the agreement with Camp Williams allows for an optional annual extension of the season for October results in additional revenue of \$42,448. Estimated revenue assumes that UNG will exercise the extension option.

#### Wildland Reimbursements \$15,000

Camp Williams collaborates with the UFA Wildland Division to provide detail firefighters to Engine 301, Engine 302, the Salt Lake 1 Initial Attack Hand Crew and single resource deployments. UFA Wildland reimburses these costs that are incurred outside of the Camp Williams program. For the 2021 season, Camp Williams has an expected revenue \$15,000. This amount may fluctuate as it correlates with the severity of the wildland fire season. This amount is not included as part of the contract and will help cover most of the Cost of the Assistant Fire Management Officerposition.

#### Personnel

Personnel costs are broken down in the following manner:

- \$126,505 is allocated for one full-time Captain to function as the Fire Management Officer (FMO)
- \$41,433 is allocated for the Assistant Fire Management Officer (AFMO) from mid-April to October
- \$16,119 (10%) is allocated for the Division Chief to cover costs associated with program oversight
- \$189,994 is allocated for twelve seasonal employees to work between the May 1 and October 31
  each year. This provides the Camp Williams program on-site wildfire fire coverage for the summer
  months. The program is staffed ten hours per day, seven days a week. The Utah National Guard has
  also built in provisions to extend the season as conditions warrant

#### Transfer of Firefighter Specialist from Emergency Operations \$41,433

Emergency Operations will transfer one Firefighter for the Wildland season to fill the Assistant FMO position for Camp Williams. Operations will retain the full FTE year-round with Camp Williams picking up the cost of FTE during the season.

#### Overtime \$115,000

Overtime includes hours as needed for fire response on Camp Williams and for surrounding areas. Overtime may also be accumulated during stand by times to support high fire risk training conducted by Military personnel, during Red Flag warnings, and during possible lightning activity.

#### Standby Leave/Pay funding for on-call status as stated by the Camp Williams Contract \$20,100

UFA policy Volume 1, Chapter 3, Section 6205 Standby Leave/Pay recognizes the importance of supporting mission critical services outside of normal business hours. In order to provide these services, employees are required to be on-call from time to time as part of their regular work duties. This requirement places limitations on employees required to be on-call and will provide standby leave/pay as additional compensation. Per the contract with Camp Williams, UFA is required to provide an on-call individual to operate as Incident Commander Type 4 (ICT4) 24 hours/day, 365 days/year.

# CAMP WILLIAMS

### Appropriation of/Contribution to Net Assets

Camp Williams plans to set aside any extra revenue as well as funds from under expend for the future capital purchases. The Division will maintain a minimum 10% fund balance for Camp Williams moving forward. Funds that are above the 10% minimum fund balance will be used for vehicle and equipment replacement.

As of June 30, 2020, net assets related to Camp Williams were \$211,813 (33% of total budgeted expenses). The program plans to utilize (appropriate) \$8,510 of net assets to help the replace a vehicle (details provided below).

### Capital Assets

#### Assistant Fire Management Officer (AFMO) Vehicle \$46,000

The AFMO Vehicle (DW1401) is due to be replaced in FY21/22. This vehicle currently has over 130,000 miles and has endured heavy wear and tear due to the terrain and nature of the work at Camp Williams. We will be utilizing this vehicle for much of the 2021 fire season and will be replacing it during the off-season. This one-ton diesel truck will be replaced with a smaller half-ton gasoline vehicle that will meet the needs of the mission at Camp Williams.

Non-Personnel Detail by Account

Account	Description		Account Total
20-85-207	AWARDS AND BENEFITS		\$500
	End of season banquet and plaques		
20-85-215	BOOKS AND PUBLICATIONS		\$200
	Training materials for seasonal training		
20-85-219	CLOTHING PROVISIONS		\$6,000
	Attire for seasonal positions (t- shirts, cold weather clothing, belts, hats)	3,000	
	PPE (Nomex shirts, pants, brush gear, helmets, eye protection, gloves)	3,000	
20-85-220	COMMUNICATION EQUIPMENT		\$500
	Cellphone replacement		
20-85-230	COMPUTER LINES		\$2,400
	Internet service at Station 127		
20-85-250	EDUCATION, TRAINING, CERTIFICATION		\$1,500
	Course registration for Engine Operator class (2)	1,000	
	Commercial Driver License (CDL) testing	500	
20-85-260	FOOD PROVISIONS		\$200
	Meals for personnel during extended fire operations		
20-85-265	GASOLINE, DIESEL, OIL & GREASE		\$10,000
	Fuel for engines, command vehicles and small		
20-85-305	MAINT. OF MACHINERY AND EQUIPMENT		\$2,000
	Maintenance of Bendix King VHF Radios	1,500	
	Maintenance of small equipment	500	
	Spot free water tank exchange	500	

Budget prepared by Division Chief Anthony Widdison

# CAMP WILLIAMS

Account	Description		Account Total
20-85-315	MAINTENANCE OF BUILDINGS & GROUNDS		\$500
	Maintenance and repair of station		
20-85-335	MEDICAL SUPPLIES		\$1,000
	Medical supplies for crew		
20-85-345	OFFICE SUPPLIES		\$500
	Miscellaneous office supplies		•
20-85-350	PROFESSIONAL FEES		\$500
	Personal history questionnaires for seasonal hires (12)		
20-85-380	PHYSICAL EXAMS		\$2,300
	New hire physical exams and drug testing		
20-85-410	SMALL EQUIPMENT NONCAP		\$20,000
	New hose, appliances and fittings for engines	5,000	
	Line gear, helmets	2,500	
	Hand tools, chainsaws, chainsaw supplies	3,000	
	Miscellaneous small equipment (headlamps, line gear		
	items, burn equipment, camping gear etc.)	9,500	
20-85-415	MEMBERSHIPS & SUBSCRIPTIONS		\$800
	Membership to Fallen Firefighter Foundation (12 @\$52)	624	
	Mapping subscriptions	176	
20-85-420	TELEPHONE		\$1,500
	Mobile data and cellular service (phones, tablets & hotspots)		
20-85-425	TRAVEL AND TRANSPORTATION		\$500
	Travel for training/conferences		
20-85-440	VEHICLE MAINTENANCE		\$15,000
	Maintenance and repair for Camp Williams fleet		

PROJECTED BEGINNING NET ASSETS  REVENUE  CAMP WILLIAMS CONTRACT WILDLAND REIMBURSEMENTS  TOTAL REVENUE  PERSONNEL EXPENDITURES  SALARIES  OVERTIME	2031900 2031100 100 120	ACTUAL FY17-18 Camp Will 85 529,313 190,990 720,303	ACTUAL FY18-19 Camp Will 85 593,480 100,018 693,498	ACTUAL FY19-20 Camp Will 85 605,922 23,937	BEGINNING FY20-21 Camp Will 85	FINAL FY20-21 Camp Will 85	PROPOSED FY21-22 Camp Will 85 310,000	TENTATIVE FY21-22 Camp Will 85	ADOPTED FY21-22 Camp Will 85	BEGINNING FY20 to FY21 BUDGET
REVENUE CAMP WILLIAMS CONTRACT WILDLAND REIMBURSEMENTS TOTAL REVENUE PERSONNEL EXPENDITURES SALARIES OVERTIME	2031100 100 120	529,313 190,990 <b>720,303</b>	593,480 100,018	605,922	Camp Will 85	Camp Will 85			Camp Will 85	BUDGET
REVENUE CAMP WILLIAMS CONTRACT WILDLAND REIMBURSEMENTS TOTAL REVENUE PERSONNEL EXPENDITURES SALARIES OVERTIME	2031100 100 120	190,990 <b>720,303</b>	100,018				310 000			
CAMP WILLIAMS CONTRACT WILDLAND REIMBURSEMENTS TOTAL REVENUE  PERSONNEL EXPENDITURES SALARIES OVERTIME	2031100 100 120	190,990 <b>720,303</b>	100,018				010,000	310,000	310,000	
CAMP WILLIAMS CONTRACT WILDLAND REIMBURSEMENTS TOTAL REVENUE  PERSONNEL EXPENDITURES SALARIES OVERTIME	2031100 100 120	190,990 <b>720,303</b>	100,018						1	
WILDLAND REIMBURSEMENTS TOTAL REVENUE  PERSONNEL EXPENDITURES SALARIES OVERTIME	2031100 100 120	190,990 <b>720,303</b>	100,018		618,165	618,165	622,154	622,154	622,154	0.6%
TOTAL REVENUE  PERSONNEL EXPENDITURES  SALARIES  OVERTIME	100 120	720,303		20,707	32,000	91,314	15,000	15,000	15,000	-53.1%
PERSONNEL EXPENDITURES SALARIES OVERTIME	120			629,859	650,165	709,479	637,154	637,154	637,154	-2.0%
SALARIES OVERTIME	120		1	027,037	030,103	707,477	007,104	007,104	007,104	-2.0/0
OVERTIME	120		***************************************	***************************************	***************************************	***************************************	***************************************	***************************************	1	***************************************
		301,718	299,514	297,383	315,881	318,168	308,828	308,828	308,828	-2.2%
		118,874	131,034	62,709	115,000	115,000	115,000	115,000	115,000	0.0%
STANDBY PAY	129	0	0	0	18,449	18,449	19,373	19,373	19,373	5.0%
OTHER EMPLOYEE BENEFITS	130	59,053	0	0	0	0	0	0	0	0.0%
HEALTH AND DENTAL INSURANCE	132	0	13,444	3,764	9,889	9,889	9,515	9,515	9,515	-3.8%
RETIREMENT CONTRIBUTION	133	0	27,223	28,621	29,127	29,675	30,766	30,766	30,766	5.6%
PAYROLL TAX	134	0	25,083	18,542	25,238	25,271	24,256	24,256	24,256	-3.9%
WORKERS COMP	135	10,737	9,822	7,991	11,209	11,259	10,172	10,172	10,172	-9.3%
VEBA CONTRIBUTION	136	0	0	0	0	0	2,010	2,010	2,010	100.0%
UNIFORM ALLOWANCE	140	840	1,330	1,306	1,344	1,344	1,344	1,344	1,344	0.0%
UNEMPLOYMENT INSURANCE	145	17,165	20,671	7,272	12,500	12,500	12,500	12,500	12,500	0.0%
TOTAL PERSONNEL EXPENDITURES		508,387	528,121	427,588	538,637	541,555	533,764	533,764	533,764	-0.9%
NON PERSONNEL EXPENDITURES									1	
AWARDS & BANQUET	207	0	0	0	500	500	500	500	500	0.0%
BOOKS & PUBLICATIONS	215	63	0	278	200	200	200	200	200	0.0%
CLOTHING PROVISIONS	219	9,883	6,868	3,436	9,000	9,000	6,000	6,000	6,000	-33.3%
COMMUNICATION EQUIP NONCAP	220	0	0	230	15,000	15,000	500	500	500	-96.7%
COMPUTER COMPONENTS	225	0	3,831	1,699	0	0	0	0	0	0.0%
COMPUTER LINES	230	0	0	2,388	0	0	2,400	2,400	2,400	100.0%
EDUCATION, TRAINING & CERT	250	0	480	315	500	500	1,500	1,500	1,500	200.0%
FOOD PROVISIONS	260	72	106	1,175	1,000	1,000	200	200	200	-80.0%
GASOLINE, DIESEL, OIL & GREASE	265	519	12,068	8,817	15,000	15,000	10,000	10,000	10,000	-33.3%
MAINT. OF MACHINERY & EQUIPMENT	305	0	0	0	500	500	2,000	2,000	2,000	300.0%
MAINT. OF BLDGS & GROUNDS	315	110	0	337	1,000	1,000	500	500	500	-50.0%
MEDICAL SUPPLIES	335	0	0	0	500	500	1,000	1,000	1,000	100.0%
OFFICE SUPPLIES	345	300	218	87	500	500	500	500	500	0.0%
PROFESSIONAL FEES	350	14	0	0	500	500	500	500	500	0.0%
PHYSICAL EXAMS	380	0	0	0	2,300	2,300	2,300	2,300	2,300	0.0%
SMALL EQUIP. NONCAP	410	31,933	12,778	10,322	28,700	28,700	20,000	20,000	20,000	-30.3%
MEMBERSHIPS & SUBSCRIPTIONS	415	388	213	199	400	400	800	800	800	100.0%
TELEPHONE	420	0	651	660	2,400	2,400	1,500	1,500	1,500	-37.5%
TRAVEL & TRANSPORTATION	425	4,286	895	0	1,000	1,000	500	500	500	-50.0%
VEHICLE MAINTENANCE TOTAL NON PERSONNEL EXPENDITURES	440	8,860	25,492	4,569	21,000 <b>100,000</b>	21,000	15,000	15,000	15,000 <b>65,900</b>	-28.6%
IOIAL NON PERSONNEL EXPENDITURES		56,428	63,600	34,512	100,000	100,000	65,900	65,900	65,700	-34.1%
CAPITAL OUTLAY										
CAPITAL OUTLAY - MACH & EQUIP	216	0	57,726	0	0	0	46,000	46,000	46,000	100.0%
DEBT SERVICE										
CAPITAL LEASE PAYMENTS	221	65,887	0	0	0	0	0	0	0	0.0%
INTEREST EXPENSE	277	1,601	0	0	0	0	0	0	0	0.0%
TOTAL DEBT SERVICE		67,488	0	0	0	0	0	0	0	0.0%
CONTRIBUTION TO FUND BALANCE	NEW	0	0	0	0	0	0	0	0	0.0%
TOTAL EXPENDITURES		632,303	649,447	462,100	638,637	641,555	645,664	645,664	645,664	1.1%
NET EFFECT ON UFA WILDLAND FUND BUDG	SFT	88,000	44,051	167,759	11,528	67,924	-8,510	-8,510	-8,510	-173.8%
PROJECTED ENDING NET ASSETS	/L1	00,000	44,031	107,737	11,320	07,724	301,490	301,490	301,490	-1/5.0/8

## **SUPPORT SERVICES**



### **Dominic Burchett, Assistant Chief**

Dominic began his fire service career in 1997. After 4 years working as a wildland firefighter, Forest Service Hotshot and part-time firefighter he was hired as a full-time structural firefighter with Salt Lake County in 2001.

During his career he has served as Wildland Specialist, paramedic, Station Captain, Training Captain, Part-Time Staffing Captain, Wildland Division Chief and was promoted to Assistant Chief in May of 2020.

Dominic holds a Bachelor's degree in Sociology from the University of Utah and has been a paramedic since 2007. He is also certified in various wildland overhead positions.

Dominic was born and raised in Utah. He enjoys spending time in the outdoors and traveling with his wife Jillian and their five children. He is a small business owner and five-time Ironman finisher.

#### SUPPORT SERVICES DIVISIONS:

- Logistics
- Information Technology
- Fire Prevention
- Special Enforcement

## Statement of Purpose and Services Provided

The mission of the Logistics division is to provide Unified Fire Authority personnel with unmatched safety by providing, for the greatest value; the best apparatus, tools, protective equipment, facilities, materials and supplies available; so, they can perform to their maximum levels while protecting the lives and property of the citizens we serve. Logistics provides the following services:

<u>Facilities Section</u>: Provides utilities, maintenance and repair services for 25 UFA fire stations, Fire Training, Logistics Warehouse, Emergency Operations Center (55% of utilities cost provided by logistics) and real property. The facilities section is responsible for:

- Inspection and preventative maintenance efforts, including improving overall energy efficiency within facilities and equipment
- Supervision of renovation/remodel projects of existing UFA facilities
- Planning, design, and supervision of new construction projects

<u>Fleet Section</u>: Provides a full range of maintenance, services and repairs for 329 UFA light fleet vehicles, fire apparatus, heavy haul tractor/trailers, ATV/UTVs, trailers and powered equipment (forklifts, self-propelled articulating boom, self-propelled aerial work platform). The fleet section is responsible for:

- Delivering preventative and corrective maintenance services
- Mobile field repair
- Emergency apparatus and light fleet specifications
- Standardized vehicle setup
- Computerized fleet data management
- Annual testing and certification performed on aerial devices, fire pumps and vehicle safety/emissions

<u>Supply Section</u>: Provides centralized procurement, warehousing and distribution of essential equipment and supplies to all UFA members, fire stations and facilities. The supply section is responsible for:

- Personal protective equipment, self-contained breathing apparatus, hose, tool and equipment specification and purchasing
- Annual testing and certification of SCBA masks, SCBA packs, and breathing air compressors
- Annual testing and certification of fire hose and ground ladders
- Repairing damaged or inoperable equipment and management of surplus property
- Identifying and initiating programs to streamline ordering and delivery processes and improve inventory/asset tracking accuracy and accountability

### Division Manager Budget Message

We have prepared our FY21/22 budget with the priorities and resources necessary to accomplish our mission. Our budget maintains, and in a few areas enhances, the current level of service provided by the Logistics Division. Our budget has been trimmed to reflect our efforts to define, value, and reduce the cost of support services in Logistics Division.

In July 2020, Unified Fire Service Area (UFSA), in conjunction with UFA, kicked off a station construction project that will add one new fire station (Eagle Mountain Station 253) and replace four existing fire stations (Magna Station 102, Millcreek Station 112, Midvale Station 125, Eagle Mountain Station 251). The project is well under way with a project management firm and architectural firms providing design services. In addition to these five stations, UFA will be working with Herriman City on the replacement of Herriman Station 103.

As part of this project, UFSA purchased a residential home in Millcreek City to serve as a temporary fire station allowing the fire crew to remain in their first-due service area while Millcreek Station 112 is rebuilt. UFA will be responsible for furniture, fixtures, and equipment (FFE) in the temporary station. The need for FFE for the temporary fire station will have the following impact our FY21/22 budget: \$25,000.

#### On-Scene Firefighter Turnout/PPE Exchange Program \$524,100 (one-time use of fund balance)

Providing for Firefighter health and safety is a primary goal for Logistics Division. Our new fire station designs and new apparatus specifications are focused on finding ways to address firefighter health and safety concerns by reducing firefighter exposure to possible carcinogens and other harmful agents. A key component of firefighter health and safety is the Clean Cab Concept. Clean Cab Concept in fire apparatus is a strategy that minimizes to the greatest degree possible the fireground contaminants that enter the crew cab. Clean Cab concept is recognized as a best practice for reducing firefighter risk of exposure to harmful chemicals and carcinogens. Several clean cab considerations are addressed in our FY 21/22 apparatus specifications: removable/washable seat materials, easy to clean interior cab finishes, filtered ventilation systems and warm water outlets for post incident decontamination of firefighters. A vital component of the Clean Cab Concept is not allowing contaminated turnouts/PPE in the cab of the apparatus.

To support this vital component of the Clean Cab Concept Logistics Division, we propose an on-scene firefighter turnout and PPE exchange program. This program would exchange a clean set of backup turnouts and related PPE for a set of contaminated turnouts and PPE while crews are still on the scene of an emergency incident. This would allow firefighters to return to service with a set of clean turnouts in the cab of their apparatus post-fire. The contaminated turnouts would be properly bagged/tagged and transported to a UFA facility for advanced cleaning prior to returning the turnouts to the firefighter. Benefits of this on-scene exchange are the following:

- Elimination of the need to store contaminated firefighter turnouts in the crew cab, considerably reducing firefighter exposure to potentially harmful chemicals and carcinogens
- Allows firefighters to return to service with clean turnouts and PPE that can be safely stored in the crew cab
- Allows firefighters to don clean turnouts prior to responding to a fire or emergency call and wear their turnouts while inside the crew cab without risk of exposure to harmful chemicals and carcinogens
  - o Firefighters arriving on a fire scene with turnouts donned greatly enhances their ability to quickly address emergent life safety and property conservation issues
- Ensures firefighter turnouts are cleaned and inspected on a more regular basis allowing UFA to meet NFPA 1851 Standard for Selection, Care and Maintenance PPE Ensembles listed below:
  - Upon exposure to products of combustion, firefighter turnouts and PPE must be washed
  - Cleaning of turnouts is required every six months at a minimum

We propose the use of one-time fund balance to purchase the following PPE and equipment to implement this program:

- 100 Additional Sets of Firefighter Turnouts \$293,600: this quantity will augment stock of "backup" turnouts by replacing current front-line turnouts prior to their expiration dates. All turnouts with remaining service life will serve as "backup" turnouts.
- 750 Particulate Blocking (PB) Firefighting Hoods \$96,000:
  - Improves firefighter health/safety by providing a particulate blocking hood that meets the NFPA 1971 requirement that hoods block at least 90% or more of the particulates from 0.1 to 1.0 microns protecting the wearer from fireground carcinogens and other contaminants
  - Current hoods do little to prevent contaminated particulates from penetrating the fabric exposing the wearer to these contaminates via skin absorption
  - o This quantity provides one PB hood for each firefighter and 250 backup hoods available to support the clean for dirty on-scene turnout and PPE exchange

- 400 Phenix Structural Firefighting Helmets \$92,000:
  - With the support of Operations Division, Logistics began purchasing the Phenix First Due helmet in FY20/21 within our normal operating budget. The transition to a single brand/style in one of three colors (white/red/yellow) allows us to reduce stock on hand, compared to the multiple brands/styles we were supporting in the past
  - This project initially intended to be phased-in; we are now requesting full replacement. Completion of this helmet replacement will allow us to stock one style of helmet and helmet shroud to support the on-scene turnout exchange program.
  - 250 Structural Firefighting Helmet Shrouds \$7,500: this quantity provides logistics with sufficient standardized backup shrouds to support the clean for dirty on-scene turnout and PPE exchange
  - 500 pair Structural Firefighting Gloves \$35,000: this quantity provides each firefighter a backup pair of gloves to support the clean for dirty on-scene turnout and PPE exchange

#### Fleet Mechanic Pay Restructure \$16,329

Logistics Division is proposing the implementation of an Emergency Vehicle Technician (EVT) certification program for our fleet mechanics in FY 21/22. The financial impact to the FY21/22 budget is \$16,329. Implementation of the EVT Certification program is necessary to achieve the following goals:

- Provide UFA with fleet mechanics that meet NFPA 1071 Standard for EVT Professional Qualifications
- Attract and retain EVT mechanics certified in fire apparatus and ambulance maintenance/repair

#### Upgrade of Supply Manager position \$19,421

Logistics Division is proposing to upgrade the Supply Manager position from firefighter specialist to Staff Captain level.

Details regarding these two requests are included in the Personnel section of the Logistics Division Budget.

#### Transfer of Communications from Logistics to Information Technology

The FY21/22 Logistics Division budget reflects the reassignment of UFA Communications from the Logistics Division to the Information Technology Division. Three full-time staff members (Communications Supervisor, Communications Specialist, Administrative Coordinator) as well as non-personnel funding related to Communications have been transferred to Information Technology (IT) from Logistics. Personnel costs transferring to IT total \$349,279 (including salary, overtime, standby pay, and benefits). Non-personnel transfers are as follows:

GL#	Description	Amount
10-98-219	Clothing Provisions: Comms staff (2), Office Staff (1)	\$750
10-98-220*	Comms Equipment Non-Capital	84,500
10-98-230*	Computer Lines	201,750
10-98-235	Computer Software Non-Capital: MDM/Radio programming	7,000
10-98-250	Education, Training, Certification	3,000
10-98-275	Identification Supplies: ID card printer and supplies	1,500
	Maintenance of Machinery & Equipment: Radio & headset repair and	
10-98-305	parts	10,000
	Maintenance of Buildings and Grounds: Fire Station fixed communications	
10-98-315	equipment service and repair	15,000
10-98-340	Miscellaneous Rental: high lift rental/UCA Lease	6,000
	Professional Fees: Radio licensing, tower maintenance, Avaya phone	
10-98-350	system - Converge 1	43,000
10-98-410	Small Equipment: Radio chargers, batteries, cell phone accessories	18,000
10-98-415	Memberships and Subscriptions	650
10-98-420*	Telephone	77,500
10-98-421*	Telephone Cellular	200,300
	Non-Personnel Total	\$668,950

\*Entire GL transferred from Logistics to Information Technology

#### Uniform Jackets \$22,500 (One-time use of fund balance)

During FY20/21, our coat vendor went out of business and left members with unfilled orders. The decision was made to move to a new coat vendor (Skaggs). This will provide a one-stop-shop for all our uniforms. Members will be sized for the coats and given \$50 to go towards the purchase of new coats. Members will pay the additional difference through payroll deduction.

#### City & Township Patches Project \$25,000 (One-time use of fund balance)

Providing meaningful community and partner involvement is a key UFA initiative. It is our goal to act and be perceived as the local fire department for each community we serve. To support this initiative, Logistics Division is proposing a City/Township Patch project. This project would replace one of the two UFA patches on the shoulder of the Class B firefighter uniform shirt with a patch displaying the community name and logo. The patch will be attached to the uniform shirt by velcro, allowing firefighters to change city/township patches any time they rove to a station in a new community.

#### Other Budget Adjustments

Logistics FY21/22 budget reflects the adjusted cost share for the Emergency Operations Center between UFA and Salt Lake County Emergency Management. UFA share has reduced from 60% to 55%. The following amounts reflect reductions realized due to the percentage adjustment:

- 10-98-270 Heat and Fuel \$1,000
- 10-98-280 Janitorial \$2,000
- 10-98-295 Light and Power \$6,000

- 10-98-400 Sanitation \$250
- 10-98-455 Water and Sewer \$400

#### For Future Budget Consideration

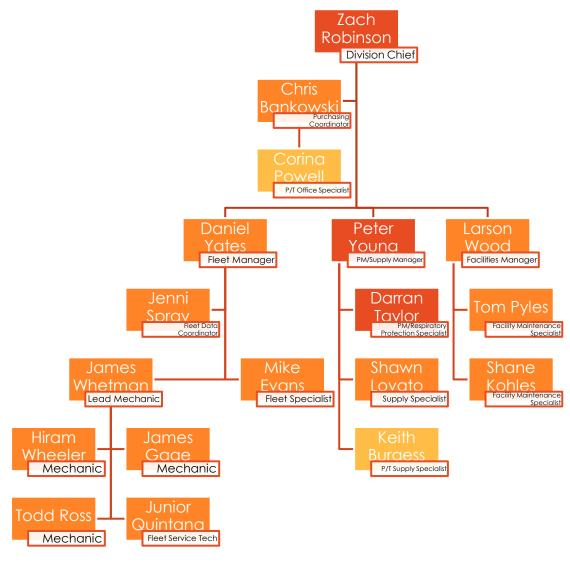
Another critical component of the Clean Cab Concept is the reduction of airborne contaminates in the crew cab. Firefighters experience very high levels of exposure to harmful contaminants on the fireground. Due to this, even the most diligent crews will only be able to reduce, not eliminate, potentially harmful contaminants from entering the crew cab. The Rosenbauer In-Cab CleanAir system functions in a manner very similar to our AirMation Apparatus Bay Clean Air Systems installed in station bays. The system utilizes two types of filters. First, a MERV-15 filter traps particulate such as soot; second, an activated charcoal filter changes the chemistry of any volatile organic compounds (VOCs) present into a benign gas. The CleanAir system actively scrubs the air in the cab of the apparatus in 20-minute intervals. Studies show an 85% effective rate in the removal of VOCs each operational interval. The Rosenbauer CleanAir system has been included in the specifications for future apparatus.

Given that the Rosenbauer CleanAir Recirculation Air Scrubber Systems perform effectively in our new apparatus, Logistics Division will include a proposal in our FY22/23 budget to retrofit our thirteen existing Rosenbauer Fire Apparatus (listed below) with the CleanAir System to provide this additional level of protection to even more UFA firefighters. This future proposal will not impact the FY21/22 budget.

- In-Cab Air Scrubber System retrofit into existing Rosenbauer apparatus (13): \$45,000
  - Type I Fire Engines (4)
  - o Tractor Drawn Aerials (5)
  - Type I/III Timberwolf Fire Engines (4)

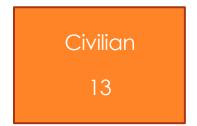
Note: Installation of the CleanAir System for existing non-Rosenbauer apparatus will be evaluated and requested as determined necessary

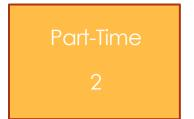
## Organizational Structure



## Staffing (FTEs)







### Performance Measures

- 100% of firefighter turnout ensembles assigned to personnel meet NFPA requirements
- Preventative maintenance services completed on 100% of fire apparatus within 30 engine hours of the scheduled service interval
- Aerial Certification completed on 100% of UFA aerial apparatus
- Annual Pump testing completed on 100% of UFA heavy apparatus
- Preventative maintenance completed on 100% of all fire station/facility bay doors
- Preventative maintenance completed on 100% of all fire station/facility HVAC systems
- Level 1 Load Bank Testing completed on 33% of all fire station and/facility emergency power generators
- Preventative maintenance completed on 33% of all fire station/facility sand and grease traps
- Preventative maintenance completed on 100% of fire station/facility landscape sprinkler systems

Annual Expenses	FY16/17	FY17/18	FY18/19	FY19/20	FY20/21
Facility Maintenance 10-98-315	\$105,652	\$252,949	\$178,903	\$188,843	\$215,000*
Light & Power: all fire stations and facilities					
10-98-295	\$345,001	\$286,854	\$272,602	\$272,287	\$275,000*
Fleet Maintenance 10-98-440	\$870,180	\$658,316	\$770,167	\$643,827	\$770,000*

<sup>\*</sup>Estimated total through remainder of FY

Preventative Maintenance services completed within the scheduled service period (300 engine hours)	Within interval	0-30 hours	31-60 hours	61-90 hours	91+ hours
FY18/19 Heavy Fleet PM Services	86%	0%	3.5%	2%	8.5%
FY19/20 Heavy Fleet PM Services	90%	5%	1.7%	1.7%	1.7%
FY 20/21 Heavy Fleet PM Services	97%	3%	0%	0%	0%

Based on 60 heavy fleet vehicles

## FY20/21 Accomplishments

- UFSA was awarded two FEMA Pre-Disaster Mitigation grants for \$1,945,147 (75% of total project cost) for Structural and Non-Structural seismic upgrades of 20 UFA Fire Stations and \$114,558 (75% of total project cost) for installation of emergency backup generators at UFA Fire Stations 103, 107 and 113
- Kicked off new UFSA fire station construction project that will replace four existing fire stations (102, 112, 125 and 251) and add station 253 in Eagle Mountain (UFSA)
- Located, purchased, and remodeled a residential home in Millcreek to utilize as a temporary fire station to allow the crew to remain in their first-due response area while fire station 112 is demolished and rebuilt (UFSA)
- Completed LED lighting retrofit projects at stations 106, 107, 118, 126 and 252
- Completed our Overhead Door Safety Project. Safety sensors were installed on 28 overhead doors, 100% of UFA overhead doors are now outfitted with this safety device
- Completed Station Alerting System upgrades at Eagle Mountain Station's 251 and 252
- Sourced and maintained sufficient medical supplies and personal protective gear for COVID
  response despite severe supply chain stress to provide for the citizens we responded on and our
  front-line firefighters and EMS employees
- Replaced 30 sets of firefighter turnouts nearing the end of service life per NFPA 1851
- Completed department wide firehose and ground ladder testing
- Developed an Emergency Vehicle Technician (EVT) training and certification program for all UFA fleet mechanics

- Completed the following building and grounds maintenance projects at UFA facilities:
  - o Funded by UFA
    - Installation of filtered water and ice machines in the crew quarters of every UFA Fire Station,
       Fire Training and the Logistics Warehouse (UFA)
    - Landscape updates at Station 116 and the logistics warehouse (UFA)
  - o Funded by UFSA or Salt Lake
    - Parking lot replacement at Stations 115 and 116 (UFSA, SLCo)
    - Hot water and fire sprinkler re-pipe at Station 121 (UFSA)
    - Kitchen, dorm, and bathroom remodel at Station 252 (UFSA)
    - Kitchen remodel and window replacement at Station 115 (UFSA)
    - Water heater replacement Station 106 (UFSA)
    - Sound deadening project and apparatus bay window tint at Station 117 (UFSA)
- Sold nine surplus fleet vehicles/trailers for a total of \$183,760
- Established our fleet shop as an authorized Rosenbauer warranty repair facility. Enabling UFA to perform our own warranty repair work and be reimbursed for associated labor, parts and shop supply costs
- Completed Aerial ladder testing and certification on all front line and reserve ladder units

### FY21/22 Action Items

- Design and implement a Clean Turnout Program to meet NFPA 1851 and reduce firefighter exposure to harmful contaminates (Goal 5)
- Implement our Emergency Vehicle Technician (EVT) certification program. Providing opportunity for all fleet mechanics to obtain Level I, II and III Fire Apparatus and Ambulance EVT certifications (Goal 4)
- Continue work on our Fire Station seismic upgrade project consisting of structural retrofits at five fire stations and non-structural retrofits at twenty fire stations (Initiative 2)
- Spec and install emergency generators at Stations 103, 107 and 113 (Initiative 2)
- Relocate staff from current Station 102 to Station 111 and staff from current Station 112 to the Millcreek temporary fire station while the existing stations are being rebuilt (Goal 1)
- Begin construction of the five new fire stations currently in the design process (Initiative 2)
- Upgrade all firefighter hoods from the current knit hood utilized to a particulate blocking hood to protect firefighters from harmful contaminates found on the fireground (Goal 5)
- Reduce fire apparatus out of service time and reduce after-hours callbacks for emergency service
  by completing apparatus preventative maintenance services within 0-30 engine hours of the
  scheduled service interval (300 engine hours) (Goal 1)
- Expand our PM due notification and maintenance and repair cost tracking in our UpKeep Maintenance Management system for all facility related equipment (Goal 1)
- Implement small engine and equipment preventative maintenance program (Initiative 2)
- Continue evaluating and improving station/facility exterior appearance and landscapes (Goal 1)

## **Budget Detail**

#### Revenue

#### **Ambulance Service Fees \$154,500**

As detailed in section 6 of the budget, UFA receives payments for ambulance transports performed by our staff. The portion of these fees related to Logistics covers 30% of total budgeted medical supplies cost.

#### Contributions from UFSA \$166,355

UFA provides management services to its member, UFSA. The portion of these fees related to Logistics covers for time worked on UFSA's behalf by the Facilities and support staff.

#### Sale of Materials (Uniform Jackets) \$22,500

During FY20/21, our coat vendor went out of business and left members with unfilled orders. The decision was made to move to a new coat vendor (Skaggs). Members will be sized for the coats and given a \$50 allowance towards the purchase of new coats. Members will pay the additional difference through payroll deduction. This revenue reflects the employee portion reimbursed to UFA and offsets the one-time use of fund balance.

#### Insurance Reimbursement \$24,000

Reimbursements from insurance providers for vehicle accidents and collisions, net of deductible.

#### Personnel

#### Transfer of Three Full-Time Allocations to Information Technology (IT) \$349,279

Funding for three Communications positions will transfer from Logistics to IT to centralize the cost of IT and Communications into the IT division. Total personnel costs related to these positions are:

- Communications Supervisor \$134,167
- Communications Specialist \$109,218
- Administrative Coordinator \$76,648
- Overtime & Standby Pay \$29,246

#### Emergency Vehicle Technician Certification Pay for Fleet Mechanics: \$16,329

Logistics Division is proposing the implementation of an Emergency Vehicle Technician (EVT) certification program for our fleet mechanics in FY 21/22. Implementation of the EVT Certification program is necessary to achieve the following goals:

- Provide UFA with fleet mechanics that meet NFPA 1071 Standard for EVT Professional Qualifications
- Attract and retain EVT mechanics certified in fire apparatus and ambulance maintenance/repair

National Fire Protection Association (NFPA) 1071, Standard for Emergency Vehicle Technician Professional Qualifications, defines the qualifications technicians must have to maintain and repair emergency response vehicles. NFPA 1071 divides technicians into three distinct levels EVT I, II and III (Master). Each EVT level has specific Automotive Service Excellence (ASE) and EVT certification exams linked to it that culminate in a Master Level Technician certification. Our proposal includes pay increases that would take place upon the successful completion and certification as EVT Level I, II and III (Master) in both Fire Apparatus Technician and Ambulance Technician. Fleet mechanics would be responsible to maintain active certifications by recertifying every five years or as required by NFPA 1071 and the EVT Certification Commission.

The proposal below assumes that employees will earn their certifications and move up to the next level of EVT each year. This is an estimate – as it may take an employee longer than a year to earn the certification to move to the next level. Current employees are not required to complete these certification levels. However, completion of Level I EVT mechanic within eighteen months from date of hire will be adopted as a requirement for any fleet mechanic hired on after the implementation date of this proposal.

#### Level I EVT Mechanic:

- Completion of both Level I EVT Fire Apparatus Technician and Ambulance Technician certification tracks
  - o Mechanic: 3% increase to current wage (Up to maximum of range, remains Grade 22)
  - o Lead Mechanic: 3% increase to current wage (Up to maximum of range, remains Grade 25)

#### Level II EVT Mechanic:

- Completion of both Level II EVT Fire Apparatus Technician and Ambulance Technician certification tracks
  - o Mechanic: 5% increase to current wage (Up to maximum of range, steps up to Grade 23)
    - Employee capped at top of range in Grade 22 upon completion of Level II EVT moves to top of range in Grade 23
  - Lead Mechanic: 5% increase to current wage (Up to maximum of range, steps up to Grade 26)
    - Employee capped at top of range in Grade 25 upon completion of Level II EVT moves to top of range in Grade 26

#### Level III EVT Master Mechanic:

- Completion of both Level III EVT (Master) Fire Apparatus Technician and Ambulance Technician certification tracks
  - o Mechanic: 5% increase to current wage (Up to maximum of range, steps up to Grade 24)
    - Employee capped at top of range in Grade 23 upon completion of Level III EVT moves to top of range in Grade 24
    - Job title changes to Master Mechanic
  - Lead Mechanic: 5% increase to current wage (Up to maximum of range, steps up to Grade 27)
    - Employee capped at top of range in Grade 26 upon completion of Level III EVT moves to top of range in Grade 27
    - Job title changes to Lead Master Mechanic

#### EVT Management Track (Fleet Manager Only):

- Completion of EVT Management Track
  - o Fleet Manager: 5% increase to current wage (Up to maximum of range, remains Grade 29)

#### Upgrade of Supply Manager position from firefighter specialist to Staff Captain \$19,421

Supply Manager is a supervisory position within Logistics Division. Two full-time staff members, one part time staff member and light duty staff assigned to logistics report directly to the supply manager. The Supply Manager performs a wide variety of duties oriented towards directing the ordering, receiving and delivery of essential equipment & supplies to UFA personnel, fire stations and associated facilities.

Logistics Division is proposing to upgrade the Supply Manager position from firefighter specialist to Staff Captain level. This position upgrade would provide development and experience for sworn staff members to pursue promotion to Logistics Division Chief. There is currently no pathway for sworn staff within Logistics Division to pursue the Division Chief position.

#### Standby Leave/Pay for Fleet Mechanics \$12,448

Logistics Division requires each of our four fleet mechanics to be on call for one week in a four-week rotation. While on call the mechanics may be required to respond to a situation outside normal work hours as part of their on-call duties. It is expected that the mechanic will respond when called upon to do so. The on-call mechanic must be available 24/7 at the on-call Mechanic phone number. The funds for standby pay would reside in Logistics Division overtime budget.

#### Standby Leave/Pay for Supply/Facilities staff: \$12,105

In November 2018, UFA Policy Volume I, Chapter 3, Section 6205 Standby Leave/Pay was approved recognizing the importance of supporting mission critical services outside of normal business hours. In order to provide these services, employees are required to be on call from time to time as part of their regular work duties. This requirement places limitations on employees required to be on-call and will provide standby leave/pay as additional compensation. The funds for standby leave/pay would reside in Logistics Division overtime budget.

Logistics Division is proposing to require two facilities staff and two supply staff members to be on call for one week in a four-week rotation. While on call these staff members may be required to respond to a situation outside normal work hours as part of their on-call duties. Staff is currently providing this service in a voluntary rotation. As such, staff is not required to answer the on-call phone or respond to a request for support. Upon approval of this request it is expected that the staff members will respond when called upon to do so. The on-call staff member must be available 24/7 at the on-call Logistics phone number.

Logistics Division ability to provide emergency response support to front-line staff is vitally important. Battalion Chiefs functioning as incident commanders (IC) at emergency scenes often require logistical support such as food, fuel, specialized equipment, etc. The IC's ability to coordinate logistical needs by simply contacting on-call logistics staff allows them to focus on directing emergency scene operations while staff fills the requests. Logistics staff is well versed in meeting the support needs of on-scene incident commanders. Staff is also well versed in resolving after-hours and weekend facility emergencies with the ability and equipment necessary to complete in-house emergency repairs and experience to determine when contract vendors are needed to assist with repair/replacement of failed systems.

#### Overtime \$88,000

Logistics Division utilizes overtime line item to pay employees working hours over and above their normal 40-hour workweek. Examples of the use of these funds include after-hours call out for mechanics to respond for emergency repair of front line apparatus, after hours call out for facilities staff to respond on emergency repairs or alarms at fire stations or other support facilities and after hours call outs for supply staff to respond to emergency scenes with food, fuel and specialized equipment necessary for incident stabilization.

### Capital Outlay

Account	Description	Account Total
10-98-216	CAPITAL OUTLAY	\$14,500
	Fitness Equipment: Smith Functional Training System (2) for stations 106 and 121	
10-98-218	CAPITAL FLEET MAINTENANCE	\$70,000
	Major repairs that extend the useful life of fleet vehicles, including: driveline repairs including driveline, yolks, u-joints, gears and axles; engine repairs - cylinder heads, engine rebuilds; fire pump/water tank repairs including pump repair/replacement, tank support replacement; frame repair including broken frame rails; transmission repairs including transmission rebuild or replacement	

## Non-Personnel Detail by Account

Account	Description		Account Total
10-98-210	BEDDING AND LINEN		\$15,000
	Mattresses and mattress covers for stations (65)		•
10-98-215	BOOKS AND PUBLICATIONS		\$500
	Training Manuals and NFPA Standards		•
10-98-219	CLOTHING PROVISIONS (\$6,000 transferred from Fire Training)		\$946,282
	Operations Division uniformed positions attire:		
	PPE, gloves, boots, helmets, helmet shields	35,000	
	PPE cleaning/repair and alterations	25,000	
	Part-time EMS uniforms	15,000	
	Wildland Firefighting coat/pant	3,600	
	Replacement Turnouts and PPE for Fire Training Staff: Firefighter turnouts for training staff (2), training cadre (2), helmets (4), firefighting gloves (6), hoods (6)	8,000	
	New Hire Equipment and PPE: Boots, Gloves, Helmets, and PPE (36 sets @ \$2,160 each)	77,800	
	Firefighter Turnouts: recruits, replacement of expired sets (62)	182,032	
	Mechanics & Fleet Service Tech (5): 10 t-shirts, 2 l/s t-shirts, 1 hoodie, 4 pants, 1 pr boots as needed; jacket at hire, 1 ball cap, 1 beanie Facilities, fleet, & supply specialists (4): 10 t-shirts, 2 l/s t-shirts, 1 hoodie, 4 pants annually; boots as needed, jacket at hire, 1 ball cap, 1 beanie Facility & Fleet Managers (2): 3 shirts, 2 l/s shirts, 1 hoodie, 2 pants annually; boots as needed, jacket at hire, 1 ball cap, 1 beanie Office & Part Time staff (4): 2 shirts annually, 1 sweater, 1 jacket at hire, 1 ball cap, 1 beanie	5,750	
	PROJECT (One-time use of fund balance): City/township patches	25,000	
	PROJECT (One-time use of fund balance): Uniform jackets PROJECT (One-time use of fund balance): Clean/Dirty Turnout and PPE Exchange Program  • Firefighter turnouts (100 sets totaling \$293,600)  • 750 Particulate blocking hoods (\$96,000)  • 400 Structural firefighting helmets (\$92,000)  • 250 Structural firefighting helmet shrouds (\$7,500)  • 500 pair Structural firefighting gloves (\$35,000)	45,000 524,100	
10-98-235	COMPUTER SOFTWARE - NONCAPITAL	1,120	\$8,000
	Lightspeed, Point of sale/ecommerce software	2,500	
	Upkeep CMMS, five user subscriptions	4,500	
	Autel Automotive Scan Tool Software subscription	1,000	
10-98-245	DINING AND KITCHEN SUPPLIES		\$5,000
	Station Dishes, pots, pans, utensils, small appliances, towels		

Account	Description		Account Total
10-98-250	EDUCATION, TRAINING & CERTIFICATION		\$6,000
	Training/Certification for Mechanic staff	3,000	41,000
	Training/Certification for Facilities staff	2,000	
	Software Training for Logistics staff	1,000	
10-98-260	FOOD PROVISIONS		\$24,000
	Water and Gatorade for stations	12,000	•
	Food/beverages for staff deployed on extended incidents	12,000	
10-98-265	GASOLINE, DIESEL, OIL AND GREASE		\$500,000
	Fuel for General Fund fleet	480,000	
	DEF, Oil, and grease purchased for fleet maintenance	20,000	
10-98-270	HEAT AND FUEL		\$119,000
10 70 270	Natural gas and propane for 25 fire stations, 55% of EOC,		ψ117,000
	logistics warehouse and fire training		
10-98-275	IDENTIFICATION SUPPLIES		\$1,500
10-70-273	Par tag and passport supplies	1,500	<b>4</b> 1,000
10-98-280	JANITORIAL SUPPLIES AND SERVICES		\$84,000
10 70 200	Janitorial services for:		<b>40-1,000</b>
	55% of the Emergency Operations Center	26,000	
	76% of Logistics warehouse and 100% of fire training	13,000	
	Cleaning, Janitorial and Laundry supplies for all UFA facilities	45,000	
10-98-295	LIGHT AND POWER		\$274,000
	Power for 25 fire stations, 55% ECC, warehouse, fire training		
10-98-305	MAINTENANCE OF MACHINERY & EQUIPMENT		\$134,000
	Fire Station EPSS Maintenance and Repairs	10,000	-
	Breathing air compressor (12) inspection and air sampling	19,000	
	Fire sprinkler & alarm systems annual inspection/certification	8,000	
	SCBA equipment calibration	7,000	
	Fitness equipment	4,000	
	Hydraulic extrication tool maintenance and repairs	8,000	
	Lawn equipment and small engines	10,000	
	Kitchen appliances	7,500	
	Water/ice and ice machine preventative maintenance,		
	filters, and repairs	5,000	
	Deionized water systems in stations	7,500	
	Fire extinguisher annual re-certification	3,000	
	General equipment maintenance and repairs	7,500	
	Stretcher/Powerload unit preventative maintenance & repair	15,000	
	Powered equipment maintenance, repairs, & certifications (floor scrubber, forklifts, scissor lift, vehicle lifts, etc.)	3,500	
	Fire Training power equipment maintenance including forklifts, telehandler, front loader, haul trailers, mule, ATV)	10,000	
	PROJECT: NFPA110 Level 1 Fire Station emergency power		

# LOGISTICS

Account	Description		Account Total
10-98-315	MAINTENANCE OF BUILDINGS & GROUNDS		\$287,700
	Apparatus bay door service and repair	50,000	•
	Airmation and HVAC systems service and repair	30,000	
	Landscape service/weed abatement	25,000	
	General electrical repairs, rewiring, fixture replacement, LED	-	
	upgrades	25,000	
	General plumbing repairs, drain cleaning, water heater repair/replacement	25,000	
	General building maintenance, inspections, and repairs	55,000	
	Salto System installation, maintenance, and repairs	10,000	
	General maintenance and repairs to Fire training facility	15,000	
	Otis Elevator Preventative Maintenance (Station 117)	2,700	
	PROJECT (One-time use of fund balance): Salto Door Lock with Keypad Access installation at all UFA Fire Stations (25) with one-time fund balance funds	50,000	
10-98-335	MEDICAL SUPPLIES		\$515,000
	Airway	40,000	<b>4</b> 010/000
	Bandaging	4,000	
	Immobilization	40,000	
	Infectious Control	34,000	
	IV Supplies	120,000	
	Medical Oxygen	43,000	
	Medications	104,000	
	Miscellaneous	30,000	
	Zoll	100,000	
10-98-340	MISCELLANEOUS RENTAL		\$3,500
	Load Tester rental for generator maintenance	2,000	
	Compressor rental	500	
	Miscellaneous tool rental	1,000	
10-98-345	OFFICE SUPPLIES		\$12,500
	Office supplies for 25 fire stations and logistics warehouse		, , , , , , , , ,
10-98-350	PROFESSIONAL FEES		\$46,400
	Fire Alarm monitoring	4,600	
	Document shredding	2,000	
	Landfill use	300	
	Sand/oil separator cleanout	5,500	
	Pest control	5,000	
	Annual fire hose and ground ladder testing and certification	25,000	
	Uber/Lyft shuttle service for Logistics staff	4,000	
10-98-365	POSTAGE		\$2,000
10-70-003	Shipping and shipping insurance for communications equipment, equipment requiring manufacturer maintenance or repairs, and miscellaneous postage fees		<b>42,000</b>

# LOGISTICS

Account	Description		Account Total
10-98-370	PRINTING CHARGE		\$1,000
	Printing fees for tactical worksheet and fleet checkoffs		
10-98-400	SANITATION		\$31,750
10 70 400	Trash collection for 25 fire stations, 55% of EOC, logistics warehouse and fire training		ψ01,700
10-98-410	SMALL EQUIPMENT NONCAP		\$312,000
	Tools: firefighting tools, hand tools, power tools	30,000	
	Fire hose and fire hose appliances	30,000	
	SCBA facepiece, mask bags, RIT kits, parts and equipment	35,000	
	Station Furniture and Fixtures	25,000	
	Kitchen appliances, laundry appliances, and ice machines	25,000	
	Fitness equipment for fire stations	10,900	
	Fitness equipment for ECC building (\$5,000 budgeted by EM)	6,100	
	Apparatus/Vehicle striping, lighting, placarding, and fleet- related small equipment items	5,000	
	Small engine and lawn equipment	15,000	
	Station equipment and supplies	75,000	
	Fire Prevention promotional supplies: hats/stickers	15,000	
	Fleet tools and equipment	5,000	
	Logistics equipment and supplies	5,000	
	PROJECT: Storage container for Clean Cab program	5,000	
	PROJECT (One time use of Fund Balance): Furniture, fixtures and equipment (FFE) for temporary fire station #112	25,000	
10-98-415	MEMBERSHIPS AND SUBSCRIPTIONS		\$2,150
	Annual memberships to professional facilities and fleet organizations or renewals of subscriptions/access to reference materials	1,350	• •
	Costco memberships	800	
10-98-440	VEHICLE MAINTENANCE		\$785,000
	Aerial testing/Pump testing/Safety and emissions	40,000	
	Vehicle lighting/siren installation, removal, repair	5,000	
	Maintenance and repairs by vendors	325,000	
	Parts and Shop supplies	225,000	
	Tires/wheels/flat repairs	190,000	
10-98-441	VEHICLE REPAIRS - ACCIDENT		\$50,000
	Vehicle repairs as a result of accidents and collisions		
10-98-455	WATER AND SEWER		\$84,800
	Water and sewer for 25 fire stations, 55% of EOC, logistics warehouse and fire training	_	

				LOGISTIC	S				1	
										% INCREASE
		ACTUAL	ACTUAL	ACTUAL	BEGINNING	FINAL	PROPOSED	TENTATIVE	ADOPTED	BEGINNING
	GL	FY17-18	FY18-19	FY19-20	FY20-21	FY20-21	FY21-22	FY21-22	FY21-22	FY21 to FY22
		Logs 98	Logs 98	Logs 98	Logs 98	Logs 98	Logs 98	Logs 98	Logs 98	BUDGET
REVENUE										
AMBULANCE FEES	1032	504,922	491,340	576,416	514,500	174,868	154,500	154,500	154,500	-70.0%
CONTRIBUTION FROM UFSA	1034160	114,586	114,586	114,586	120,831	120,831	166,355	166,355	166,355	37.7%
INTERGOVERNMENTAL REVENUE	1034200	0	0	1,577	1,800	1,800	0	0	0	-100.0%
PROCEEDS FROM SALE OF CAPITAL ASSETS	1039150	224,360	0	0	0	0	0	0	0	0.0%
PROCEEDS FROM SALE OF MATERIALS	1039200	19,702	3,159	0	0	0	22,500	22,500	22,500	100.0%
FEDERAL ASSISTANCE GRANTS & DONATIONS	1034220 1033200	0	0	95,065 0	0	66,000 18,305	0	0	0	0.0%
INSURANCE REIMBURSEMENT	1033200	0	18,123	99,075	24,000	74,000	24,000	24,000	24,000	0.0%
TOTAL REVENUE	1037323	863,571	627,208	886,719	661,131	455,804	367,355	367,355	367,355	- <b>44.4%</b>
TOTAL REVENUE		000,071	027,200	000,717	001,101	455,004	307,333	307,333	307,333	-44,476
PERSONNEL EXPENDITURES		***************************************	***************************************	***************************************	***************************************	***************************************	***************************************	***************************************		***************************************
SALARIES	100	939,715	931,051	1,150,474	1,285,637	1,289,862	1,123,174	1,130,139	1,130,139	-12.1%
OVERTIME	120	94,659	81,700	97,631	102,000	102,000	88,000	88,000	88,000	-13.7%
STANDBY PAY	129	0	0	11,921	19,551	19,551	24,554	24,554	24,554	25.6%
OTHER BENEFITS	130	378,822	2,088	4,433	4,871	4,871	4,316	4,336	4,336	-11.0%
MEDICAL/DENTAL/LIFE INSURANCE	132	0	139,968	198,516	232,824	232,824	160,124	160,124	160,124	-31.2%
RETIREMENT CONTRIBUTIONS	133	0	185,410	236,551	270,605	271,617	236,456	237,838	237,838	-12.1%
PAYROLL TAX	134	0	54,731	69,293	84,331	84,392	75,279	75,650	75,650	-10.3%
WORKERS COMP	135	17,590	16,139	11,148	13,384	13,477	10,729	10,798	10,798	-19.3%
VEBA CONTRIBUTION	136	0	0	0	0	0	19,847	12,178	12,178	100.0%
UNIFORM ALLOWANCE	140	3,355	3,600	3,355	3,600	3,600	3,000	3,000	3,000	-16.7%
VAC/SICK PAYOUTS	160	434	36,535 <b>1.451.221</b>	24,452	0	0	0	0 1.746.617	0	0.0%
TOTAL PERSONNEL		1,434,575	1,451,221	1,807,774	2,016,803	2,022,194	1,745,479	1,740,017	1,746,617	-13.4%
NON PERSONNEL EXPENDITURES										
BEDDING & LINEN	210	13,238	11,176	10,105	15,000	15,000	15,000	15,000	15,000	0.0%
BOOKS & PUBLICATIONS	215	735	0	58	500	500	500	500	500	0.0%
CLOTHING PROVISIONS	219	331,509	352,383	448,899	322,600	355,600	946,282	946,282	946,282	193.3%
COMMUNICATION EQUIP. NONCAP	220	0	0	38,922	84,500	84,500	0	0	0	-100.0%
COMPUTER LINES	230	0	0	185,467	201,750	201,750	0	0	0	-100.0%
COMPUTER SOFTWARE NONCAPITAL	235	0	0	480	13,850	13,850	8,000	8,000	8,000	-42.2%
DINING & KITCHEN SUPPLIES	245	4,327	2,610	5,288	4,500	4,500	5,000	5,000	5,000	11.1%
EDUCATION & TRAINING & CERT	250	9,030	212	1,558	8,500	8,500	6,000	6,000	6,000	-29.4%
FOOD PROVISIONS	260	8,429	18,745	13,743	21,000	21,000	24,000	24,000	24,000	14.3%
GASOLINE, DIESEL, OIL, & GREASE	265	479,458	497,803	427,677	500,000	500,000	500,000	500,000	500,000	0.0%
GRANT EXPENDITURES	266	0	0	37,677	0	0	0	0	0	0.0%
HEAT & FUEL	270	126,654	122,535	123,662	125,000	125,000	119,000	119,000	119,000	-4.8%
IDENTIFICATION SUPPLIES	275	979	757	2,892	3,000	3,000	1,500	1,500	1,500	-50.0%
Janitorial Supp. & Serv. Light & Power	280 295	54,869 286,854	70,025 272,602	75,141 272,288	86,000 290,000	89,543 290,000	84,000 274,000	84,000 274,000	84,000 274,000	-2.3% -5.5%
MAINT, OF MACHINERY & EQUIP	305	74,860	67,390	102,162	130,400	130,400	134,000	134,000	134,000	2.8%
MAINT. OF MACHINERY & EQUIL	315	249,828	178.903	188.843	287,000	287.000	287,700	287,700	287,700	0.2%
MEDICAL SUPPLIES	335	504,922	491,340	576,416	515,000	582,893	515,000	515,000	515,000	0.0%
MISCELLANEOUS RENTAL	340	1,410	891	953	9,500	9,500	3,500	3,500	3,500	-63.2%
OFFICE SUPPLIES	345	10,238	7,708	8,487	12,500	12,500	12,500	12,500	12,500	0.0%
PROFESSIONAL FEES	350	14,786	35,149	49,833	87,500	87,500	46,400	46,400	46,400	-47.0%
POSTAGE	365	382	518	2,762	2,000	2,000	2,000	2,000	2,000	0.0%
PRINTING CHARGE	370	330	1,080	0	1,000	1,000	1,000	1,000	1,000	0.0%
Sanitation	400	35,495	28,823	28,672	32,000	32,000	31,750	31,750	31,750	-0.8%
SMALL EQUIP. NONCAP	410	271,516	212,911	221,382	281,000	338,916	312,000	312,000	312,000	11.0%
MEMBERSHIPS & SUBSCRIPTIONS	415	1,504	3,604	4,844	2,800	2,800	2,150	2,150	2,150	-23.2%
TELEPHONE	420	0	0	85,729	77,500	77,500	0	0	0	-100.0%
TELEPHONE-CELLULAR VEHICLE MAINTENANCE	421 440	0 652,154	770.147	153,971	200,300	200,300	795,000	785,000	785,000	-100.0%
VEHICLE REPAIRS - ACCIDENT	440	3,976	770,167 77,749	643,827 130,129	775,000 50,000	775,000 100,000	785,000 50,000	785,000 50,000	785,000 50,000	1.3% 0.0%
WATER & SEWER	455	78,550	86,659	93,369	85,200	85,200	84,800	84,800	84,800	-0.5%
TOTAL NON PERSONNEL	-100	3,216,033	3,311,739	3,935,236	4.224.900	4.437.252	4,251,082	4,251,082	4,251,082	0.6%
		0,2.3,000	5,5.1,757	5,.55,200	.,,,,	., .57,252	.,_01,002	.,201,002	.,201,002	5.070
CAPITAL OUTLAY		***************************************	***************************************	***************************************	•	***************************************	***************************************	•		***************************************
CAPITAL OUTLAY-MACH. & EQUIP.	216	13,469	7,870	4,746	19,000	19,000	14,500	14,500	14,500	-23.7%
CAPITAL FLEET MAINTENANCE	218	-16,340	34,983	0	70,000	70,000	70,000	70,000	70,000	0.0%
TOTAL CAPITAL OUTLAY		-2,871	42,853	4,746	89,000	89,000	84,500	84,500	84,500	-5.1%
TOTAL EXPENDITURES		4,647,738	4,805,813	5,747,756	6,330,703	6,548,446	6,081,061	6,082,199	6,082,199	-3.9%
NET EFFECT ON UFA GENERAL FUND BUDGET		-3,784,167	-4,178,605	-4,861,037	-5,669,572	-6,092,642	-5,713,706	-5,714,844	-5,714,844	0.8%
NET EFFECT ON UFA GENERAL FUND BUDGET (EXCLUDING NET EFFECT OF TRANSFERS)		0,.0.,.0.	,,,,,,,,,,	,,,,,,,,,,,		0,012,012	-6,076,279	-6,077,417	-6,077,417	7.2%
			Transfer fro	m Logistics fo I o IT for Commu	or cadre turnou I for Communic Unications good One-time use of	t replacement cations staff (3) ds and services fund balance	6,000 -346,223 -668,950 646,600			

## Statement of Purpose and Services Provided

UFA Information Technology (IT) supports the mission of the organization by providing expert and comprehensive information technology and communications support to field personnel and administration. This enables them to save lives, protect property and strengthen community relationships. We provide this support in a professional and fiscally responsible manner. This includes, but is not limited to:

- End-user desktop support
- Server support
- Software support
- Special projects
- Security monitoring and design
- Network connectivity and administration
- Communications support, including radios and peripherals
- Hardware installation and connectivity for all apparatus in the field

## Division Manager Budget Message

Information Technology (IT) has been through several changes over the past year. One of the primary initiatives was to evaluate how information technology meets the needs of the organization, from the individual user to infrastructure support and security. Our evaluation demonstrated the need for enhanced expertise and continuity for individual users and system wide support. It has been determined that a hybrid support model is necessary moving forward. A hybrid support model includes specialized and technical support from internal staff, combined with the expertise of an outside managed IT services provider. There were critical projects this year and gaps identified in the types of tickets and requests that lend themselves to this decision. For example, the implementation of Versaterm was a major initiative that impacted multiple municipalities that required significant expertise from internal staff. Without it, the efforts required of the managed IT provider would have been far more challenging. This is just one example of how a combined effort allowed for the project to be implemented on schedule. From a daily ticket and end user support perspective, the needs of the organization span beyond password resets and assistance with email. Having internal staff familiar with systems, daily operations, and the needs of end users to bridge the gaps is more critical. This is based on the turnover of the managed IT provider and their ability to attract and retain experienced technicians. One consideration when moving to managed IT services was to minimize this issue for Unified Fire. This has not solved the issue, and in some ways made it worse. The turnover has made it obvious that the span of control over end-user support is very limited with this model.

Currently, IT tickets require significant follow-up and review to ensure completion. Additionally, managed IT services typically do not address network and server complexities that are commensurate with a governmental entity like Unified Fire. Additionally, there are specific software programs unique to our industry. These areas require the utilization of internal resources, rather than managed IT services for business continuity purposes. Going forward, our managed IT provider will staff emergency activations, provide limited support during normal business hours, after-hours desktop support, server and network support redundancy, disaster recovery and security preparedness.

Beginning July 2021, internal staff changes include the transfer of the Business Technology & Intelligence Manager position from the Administration Budget (\$166,457). Communications will also transfer to Information Technology (IT) from Logistics (\$349,279). These staff provide integration, coordination, and support of all communication and related technology applications. The communications section is responsible for a multitude of UFA-wide communications systems, including over 800 emergency response

portable and mobile radios, 26 fire station alerting systems, one valley floor and four mountain top radio sites and the microwave network connecting these sites, landline phone systems, cell phones, wireless mobile data and Wi-Fi. They also provide field communications support during large scale events and provide support to three (3) of our partner cities via interlocal communications agreements. Additionally, their duties have been restructured and they will assume some of the technical responsibilities from the managed IT services provider. These responsibilities will be clarified with the renegotiation of the managed IT services contract. This will provide a more comprehensive level of technology support for business operations. In conjunction with the transfer of Communications personnel costs transferring to IT, there are also non-personnel costs shifting from Logistics to IT, including:

GL#	Description	Amount
10-98-219	Clothing Provisions: Comms staff (2), Office Staff (1)	\$750
10-98-220*	Comms Equipment Non-Capital	84,500
10-98-230*	Computer Lines	201,750
10-98-235	Computer Software Non-Capital: MDM/Radio programming	7,000
10-98-250	Education, Training, Certification	3,000
10-98-275	Identification Supplies: ID card printer and supplies	1,500
10-98-305	Maintenance of Machinery & Equipment: Radio & headset repair and parts	10,000
	Maintenance of Buildings & Grounds: Fire station fixed comms equipment	
10-98-315	service/repair	15,000
10-98-340	Miscellaneous Rental: high lift rental/UCA Lease	6,000
10-98-350	Professional Fees: Radio licensing, tower maintenance, Avaya phone system	43,000
10-98-410	Small Equipment: Radio chargers, batteries, cell phone accessories	18,000
10-98-415	Memberships and Subscriptions	650
10-98-420*	Telephone	77,500
10-98-421*	Telephone Cellular	200,300
	Non-Personnel Total	\$668,950

To address the ongoing need for data analytics, data warehousing and data-driven decision making, partners have been identified through the procurement process to enhance our ability to provide outcomes that guide internal business decisions and outputs for stakeholders and the community. This will be funded by eliminating the Strategic Data Manager position and reallocating the cost (\$135,970) toward professional services. Staff believes this change will enhance our ability to keep pace with the increasing demands for data driven decision making by utilizing multiple vendors that specialize in this type of work. The change will have no financial impact to the budget with the proposed transfer of funds for the

#### Point of Business Software \$40,000 (one-time use of fund balance)

Point of Business (POB) is software that would automate many Support Services manual processes and eliminate the need for multiple systems to accomplish tasks. For example, there are currently two systems that are used to onboard and offboard employees, there is insufficient asset tracking, no internal IT ticketing system, purchasing and contracts are difficult to track and monitor, and forms and work orders are processed manually. Existing processes are inefficient and time consuming. We currently have a license for Point of Business (POB) that can be implemented once brought current. Implementing this software solution would streamline processes, save valuable resource hours, and potentially lead to the reduction of other systems. This cost covers licensing, hosting and implementation. Annual ongoing costs will be \$25,000 for annual maintenance and hosting. Professional service hours will be used to make necessary modifications to the system once fully implemented.

#### Penetration Testing \$20,000 (one-time use of fund balance)

Penetration testing is a simulated cyber-attack against our computer systems to check for exploitable vulnerabilities. It can involve breaching application systems, including front and back end servers and interfaces, to uncover susceptible injection attacks. This test identifies areas for improvement that will

help us prevent or minimize potential attacks. The \$20,000 will cover the cost of a third-party to conduct the testing; annual on-going expense will be \$20,000. Once risks are identified and mitigated, additional testing is required to demonstrate recommended changes to systems have occurred.

### Darkhorse Data Analytics Software \$50,000

Darkhorse is software that allows us to predict the most suitable locations to build future stations. This has been instrumental in our decisions for the locations of Stations 125, 251 and 253. It has also validated the current locations for rebuilding Stations 102 and 112 are currently guiding decisions regarding potential stations in Herriman. Currently this expense has been covered in the UFSA budget and it was proposed to transfer the cost for the continued use as an operational tool for the Standards of Cover (SOC). The annual cost is \$50,000.

### Radio Battery and Charger Replacements \$50,000 (one-time use of fund balance)

Our current fleet of portable radio batteries is over five (5) years old, and the reduced capacity of the batteries necessitates replacement. New battery technology provides better management and maintenance capabilities, but also requires replacement of the station battery chargers. These batteries and the proper maintenance of them are critical to firefighter safety as the portable radios provide the link between firefighters working within a structure and those outside, and between on-scene command and the dispatch center. New batteries and station battery chargers are estimated to cost \$50,000.

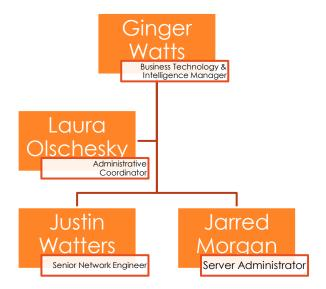
In addition to the initiatives already discussed above, we have included in the FY21/22 budget the following significant new or expanded initiatives:

- Maintenance for Aerohive wireless access points \$14,000
- Security monitoring software \$11,000
- Encryption software \$10,000
- Security awareness training \$15,000
- Data center hosting for UFA business operations infrastructure \$6,000
- Data center hosting for UFA business operations back-ups for disaster recovery purposes \$6,000

### For Future Budget Consideration

Information Technology (IT) requests to establish a Systems Administrator position. This position will be responsible for the administration and support of the numerous IT applications and systems utilized for business operations, including Office 365, Kronos, Point of Business (POB), etc. This will include account creation, maintenance, and support, in addition to upgrades and enhancements. This position will also provide end user desktop support during normal business hours to supplement the managed IT services contract. We propose renegotiating the managed IT services contract to accomplish this objective, including the creation of the proposed Systems Administrator position. This position, if approved, will not be filled until the managed IT services contract has been renegotiated, in an effort to have minimal impact on the budget.

## Organizational Structure



## Staffing (FTEs)





Part-Time 0

### Performance Measures

The IT policy is to ticket each event/issue brought to the team. We have a degree of confidence in this policy being executed as we are evaluating performance on tickets serviced, as well as time on tickets. Averages in performance are tracked and stack ranked daily for our teams. Some of the most beneficial ticket metrics are built over time to create a baseline. As the baseline is established, we can focus on systems, personnel, procedure, and configurations to provide trends and indicators for change. Ticketing metrics for UFA issues will include:

- Classify activity High criticality and time to respond time to resolve
- Classify activity Medium criticality and time to respond time to resolve
- Classify activity Low criticality and time to respond time to resolve
- Type of issue (user, infrastructure)

### Criticality Defined:

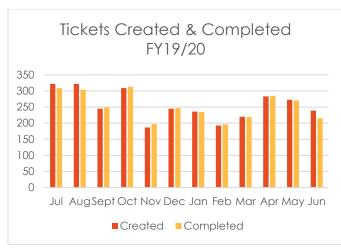
- High Criticality System wide impact of system or systems that causes inability to provide emergency services and/or systems operation for majority of user base
- Medium Criticality Partial system impact that causes group (or group subsets) to be unable to
  execute work functions (generally server or carrier related issues)
- Low Criticality Individual issue impact causing an issue for a user or small group of nonemergency services providers to utilize alternate methods to perform work

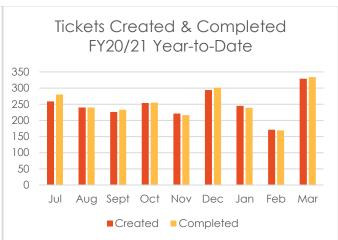
### Performance Measurement:

- Respond to High criticality issues placed by phone within 2 hours (or less) 90% of the time
- Respond to Medium criticality issues placed by phone within 4 hours (or less) 90% of the time
- Respond to Low criticality issues placed by phone or email by next business day (or sooner) 90% of the time
  - Reporting to validate measurement will be presented monthly or on demand

Over the last year, having limited historical information and specifics regarding the way help desk tickets were tracked and verified, some baseline data has been captured. We are beginning to gain an increased understanding of the nature and frequency of the IT support needs.

In the upcoming year, there will be continued evaluation and documentation around individual systems and infrastructure. There is still significant effort required to bring some systems and infrastructure elements current. We also expect to be able to provide additional visual dashboards (web-based) to Command Staff, such as those below, to demonstrate the actual data flow in real or near real-time regarding IT issues and resolutions.





#### Goals

- Identify and classify hardware using industry standard technology tools
- Provide monthly scorecards with IT ticket statistics and systems health/uptime
- Provide quarterly scorecards for lessons learned and comparison data
- Conduct interviews with divisions/sections to determine progress on projects and ability to assist
- Ensure all end of life operating systems are removed from UFA infrastructure
- Expand the redundancy for systems
- Continue to responsibly dispose of IT equipment
- Significantly expand the use of data analytics for data driven decision making
- Continue to refresh computers and devices within a three (3) year period to remain current and minimize security risk
- Continue to leverage video conferencing capabilities considering recent emergency situations and staff continuing to work from home
- Capital replacement of Wildland VHF portable and mobile radios
- Begin preparation for future upgrade of UCA (primary radio system) to P25 as required by UCA
- Upgrade existing Avaya phone system to have current software and provide better remote work capabilities
- Evaluate and implement disaster recovery plan to ensure continuity of operations for UFA business processes
- Continue to expand infrastructure security measures and security awareness training for end users

## FY 20/21 Accomplishments

- Versaterm, the new Computer Aided Dispatch (CAD) was implemented successfully, including communications and network infrastructure upgrades, security improvements, and process evaluation to ensure reliable connectivity between UFA, Salt Lake City and VECC
- A Mutual Aid Report was designed, prepared, and shared with municipalities to demonstrate the mutual aid shared throughout the Salt Lake Valley
- Data analytics has been expanded to create a central repository for all UFA data for specialized reports for business and field operations
- Implemented security measures, including device encryption and security software to monitor and detect malware and ransomware
- Established a security awareness baseline by conducting email phishing tests
- Implemented mandatory security awareness training for all employees
- Implemented agency wide security changes that significantly increased positive responses on the National Cyber Security Review (NCSR) survey for FEMA SHSP funds from the State over last year
- Windows 7 machines were replaced, further reducing security risk
- Testing and evaluation of ruggedized devices was conducted to determine the most appropriate device for apparatus and the most fiscally responsible manner for procurement
- Implemented Darkhorse, the data analytics software used to predict future station locations and utilized for several projects
- ESRI GIS infrastructure was upgraded and Survey 123 was implemented in Prevention for online business inspections
- The payroll system, Kronos, was upgraded to remove Adobe Flash
- The Information Technology Governance Group (ITGG) was established and includes representation from Operations, Medical, Finance, Emergency Management, and Information Technology. This group reviews IT initiatives and policies for business and purchasing continuity, in addition to making IT decisions that are collaborative and comprehensive for the organization
- The effort to bring software licensing into compliance was continued and is ongoing
- Environmental monitoring with alerts was installed at the EOC in areas where IT infrastructure needs to be at appropriate temperatures and conditions
- IT assets that were no longer viable were disposed of responsibly from EOC and Logistics Division
- Papercut was implemented to track copier usage within Administration and new Sharp copiers were installed agency wide

## FY21/22 Action Items

- Procure and install Mobile Data Terminals (MDT's) in all front-line apparatus to replace existing tablets with on-going hardware issues no later than October 2021 (Initiative 2)
- Install and maintain new Cradlepoint modems to enable MDT connectivity and Automatic Vehicle Location (AVL) no later than October 2021 (Initiative 2)
- Refine performance and metric driven program to document and encourage team member excellence (including recognition/reward program structured around industry certifications, ticket completion measurements, correctness of work, and customer compliments) by July 2022 (Goal 1)
- Continue to enhance the Backup & Disaster Recovery plan for systems and infrastructure by December 2021 (Initiative 2)
- Refine/augment UFA systems documentation to include functional network topology, network maps, detailed server descriptions, and use/criticality levels by December 2021 (Goal 1)
- Establish and maintain a 3-5-year IT strategic plan for equipment replacement and software upgrades by February 2022 (Goal 1)
- Establish Policy & Procedure documents that outline use/governance of UFA IT systems including (but not limited to) security, acceptable use and general IT policies by March 2022 (Initiative 1)

## **Budget Detail**

### Revenue

None

### Personnel

### Transfer of Four Full-Time Allocations from Administration and Logistics \$486,490

Funding for one IT position and three Communications positions will transfer from Administration and Logistics, respectively, to IT to centralize the cost of Information Technology and Communications into the IT division. Salary and benefit costs related to these positions are:

- Business Technology & Intelligence Manager \$166,457
- Senior Network Engineer \$134,167
- Server Administrator \$109,218
- Administrative Coordinator \$76,648

### Overtime \$16,000 (\$14,000 transferred from Logistics)

Information Technology utilizes the overtime line item to pay employees working hours over and above their normal 40-hour workweek. Examples of the use of these funds include after-hours call out for technicians to respond to IT related support issues, call out for communications staff to respond on station alerting system or radio equipment repairs, or for emergency communications support necessary for incident stabilization.

### **Standby Leave/Pay \$8,300** (transferred from Logistics)

In November 2018, UFA Policy Volume I, Chapter 3, Section 6205 Standby Leave/Pay was approved recognizing the importance of supporting mission critical services outside of normal business hours. In order to provide these services, employees are required to be on call from time to time as part of their regular work duties. This requirement places limitations on employees required to be on-call and will provide standby leave/pay as additional compensation. Information Technology (IT) requires two members of our communications section to be on call for one week in a four-week rotation. While on call, these staff members may be required to respond to a situation outside normal work hours as part of their on-call duties. It is expected that the on-call staff member will respond when called upon to do so. On-call communications staff must be available 24/7 at the on-call BioTech/Communications phone number. On call rotation is shared with BioTech staff budgeted for within the EMS division. A corresponding amount is budgeted in the EMS division budget for its BioTech staff.

## Capital Outlay

None

## Non-Personnel Detail by Account

Account	Description		Account Total
10-94-219	<b>CLOTHING PROVISIONS</b> (Transfer from Logistics \$750 & Transfer from Administration \$250)		\$1,000
	Communications Staff: 3 Shirts, 2 Long-Sleeve Shirts, 2 Hoodies, 2 Pants Annually, Boots as Needed IT Manager & Office Staff: 2 Jackets, 2 Ball Caps, 2 Beanies and 2 Sweaters		
10-94-220	COMMUNICATIONS EQUIPMENT – NON-CAPITAL (Transfer from Logistics \$84,500)		\$134,500
	Cell Phone Hardware Including Sonim Phones	7,000	
	Cradlepoints	30,000	
	Mobile/Portable Radios, Radios Accessories, Headsets and Headset Systems, Communications Test Equipment	47,500	
	PROJECT (one-time use of fund balance): Battery replacements and new station chargers to support new battery technology	50,000	
10-94-225	COMPUTER COMPONENTS < 5000		\$108,850
	Desktop/Tablet/Laptop/Monitor Replacement – Including Refresh Cycle		
10-94-230	COMPUTER LINES (Transfer from Logistics \$201,750)		\$208,242
	Station Connections	161,500	
	EOC Connections	26,950	
	Logistics, Special Enforcement, Fire Training (Increase in Internet Speed for Station 107 & Logistics – no change to Fire Training)	19,792	

Account	Description		Account Total
10-94-235	COMPUTER SOFTWARE NONCAPITAL (Transfer from Logistics \$3,000 & \$4,000 Transferred from Logistics Moved to 330 for AVL) (Transfer from Finance \$3,000)		\$147,561
	Crystal Reports licenses for Biotech/EMS Division	990	
	Dropbox software subscriptions (2 @ \$130)	260	
	ESRI enterprise license agreement (IT portion; \$10,000 budgeted by EM)	39,500	
	Intterra (IT Portion; EM Portion \$41,000)	14,000	
	Radio programming software	3,000	
	Office 365 Licenses (151 Licenses)	36,240	
	Smartsheet Business plan software (Increase from 6 to 8 users)	1,800	
	Windows server licensing	35,771	
	Zoom Video Conferencing (51 Licenses)	13,000	
	PROJECT: Software for Medicare Ambulance Data	13,000	
	Collection (Note: This is continued from FY 20/21 – the requirement for data collection was delayed one more year)	3,000	
10-98-250	<b>EDUCATION, TRAINING &amp; CERTIFICATION</b> (Transfer from Logistics \$3,000)		\$10,000
	APCO Conference	1,000	
	Kronos Conference	2,000	
	Point of Business (POB) Conference	2,000	
	Training/Certification for IT Staff	5,000	
10-94-252	ELECTRONICS DISPOSAL		\$1,000
	Proper Disposal of Data Storage Devices		
10-94-274	HOSTING SERVICES		\$60,000
	Kronos Workforce Central hosting services	25,000	
	Telestaff hosting services	23,000	
	Data warehousing hosting (includes HIPPA and FIPS compliance)	12,000	
10-94-275	IDENTIFICATION SUPPLIES (Transfer from Logistics \$1,500)		\$1,500
	ID Card Printer Supplies		
10-94-305	MAINT. OF MACHINERY & EQUIPMENT (Transfer from Logistics \$10,000)		\$25,000
	Repair and maintenance of computer equipment (i.e.		
	desktop, tablet, laptop, printer, monitor, shredder)	15,000	
	Factory Radio and Headset Repair and Related Parts	10,000	
10-94-315	MAINTENANCE OF BUILDINGS & GROUNDS (Transfer from Logistics \$15,000)		\$15,000
	Fire Station Fixed Communications Equipment Services & Repair		
10-94-325	MAINTENANCE OF OFFICE EQUIPMENT		\$20,000
	Third party managed print services, including maintenance/repair, toner, etc.		

Account	Description		Account Total
10-94-330	MAINTENANCE OF SOFTWARE (Transfer from Logistics \$4,000)		\$612,955
	Adobe eSign	6,600	
	Adobe Licensing	4,800	
	Aerohive Ri for Wireless Access Points	14,000	
	ApplicantPro – Applicant Management System for HR	4,200	
	American Registry for Internet Numbers (ARIN)	250	
	Back-Up System enhancements/repair storage targets	23,100	
	OS License Upgrade for Servers (End of Life Systems)	19,100	
	OS Client Access License	14,100	
	Barracuda SPAM Filter V300	6,400	
	Barracuda Message Archiver	15,100	
	Brocade (RedSKy)	3,100	
	Caselle – Finance System	28,000	
	Darkhorse data analytics (formerly funded by UFSA)	50,000	
	Disk Drill PRO/Enterprise tool for data recovery	80	
	Fleetio – Fleet Management Software	13,500	
	Go Daddy – SSL Certificates	5,800	
	Huntress security software	11,000	
	KnowBe4 security awareness training software	15,000	
	Kronos Software	54,000	
	LMS to RMS Interface	1,300	
	Municipal Emergency Services Target Solutions/LMS	54,100	
	NetMotion (SHi) – premium software maintenance for tablets to communicate with ECC (Increase for 40 Additional Devices for Automated Vehicle Location (AVL))	24,806	
	Nimble – HPE Storage – Warranty Exchange Support	14,137	
	Palo Alto Maintenance (Red Sky)	18,100	
	PRTG (Paessler)Plus Currency Exchange	1,200	
	Printer Logic software for copy machines	882	
	RealVNC (Plus Currency Exchange)	2,000	
	Server care packs for physical servers past warranty	12,100	
	Sophos security encryption for devices	10,000	
	Storage Craft Support Renewal (Enterprise Backup)	3,100	
	Telestaff	24,000	
	VMWare – Virtual Server Software	19,100	
	Zoll ePCR and RMS Systems	95,000	
	Zoll IFC Interface (ICC Access?) Prevention	5,000	
	(One-time use of fund balance): Point of Business (POB)	40,000	

Account	Description		Account Total
10-94-340	MISCELLANEOUS RENTAL (Transfer from Logistics \$6,000)		\$29,000
	Communications High Lift Rental for Tower Repairs	1,000	
	Copier Leases	18,000	
	Other Equipment Rental	5,000	
	UCA – Colocation Tower Lease	5,000	
10-94-350	PROFESSIONAL FEES (Transfer from Logistics \$43,000) (Transfer from FTE Salary \$136,000)		\$833,900
	Avaya Phone Systems Maintenance	36,000	
	Data Center for Business Delivery	6,000	
	Data Center for Disaster Recover	6,000	
	IT Consulting (Timmons Group, Improvizations, Xantie, GIS, other)	156,400	
	Managed IT Services (Les Olson)	600,000	
	Radio Licensing	5,000	
	Salt Lake County Aerial Imagery Surveyor's Office (IT portion; \$2,500 budgeted by EM)	2,500	
	Tower Maintenance	2,000	
	PROJECT (one-time use of fund balance): Penetration Testing	20,000	
10-94-410	SMALL EQUIP. NONCAP (Transfer from Logistics \$18,000)		\$58,825
	Computer Peripherals & Equipment	10,000	
	Docking Stations/Batteries/Power Cables/Other Miscellaneous Items	10,000	
	Radio Chargers, Batteries and Cell Phone Accessories	18,000	
	Synology Rack Station/Mount/Hard drive	20,825	
10-94-415	<b>SUBSCRIPTIONS &amp; MEMBERSHIPS</b> (Transfer from Logistics \$4,650, Transfer from Finance \$260)		\$28,050
	Annual memberships for professional organizations or renewals of subscriptions/access to reference materials	650	
	Integromat for Survey 123 transaction	1,200	
	Mobile Device Management (MDM) subscription	9,000	
	Netcloud Hardware Management subscription for cradlepoints (Increase for additional cradlepoint modems)	11,600	
	NOREX membership	4,500	
	Project Management Institute (PMI) membership	200	
	SR Fax for Administration (replaces machines to fax)	400	
	Twilio (Telestaff texting service)	500	

Account	Description		Account Total
10-94-420	TELEPHONE (Transfer from Logistics \$77,500)		\$71,750
	Phone Lines	68,500	
	SIP Trunking for Conference Room	3,250	
10-94-421	TELEPHONE – CELLULAR (Transfer from Logistics \$200,300)		\$219,500
	Cell Phone and Data Services for Municipal Emergency Managers	2,136	
	Cellular Service for Fire Station Paging	25,000	
	Department Cell Phones (includes Sonim phones and increase for additional cradlepoints)	172,064	
	Ground Control satellite service portable kit	6,000	
	Peake, MITS Truck Satellite Service	10,500	
	Satcom Global (Irridium, BGAN, IsatPhonePro)	3,800	

REVENUE         1033200         0           GRANTS         1034220         0           FEDERAL ASSISTANCE         1034220         0           MISC INTERGOVERNMENTAL         1034200         0           TOTAL REVENUE         0         0           PERSONNEL         0         611,071           SALARIES         100         611,071           OVERTIME         120         63,425           STAND BY PAY         129         0           OTHER BENEFITS         130         279,876           MEDICAL/DENTAL/LIFE INSURANCE         132         0           RETIREMENT CONTRIBUTIONS         133         0           PAYROLL TAX         134         0           WORKERS COMP         135         5,644           VEBA CONTRIBUTION         136         0           UNIFORM ALLOWANCE         140         1,715           VAC/SICK PAYOUT         160         25,072           TOTAL PERSONNEL         986,804           BOOKS & PUBLICATIONS         215         53,75           CLOTHING PROVISIONS         219         414           COMPUTER LINES         220         112,190           COMPUTER LINES         230 <t< th=""><th></th><th>InfoTech 94</th><th>FY20-21 InfoTech 94</th><th>FY20-21 InfoTech 94</th><th>FY21-22 InfoTech 94</th><th>FY21-22 InfoTech 94</th><th>ADOPTED FY21-22 InfoTech 94</th><th>BEGINNING FY21 to FY22 BUDGET</th></t<>		InfoTech 94	FY20-21 InfoTech 94	FY20-21 InfoTech 94	FY21-22 InfoTech 94	FY21-22 InfoTech 94	ADOPTED FY21-22 InfoTech 94	BEGINNING FY21 to FY22 BUDGET
FEDERAL ASSISTANCE MISC INTERCOVERNMENTAL 1034200 0 TOTAL REVENUE 0 0 PERSONNEL SALARIES 100 611.071 OVERTIME 120 63.425 STAND BY PAY 129 0 OTHER BENEFITS 130 279.876 MEDICAL/DENTAL/LIFE INSURANCE 132 0 RETIREMENT CONTRIBUTIONS 133 0 PAYROLL TAX 134 0 WORKERS COMP 135 5.644 VEBA CONTRIBUTION 136 0 UNIFORM ALLOWANCE 140 1.715 VAC/SICK PAYOUT 160 25.072 TOTAL PERSONNEL  NON PERSONNEL  BOOKS & PUBLICATIONS 215 COMPUTER SOFTWARE NONCAP COMPUTER COMPONENTS 225 137.650 COMPUTER SOFTWARE NONCAPITAL 235 POOD PROVISIONS 219 LIECTRONICS COMPUTER SOFTWARE NONCAPITAL 235 POOD PROVISIONS 219 LIECTRONICS BOOKS & RUBLICATIONS COMPUTER SOFTWARE NONCAPITAL 235 POOD PROVISIONS RAINING & CERT EDUCATION & TRAINING & CERT EDUCATION SUPPLIES POOD PROVISIONS 260 141 HOSTING SERVICES 174 0 HOSTING SERVICES 174 0 HOSTING SERVICES 175 0 MAINT. OF MACHINERY & EQUIP 305 277.454 MAINT. OF MACHINERY & EQUIP 305 315 6.644 MAINT. OF MACHINERY & EQUIP 305 316 MAINT. OF MACHINERY & EQUIP 305 317 MAINT. OF MACHINERY & EQUIP 305 307 MAINT. OF MACHINERY & EQUIP 307 MAINT. OF MACHINERY & EQUIP 308 309 342.685 COPIER RENT/LEASE 340 21,600 OFFICE SUPPLIES 345 274 365 374,572 TOTAL CAPITAL OUTLAY  DEBY SERVICE  CAPITAL OUTLAY 421 111,252  DEBY SERVICE  CAPITAL OUTLAY  DEBY SERVICE  CAPITAL OUTLAY  DEBY SERVICE  CAPITAL OUTLAY  TOTAL EXPENDITURES  NOTAL EXPENDITURES 3266,775  NET EFFECT ON UFA GENERAL FUND  TOTAL EXPENDITURES  NET EFFECT ON UFA GENERAL FUND  TOTAL EXPENDITURES  NET EFFECT ON UFA GENERAL FUND  TOTAL EXPENDITURES  NOTAL EXPENDITURES  N	-				-			
MISC INTERGOVERNMENTAL   1034200   0	0	0	0	0	0	0	0	0.0%
Name	0	3,131	0	0	0	0	. 0	0.0%
PERSONNEL SALARIES OVERTIME 120 63,425 STAND BY PAY 129 0 OTHER BENEFITS 130 279,876 MEDICAL/DENTAL/LIFE INSURANCE 132 0 RETIREMENT CONTRIBUTIONS 133 0 PAYROLL TAX 134 0 WORKERS COMP 135 5,644 VEBA CONTRIBUTION 136 0 UNIFORM ALLOWANCE 140 1,715 VAC/SICK PAYOUT 160 25,072 TOTAL PERSONNEL  BOOKS & PUBLICATIONS 215 COMPUTER COMPONENTS COMPUTER COMPONENTS 225 137,650 COMPUTER LINES COMPUTER LINES COMPUTER LINES COMPUTER SOFTWARE NONCAP 220 112,190 COMPUTER SOFTWARE NONCAPITAL EDUCATION & TRAINING & CERT EDUCATION & TRAINING & TRAINING & TRAINING & TRAINING & T	867,774	0	0	0	1,800	0	0 <b>0</b>	100.0%
SALARIES         100         611,071           OVERTIME         120         63,425           STAND BY PAY         129         0           OTHER BENEFITS         130         279,876           MEDICAL/DENTAL/LIFE INSURANCE         132         0           RETIREMENT CONTRIBUTIONS         133         0           PAYROLL TAX         134         0           WORKERS COMP         135         5,644           VEBA CONTRIBUTION         136         0           UNIFORM ALLOWANCE         140         1,715           VAC/SICK PAYOUT         160         25,072           TOTAL PERSONNEL         986,804           NON PERSONNEL         986,804           NON PERSONNEL         986,804           NON PERSONNEL         986,804           NON PERSONNEL         110         25,072           DOKS & PUBLICATIONS         215         53,75           COOMPUTER LINES         225         137,650           COMPUTER COMPONENTS         225         137,650           COMPUTER LINES         230         186,709           COMPUTER SOFTWARE NONCAPITAL         235         19,515           EDUCATION & TRAINING & CERT         250         7,829 <td>867,774</td> <td>3,131</td> <td>U</td> <td>U</td> <td>1,800</td> <td>U</td> <td>U</td> <td>100.0%</td>	867,774	3,131	U	U	1,800	U	U	100.0%
OVERTIME         120         63,425           STAND BY PAY         129         0           OTHER BENEFITS         130         279,876           MEDICAL/DENTAL/LIFE INSURANCE         132         0           RETIREMENT CONTRIBUTIONS         133         0           PAYROLL TAX         134         0           WORKERS COMP         135         5,644           WORKERS COMP         135         5,644           VEBA CONTRIBUTION         136         0           UINIFORM ALLOWANCE         140         1,715           VAC/SICK PAYOUT         160         25,072           TOTAL PERSONNEL         986,804           NON PERSONNEL         986,804           NON PERSONNEL         986,804           NON PERSONNEL         160         25,072           OCOMPUTER COMPONENTS         215         53,75           CLOTHING PROVISIONS         215         53,75           COMPUTER COMPONENTS         225         137,650           COMPUTER LINES         230         186,709           COMPUTER SOFTWARE NONCAPITAL         235         19,515           EDUCATION & TRAINING & CERT         250         7,829           ELECTRONICS DISPOSAL <t< td=""><td></td><td></td><td></td><td></td><td></td><td></td><td></td><td></td></t<>								
STAND BY PAY	524,886	0	0	0	340,948	344,056	344,056	100.0%
OTHER BENEFITS         130         279,876           MEDICAL/DENTAL/LIFE INSURANCE         132         0           RETIREMENT CONTRIBUTIONS         133         0           PAYROLL TAX         134         0           WORKERS COMP         135         5,644           VEBA CONTRIBUTION         136         0           UNIFORM ALLOWANCE         140         1,715           VAC/SICK PAYOUT         160         25,072           TOTAL PERSONNEL         986,804           NON PERSONNEL         986,804           BOOKS & PUBLICATIONS         215         53,75           CLOTHING PROVISIONS         219         414           COMMURICATION EQUIP, NONCAP         220         112,190           COMPUTER COMPONENTS         225         137,650           COMPUTER LINES         230         186,709           COMPUTER SOFTWARE NONCAPITAL         235         19,515           EDUCATION & TRAINING & CERT         250         7,829           ELECTRONICS DISPOSAL         251         0           FOOD PROVISIONS         260         141           GRANT EXPENDITURES         266         0           HOSTING SERVICES         274         0	45,608 0	0	0	0	16,000	16,000	16,000	100.0%
MEDICAL/DENTAL/LIFE INSURANCE         132         0           RETIREMENT CONTRIBUTIONS         133         0           PAYROLL TAX         134         0           WORKERS COMP         135         5,644           VEBA CONTRIBUTION         136         0           UNIFORM ALLOWANCE         140         1,715           VAC/SICK PAYOUT         160         25,072           TOTAL PERSONNEL         986,804           NON PERSONNEL         160         25,072           TOTAL PERSONNEL         160         25,072           TOTAL PERSONNEL         160         25,072           TOTAL PERSONNEL         986,804         141           NON PERSONNEL         215         53,75           CLOTHURS         215         53,75           CLOTHURS OF PONCISIONS         215         19,515           EDUCATION & TRAINING & CERT         251         0 <td>1,386</td> <td>0</td> <td>0</td> <td>0</td> <td>8,222 1,395</td> <td>8,300 1,408</td> <td>8,300 1,408</td> <td>100.0% 100.0%</td>	1,386	0	0	0	8,222 1,395	8,300 1,408	8,300 1,408	100.0% 100.0%
RETIREMENT CONTRIBUTIONS 133 0 PAYROLL TAX 134 0 WORKERS COMP 135 5,644 WORKERS COMP 135 5,644 VEBA CONTRIBUTION 136 0 UNIFORM ALLOWANCE 140 1,715 VAC/SICK PAYOUT 160 25,072 TOTAL PERSONNEL 986,804  NON PERSONNEL 986,804  NON PERSONNEL 986,804  NON PERSONNEL 160 25,072 TOTAL PERSONNEL 986,804  NON PERSONNEL 215 53,75 CLOTHING PROVISIONS 215 53,75 CLOTHING PROVISIONS 219 414 COMMUNICATION EQUIP, NONCAP 220 112,190 COMPUTER COMPONENTS 225 137,650 COMPUTER LINES 230 186,709 COMPUTER SOFTWARE NONCAPITAL 235 19,515 EDUCATION & TRAINING & CERT 250 7,829 ELECTRONICS DISPOSAL 251 0 FOOD PROVISIONS 260 141 GRANT EXPENDITURES 266 0 HOSTING SERVICES 274 0 IDENTIFICATION SUPPLIES 275 0 MAINT. OF MACHINERY & EQUIP 305 27,454 MAINT. OF MACHINERY & EQUIP 305 27,454 MAINT. OF MACHINERY & EQUIP 305 27,454 MAINT. OF OFFICE EQUIPMENT 325 0 MAINTENANCE OF SOFTWARE 330 342,685 COPIER RENT/LEASE 340 21,600 OFFICE SUPPLIES 345 29,106 PROFESSIONAL FEES 350 6,570 POSTAGE 365 1,125 SMALL EQUIP. NONCAP 410 20,101 MEMBERSHIPS & SUBSCRIPTIONS 415 1,651 TELEPHONE 420 104,468 TELEPHONE-CELLULAR 421 189,255 VECC/VALLEY DISPATCH 435 749,572 TOTAL NON PERSONNEL 11,964,735 TOTAL CAPITAL OUTLAY CAPITAL OUTLAY-MACH. & EQUIP. 216 53,615 CAPITAL OUTLAY 2000 111,252  DEBT SERVICE 2019 195,025 INTEREST EXPENSE 277 8,959 TOTAL LEASE PAYMENTS 221 195,025 INTEREST EXPENSE 277 8,959 TOTAL EXPENDITURES 203,984  TOTAL EXPENDITURES 203,984	99,193	0	0	0	48,504	48,504	48,504	100.0%
PAYROLL TAX  WORKERS COMP  135  5,644  VEBA CONTRIBUTION  136  0  UNIFORM ALLOWANCE  VAC/SICK PAYOUT  160  25,072  TOTAL PERSONNEL  BOOKS & PUBLICATIONS  CLOTHING PROVISIONS  215  CLOTHING PROVISIONS  219  414  COMMUNICATION EQUIP. NONCAP  COMPUTER COMPONENTS  COMPUTER LINES  COMPUTER LINES  COMPUTER SOFTWARE NONCAPITAL  EDUCATION & TRAINING & CERT  EDUCATION & TRAINING & CERT  EDUCATION SUPPLIES  POOD PROVISIONS  260  141  GRANT EXPENDITURES  AMAINT. OF MACHINERY & EQUIP  MAINT. OF MACHINERY & EQUIP  MAINT. OF FICE EQUIPMENT  MAINT. OF FORE EQUIPMENT  MAINT. OF FORE EQUIPMENT  MAINT. OF OFFICE EQUIPMENT  305  COPIER RENT/LEASE  340  21,600  OFFICE SUPPLIES  PROFESSIONAL FEES  SMALL EQUIP. NONCAP  410  MEMBERSHIPS & SUBSCRIPTIONS  415  TLEEPHONE  420  104,468  TELEPHONE  CAPITAL OUTLAY	108,599	0	0	0	64,975	65,549	65,549	100.0%
WORKERS COMP         135         5,644           VEBA CONTRIBUTION         136         0           UNIFORM ALLOWANCE         140         1,715           VAC/SICK PAYOUT         160         25,072           TOTAL PERSONNEL         986,804           NON PERSONNEL         53,75           COTAL PERSONNEL         53,75           COTAL PERSONNEL         215           BOOKS & PUBLICATIONS         215           CLOTHING PROVISIONS         219         414           COMMUTER COMPONENTS         225         137,650           COMPUTER COMPONENTS         225         137,650           COMPUTER LINES         230         186,709           COMPUTER SOFTWARE NONCAPITAL         235         19,515           EDUCATION & TRAINING & CERT         250         7,829           ELECTRONICS DISPOSAL         251         0           ELECTRONICS DISPOSAL         251         0           GRANT EXPENDITURES         266         0           HOSTING SERVICES         274         0 <td>32,752</td> <td>0</td> <td>0</td> <td>0</td> <td>27,541</td> <td>27,784</td> <td>27,784</td> <td>100.0%</td>	32,752	0	0	0	27,541	27,784	27,784	100.0%
UNIFORM ALLOWANCE 140 1,715 VAC/SICK PAYOUT 160 25,072 TOTAL PERSONNEL 986,804  NON PERSONNEL 986,804  NON PERSONNEL 53.75 CLOTHING PROVISIONS 215 53.75 CLOTHING PROVISIONS 219 414 COMMUNICATION EQUIP, NONCAP 220 112,190 COMPUTER COMPONENTS 225 137,650 COMPUTER LINES 230 186,709 COMPUTER SOFTWARE NONCAPITAL 235 19,515 EDUCATION & TRAINING & CERT 250 7,829 ELECTRONICS DISPOSAL 251 0 FOOD PROVISIONS 260 141 GRANT EXPENDITURES 266 0 HOSTING SERVICES 274 0 IDENTIFICATION SUPPLIES 275 0 MAINT. OF MACHINERY & EQUIP 305 27,454 MAINT. OF MACHINERY & EQUIP 305 27,454 MAINT. OF PRICE EQUIPMENT 325 0 MAINTI-OF PRICE EQUIPMENT 325 0 MAINTI-OF OFFICE EQUIPMENT 325 0 MAINTI-OF OFFICE EQUIPMENT 325 0 MAINTI-NANCE OF SOFTWARE 330 342,685 COPIER RENT/LEASE 340 21,600 OFFICE SUPPLIES 345 29,106 PROFESSIONAL FEES 350 6,570 POSTAGE 365 1,125 SMALL EQUIP. NONCAP 410 20,101 MEMBERSHIPS & SUBSCRIPTIONS 415 1,651 TELEPHONE 420 104,468 TELEPHONE-CELLULAR 421 189,255 TOTAL NON PERSONNEL 1,7964,735 TOTAL CAPITAL OUTLAY 20,019 TIMES SERVICE 203,984 TOTAL EXPENDITURES 277 8,959 TOTAL DEBT SERVICE 203,984	4,523	0	0	0	756	763	763	100.0%
VAC/SICK PAYOUT   160   25,072   TOTAL PERSONNEL   986,804   986,804	0	0	0	0	6,682	3,372	3,372	100.0%
NON PERSONNEL   986,804	1,680	0	0	0	0	0	0	0.0%
NON PERSONNEL   BOOKS & PUBLICATIONS   215   53.75	25,807	0	0	0	0	0	0	0.0%
BOOKS & PUBLICATIONS   215   53.75	844,434	0	0	0	515,023	515,736	515,736	100.0%
BOOKS & PUBLICATIONS   215   53.75								
CLOTHING PROVISIONS   219	0	0	0	0	0	0	0	0.0%
COMMUNICATION EQUIP. NONCAP   220   112,190	0	0	0	0	1,000	1,000	1,000	100.0%
COMPUTER LINES	61,387	0	0	0	134,500	134,500	134,500	100.0%
COMPUTER SOFTWARE NONCAPITAL   235   19,515	124,881	140,708	124,000	115,000	108,850	108,850	108,850	-12.2%
EDUCATION & TRAINING & CERT 250 7,829  ELECTRONICS DISPOSAL 251 0  FOOD PROVISIONS 260 141  GRANT EXPENDITURES 266 0  HOSTING SERVICES 274 0  IDENTIFICATION SUPPLIES 275 0  MAINT. OF MACHINERY & EQUIP 305 27,454  MAINT. OF MACHINERY & EQUIP 305 27,454  MAINT. OF FICE EQUIPMENT 325 0  MAINT. OF OFFICE EQUIPMENT 325 0  MAINT. OF OFFICE EQUIPMENT 325 0  MAINT. OF OFFICE EQUIPMENT 320 342,685  COPIER RENT/LEASE 340 21,600  OFFICE SUPPLIES 345 29,106  PROFESSIONAL FEES 350 6,570  POSTAGE 365 1,125  SMALL EQUIP. NONCAP 410 20,101  MEMBERSHIPS & SUBSCRIPTIONS 415 1,651  TELEPHONE 420 104,468  TELEPHONE 420 104,468  TELEPHONE-CELLULAR 421 189,255  VECC/VALLEY DISPATCH 435 749,572  TOTAL NON PERSONNEL 11,764,735  CAPITAL OUTLAY-COMPUTER SOFTWARE 236 57,637  TOTAL CAPITAL OUTLAY 216 53,615  CAPITAL OUTLAY - COMPUTER SOFTWARE 236 57,637  TOTAL CAPITAL OUTLAY 217,637  TOTAL LEASE PAYMENTS 221 195,025  INTEREST EXPENSE 277 8,959  TOTAL DEBT SERVICE 203,984  TOTAL EXPENDITURES 3,266,775  NET EFFECT ON UFA GENERAL FUND	195,304	0	0	0	208,242	208,242	208,242	100.0%
ELECTRONICS DISPOSAL         251         0           FOOD PROVISIONS         260         141           GRANT EXPENDITURES         266         0           HOSTING SERVICES         274         0           IDENTIFICATION SUPPLIES         275         0           MAINT. OF MACHINERY & EQUIP         305         27,454           MAINT. OF MACHINERY & EQUIP         305         6,644           MAINT. OF MACHINERY & EQUIPMENT         325         0           MAINT. OF OFFICE EQUIPMENT         325         0           MAINTENANCE OF SOFTWARE         330         342,685           COPIER RENT/LESS         340         21,600           OPIECE SUPPLIES         345         29,106           PROFESSIONAL FEES         350         6,570           POSTAGE         365         1,125           SMALL EQUIP. NONCAP         410         20,101           MEMBERSHIPS & SUBSCRIPTIONS         415         1,651           TELEPHONE-CELLULAR         421         189,255	14,990	7,770	130,201	142,201	147,561	147,561	147,561	13.3%
FOOD PROVISIONS 260 141  GRANT EXPENDITURES 266 0  HOSTING SERVICES 274 0  IDENTIFICATION SUPPLIES 275 0  MAINT. OF MACHINERY & EQUIP 305 27.454  MAINT. OF MACHINERY & EQUIP 305 27.454  MAINT. OF OFFICE EQUIPMENT 325 0  MAINTENANCE OF SOFTWARE 330 342.685  COPIER RENT/LEASE 340 21.600  OFFICE SUPPLIES 345 29.106  PROFESSIONAL FEES 350 6.570  POSTAGE 365 1.125  SMALL EQUIP. NONCAP 410 20.101  MEMBERSHIPS & SUBSCRIPTIONS 415 1.651  TELEPHONE 420 104.468  TELEPHONE-CELLULAR 421 189.255  TOTAL NON PERSONNEL 199.251  CAPITAL OUTLAY - COMPUTER SOFTWARE 236 57.637  TOTAL CAPITAL OUTLAY 111,252  DEBT SERVICE 203,984  TOTAL LEXPENDITURES 277 8,959  TOTAL LEXPENDITURES 3,266,775  NET EFFECT ON UFA GENERAL FUND	9,863	0	0	0	10,000	10,000	10,000	100.0%
GRANT EXPENDITURES   266   0     HOSTING SERVICES   274   0     IDENTIFICATION SUPPLIES   275   0     MAINT. OF MACHINERY & EQUIP   305   27,454     MAINT. OF MACHINERY & EQUIP   305   27,454     MAINT. OF OFFICE EQUIPMENT   325   0     MAINTENANCE OF SOFTWARE   330   342,685     COPIER RENT/LEASE   340   21,600     OFFICE SUPPLIES   345   29,106     PROFESSIONAL FEES   350   6,570     POSTAGE   365   1,125     SMALL EQUIP. NONCAP   410   20,101     MEMBERSHIPS & SUBSCRIPTIONS   415   1,651     TELEPHONE   420   104,468     TELEPHONE   420   104,468     TELEPHONE   435   749,572     TOTAL NON PERSONNEL   1,764,735     CAPITAL OUTLAY   216   53,615     CAPITAL OUTLAY - COMPUTER SOFTWARE   236   57,637     TOTAL CAPITAL OUTLAY   111,252     DEBT SERVICE   203,984     TOTAL DEBT SERVICE   203,984     TOTAL EXPENDITURES   3,266,775     NET EFFECT ON UFA GENERAL FUND	120	4,720	1,000	1,000	1,000	1,000	1,000	0.0%
HOSTING SERVICES   274	69	0	0	0	0	0	0	0.0%
DENTIFICATION SUPPLIES   275   0     MAINT. OF MACHINERY & EQUIP   305   27,454     MAINT. OF MACHINERY & EQUIP   305   27,454     MAINT. OF DELOGS & GROUNDS   315   6,644     MAINT. OF OFFICE EQUIPMENT   325   0     MAINTENANCE OF SOFTWARE   330   342,685     COPIER RENT/LEASE   340   21,600     OFFICE SUPPLIES   345   29,106     PROFESSIONAL FEES   350   6,570     PROFESSIONAL FEES   365   1,125     SMALL EQUIP. NONCAP   410   20,101     MEMBERSHIPS & SUBSCRIPTIONS   415   1,651     TELEPHONE   420   104,468     TELEPHONE-CELLULAR   421   189,255     VECC/VALLEY DISPATCH   435   749,572     TOTAL NON PERSONNEL   1,764,735     CAPITAL OUTLAY   216   53,615     CAPITAL OUTLAY - COMPUTER SOFTWARE   236   57,637     TOTAL CAPITAL OUTLAY   111,252     DEBT SERVICE   203,984     TOTAL DEBT SERVICE   203,984     TOTAL EXPENDITURES   3,266,775     NET EFFECT ON UFA GENERAL FUND	0	0	0	0	0	0	0	0.0%
MAINT. OF MACHINERY & EQUIP       305       27,454         MAINT.OF BLDGS & GROUNDS       315       6,644         MAINT. OF OFFICE EQUIPMENT       325       0         MAINTENANCE OF SOFTWARE       330       342,685         COPIER RENT/LEASE       340       21,600         OFFICE SUPPLIES       345       29,106         PROFESSIONAL FEES       350       6,570         POSTAGE       365       1,125         SMALL EQUIP. NONCAP       410       20,101         MEMBERSHIPS & SUBSCRIPTIONS       415       1,651         TELEPHONE       420       104,468         TELEPHONE-CELLULAR       421       189,255         VECC/VALLEY DISPATCH       435       749,572         TOTAL NON PERSONNEL       1,764,735         CAPITAL OUTLAY       216       53,615         CAPITAL OUTLAY-MACH. & EQUIP.       216       53,615         CAPITAL OUTLAY - COMPUTER SOFTWARE       236       57,637         TOTAL CAPITAL OUTLAY       111,252         DEBT SERVICE       221       195,025         INTEREST EXPENSE       277       8,959         TOTAL DEBT SERVICE       203,984         TOTAL EXPENDITURES       3,266,775 <td>47,912</td> <td>44,702</td> <td>51,000</td> <td>41,000</td> <td>60,000</td> <td>60,000</td> <td>60,000</td> <td>17.6%</td>	47,912	44,702	51,000	41,000	60,000	60,000	60,000	17.6%
MAINT.OF BLDGS & GROUNDS       315       6,644         MAINT. OF OFFICE EQUIPMENT       325       0         MAINTENANCE OF SOFTWARE       330       342,685         COPIER RENT/LEASE       340       21,600         OFFICE SUPPLIES       345       29,106         PROFESSIONAL FEES       350       6,570         POSTAGE       365       1,125         SMALL EQUIP. NONCAP       410       20,101         MEMBERSHIPS & SUBSCRIPTIONS       415       1,651         TELEPHONE       420       104,468         TELEPHONE-CELLULAR       421       189,255         VECC/VALLEY DISPATCH       435       749,572         TOTAL NON PERSONNEL       1,764,735         CAPITAL OUTLAY       216       53,615         CAPITAL OUTLAY - COMPUTER SOFTWARE       236       57,637         TOTAL CAPITAL OUTLAY       111,252         DEBT SERVICE       221       195,025         INTEREST EXPENSE       277       8,959         TOTAL LEASE PAYMENTS       221       195,025         INTEREST EXPENSE       277       8,959         TOTAL LEXPENDITURES       3,266,775         NET EFFECT ON UFA GENERAL FUND	0	0	0	0	1,500	1,500	1,500	100.0%
MAINT. OF OFFICE EQUIPMENT         325         0           MAINTENANCE OF SOFTWARE         330         342,685           COPIER RENT/LEASE         340         21,600           OFFICE SUPPLIES         345         29,106           PROFESSIONAL FEES         350         6,570           POSTAGE         365         1,125           SMALL EQUIP. NONCAP         410         20,101           MEMBERSHIPS & SUBSCRIPTIONS         415         1,651           TELEPHONE         420         104,468           TELEPHONE-CELLULAR         421         189,255           VECC/VALLEY DISPATCH         435         749,572           TOTAL NON PERSONNEL         1,764,735           CAPITAL OUTLAY           CAPITAL OUTLAY - COMPUTER SOFTWARE         236         57,637           TOTAL CAPITAL OUTLAY         111,252           DEBT SERVICE           CAPITAL LEASE PAYMENTS         221         195,025           INTEREST EXPENSE         277         8,959           TOTAL DEBT SERVICE         203,984           TOTAL EXPENDITURES         3,266,775	37,276	4,544	15,000	15,000	25,000	25,000	25,000	66.7%
MAINTENANCE OF SOFTWARE       330       342,685         COPIER RENT/LEASE       340       21,600         OFFICE SUPPLIES       345       29,106         PROFESSIONAL FEES       350       6,570         POSTAGE       365       1,125         SMALL EQUIP. NONCAP       410       20,101         MEMBERSHIPS & SUBSCRIPTIONS       415       1,651         TELEPHONE       420       104,468         TELEPHONE-CELLULAR       421       189,255         VECC/VALLEY DISPATCH       435       749,572         TOTAL NON PERSONNEL       1,764,735         CAPITAL OUTLAY       216       53,615         CAPITAL OUTLAY - COMPUTER SOFTWARE       236       57,637         TOTAL CAPITAL OUTLAY       111,252         DEBT SERVICE       221       195,025         INTEREST EXPENSE       277       8,959         TOTAL DEBT SERVICE       203,984         TOTAL EXPENDITURES       3,266,775         NET EFFECT ON UFA GENERAL FUND	1,820 0	0 5,415	1,000	0 21,000	15,000 20,000	15,000 20,000	15,000 20,000	100.0% 1900.0%
COPIER RENT/LEASE   340   21,600	387,652	471,151	498,396	484,896	612,955	612,955	612,955	23.0%
OFFICE SUPPLIES         345         29,106           PROFESSIONAL FEES         350         6,570           POSTAGE         365         1,125           SMALL EQUIP. NONCAP         410         20,101           MEMBERSHIPS & SUBSCRIPTIONS         415         1,651           TELEPHONE         420         104,468           TELEPHONE-CELLULAR         421         189,255           VECC/VALLEY DISPATCH         435         749,572           TOTAL NON PERSONNEL         1,764,735           CAPITAL OUTLAY         216         53,615           CAPITAL OUTLAY - COMPUTER SOFTWARE         236         57,637           TOTAL CAPITAL OUTLAY         111,252           DEBT SERVICE         221         195,025           INTEREST EXPENSE         277         8,959           TOTAL DEBT SERVICE         203,984           TOTAL EXPENDITURES         3,266,775           NET EFFECT ON UFA GENERAL FUND	8,535	12,715	23,000	23,000	29,000	29,000	29,000	26.1%
PROFESSIONAL FEES 350 6,570 POSTAGE 365 1,125 SMALL EQUIP. NONCAP 410 20,101 MEMBERSHIPS & SUBSCRIPTIONS 415 1,651 TELEPHONE 420 104,468 TELEPHONE-CELLULAR 421 189,255 VECC/VALLEY DISPATCH 435 749,572 TOTAL NON PERSONNEL 1,964,735  CAPITAL OUTLAY CAPITAL OUTLAY - COMPUTER SOFTWARE 236 57,637 TOTAL CAPITAL OUTLAY 111,252  DEBT SERVICE 277 8,959 TOTAL DEBT SERVICE 203,984 TOTAL EXPENDITURES 3,266,775 NET EFFECT ON UFA GENERAL FUND	37,210	26,814	14,000	0	0	0	0	-100.0%
POSTAGE 365 1,125  SMALL EQUIP. NONCAP 410 20,101  MEMBERSHIPS & SUBSCRIPTIONS 415 1,651  TELEPHONE 420 104,468  TELEPHONE-CELLULAR 421 189,255  VECC/VALLEY DISPATCH 435 749,572  TOTAL NON PERSONNEL 1,964,735  CAPITAL OUTLAY 2  CAPITAL OUTLAY - COMPUTER SOFTWARE 236 57,637  TOTAL CAPITAL OUTLAY 111,252  DEBT SERVICE 277 8,959  TOTAL DEBT SERVICE 203,984  TOTAL EXPENDITURES 3,266,775  NET EFFECT ON UFA GENERAL FUND	159,656	608,484	630,000	718,504	833,900	833,900	833,900	32.4%
SMALL EQUIP. NONCAP         410         20,101           MEMBERSHIPS & SUBSCRIPTIONS         415         1,651           TELEPHONE         420         104,468           TELEPHONE-CELLULAR         421         189,255           VECC/VALLEY DISPATCH         435         749,572           TOTAL NON PERSONNEL         1,764,735         1,764,735           CAPITAL OUTLAY         216         53,615           CAPITAL OUTLAY - MACH. & EQUIP.         216         57,637           TOTAL CAPITAL OUTLAY         111,252           DEBT SERVICE         236         57,637           TOTAL LEASE PAYMENTS         221         195,025           INTEREST EXPENSE         277         8,959           TOTAL DEBT SERVICE         203,984           TOTAL EXPENDITURES         3,266,775           NET EFFECT ON UFA GENERAL FUND	293	0	0	0	0	0	0	0.0%
MEMBERSHIPS & SUBSCRIPTIONS         415         1,651           TELEPHONE         420         104,468           TELEPHONE-CELLULAR         421         189,255           VECC/VALLEY DISPATCH         435         749,572           TOTAL NON PERSONNEL         1,964,735           CAPITAL OUTLAY         216         53,615           CAPITAL OUTLAY - COMPUTER SOFTWARE         236         57,637           TOTAL CAPITAL OUTLAY         111,252           DEBI SERVICE         221         195,025           INTEREST EXPENSE         277         8,959           TOTAL DEBT SERVICE         203,984           TOTAL EXPENDITURES         3,266,775           NET EFFECT ON UFA GENERAL FUND	33,001	1,456	40,825	40,825	58,825	58,825	58,825	44.1%
TELEPHONE-CELLULAR         421         189,255           VECC/VALLEY DISPATCH         435         749,572           TOTAL NON PERSONNEL         1,964,735           CAPITAL OUTLAY         216         53,615           CAPITAL OUTLAY - COMPUTER SOFTWARE         236         57,637           TOTAL CAPITAL OUTLAY         111,252           DEBT SERVICE         221         195,025           INTEREST EXPENSE         277         8,959           TOTAL DEBT SERVICE         203,984           TOTAL EXPENDITURES         3,266,775           NET EFFECT ON UFA GENERAL FUND	3,193	1,544	3,250	7,750	28,050	28,050	28,050	763.1%
VECC/VALLEY DISPATCH         435         749,572           TOTAL NON PERSONNEL         1,964,735           CAPITAL OUTLAY         216         53,615           CAPITAL OUTLAY - COMPUTER SOFTWARE         236         57,637           TOTAL CAPITAL OUTLAY         111,252           DEBT SERVICE         221         195,025           CAPITAL LEASE PAYMENTS         221         195,025           INTEREST EXPENSE         277         8,959           TOTAL DEBT SERVICE         203,984           TOTAL EXPENDITURES         3,266,775           NET EFFECT ON UFA GENERAL FUND	101,562	0	0	0	71,750	71,750	71,750	100.0%
1,964,735	145,577	0	0	0	219,500	219,500	219,500	100.0%
CAPITAL OUTLAY         216         53,615           CAPITAL OUTLAY - MACH. & EQUIP.         216         53,615           CAPITAL OUTLAY - COMPUTER SOFTWARE         236         57,637           TOTAL CAPITAL OUTLAY         111,252           DEBT SERVICE         221         195,025           INTEREST EXPENSE         277         8,959           TOTAL DEBT SERVICE         203,984           TOTAL EXPENDITURES         3,266,775           NET EFFECT ON UFA GENERAL FUND	740,944	0	0	0	0	0	0	0.0%
CAPITAL OUTLAY-MACH, & EQUIP.         216         53,615           CAPITAL OUTLAY - COMPUTER SOFTWARE         236         57,637           TOTAL CAPITAL OUTLAY         111,252           DEBT SERVICE         221         195,025           INTEREST EXPENSE         277         8,959           TOTAL DEBT SERVICE         203,984           TOTAL EXPENDITURES         3,266,775           NET EFFECT ON UFA GENERAL FUND	2,111,243	1,330,023	1,531,672	1,610,176	2,586,633	2,586,633	2,586,633	68.9%
CAPITAL OUTLAY - COMPUTER SOFTWARE   236   57,637   TOTAL CAPITAL OUTLAY   111,252	***************************************							
111,252     111,252	873,780	9,995	0	0	0	0	0	0.0%
DEBT SERVICE         221         195,025           CAPITAL LEASE PAYMENTS         221         195,025           INTEREST EXPENSE         277         8,959           TOTAL DEBT SERVICE         203,984           TOTAL EXPENDITURES         3,266,775           NET EFFECT ON UFA GENERAL FUND	0	0	0	0	0	0	0	0.0%
CAPITAL LEASE PAYMENTS         221         195,025           INTEREST EXPENSE         277         8,959           TOTAL DEBT SERVICE         203,984           TOTAL EXPENDITURES         3,266,775           NET EFFECT ON UFA GENERAL FUND	873,780	9,995	0	0	0	0	0	0.0%
CAPITAL LEASE PAYMENTS         221         195,025           INTEREST EXPENSE         277         8,959           TOTAL DEBT SERVICE         203,984           TOTAL EXPENDITURES         3,266,775           NET EFFECT ON UFA GENERAL FUND								
NTEREST EXPENSE	0	0	0	0	0	0	0	0.0%
TOTAL DEBT SERVICE 203,984  TOTAL EXPENDITURES 3,266,775  NET EFFECT ON UFA GENERAL FUND	0	0	0	0	0	0	0	0.0%
NET EFFECT ON UFA GENERAL FUND	0	0	0	0	0	0	0	0.0%
NET EFFECT ON UFA GENERAL FUND	3.829.456	1,340,018	1,531,672	1,610,176	3,101,656	3.102.369	3.102.369	102.5%
	0,027,400	1,0-0,010	1,001,072	1,010,170	0,101,000	0,102,007	0,102,007	102.3/6
	-2,961,683	-1,336,887	-1,531,672	-1,610,176	-3,099,856	-3,102,369	-3,102,369	102.5%
NET EFFECT ON UFA GENERAL FUND BUDGET (EXCLUDING NET EFFECT OF						1 402 052		
TRANSFERS)		IT 1			-1,680,740	-1,683,253	-1,683,253	9.9%
Transfer to IT from Adr	inistration for B	IT from Logistic usiness Tech & I	ntel Manager c	and GIS Analyst	346,223 302,483			
Transfe	to IT from Log	istics for Comm isfer to IT from F	unications good	ds and services	667,150			

## Statement of Purpose and Services Provided

The Fire Prevention Division works together with businesses, city departments, developers and community partners to provide the life safety standards expected by our citizens where they live, work and play in their communities. We provide technical information using a consultant-like and service-oriented approach. The Fire Prevention Division is also responsible for the application, administration and enforcement of the International Fire Code as adopted by the State and your communities. This process provides fire and life safety standards for buildings, helping to protect people and property from the hazards of fire, explosion or dangerous conditions in new and existing buildings and promote firefighter and emergency responder safety during emergency operations.

We provide a wide range of business services, including:

- Technical plan reviews of new construction projects including: Fire protection systems, fire sprinklers, fire alarms, and special systems
- Acceptance testing for fire protection and alarm systems
- Fire safety inspections for existing facilities
- Standby duties for large public events
- Fireworks permits for public displays
- Hazardous Materials Permits

## Division Manager Budget Message

The COVID-19 pandemic presented a unique challenge for our Fire Prevention Division in 2020. Even with the pandemic, our inspection numbers were up for the fourth year in a row in addition to an increase in other activities. To illustrate, we experienced an increase of over 1,300 inspector plan reviews for new construction as well as an increase in the number of inspections of existing high hazard occupancies. We also adapted our processes to continue our service delivery without delay. As an example, we utilized virtual inspections for the health care facility inspections and other high-risk occupancies such as adult care and childcare facilities using guidelines suggested by NFPA and the Fire Marshal's association of Utah.

This was successful in protecting the health of the occupants and our staff and ensuring that life safety, fire protection equipment, and building safety elements were maintained and functional. We inspected over 300 such facilities in 2020. With an additional inspector position approved last year, we estimated that we will be able to capture 250 high risk facility inspections that we have not been able to in the past. As our new inspector grew and learned more of the technical aspects of the job, and Fire Prevention staff stepping up to assist, we got it done.

One example of higher risk facilities we inspected was apartment buildings. We started our focus on apartment complexes as these have the highest incidence of fire in our service area. We inspected fire sprinkler systems, assured emergency access to buildings, and provided apartment management with fire safety and regulation information. Education and knowledge are powerful in creating fire safety partners to reduce risk. Making this first contact was an important step in establishing a relationship with these managers as we move forward to help reduce the incidence of fire.

High risk occupancies are determined by using local fire occurrence data, state and local statistics, and looking at buildings that have potential for high life loss due to fire. Examples of high-risk occupancies are:

- Apartment Complexes, such as Incline Senior Apartments in Herriman and Legacy Village in Taylorsville
- Assembly Occupancies such as Los Coyotes Night Club in Kearns and Regal Crossroads Theaters in Taylorsville
- Storage Occupancies such as The HB Group, LLC, in Herriman and Cubes Self Storage in Millcreek
- Hotels & Motels such as Hyatt Place Hotel in Cottonwood Heights and Gold Miner's Daughter in Alta
- Hospitals, Health Clinics, Day Care Facilities (Currently capture annually)
- Hazardous Materials Facilities (Currently have permits for over 700 annually that generated \$177,000 in revenue for 2020)

Moving forward, we must remain proactive and capture more of our higher risk facilities on an annual basis and even out the workload of inspectors. We have analyzed the total number of existing high-risk buildings and, as of now, we have at least 500. We inspected 250 this last fiscal year. To cover more of our high hazard inspections on an annual basis, I am asking for an additional inspector at an initial cost of \$62,284 in FY21/22 (hire date planned for 1/1/2022, full-year cost \$124,568). This ask is to help us meet high hazard inspections and keep up with construction demand. This ask will help us keep economic development moving forward and capture more of our high hazard occupancy safety inspections. It will also help even out the workload of our inspectors which is essential to maintain quality of inspections. This will help us keep our citizens safe as they enter a public space.

Our FY21/22 budget includes a restructure of the Fire Prevention pay plan to provide additional pay to match the responsibilities of the Fire Marshall and Fire Prevention Specialists. The restructure is set to take place over three years. The estimated total cost of the proposed adjustment for this fiscal year is \$37,570. FY22/23 and FY23/24 are \$17,323 and \$12,623, respectively. For more information about the pay plan restructure, details are provided in the Personnel section.

Our proactive approach over the next three years are as follows:

#### FY21/22

- Adding an additional inspector the benefits to adding an additional Inspector FTE are as follows:
  - o Proactive approach to keeping our citizens safe as they enter a public space
  - We are not taking care of the public if we don't get into these spaces
  - o Helps us capture more of our high hazard inspections annually
  - Utilizing trained full-time fire prevention inspectors for high hazard occupancy inspections places a trained code professional in each community to tackle the more technical applications of the fire code
  - o Helps even out the workload in our Division to maintain quality of inspections
- Evaluating workload and ability to capture all high hazard inspections annually

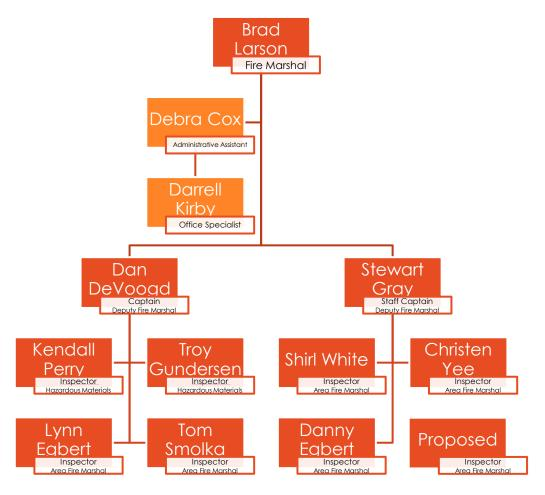
#### FY22/23 and F23/24

- Add a Community Risk Reduction Specialist to the team the benefits to adding this position are:
  - o Proven position in evaluating inspection data, risk data, and developing effective programs to reduce fire risk and life safety risks in our communities
  - o In addition to evaluating inspection data, this position works with fire investigators to identify behavioral patterns that contribute to fire risk
  - With inspection, life safety and behavioral risk data collected and analyzed, this position would work with Information Outreach (IO) to develop an effective educational program addressing these risks for our communities. For example, they coordinate with IO on a program to help reduce apartment fires each year by utilizing flyers, education programs, media, and inspection program.
- Add another inspector adding this position would be based on an evaluation of number of high hazard inspections and workload from the previous year.
- Add an inspector for Hazardous Material Permit program: currently we manage over 700 permits with two individuals, maximum we can do. We estimate there are 350 we are not capturing. This position generates revenue to help recover cost.
- Evaluate the need to increase Hazardous Materials Permit fees: Analysis was performed in FY20/21 but Fire Prevention has been hesitant to do so based on COVID effect to businesses. The last evaluation was performed in 2002.

### **Budget Message Summary:**

- Despite COVID, our total number of inspections increased for the third year in a row due to new construction and capturing more inspections of existing high hazard businesses.
- Inspection of critical life safety facilities was maintained.
- Addition of another inspector will help us capture more of our high hazard inspection demand.
- Remaining proactive is expected to require at least one additional inspector, another hazardous materials inspector, and a Community Risk Reduction Specialist over the next three years.
- These priorities will help us keep up with economic development, inspect high hazard occupancies on a regular basis, and analyze community risk and develop effective strategies moving forward.

## Organizational Structure



## Staffing (FTEs)





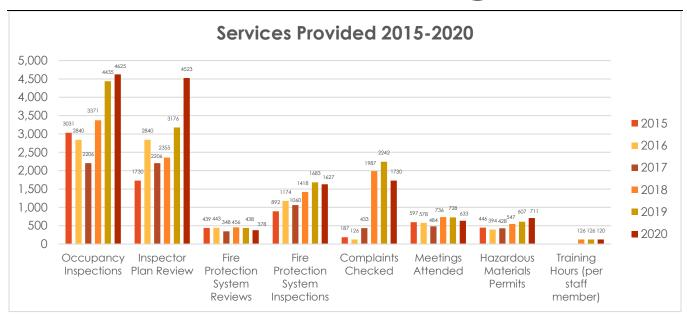
Part-Time 0

### Performance Measures

	2016	2017	2018	2019	2020	2021 Estimate
Occupancy Inspections	2,840	2,206	3,371	4,435	4,625	4875
Inspector Plan Review	2,840	2,206	2,355	3,176	4,523	4500
Fire Protection System Reviews	443	348	456	438	378	400
Fire Protection System Inspections	1,174	1,060	1,418	1,683	1,627	1600
Complaints Checked	126	433	1,987	2,242	1,638	1800
Meetings Attended	578	484	736	728	633	650
Hazardous Materials Permits	394	428	547	607	719	720
Training Hours (per staff member)			126	126	126	126

## FY20/21 Accomplishments

- Inspection Software: We implemented a digital inspection program for all types of inspections using the software Survey 123. This accomplished several things:
  - Expanded our capacity to track and monitor regular safety inspections for our businesses
  - o Will enhance our ability to make better risk reduction plans through data
  - o Enhanced the ability of fire crews awareness level for their first due areas familiarization
  - Will provide a more accurate picture of the number of high hazard occupancies and our ability to inspect them annually
- With the addition of another inspector, we inspected 250 existing high hazard occupancies that we have not been able to before.
- Completed over 300 inspections on hospitals, health clinics, memory care, day care and nursing homes as well as 550 inspections for hazardous materials use, storage and dispensing businesses
- Improved accounting of secure key systems (Knox and Supra keys) with Check-It program to assure compliance with state law
- Gained two National Certifications for staff members International Code Council Fire Inspector II and Fire Plans Examiner – increasing knowledge, application of fire code benefiting businesses and safety
- Staff received 60 hours of nationally accredited training on administration, application of the fire
  code, improving professionalism, knowledge and application of safety regulations to improve
  community safety in addition to 20-30 hours of medical training and 40 hours of firefighter training.
- Completed a total of 6,553 fire safety inspections for 2020. (Occupancy Inspections and Fire Protection System inspections)



## FY21/22 Action Items

- Capture more high-risk annual inspections will require an additional inspector (Goal 1)
- Finish evaluation of total number of high hazards in service area using Survey 123 and GIS tools (Goal 1)
- Finalize plan to capture all high hazards by an annual fire safety inspection (Goal 1)
- Evaluate number of hazardous materials facilities not currently permitted and inspected regularly and develop a plan to capture all annually (Goal 1)
- Complete Canyons fire supply and access evaluation (Initiative 1)
- Provide at least 60 hours of nationally accredited code and leadership training to staff (Goal 4)

## **Budget Detail**

Revenue (fee schedule shown in Exhibit A)

### Hazardous Materials and Tank Permits \$180,000

Permit fees are calculated based on best estimate for amount of time to complete inspection including travel time and paperwork. The fee does not include re-inspection time that occurs regularly.

### Firewatch Reimbursements \$9,000

Fire Prevention personnel monitor large gathering events at Salt Air to help assure adequate exiting, fire protection systems function, fireworks inspection, general fire safety and occupant load control. Reimbursements are \$75 per hour per inspector. This revenue may be in flux due to continuance of COVID mass gathering restrictions during 2021.

#### Fireworks Permits \$6.000

Outdoor public display covers permit process paperwork, plan review, site visit and fire prevention staff member standby during event. Open Flame before Proximal Audience – Indoor approved pyrotechnics charge for paperwork and inspection. If standby is required, fee is \$75 per hour per inspector. This revenue may be in flux due to continuance of COVID mass gathering restrictions during 2021.

### Personnel

### Inspector Pay Restructure \$37,600 (prepared by Assistant Chief Dominic Burchett)

A proposal to restructure the Fire Prevention Division was presented to the Benefits & Compensation Committee in March 2021. This plan outlined a pay scale that staff believes matches the responsibilities of the Fire Prevention Division. The proposal to pay these positions slightly higher than other specialists will allow staff to memorialize and highlight the Fire Prevention Division in the current pay plan while providing the positions pay equivalent to their current responsibilities.

The Fire Prevention Specialists work as Fire Marshal for the communities to which they are assigned. These positions are highly accountable to the elected and professional leadership in the municipality and key to their economic development and the safety of the citizens. In similar organizations with multiple municipalities, compensation for these positions lies between Firefighter and Captain. The proposal is to add a Specialist III rank to the Fire Prevention Division. The additional pay will be directly tied to a higher level of certification and experience. These positions will be called Fire Prevention Specialist IIIs and they function as Area Fire Marshals for the municipalities they serve. The Specialist III payrate is proposed to be 7% over Firefighter Specialist II.

The Fire Marshal has the responsibility of all Fire Prevention and Code Enforcement for the UFA Service area. Similar larger agencies with multiple municipalities compensate this position at an Assistant or Deputy Chief Level. This proposal is to transition the Fire Marshal position to the same pay as the Operations Chief over a three-year period, and transition to an exempt position effective July 1, 2021. The Fire Marshal will continue to report directly to an Assistant Chief and has been included as part of Command Staff effective February 15, 2021.

The total cost for these proposed adjustments:

FY 21/22: \$37,600FY 22/23: \$12,623FY 23/24: \$12,623

#### Additional Inspector/Area Fire Marshall position \$62,284

We propose an additional Inspector/Area Fire Marshal to capture more high hazard annual inspections, help even out workload of existing area fire marshals. Current existing workload is calculated to be higher than the 4-6 inspections per day using NFPA formula for maintaining quality fire inspections. Annual personnel costs are expected to be \$124,568, however, this position is expected to be filled January 1, 2022, resulting in a half-year of personnel costs (\$62,284). Additional costs associated with the position and budgeted for in the non-personnel line items for our division include \$2,600 in training and \$500 in books. Approximately \$8,400 are anticipated to impact other divisions budgets for vehicle fuel/maintenance, computer and communications equipment, and travel. Logistics has confirmed that it has an existing fleet vehicle available for assignment to this position.

### Overtime \$38,200

The budget reflects a slight increase resulting from the net effect of the impact of the mid-year market adjustment to sworn personnel wages (\$9,900) offset by overtime savings from the Fire Marshall position being made exempt (\$9,200). A breakdown of the use of overtime is shown below:

Description	Amount
Saltair, fireworks shoots (July 4 <sup>th</sup> & 24th, Homecomings)	\$23,500
Weekend travel or training – Educode – March 2022	\$7,500
Fireworks Patrol for July 4th & 24 <sup>th</sup> (four staff for 24 hrs)	\$7,200

Note: Prevention did not include cadre overtime in its budget, resulting in a \$15,000 reduction in overtime costs.

## Capital Outlay

None

## Non-Personnel Detail by Account

Account	Description		Account Total
10-91-215	BOOKS AND PUBLICATIONS		\$1,200
	Fire code reference books, training manuals, print and electronic		
10-91-219	CLOTHING PROVISIONS		\$200
	Civilian attire for 2 positions		-
10-91-250	EDUCATIONAL TRAINING / CERTIFICATIONS		\$11,800
	State/National fire inspection certifications for personnel	1,000	•
	Conference – ICC EduCode (10)	8,000	
	Conference – 2022 NFPA International (2)	2,200	
	Conference – Utah Fire Marshal's Association (6)	600	
10-91-260	FOOD PROVISIONS		\$200
	Hosting FMAU meetings, developer meetings, etc.		·
10-91-345	OFFICE SUPPLIES		\$500
	Miscellaneous office supplies		
10-91-365	POSTAGE		\$200
	Certified mail for permits		
10-91-370	PRINTING		\$900
	PROJECT: Fire Safety Brochures – Apartment Managers		
10-91-410	SMALL EQUIPMENT NONCAP		\$2,920
	Office Equipment – protective screens	1,000	
	PROJECT: Office furniture/equipment for new Inspector	1,920	
10-91-415	MEMBERSHIPS & SUBSCRIPTIONS		\$3,300
	National Fire Protection Association code subscription	1,400	
	International Code Council Jurisdiction	500	
	International Association of Arson Investigators (IAAI)	500	
	Fire Marshal's Association of Utah	550	
	National Fire Protection Association (NFPA)	350	

## APPENDIX A

## Fee Schedule

MATERIAL	SOLID LBS	LIQUID GAL.	GAS CUB. FT	FEE'S UFA
Above Ground Tanks			≤ 500 cub. ft.	\$195
Installation (flammable)			R-3 Occup. Exempt	\$75/hour
Below Ground Tanks			≤ 500 cub. ft.	\$195
Installation (flammable)			R-3 Occup. Exempt	\$75/hour
Above Ground Tanks				\$395
Installation (flammable)		≥ 500 gal		\$75/hour
Below Ground Tanks		_ = = = = = = = = = = = = = = = = = = =		\$395
Installation (flammable)		≥ 500 gal		\$75/hour
Pyroxylin plastics. Cellulose		_ 555 gs		φ, σ, σ σ .
nitrate (pyroxylin) plastics				
(annually)	≥ 25 lbs			\$195
Body Shop / Garage under	<u>- 20 103</u>			Ψ170
5,000 sq. ft. (annually)				\$195
Fireworks - Outdoor Public				\$485
Display (per event) Cities,				\$75/hour, pe
County Exempt				inspector
				irispecioi
Open Flame Proximal				
Audience Indoor Approved				\$195
Fireworks (per event)				\$75/hour
		More than 9 sq ft for		
		flammable liquid		
		spray application or <u>&gt;</u>		
Application of Flammable		55 gal for dip tank		
Finishes, Spray or Dip.		operations		\$195
, , ,			≤ 200 cub. Ft. Corrosive	
Hazardous Materials			or Oxidizer	
(annually)	< 500 lbs	<u>≤</u> 55	≥ 504 cub. Ft. Oxygen	\$195
(armean))				φινο
Llawarda ca Markariala			≥ 200 cub. Ft. Corrosive	
Hazardous Materials	> 500 II	> 55	or Oxidizer	<b>CO 40</b>
(annually)	≥ 500 lbs	<u>≥</u> 55	≥ 504 cub. Ft. Oxygen	\$240
"H" Occupancy Hazardous				
Materials Permit Dispense and				
Use (annually)		<u>&lt;</u> 500 gal. tank	≤ 500 cub. Ft.	\$195
"H" Occupancy Hazardous				
Materials Permit Dispense and			≥ 500 cub. Ft. or any	
Use (annually)		≥ 500 gal. tank	highly toxic gas	\$485
Other Occupancy Hazardous			5 , 9	,
Materials Permit Dispense and				
Use. (annually)		≥ 500 gal. tank	≥ 500 cub. Ft.	\$195
oos. (armoany)		<u>- 500 gai. Iarik</u>	≥ 500 lbs.	Ψί/Ο
			2 300 lbs. Level 2 or 3 Aggregate	
Aerosol Products (annually)			Qty.	\$195
		Indoors > 1 asi	QIY.	φ173
Flammable Cryogenic Fluid		Indoors ≥ 1 gal		¢105
(annually)		Outdoors <u>&gt;</u> 60 gal.		\$195

				FIRE PREVE	NTION		.,	,		
		ACTUAL	ACTUAL	ACTUAL	BEGINNING	FINAL	PROPOSED	TENTATIVE	ADOPTED	% INCREASE BEGINNING
	GL	FY17-18	FY18-19	FY19-20	FY20-21	FY20-21	FY21-22	FY21-22	FY21-22	FY21 to FY22
		Prev 91	Prev 91	Prev 91	Prev 91	Prev 91	Prev 91	Prev 91	Prev 91	BUDGET
REVENUE										
HAZARDOUS MATERIALS & TANK PERMITS	1035120	99,100	136,803	160,625	175,000	175,000	180,000	180,000	180,000	2.9%
FIRE WATCH REIMBURSEMENTS	1035121	13,050	11,363	7,050	10,500	10,500	9,000	9,000	9,000	-14.3%
FIREWORKS PERMITS	1035122	6,970	6,045	2,875	6,000	6,000	6,000	6,000	6,000	0.0%
TOTAL REVENUE		119,120	154,210	170,550	191,500	191,500	195,000	195,000	195,000	1.8%
PERSONNEL EXPENDITURES										
SALARIES	100	697,844	723,291	804,310	925,256	935,024	1,027,090	1,027,901	1,027,901	11.1%
OVERTIME	120	36,298	36,208	34,105	37,500	37,500	38,200	38,200	38,200	1.9%
OVERTIME - CADRE	125	0	0	0	15,000	15,000	0	0	0	-100.0%
OTHER BENEFITS	130	299,642	5,625	2,808	4,504	4,504	642	646	646	-85.7%
MEDICAL/DENTAL/LIFE INSURANCE	132	0	133,073	136,246	157,585	157,585	149,783	149,783	149,783	-5.0%
RETIREMENT CONTRIBUTIONS	133	0	163,866	182,923	212,289	214,628	235,556	235,706	235,706	11.0%
PAYROLL TAX	134	0	15,254	14,734	19,583	19,725	23,328	23,390	23,390	19.4%
WORKERS COMP	135	15,385	14,750	13,902	22,291	22,506	22,499	22,501	22,501	0.9%
VEBA CONTRIBUTION	136	0	0	0	0	0	14,025	13,137	13,137	100.0%
UNIFORM ALLOWANCE	140	7,035	7,315	7,560	8,400	8,400	8,820	8,820	8,820	5.0%
VAC/SICK PAYOUT	160	0	10,331	0	0	0	0	0	0	0.0%
TOTAL PERSONNEL EXPENDITURES		1,056,203	1,109,713	1,196,588	1,402,408	1,414,872	1,519,943	1,520,084	1,520,084	8.4%
NON PERSONNEL EXPENDITURES										
BOOKS & PUBLICATIONS	215	1,072	6,122	1,652	1,200	1,200	1,200	1,200	1,200	0.0%
CLOTHING PROVISIONS	219	0	197	137	200	200	200	200	200	0.0%
COMPUTER SOFTWARE NONCAPITAL	235	598	698	0	500	500	0	0	0	-100.0%
EDUCATION & TRAINING & CERT	250	7,995	7,747	6,455	12,000	12,000	11,800	11,800	11,800	-1.7%
FOOD PROVISIONS	260	42	150	196	200	200	200	200	200	0.0%
MAINT. & REPAIRS OF FIRE HYD	300	34,832	0	5,000	0	0	0	0	0	0.0%
OFFICE SUPPLIES	345	233	403	369	500	500	500	500	500	0.0%
POSTAGE	365	0	171	0	200	200	200	200	200	0.0%
PRINTING CHARGES	370	700	610	463	900	900	900	900	900	0.0%
SMALL EQUIP. NONCAP	410	4,379	2,706	4,151	3,000	3,000	2,920	2,920	2,920	-2.7%
MEMBERSHIPS & SUBSCRIPTIONS	415	2,642	2,341	2,962	3,250	3,250	3,300	3,300	3,300	1.5%
TOTAL NON PERSONNEL EXPENDITURES		52,494	21,145	21,384	21,950	21,950	21,220	21,220	21,220	-3.3%
TOTAL EXPENDITURES		1,108,697	1,130,858	1,217,972	1,424,358	1,436,822	1,541,163	1,541,304	1,541,304	8.2%
NET EFFECT ON UFA GENERAL FUND BUDGET		-989,576	-976,648	-1,047,422	-1,232,858	-1,245,322	-1,346,163	-1,346,304	-1,346,304	9.2%
NET EFFECT ON UFA GENERAL FUND BUDGET (EXCLUDING NET EFFECT OF TRANSFERS)							-1,346,163	-1,346,163	-1,346,163	9.2%

## Statement of Purpose and Services Provided

Arson and Explosive related incidents are considered two of the most dangerous criminal activities that threaten our citizens. The need exists to protect the citizens of our jurisdiction from loss of life and property by reducing the crime of arson, arson-related crimes, improvised explosive devices (IEDs) and the prevention of future violent crimes. The Special Enforcement Division addresses this need by establishing a sound foundation of effective enforcement, focusing on the apprehension of the offender, while in partnership with other Local, State and Federal law enforcement agencies. The team utilizes highly trained and certified canines (K-9s) that assist with accelerant and explosives detection. Special Enforcement houses an FBI accredited Bomb Squad and is a member of the Joint Terrorism Task Force (JTTF). Special Enforcement provides support to our law enforcement partners in tactical and other law enforcement operations and provides Bomb Squad coverage to neighboring jurisdictions and counties.

- Conducts origin and cause investigations for fire related calls for service
  - o If the cause is criminal, we investigate and apprehend offenders.
- Performs render safe procedures for IED, bombs and explosive related calls
- Investigation of crimes associated with explosives, IED, HME, incendiary devices, etc.
- Support law enforcement agencies served by the UFA for explosive related emergencies tactical operations and tactical medical support
- K9 support across the Wasatch Front for both accelerant and explosive detection
- Permits for commercial blasting
- Disposal of found explosives, fireworks and ammunition
- Apprehension and arrest of offenders
- Utilize one Explosive Detecting K-9, one ATF certified Accelerant Detecting K-9
- Manages the SWAT Paramedic Program
- Conducts Professional Standards investigations as needed or assigned and conducts background investigations for new-hire personnel

## Division Manager Budget Message

The Special Enforcement Division is tasked with a very complex mission. The four areas of Special Enforcement provide a unique and necessary service to the public not provided by any of our public safety partners served within UFA's service area. We stand by and make a commitment to the community to protect them from crimes associated with the use of fire, explosives, fire as a weapon and providing lifesaving medical care in extremely hostile and dynamic environments.

Our goal is to meet the priorities in the UFA Strategic Plan through professionalism and dedication to the public. We strive to meet industry standards and best practices through our training, equipment, operational readiness and responses times. We have created a culture of pride and ownership and are often looked to by our public safety partners as a model for readiness and response. We strive to be ready and able to respond to the most dangerous and threatening situations the public may experience and mitigate those situations. Special Enforcement is committed to engaging stakeholders through public outreach and training for both private and public sectors.

We strive to continue to provide professional development by responsibly funding training and equipment to the personnel assigned to the division. Special Enforcement recognizes that its greatest asset is the personnel assigned who are committed and ready to respond to the critical needs of the public. We are committed to investing in the employees by continuing to fund stand by pay and continuing an apprentice program with succession planning to meet the future needs of our division.

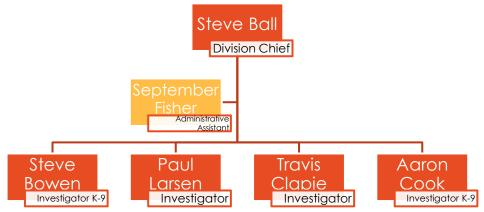
### For Future Budget Consideration

An option for consideration by the UFA Board is to add an Additional Investigator/Bomb Technician. Special Enforcement has experienced an increased workload without an increase in staffing. We have taken on the new following responsibilities over the last few fiscal years:

- New hire background investigations
- Professional Standards investigations
- Increased its operational capability for supporting UFA partner agencies for SWAT/tactical support with certified Tactical Bomb Techs to Riverton, Herriman and Cottonwood Heights Police Departments
- Expanded the SWAT Paramedic Program to provide highly trained and experienced SWATtrained and certified Paramedics to UFA partner agencies

Though often difficult, we have taken on these assignments while maintaining our operational status; our training regimen has suffered and we've had to cut back on Squad training. In the last three years, Special Enforcement conducted and completed over 100 background investigations of new hire firefighters as well as conducted several Professional Standards investigations and inquiries. This does not include part-time and support staff background checks. The response call volume in Special Enforcement stayed statistically even while these new responsibilities were accomplished. These duties have put a strain on other cases being worked as well as affecting our training schedules. The members of Special Enforcement performed phenomenally under time constraints and the normal stresses of the job. Our staff members often find themselves in a use or lose status for accrued leave.

## Organizational Structure



Special Enforcement utilizes personnel from Emergency Operations for six months to help with new hire background investigations and peak workload. All costs (salary, overtime, and benefits) are covered by the Special Enforcement division budget for the time they are assigned to the position. Their absence from Ops does require overtime to cover their shifts. These positions are not represented on the organizational chart above or staffing below.

## Staffing (FTEs)



## Performance Measures

- Respond to 100% of calls for service for Fire-related investigations
- Respond to 100% of calls for service for Explosive-related emergencies and investigations
- Respond to SWAT call outs and operations with sufficient medical support
- Support UFA Public Safety Partners with specialized equipment and skillset
- Conduct thorough fact-finding investigations for Professional Standards
- Conduct through background investigations for prospective new employees ensuring the best candidates are selected for employment
- Provide public and private outreach and training to public safety partners and companies

## FY20/21 Accomplishments

- Performed:
  - o 197 Fire investigations
  - 1 Fatal Fire investigation
  - o 68 Bomb/explosive-related responses
  - o 35 Confirmed arson cases
  - 12 Confirmed arson assists
  - o 10 Arrests
  - o 10 SWAT Assists
  - o 11 Explosive detection K-9 deployments
  - 18 Forensic blood draws
  - o 2,500 Pounds of ammunition/fireworks disposed
  - o 47 New hire Firefighter background investigations
- Participated in:
  - 2 FBI JTTF/Counter-IED case
  - 104 UFA SWAT Paramedic deployments
  - 4 Multi-jurisdictional directed enforcement operation support
- Assisted with Part-Time EMS and civilian background investigations
- Conducted several Professional Standards Inquiry/Investigations (not listing the number or type)

### FY21/22 Action Items

- In connection with the Professional Development plan, and throughout the budget year, continue apprentice program and formalize succession planning (Goal 4)
- Provide continued support for all public safety agencies served by UFA (Goal 2)
- Expand SWAT Paramedic Program to support all UFA LE partners (Initiative 3)
- Integrate Tactical Bomb Tech program to SWAT Teams served by UFA (Initiative 2)
- Enhance response capability to WMD and Tactical Bomb incidents (Initiative 2)
- By September 2021, refine background Investigations for new hire personnel (Goal 1)

## **Budget Detail**

### Revenue

### Event Billings \$15,000

Fees are charged for event security and bomb sweeps at third party events. These types of events are mass gatherings and not sponsored by UFA or a member jurisdiction. Examples are the Sundance Film Festival, marathons, Iron Man races, and ski competitions.

### Blasting Permits \$1,500

Blasting permits and fees are collected and fall in line with other permits issued by UFA at \$350 per annual permit and \$75 per site fee. The permit process and requirements are in accordance3 with International Fire Code section 5601.2.4.1. The permit fees include a UFA Bomb Technician for onsite inspection for permit and code compliance.

### **SWAT Reimbursement \$27,000**

UFA has nine Paramedics who have been POST-certified to function as part of the Unified Police Department (UPD) and Riverton/Herriman SWAT teams. UFA is reimbursed 50% of training costs by participating agencies. Estimated revenues are based on 1,370 hours at \$40 per hour.

### Personnel

### Upgrade One Investigator/Technician Position to Staff Captain \$19,421

The creation of the Unit Leader position would greatly assist in succession planning for future Division Chief, allow for personnel professional development and create upward mobility and promotion opportunities for personnel choosing this highly specialized career path. This position will bring immediate value by way of having more than one member perform Professional Standards Investigations. A Staff Captain will take on additional supervisory duties including but not limited to training coordinator, line personnel performance evaluations, and program management (Arson Investigations, background investigations management etc.). A formal process would take place with emphasis on project management, personnel leadership and technical competence. The current Special Enforcement Division Chief, as well as several investigators are retirement eligible. As a new generation of Investigator/Bomb Techs rise through the program, an identified operational shortfall is the preparation for current and future staff to enhance their career goals and prepare for leadership rolls and opportunities within the division while maintaining institutional knowledge.

#### Transfer of Firefighter Investigator from Emergency Operations Division \$59,828

In FY19/20, Special Enforcement was able to budget our cadre Investigator for the last quarter of the year from Emergency Operations for full-time assistance during the new hire firefighter background investigations. Not only was the allocation invaluable for completing over 40 backgrounds in a timely manner, but current full-time personnel were afforded the opportunity to take leave when previously not allowed. The training Investigator was able to gain necessary field experience, participate in regular training, and the division gained an increased efficiency in the office (equipment maintenance, etc.). This short period of time has allowed the regular full-time personnel to share the workload and take advantage of their accrued leave to spend more time with their families and increase the time between on-call rotations. For FY21/22, we propose to increase the timeframe from three to six months for the training Investigator to transfer in to Special Enforcement, providing assistance during peak workloads.

#### Overtime \$116,100

The overtime budget is primarily used for calls for service after business hours, on weekends, on holidays, and to pay for the part-time Investigator position for training and calls. Overtime is also utilized to fund the Cadre Bomb Tech and Fire Investigator. The establishment of the program over the last several years was successful.

### **SWAT Paramedic Overtime \$54,000**

The SWAT Paramedic program is being transferred from Emergency Operations to Special Enforcement to allow the Division Manager to manage the budget, schedule training, allocate personnel to partner agencies for SWAT support, and increase service delivery to all partner law enforcement agencies. As mentioned above in the Revenue section, 50% of the training costs are reimbursed by UPD and Herriman/Riverton SWAT.

### Standby Pay \$17,446

Standby pay line item is the continuation of additional compensation for positions that are required to be on-call. Every week of the year an Arson/Bomb Technician is required to be on-call for after hour's fire and explosive-related response. This individual must be available at any time, severely affecting/limiting their personal time off. If no calls for service occur, the on-call receives no compensation for this disruption to their family and personal lives, therefore, 8 hours of accrued time is provided for each week on standby (8 hours x 52 weeks = 416 hours), allowing for leave throughout the year with any remaining time in the bank paid out annually.

### Capital Outlay

None

### Non-Personnel Detail by Account

Account	Description	Account Total
10-86-250	EDUCATION, TRAINING & CERTIFICATION	\$4,000
	Course fees, training materials, books and publications, cadaver lab for SWAT Medics	
10-86-305	MAINTENANCE OF MACHINERY & EQUIPMENT	\$1,500
	Parts and service for existing equipment	
10-86-350	PROFESSIONAL FEES	\$1,000
	Registration of specialized equipment, database access, rent – Station#107	
10-86-410	SMALL EQUIPMENT NON-CAP	\$15,000
	Hand tools, batteries, supplies; training/duty ammunition; firearms parts/maintenance; explosives, special munitions and tools; miscellaneous bomb squad supplies/tools; SWAT medic medical supplies and specialty equipment	
10-86-414	CANINE EXPENSES	\$5,000
	Dog food, vet/medical expenses, dog leashes & collars, miscellaneous items to care for K-9s, explosive training aids	
10-86-415	MEMBERSHIPS & SUBSCRIPTIONS	\$1,000
	IABTI, IAAI, NAFI, NPCA membership fees	

### Fee Schedule

Fee Type	Description	Amount
Blasting permit	Annual permit	\$350 per year
K-9 Standby	Explosive detection canine use for special events	\$75/hour

										% INCREASE
		ACTUAL	ACTUAL	ACTUAL	BEGINNING	FINAL	PROPOSED	TENTATIVE	ADOPTED	BEGINNING
	GL	FY17-18	FY18-19	FY19-20	FY20-21	FY20-21	FY21-22	FY20-21	FY20-21	FY21 to FY22
		SE 86	SE 86	SE 86	SE 86	SE 86	SE 86	SE 86	SE 86	BUDGET
<u>REVENUE</u>										
EVENT BILLING	1035410	10,691	11,040	0	15,000	5,200	15,000	15,000	15,000	0.0%
MISC INTERGOVERNMENTAL	1034200	0	0	0	0	0	27,000	27,000	27,000	100.0%
BLASTING PERMITS	1039510	0	0	700	1,500	0	1,500	1,500	1,500	0.0%
Grants & Donations	1033200	35,911	6,476	30,588	0	22,000	0	0	0	0.0%
TOTAL REVENUE		46,601	17,516	31,288	16,500	27,200	43,500	43,500	43,500	163.6%
PERSONNEL EXPENDITURES										
SALARIES	100	376,072	410,693	433,154	476,772	478,431	493,460	493,460	493,460	3.5%
OVERTIME	120	123,034	137,401	107,476	115,000	115,000	116,100	116,100	116,100	1.0%
SWAT MEDIC OVERTIME	125	0	0	0	0	0	54,000	54,000	54,000	100.0%
STANDBY PAY	129	0	0	15,761	17,328	17,328	17,446	17,446	17,446	0.7%
OTHER BENEFITS	130	201,219	8,665	9,269	9,993	9,993	1,335	1,335	1,335	-86.6%
MEDICAL/DENTAL/LIFE INSURANCE	132	0	73,136	75,535	81,680	81,680	72,173	72,173	72,173	-11.6%
RETIREMENT CONTRIBUTIONS	133	0	117,760	125,045	127,043	122,598	120,880	120,880	120,880	-4.9%
PAYROLL TAX	134	0	20,922	20,430	24,507	24,589	26,610	26,610	26,610	8.6%
WORKERS COMP	135	11,574	11,124	11,609	14,611	14,735	15,220	15,220	15,220	4.2%
VEBA CONTRIBUTION	136	0	0	0	0	0	12,646	11,686	11,686	100.0%
UNIFORM ALLOWANCE	140	4,200	4,200	4,235	4,410	4,410	4,620	4,620	4,620	4.8%
VAC/SICK PAYOUTS	160	0	0	22,246	0	0	0	0	0	0.0%
TOTAL PERSONNEL EXPENDITURES		716,099	783,899	824,761	871,344	868,764	934,490	933,530	933,530	7.1%
NON PERSONNEL EXPENDITURES										
EDUCATION & TRAINING & CERT	250	415	1.070	3.080	4.000	4.000	4,000	4.000	4.000	0.0%
FOOD PROVISIONS	260	0	89	0	0	0	0	0	0	0.0%
GRANT EXPENDITURES	266	35.000	33.008	0	0	22.000	0	0	0	0.0%
MAINT, OF MACHINERY & EQUIP	305	9	232	1,150	1,500	1,500	1,500	1,500	1,500	0.0%
PROFESSIONAL FEES	350	359	167	307	1,000	1,000	1,000	1,000	1,000	0.0%
SMALL EQUIP. NONCAP	410	20,193	9,668	10,579	15,000	15,000	15,000	15,000	15,000	0.0%
CANINE EXPENSES	414	5.248	2,439	3.587	5.000	5,000	5,000	5,000	5,000	0.0%
MEMBERSHIPS & SUBSCRIPTIONS	415	840	915	890	1,000	1,000	1,000	1,000	1,000	0.0%
TOTAL NON PERSONNEL EXPENDITURES		62,064	47,588	19,593	27,500	49,500	27,500	27,500	27,500	0.0%
CAPITAL OUTLAY EXPENDITURES				***************************************						·····
CAPITAL OUTLAY-MACH. & EQUIP.	216	18.000	0	0	6.240	6.240	0	0	0	-100.0%
TOTAL CAPITAL OUTLAY EXPENDITURES	210	18,000	0	0	6,240	6,240	Ŏ	0	0	-100.0%
TOTAL EXPENDITURES		796.163	831,488	844.354	905.084	924.504	961.990	961.030	961.030	6.2%
NET EFFECT ON UFA GENERAL FUND									,	
BUDGET		-749,562	-813,971	-813,066	-888,584	-897,304	-918,490	-917,530	-917,530	3.3%
NET EFFECT ON UFA GENERAL FUND BUDGET (EXCLUDING NET EFFECT OF		***************************************		***************************************			14844444444444444	***************************************		***************************************
TRANSFERS)							-834,413	-833,453	-833,453	-6.2%
Transfer	to Special E	nforcement fr	om Operations	for Investigate	or (3 additional m for SWAT Parame	onths, 6 total	30,077 54,000	***************************************		

## CAPITAL REPLACEMENT FUNDS



Fire Capital Replacement

Fire Capital Replacement Plan

Emergency Management Capital Replacement

## CAPITAL REPLACEMENT

## **Budget Message**

The services provided to the citizens are primarily driven by the people performing the service; however, the apparatus and equipment required to solve the problems are both critical and expensive. The UFA requires an inventory of 19 fire engines at \$800,000 each with a life span of ten to twelve years. Ladder trucks cost \$1.2 million each with a life span of ten to twelve years for the eleven trucks. This represents a core of the service provided by the UFA and has a total replacement cost of almost \$30 million. The Capital Replacement Fund provides the tool to routinely replace these resources along with ambulances, specialty response units, staff vehicles, trailers, self-contained breathing apparatus, portable radios, and even bomb suits for the bomb team.

The Capital Replacement Plan identifies all apparatus and equipment, its current cost, estimated life span, and when we anticipate they will need to be replaced over the next 10-15 years. Most of the purchases in the plan are accomplished through three rotating leases for those items with a life span equal or greater than the term of the lease. All other capital purchases are required to use the cash available in the fund balance. The lease payments for these capital purchases are funded by a transfer from the general fund to the Capital Replacement Fund for FY21/22. UFA requires a little over \$65 million in capital assets to deliver the service to the community. The Capital Replacement Plan allows these assets to be replaced as necessary through an annual contribution of just under \$4 million a year from the general fund as part of the member fee.

REVENUE	
Beginning Fund Balance	\$3,775,000
Contributions from General Fund (Lease Payments)	3,671,303
Sale of Surplus Apparatus	100,000
Interest Income	20,000
Transfer of Excess Fund Balance	847,077
Total	\$8,413,380

EXPENSE	
December 2015 Lease (Final Payment in FY21/22)	\$2,658,808
December 2018 Lease (Final Payment in FY24/25)	812,495
NEW: December 2021 Lease (Final Payment FY27/28)	1,590,397
Cash Purchases	1,026,205
Total	\$6,087,905

Ending Fund Balance	\$2,325,474
---------------------	-------------

Contributions to the Capital Replacement Fund Balance comes from the contribution from the member fee (transferred from the general fund), the sale of surplus equipment, revenue from billing for apparatus during EMAC deployments, and periodic sweeping of the general fund ending fund balance when it exceeds the normal under expend and the dedicated fund balance approved by the UFA Board. While the cash available in this fund will be required for cash purchases, it can also be used to pay a portion of the lease payment to help with smoothing the impact of the lease payments on the Member Fee.

# CAPITAL REPLACEMENT

For FY21/22, an estimated \$1.3 million of fund balance will be used to offset the cost of the lease payments. This will keep the Member Fee from the burden of paying the extra \$1.3 million in FY21/22 and will be corrected in FY22/23 when the lease payment of \$2.7 million terminates in FY21/22 and will be replaced by a lease payment in FY22/23 of approximately \$1.6 million.

## Capital Lease

The Capital Replacement Plan identifies the estimated lease payment for the items in the plan for each fiscal year where the lease is proposed to begin. Currently, there are two leases in place, FY21/22 will bring the third lease into the system with an estimated payment of \$1,590,397 and the final year of the first lease payment of \$2,708,206. In FY22/23, a new lease payment will be introduced with an estimated annual payment of \$1,423,282.

Below is a table showing the details of current leases and estimates for future leases.

START OF LEASE	TERMINATION OF LEASE	ANNUAL PAYMENT	INTEREST RATE
December 2015	December 2021	\$2,658,808	2.02%
December 2018	December 2024	\$812,495	2.88%
December 2021	December 2027	\$1,590,397	Estimate 3%
December 2022	December 2030	\$1,971,426	Estimate 3%
December 2025	December 2033	\$1,780,817	Estimate 3%
December 2028	December 2036	\$1,680,179	Estimate 3%
December 2031	December 2039	\$1,637,511	Estimate 3%

It should be noted that UFA has no legal debt limits.

## Impact of Capital Expenditures on Operations

The majority of UFA's capital expenditures should not have major impact on the cost of operations due to the fact that most capital purchases are replacement of existing equipment rather than new additions. In the event the level of service increases in an existing area (based on member request and funding) or service expands to new areas joining UFA, operating costs could grow in relation to new assets required to deliver the additional service.

When UFA purchases fire apparatus and ambulances, operational costs are incurred to purchase items to equip the units and varies depending on the type of apparatus. The FY21/22 budget includes the cost of these items in the total purchase price of heavy apparatus to be purchased. Light fleet vehicles purchased require striping, lighting, and communications devices. The estimated cost of this equipment is included in the amount shown on the capital replacement schedule. When new equipment or apparatus purchased is significantly different from existing units used by UFA, training costs may arise to ensure that staff is prepared to use equipment properly; for example, UFA plans to deliver internal training to all frontline staff for its new patient healthcare reporting system to be purchased in FY21/22.

# CAPITAL REPLACEMENT

## **Budget Detail**

### Revenue & Other Financing Sources

### Sale of Capital Assets \$100,000

UFA plans to sell assets that have exceeded their useful life to the organization. Proceeds for from these sales are estimated to be \$100,000.

#### Interest \$20,000

Interest is earned on funds held in savings for this fund. Any interest earned by its portion of the savings during the year is allocated to the Capital Replacement fund. Due to decreasing PTIF rates, we have decreased the budget for interest income.

### Proceeds from Issuance of Debt \$10,808,525

UFA plans to issue a new capital lease for the purchase of apparatus, equipment, and building improvements totaling \$10,808,525 in late fall 2021.

### Interfund Transfers In

### Transfer from General Fund for Debt Service \$3,671,303

UFA has moved its accounting for capital leases to the Fire Capital Replacement fund for FY21/22 in order to match the debt service payments related to capital purchases with the capital outlay itself. As a result, the General Fund will transfer a portion of its member fees to capital replacement to fund the debt service requirements. In FY21/22, the amount to be transferred to cover debt service payments is \$3,671,303.

### Transfer from General Fund in Excess of Board-Approved Unrestricted Fund Balance \$847,077

UFA transfers fund balance in excess of the Member Fee Credit and minimum unrestricted fund balance (set by the UFA Board) to Fire Capital Replacement Fund. The proposed FY21/22 transfer is \$847,077.

### **Debt Service**

#### December 2015 Capital Lease Payment - \$2,606,163 Principal & \$52,645 Interest

UFA entered into a master lease agreement in December 2015 with US Bank for the purposes of financing apparatus and equipment. Annual payments on this lease for General Fund equipment are \$2,658,808 through December 2021 (remaining portion is paid by the Wildland Fund).

### December 2018 Capital Lease Payment - \$725,265 Principal & \$87,230 Interest

UFA entered into a master lease agreement in October 2018 with Zions Bank (ZMFU II) for the purposes of financing apparatus, equipment, and improvements. Annual payments on this lease for General Fund equipment are \$812,495 through September 2024.

### December 2021 Capital Lease Payment- \$1,590,397 Principal

UFA plans to enter into a master lease agreement in Fall 2021 for the purposes of financing apparatus, equipment, and improvements. Annual payments on this lease for Fire purchases are estimated to be \$1,590,397 through FY28/29.

It should noted that UFA has no legal debt limits.

### Capital Outlay Detail by Account

Account	Description		Account Total
55-40-200	CAPITAL OUTLAY – LIGHT FLEET (FINANCED)		763,100
	Staff vehicles (12) These vehicles will replace existing staff vehicles that have met or exceeded their seven-year life span. The vehicles are utilized by UFA staff as they conduct department business. The vehicles are outfitted with packages ranging from basic emergency lighting and communications equipment to full emergency response lighting/siren and communications equipment. The vehicles that are replaced will be sold as surplus following UFA surplus vehicle policy.	471,500	
	Staff Cargo Van This vehicle will replace an existing staff cargo van that has exceeded its seven-year life span. The cargo van is utilized by UFA to pick up and deliver essential equipment and supplies to all UFA fire stations and facilities. The van is outfitted with basic emergency lighting and communications equipment. The van that is being replaced will be sold following UFA surplus vehicle policy.	53,600	
	Field Communications Trucks (2) \$238,000  These vehicles requested will replace two existing light fleet vehicles and one commercial chassis communications vehicle currently in use. These vehicles will have radio, cellular, data, and satellite phone capabilities on four-wheel drive pickup truck chassis to allow staff to access remote off-road locations. Intended to be highly mobile and immediately available these vehicles will support Operations in field communication needs when requested.	238,000	

Account	Description		Account Total
55-40-210	CAPITAL OUTLAY - HEAVY FLEET (FINANCED)		8,476,750
	Type I engines (3) Engines purchased will be assigned as frontline units, replacing current engines, which will be retained as reserves, with oldest units sold as surplus.	2,400,750	
	Type VI engines (4)  Trucks purchased will be assigned as frontline units, replacing current trucks, which will be retained as reserves, with oldest units sold as surplus.	809,000	
	Ladder trucks (2)  Trucks purchased will be assigned as frontline units, replacing current trucks, which will be retained as reserves, with oldest units sold as surplus.	2,500,000	
	Ambulances (5) Ambulances purchased will be assigned as frontline units, replacing current ambulances, which will be retained as reserves, with oldest units sold as surplus.	1,620,000	
	Air & light truck  This truck will be assigned as a frontline unit, replacing the current truck, which will be retained as reserve.	667,000	
	Water tender The tender will be assigned as a frontline unit, replacing the current truck, which will be retained as reserve.	480,000	
55-40-220	CAPITAL OUTLAY - COMMUNICATIONS EQUIPMENT (FINANCED)		\$100,000
	Phone System Upgrade The existing phone system, Avaya, is due for an upgrade. It has not been upgraded since the original purchase in 2016. The current version will no longer be supported as of 2022. This is the primary telephone system for all 27 facilities.	100,000	
55-40-230	CAPITAL OUTLAY – COMPUTER SOFTWARE & EQUIPMENT (FINANCED)		\$325,000
	Records Management System (RMS)/Patient Healthcare Reporting (PHCR) Software  RMS/PHCR is the primary system that records actions taken when responding to fires and providing medical care to patients. These records fulfill legal reporting requirements to the State Fire Marshall and the Bureau of Emergency Medical Services. They are also critical in providing analytical detail about department operations and are used in planning everything from training department personnel to our annual budget. The contract for the current system expires October 2021. An RFP will be released with detailed requirements for the replacement. The new system must be able to integrate with other critical systems, such as Versaterm and Intterra, as well as patient care devices in the field.	100,000	

			Account
Account	Description		Total
55-40-230 (continued)	Disaster Recovery This is an organization's method to regain access and functionality to its IT infrastructure after events like natural disaster, cyber-attack or business disruptions. In order to accomplish this, we rely on the replication of data and computer processing in an off-premises location not affected by the disaster. This currently does not exist in a manner that would restore business continuity in a timely manner. The current backup hardware is insufficient. A new data center needs to be identified and most of our infrastructure housed and managed from that location for security and to reduce the time in which it takes to recover systems. To have little to minimal interruption impacts the overall cost of physical hardware, back-ups and storage.	225,000	
55-40-231	CAPITAL OUTLAY - COMPUTER SOFTWARE & EQUIPMENT (CASH)		\$452,100
	Servers (5) These are scheduled replacements for aging hardware within our Information Technology (IT) infrastructure. Some of these devices will no longer be supported by the manufacturer at the end of 2021, and others will be passing the end of their usable life.  Storage Devices (2)	38,500	
	These are scheduled replacements for aging hardware within our IT infrastructure. Some of these devices will no longer be supported by the manufacturer at the end of 2021, and others will be passing the end of their usable life.	171,600	
	Network Devices (2) These are scheduled replacements for aging hardware within our IT infrastructure. Some of these devices will no longer be supported by the manufacturer at the end of 2021, and others will be passing the end of their usable life.	30,000	
	Storage Area Network (SAN) This system is the disk storage for all of the organizations virtual server infrastructure, databases (for example patient care reports, fire records, and financial data), email and other business applications, and data files. This centralized storage is highly redundant and resilient, and more efficient than storing this information on multiple, separate servers. This is an industry standard method for virtualizing server workloads and data used by multiple applications simultaneously. This system represents the core of UFA's IT systems. The SAN is comprised of two physically separate, mirrored pieces of hardware that reside at geographically separate locations for backup and redundancy.	212,000	

Account	Description		Account Total
55-40-240	CAPITAL OUTLAY - MEDICAL EQUIPMENT (FINANCED)		\$500,000
	Mechanical CPR Devices (25)  UFA EMS providers respond to approximately one out-of-hospital cardiac arrest every single day and the intervention that has been shown to have the greatest effect on outcome is high quality chest compressions. The mechanical CPR device provides mechanical chest compressions which have been shown to produce higher quality circulation than manual chest compressions. The mechanical CPR device is also a critical piece of equipment for maintaining continuous chest compressions during the logistics of transporting a patient in cardiac arrest, where interruptions in chest compressions could literally mean the difference between life and death. These devices also free up responders on shorthanded crews to manage other tasks that must be accomplished simultaneously during an out-of-hospital cardiac arrest.  Originally, the plan was to stock one mechanical CPR device on each of UFA's heavy apparatus (Fire Engine, or Ladder Truck). The reason for the reduction in quantity is that EMS Division has determined that it will be more cost and operationally effective to		
	place these devices on UFA ambulances instead of the heavy apparatus.	500,000	
55-40-250	CAPITAL OUTLAY - STATION EQUIPMENT (FINANCED)		\$404,985
	Extrication Tool sets (8)  The Logistics Division has a need to replace eight extrication tool sets. These tools are commonly referred to as the "Jaws of Life" and are most often used to free patients from vehicle accidents. UFA has relied heavily on these tools for years as a standard component for our truck companies and our Heavy Rescue program stations. These replacement tools are battery powered which means they are more compact and provide greater flexibility. Batteries and charging bases will be kept on the apparatus. These "e-tools" will replace our aging extrication tool sets that are powered by a gas-powered hydraulic pump.  Tool sets include spreaders, shears, and rams all designed to cut, push and pull structural metal and other materials to free a trapped patient. The portability and versatility of these e-tools allows them to be used in more ways and in more places compared to the older hydraulic tools. They operate at incredible force, at faster speeds and more quietly than hydraulic tools. Safety advantages include the ability to be used in confined spaces without creating a toxic atmosphere and they are more suitable for firefighter rescue in the event of a rapid intervention team (RIT) situation. Additionally, UFA uses these tools during technical rescues to lift and move objects, to perform machinery disentanglement and during structure collapse incidents.	272,000	

Account	Description		Account Total
55-40-250	_		Total
(continued)	Confined Space Communications Kit The Special Operations Division has need to replace an existing confined space communications kit that has aged out and no longer reliable. The new communications kit is a complex tool that allows rescue personnel to enter a confined space and maintain continuous communication with those outside the space. The kit is intrinsically safe (will not spark) in an explosive atmosphere and includes a control box, headsets, wire kits, speakers, and other components.  During a confined space rescue response, our personnel work in relatively small spaces that are not intended to be occupied and with limited access/egress. Confined space rescues often occur in industrial settings, in underground vaults, steel structures and tanks. Our portable radios will not work in these spaces as the radio signals become blocked, nor can they be used in these spaces if they contain explosive atmospheres.	22,000	
	High Pressure Airbag Kit The Special Operations Division has need to replace a High- Pressure Airbag Kit within the UFA Heavy Rescue Program. This kit contains several airbags that range both in size and in maximum lift capability from 3000lbs to 178,000lbs. These bags are highly portable, are easily placed and utilize pressurized air that is supplied by an SCBA bottle. They are used in technical rescue situations when/where heavy objects such as vehicles, trains, building components, etc. need to be lifted or moved to conduct rescue. The kit includes replacement and updated regulators, and one-way valves.	22,000	
	Washer/Extractors and Turnout Drying Cabinet (including install) Two washer/extractors and a turnout drying cabinet located at the Logistics warehouse will provide on-duty UFA staff proper equipment with sufficient capacity to support the clean for dirty on-scene turnout and PPE exchange and meet NFPA 1971 advanced cleaning standards. A third washer/extractor located at Fire Training will support onsite cleaning of turnouts for Training Staff, Cadre Members, Recruits, and Operations, as needed.	30,250	
	Carport at Station #115 The carport is an all metal 18' x 31' structure with walls on both long sides and enclosed at one end. It will be installed at Station 115 to house the cargo van that will support the clean for dirty on-scene turnout and PPE exchange program.	9,085	

Account	Description		Account Total
55-40-250 (continued)	Water Drone/Remote-Operated Vehicle The intent for the UFA to pursue an underwater drone is to provide our organization with the ability to respond to underwater recoveries while providing for personnel safety. These types of mission place personnel at an increased risk, and the drone allows us to meet this need while reducing dangers to personnel. The use of a drone will require less training and equipment over time, thus being a cost-effective way to achieve this demand. Given the variety of water resources located within UFA's jurisdiction and some of the unique hazards they present, this tool will provide desired outcomes without exposing personnel to unnecessary risks. Dive recoveries are one of the most hazardous tasks that first responders undertake. Dive training, continuing education, and equipment also require a long-term organizational and financial commitment. The implementation of a drone program will accomplish the task of a diver with less cost and training.  We are proposing the purchase of the BlueLink ROV2 underwater drone. The cost includes the necessary equipment to be operational. The same drone is used by the State of Utah Division of Parks and Recreation. They have completed dozens of successful missions and are confident in the drone's ability to fulfill these missions. We also feel this tool will be an asset to the communities within the UFA's jurisdiction.	49,650	Iolui
55-40-260	CAPITAL OUTLAY - BUILDING & IMPROVEMENTS (FINANCED)		\$129,890
	Logistics Laundry Room The laundry room will be constructed in the logistics warehouse. The PPE washer/extractors and dryer cabinets will be housed in this room. The room will serve as our dirty turnout processing area, supporting the clean for dirty turnout exchange program. This project will enclose our current laundry processing area, upgrade mechanical/electrical/plumbing, and include negative pressure air ventilation.	60,850	
	Communications Workspace at Logistics This is storage and workspace for communications equipment and spare parts. This has been needed since the relocation from the Emergency Coordination Center (ECC) to Logistics. This will provide secure, climate-controlled storage for communications and Information Technology (IT).	29,040	
	Exterior Wall Repair at Station #120  The masonry veneer wall on the north side of Station 120 is separating from the structure. It appears water and/or other forces are getting between the wall and the masonry, furthering the separation, and damaging the wall. It is expected that at some point, the masonry may come down if not remedied. Repairs will consist of removing the masonry façade, repairing wall damage that is found, and installing a new exterior wall of a different material.	40,000	

Account	Description		Account Total
55-40-300	NONCAPITAL EXPENDITURES (FINANCED)		\$108,800
	Stair Chairs (20) Stair chairs are devices that are similar to wheelchairs and facilitate moving patients (who cannot or should not walk on their own) up and down stairs, through narrow hallways, or over irregular terrain. These devices are stored on every UFA ambulance. The reason for this reduction in capital replacement numbers is the reduction in number of ambulances that UFA maintains. EMS Division recommends replacing 20 stair chairs to ensure that front line and event ambulances are stocked with one stair chair each with a few backup devices available.	72,000	·
	GPH & X portable BK radios (8) Radios are critical for communicating with dispatch and for tactical communication on the fireground. Eight portable BK radios will be used to test eventual replacements for Wildland radios.	18,400	
	GMH mobile DMH radios (8) Radios are critical for communicating with dispatch and for tactical communication on the fireground. Eight mobile DMH radios will be used to replace aging mobiles that are no longer supported in various department vehicles.	18,400	
55-40-301	NONCAPITAL EXPENDITURES (CASH)		\$574,105
	Mobile Data Terminals (102) The current tablets in the apparatus are not a viable solution and need replacements. Eighty (80) were purchased in August 2019. Currently, a significant number of hours between UFA and Les Olson are being spent managing and repairing the devices as the purchased devices were not designed for this type of use.	525,755	
	Cradlepoint Modems for MDTs (40) A new initiative is to place mobile data terminals (MDTs) in, and know the location of, every vehicle in the fleet (versus only frontline apparatus as is currently done). This facilitates dispatching the closest available unit to critical calls and accounts for all apparatus available in the field, allowing leadership to staff incidents more appropriately. The purchase includes additional Cradlepoint modems for MDT and patient care data communications and Automatic Vehicle Location (AVL) functionality.	48,350	

										% INCREASE
		ACTUAL	ACTUAL	ACTUAL	BEGINNING	FINAL	PROPOSED	TENTATIVE	ADOPTED	BEGINNING
	GL	FY17-18	FY18-19	FY19-20	FY20-21	FY20-21	FY21-22	FY21-22	FY21-22	FY21 to FY22
			Fire Cap 55				Fire Cap 55	Fire Cap 55	Fire Cap 55	BUDGET
PROJECTED BEGINNING FUND BALANCE							3,775,000	3,775,000	3,775,000	
									.,,	
REVENUE										
SALE OF CAPITAL ASSETS	55-39-150	94,086	778,738	447,578	100,000	163,760	100,000	100,000	100,000	0.0%
SALE OF MATERIALS	55-39-200	0	0	1,600	0	0	0	0	0	0.0%
REIMBURSEMENTS	55-39-450	0	55,771	45,706	0	0	0	0	0	0.0%
INTEREST INCOME	55-31-820	22,700	107,776	74,413	50,000	50,000	20,000	20,000	20,000	-60.0%
TOTAL REVENUE		116,786	942,285	569,297	150,000	213,760	120,000	120,000	120,000	-20.0%
NONCAPITAL EXPENDITURES	000		10 ====				100.000	100	100 000	100 00
NONCAPITAL EXPENDITURES (FINANCED)	300	0	19,700	0	0	0	108,800	108,800	108,800	100.0%
NONCAPITAL EXPENDITURES (CASH)	301	0	140,527	250,263	230,300	329,500	574,105	574,105	574,105	149.3%
BANK FEES	352	0	1,250	0	0	0	0	0	0	0.0%
TOTAL NONCAPITAL EXPENDITURES		0	161,477	250,263	230,300	329,500	682,905	682,905	682,905	196.5%
CAPITAL OUTLAY										
CAPITAL OUTLAY - LIGHT FLEET (FINANCED)	200	0	887,180	0	0	0	763,100	763,100	763,100	100.0%
CAPITAL OUTLAY - LIGHT FLEET (CASH)	201	0	0	14,122	0	0	0	0	0	0.0%
CAPITAL OUTLAY - HEAVY FLEET (FINANCED)	210	0	2,490,191	0	0	0	8,476,750	8,476,750	8,476,750	100.0%
CAPITAL OUTLAY - HEAVY FLEET (CASH)	511	0	0	8,372	0	0	0	0	0	0.0%
CAPITAL OUTLAY - COMMUNICATIONS EQUIPMENT (FINANCED)	220	0	30,315	0	0	0	100,000	100,000	100,000	100.0%
CAPITAL OUTLAY - COMPUTER EQUIPMENT (FINANCED)	230	0	1,323,043	-133	0	0	325,000	325,000	325,000	100.0%
CAPITAL OUTLAY - COMPUTER EQUIPMENT (CASH)	231	0	0	0	0	0	240,100	240,100	452,100	100.0%
CAPITAL OUTLAY - MEDICAL EQUIPMENT (FINANCED)	240	0	0	0	0	0	500,000	500,000	500,000	100.0%
CAPITAL OUTLAY - STATION EQUIPMENT (FINANCED)	250	0	593,972	0	0	0	404,985	404,985	404,985	100.0%
CAPITAL OUTLAY - STATION EQUIPMENT (CASH)	251	0	0	58,134	149,650	149,650	0	0	0	-100.0%
CAPITAL OUTLAY - BUILDINGS & IMPROVEMENTS (FINANCED)	260	0	117,037	-1,740	0	0	129,890	129,890	129,890	100.0%
Capital Outlay - Buildings & Improvements (Cash)	261	0	0	62,047	0	0	0	0	0	0.0%
TOTAL CAPITAL OUTLAY		0	5,441,737	140,802	149,650	149,650	10,939,825	10,939,825	11,151,825	7351.9%
DEDT CEDVICE										
<u>DEBT SERVICE</u> CAPITAL LEASE PAYMENTS (PRINCIPAL)	NEW	0	0	0	0	0	4,921,825	4.921.825	4.921.825	100.0%
CAPITAL LEASE PAYMENTS (INTEREST)	NEW	0	0	0	0	0	139,875	139,875	139,875	100.0%
TOTAL DEBT SERVICE	INEVV	0	0	0	0	0	5.061.700	5.061.700	5,061,700	100.0%
TOTAL DEDIT SERVICE		J		·			3,001,700	3,001,700	3,001,700	100.076
TOTAL EXPENDITURES		0	5,603,214	391,065	379,950	479,150	16,684,430	16,684,430	16,896,430	4347.0%
OTHER FINANCING SOURCES/(USES)										
TRANSFER FROM GENERAL FUND	55-31-810	569,154	131,733	28,416	894,244	1,274,123	4,533,746	4.530.980	4.518.380	405.3%
PROCEEDS FROM ISSUANCE OF DEBT	55-31-830	0	5,231,495	0	0	0	10.808.525	10,808,525	10.808.525	100.0%
NET TRANSFERS	11 1. 000	569,154	5,363,228	28,416	894,244	1,274,123	15,342,271	15,339,505	15,326,905	1614.0%
NET EFFECT ON FIRE CAPITAL FUND BUDGET		685,940	702,299	206,648	664,294	1,008,733	-1,222,159	-1,224,925	-1,449,525	-318.2%
PROJECTED ENDING FUND BALANCE	+						2,552,841	2,550,075	2,325,475	

#### GENERAL FUND CAPITAL REPLACEMENT PLAN (FINANCE): JUNE 15, 2021

**GENERAL FUND - FINANCED** 

GENERAL FUND - FINANC										•				
		Inv	entory			Y21/22		FY22/23		FY25/26		FY28/29		FY31/32
APPARATUS	# Front Line	# Reserve	Current Cost	Life Span	#	2019 Cost	#	2019 Cost	#	2019 Cost	#	2019 Cost	#	2019 Cost
Type 1 Engine	12	7	\$800,250	10/12	3	\$2,400,750	4	\$3,201,000	3	\$2,400,750	2	<del>+ -//</del>	3	\$2,400,75
Type 1/3 Engine	5	1	\$545,000	10/12		\$0		\$0	2	\$1,090,000	2	\$1,090,000	2	\$1,090,00
Type 3 Engine	2		\$545,000	10/12		\$0		\$0	1	\$545,000		\$0	1	\$545,00
Type 6 Engine	12	1	\$202,250	13/15	4	\$809,000	3	1 /		\$0	3	\$606,750		\$
Ladder Truck	7	4	\$1,250,000	10/12	2	\$2,500,000	2	\$2,500,000	1	\$1,250,000	2	Ψ=)555)555	2	\$2,500,00
Ambulance	18	10	\$324,000	10/12	5	\$1,620,000	5	\$1,620,000	5	\$1,620,000	5	71,020,000	5	\$1,620,00
Heavy Rescue	2		\$975,000	19/21		\$0		\$0	1	\$975,000	1	\$975,000		\$
Haz Mat	2		\$900,000	19/21		\$0		\$0	1	\$900,000		\$0	1	\$900,00
Air / Light	1		\$667,000	19/21	1	\$667,000		\$0		\$0		\$0		\$
Tender	3	1	\$480,000	19/21	1	\$480,000		\$0		\$0		\$0	1	\$480,00
Water rescue	1		\$245,000	10		\$0	1	\$245,000		\$0		\$0		\$
WLD Duty Truck	1		\$110,000	7/9		\$0	1	\$110,000		\$0		\$0		\$
Mechanic Trucks	4	1	\$115,000	7		\$0		\$0	4	\$460,000	0		1	\$115,00
Staff Vehicles	55		\$39,292	7	12	\$471,500	13		13	\$510,792	13		10	\$392,91
Vans	5		\$53,600	7/9	1	\$53,600	1	\$53,600	1	\$53,600	1	\$53,600		\$
Bomb Truck	2		\$150,000	7-10		\$0	1	\$150,000		\$0		\$0	1	\$150,00
Field Communication Trucks	2		\$119,000	7	2	\$238,000		\$0		\$0	2	\$238,000		\$
ATV's	13		\$10,000	NA		\$0	3	\$30,000	3	\$30,000	3	\$30,000	3	\$30,00
UTV's	13		\$28,000	NA		\$0	3	\$84,000	3	\$84,000	3	\$84,000	3	\$84,00
Fork lifts	3		\$45,000	NA		\$0		\$0	1	\$45,000		\$0		\$
Man Lifts	2		\$23,000	NA		\$0		\$0		\$0		\$0		\$
Mobile Vehicle Lifts	1		\$100,000	10		\$0		\$0		\$0		\$0	1	\$100,00
Wood Chippers	3		\$70,000	NA		\$0		\$0	1	\$70,000		\$0	1	\$70,00
CTC Trailer	1		\$30,000	NA		\$0		\$0		\$0		\$0		\$(
Enclosed Trailers	19		\$20,000	NA		\$0		\$0	2	\$40,000	2	\$40,000	2	\$40,00
Heavy Haul trailer	1		\$65,000	NA		\$0		\$0		\$0		\$0		\$
Haz Mat Trailer - Decon	1		\$150,000	20		\$0		\$0	1	\$150,000		\$0		\$
Flatbed Trailers	8		\$12,000	15		\$0		\$0		\$0	1	\$12,000	1	\$12,00
Dump Trailer	1		\$18,000	NA		\$0		\$0		\$0		\$0	1	\$18,00
Fire Safety Trailer	1		\$45,000	NA		\$0		\$0		\$0		\$0		\$
First Aid Events Trailer	1		\$30,000	NA		\$0		\$0		\$0		\$0		\$
Driver Training Simulator	1		\$80,000	NA		\$0		\$0		\$0		\$0		\$
Bomb Disposal Trailer	1		\$14,000	NA		\$0		\$0		\$0		\$0		\$
Haz Mat Box Truck	1		\$120,000	19/21		\$0		\$0		\$0	1	\$120,000		\$
Kenworth Tractor	3		\$175,000	19/21		\$0		\$0		\$0		\$0		\$
John D Wheel Loader	1		\$20,000	NA		\$0		\$0		\$0		\$0		\$
CAT SKID STEER	1		\$79,000	20		\$0		\$0		\$0		\$0		\$
			Total Appara	atus Cost		\$9,239,850		\$9,111,142		\$10,224,142		\$9,480,642		\$10,547,66
GENERAL FUND		Inv	entory			Y21/22		FY22/23		FY25/26		FY28/29		FY31/32
EQUIPMENT	# Front Line	# Reserve	Current Cost	Life Span	#	2019 Cost	#	2019 Cost	#	2019 Cost	#	2019 Cost	#	2019 Cost
SCBA Breathing Apparatus	175	75	\$6,600	15		\$0		\$0		\$0	250	\$1,650,000		\$
SCBA Cylinder, 60 minute	90	10	\$1,220	15		\$0		\$0		\$0	100	\$122,000		\$
SCBA Cylinder, 45 minute	450	50	\$1,300	15		\$0		\$0		\$0	500	\$650,000		\$
SCBA Face piece	480	70	\$330	15		\$0		\$0		\$0	550	\$181,500		\$
Breathing Air Compressors	11	0	\$68,000	15		\$0	2	\$136,000	7	\$476,000	1	\$68,000	1	\$68,00
Auto pulse/CPR devices	21	4	\$20,000	7	25	\$500,000		\$0		\$0	25	\$500,000		\$
AED	10	0	\$1,200	10/12		\$0		\$0		\$0	10	\$12,000		\$
Extrication	12	3	\$34,000	7	8	\$272,000	4	\$136,000	3	\$102,000	8	\$272,000	4	\$136,00
Thermal Imagers	66	4	\$7,000	7/9		\$0		\$0	70	\$490,000		\$0		\$(

		Inv	entory			FY21/22		FY22/23		FY25/26		FY28/29		FY31/32
APPARATUS	# Front Line	# Reserve	Current Cost	Life Span	#	2019 Cost	#	2019 Cost	#	2019 Cost	#	2019 Cost	#	2019 Cost
Portable Radios DB	99	6	\$6,500	7/9		\$0	105	\$682,500		\$0		\$0		\$0
Portable Radio SB	294	25	\$3,100	7/9		\$0	319	\$988,900		\$0		\$0		\$0
Mobile Radios DB	36	10	\$6,100	10/12		\$0	5	\$30,500	5	\$30,500	5	\$30,500	5	\$30,500
Mobile Radios SB	145	40	\$4,800	10/12		\$0	5	\$24,000	5	\$24,000	5	\$24,000	5	\$24,000
GPH & X Portable BK	109	20	\$2,300	7	8	\$18,400		\$0		\$0	129	\$296,700		\$0
GMH Mobile DMH	36	20	\$2,300	8	8	\$18,400		\$0		\$0	56	\$128,800		\$0
Stretchers	17	10	\$22,100	7		\$0	10	\$221,000	10	\$221,000	10	\$221,000	8	\$176,800
Stair Chair	17	15	\$3,600	7	20	\$72,000	5	\$18,000		\$0	27	\$97,200		\$0
Filtered Water/Ice Machines	27		\$2,100	8		\$0		\$0		\$0	27	\$56,700		\$0
PPE Washer/Dryer for Logs/Train	1	0	\$30,250	7/10	1	\$30,250		\$0		\$0		\$0	1	\$30,250
Carport at Station 115	1	0	\$9,085		1	\$9,085		\$0		\$0		\$0		\$0
HazMat ID	2	0	\$67,000	10		\$0		\$0		\$0		\$0	1	\$67,000
Confined space comms kit	1	0	\$22,000	15	1	\$22,000		\$0		\$0		\$0		\$0
Hasty search kit	1	0	\$15,000	8/10		\$0	1	\$15,000		\$0		\$0	1	\$15,000
Airbag kit	1	0	\$22,000	12	1	\$22,000		\$0		\$0		\$0		\$0
Water Drone/Remote Op Veh	1		\$49,650	5/7	1	\$49,650		\$0		\$0	1	\$49,650		\$0
Hydro Fusion Kit	2		\$13,500	10		\$0		\$0		\$0		\$0	2	\$27,000
Hazmat Training (Leak) Prop	1		\$6,500	10		\$0		\$0		\$0		\$0	1	\$6,500
Bomb Suits	2		\$35,000	7		\$0	1	\$35,000	1	\$35,000		\$0		\$0
RMS/PHCR Replacement	1		\$100,000		1	\$100,000		\$0		\$0		\$0		\$0
Phone Stsyem Upgrade	1		\$100,000		1	\$100,000		\$0		\$0		\$0		\$0
Disaster Recovery	1		\$225,000	NA	1	\$225,000		\$0		\$0		\$0		\$0
		•	Total Equipm	nent Cost		\$1,438,785		\$2,286,900		\$1,378,500		\$1,938,050		\$581,050
GENERAL FUND		Inv	entory			FY21/22		FY22/23		FY25/26		FY28/29		FY31/32
FACILITIES			Current Cost		#	2019 Cost	#	2019 Cost	#	2019 Cost	#	2019 Cost	#	2019 Cost
Training Classroom / Office Space	/Training Pr	ops	\$1,500,000		0	\$0	1	\$1,500,000		\$0		\$0		\$0
Training Simulation House (Each E	Battalion)		\$250,000			\$0	2	\$500,000	2	\$500,000		\$0		\$0
Laundry Room at Logistics			\$60,850		1	\$60,850		\$0		\$0		\$0		\$0
Communications Workspace at W	/arehouse		\$29,040		1	\$29,040		\$0		\$0		\$0		\$0
Station 120 NW Exterior Wall Rep	air		\$40,000		1	\$40,000		\$0		\$0		\$0		\$0
						\$0		\$0		\$0		\$0		\$0
						\$0		\$0		\$0		\$0		\$0
			Total Facili	ities Cost		\$129,890		\$2,000,000		\$500,000		\$0		\$0
		To	tal General F	und Cost		\$10,808,525		\$13,398,042		\$12,102,642		\$11,418,692		\$11,128,717
			Cash	available										
	Amount to be finance							\$13,398,042		\$12 102 642		\$11,418,692		¢11 120 717
		Al	nount to be	illaliceu		\$10,808,525		\$13,330,U4Z		\$12,102,642		\$11, <del>4</del> 10,092		\$11,128,717
Annu	ial payme	nt: 7 yeaı	lease with 3	3.0% rate		\$ 1,590,397		\$ 1,971,426		\$ 1,780,817		\$ 1,680,179		\$ 1,637,511

Three lease payments would be included at any one time in the annual UFA budget. Estimated payment is determined using simple interest. Plan includes a 2.5% per year inflation rate for estimated costs.

The Capital Replacement Fund will receive funding from the sale of surplus and any additional appropriations during the budget process. This fund will provide some capital purchases with cash to reduce the dependence on loans and to allow some "off cycle" capital purchases.

#### GENERAL FUND CAPITAL REPLACEMENT PLAN (CASH): JUNE 15, 2021

<b>GENERAL FUND - CASH</b>		Inv	entory		F	Y21/22	F	Y22/23		FY23/24	F۱	/24/25		FY25/26	F	FY26/27	F	Y27/28		FY28/29	F۱	29/30	FY	30/31
	# Front Line	# Reserve	Current Cost	Life Span	#	2019 Cost	#	2019 Cost	#	Life Span	#	2019 Cost	#	2019 Cost	#	Life Span	#	2019 Cost	#	2019 Cost	#	2019 Cost	#	2019 Cost
Battalion/Ops Truck	4	1	\$12,000	4/6		\$0	4	\$48,000		\$0		\$0		\$0		\$0	4	\$48,000		\$0		\$0		\$0
Facilities Service Body Trucks	2		\$60,000	4/6		\$0		\$0	2	\$120,000		\$0		\$0		\$0		\$0	2	\$120,000		\$0		\$0
			Total Appar	atus Cost		\$0		\$48,000		\$120,000		\$0		\$0		\$0		\$48,000		\$120,000		\$0		\$0
<b>GENERAL FUND - CASH</b>		Inv	entory		F	Y21/22	F	Y22/23		FY23/24	F۱	/24/25		FY25/26	F	FY26/27	F	Y27/28		FY28/29	F۱	29/30	FY	30/31
EQUIPMENT	# Front Line	# Reserve	Current Cost	Life Span	#	2019 Cost	#	2019 Cost	#	Life Span	#	2019 Cost	#	2019 Cost	#	Life Span	#	2019 Cost	#	2019 Cost	#	2019 Cost	#	2019 Cost
ZOLL Monitors	42	3	\$34,000	4/6		\$0		\$0	45	\$1,530,000		\$0		\$0		\$0		\$0	45	\$1,530,000		\$0		\$0
Video Laryngoscopes	50	0	\$2,500	5		\$0		\$0	0	\$0		\$0	50	\$125,000		\$0		\$0		\$0		\$0	50	\$125,000
Servers	21		\$7,700	6	5	\$38,500	5	\$38,500	5	\$38,500	5	\$38,500	1	\$7,700		\$0	5	\$38,500	5	\$38,500	5	\$38,500	5	\$38,500
Storage Area Network (SAN)	1		\$212,000	5	1	\$212,000									1	\$212,000								
Storage Devices	5		\$85,800	6	2	\$171,600	2	\$171,600	1	\$85,800		\$0		\$0		\$0	2	\$171,600	2	\$171,600	1	\$85,800		\$0
Network Devices	6		\$15,000	4	2	\$30,000	2	\$30,000	2	\$30,000	2	\$30,000	2	\$30,000	2	\$30,000	2	\$30,000	2	\$30,000	2	\$30,000	2	\$30,000
Cradlepoints	40		\$1,209	5	40	\$48,350		\$0		\$0		\$0		\$0	40	\$48,350		\$0		\$0		\$0		\$0
Mobile Data Terminals (MDT)	118		\$5,154	3	102	\$525,755		\$0		\$0	118	\$608,226		\$0			118	\$608,226		\$0		\$0	118	\$608,226
Officer MDC	31	0	\$2,300	3		\$0	31	\$71,300		\$0		\$0	31	\$71,300		\$0		\$0	31	\$71,300		\$0		\$0
Patient Care MDC	38	11	\$2,100	3		\$0	49	\$102,900		\$0		\$0	49	\$102,900		\$0		\$0	49	\$102,900		\$0		\$0
FFE Station 102	1		\$262,614	NA		\$0	1	\$262,614		\$0		\$0		\$0		\$0		\$0		\$0		\$0		\$0
FFE Station 103	1		\$262,614	NA		\$0		\$0	1	\$262,614		\$0		\$0		\$0		\$0		\$0		\$0		\$0
FFE Station 112	1		\$262,614	NA		\$0	1	\$262,614		\$0		\$0		\$0		\$0		\$0		\$0		\$0		\$0
FFE Station 125	1		\$346,260	NA		\$0	1	\$346,260		\$0		\$0		\$0		\$0		\$0		\$0		\$0		\$0
FFE Station 251	1		\$270,664	NA		\$0		\$0	1	\$270,664		\$0		\$0		\$0		\$0		\$0		\$0		\$0
FFE Station 253	1		\$388,809	NA		\$0		\$0	1	\$388,809		\$0		\$0		\$0		\$0		\$0		\$0		\$0
		-	Total Equipn	nent Cost		\$1,026,205		\$1,285,788		\$2,606,387		\$676,726		\$336,900		\$290,350		\$848,326		\$1,944,300		\$154,300		\$801,726
		Tot	tal General F	und Cost		\$1,026,205		\$1,333,788		\$2,726,387		\$676,726		\$336,900		\$290,350		\$896,326		\$2,064,300		\$154,300		\$801,726

Plan includes a 2.5% per year inflation rate for estimated costs.

The Capital Replacement Fund will receive funding from the sale of surplus and any additional appropriations during the budget process. This fund will provide some capital purchases with cash to reduce the dependence on loans and to allow some "off cycle" capital purchases.

	E٨	<i>M</i> ERGENCY	' MANAGEN	MENT CAPI	TAL REPLAC	EMENT				
										% INCREASE
		ACTUAL	ACTUAL	ACTUAL	BEGINNING	FINAL	PROPOSED	TENTATIVE	ADOPTED	BEGINNING
	GL	FY17-18	FY18-19	FY19-20	FY20-21	FY20-21	FY21-22	FY21-22	FY21-22	FY21 to FY22
		EM Cap 56	EM Cap 56	EM Cap 56	EM Cap 56	EM Cap 56	EM Cap 56	EM Cap 56	EM Cap 56	BUDGET
PROJECTED BEGINNING FUND BALANCE							79,260	79,260	79,260	
REVENUE										
SALE OF CAPITAL ASSETS	NEW	0	0	0	0	0	0	0	0	0.0%
TOTAL REVENUE		0	0	0	0	0	0	0	0	0.0%
CAPITAL OUTLAY					0					
CAPITAL OUTLAY - LIGHT FLEET	200	0	65,613	60,176	0	103,385	0	0	0	0.0%
TOTAL CAPITAL OUTLAY		0	65,613	60,176	0	103,385	0	0	0	0.0%
TRANSFERS IN/(OUT)										
TRANSFER FROM EMERGENCY MANAGEMENT FUND	56-31-810	57,500	40,000	60,000	0	0	0	0	0	0.0%
CONTRIBUTION FROM SALT LAKE COUNTY	56-31-815	0	0	0	0	103,385	0	0	0	0.0%
TRANSFER FROM GENERAL FUND	56-31-820	0	0	0	0	16,685	0	0	0	0.0%
CONTRIBUTION TO FUND BALANCE	56-40-210	0	0			0	0	0	0	0.0%
NET TRANSFERS		57,500	40,000	60,000	0	120,070	0	0	0	0.0%
NET EFFECT ON EM CAPITAL FUND BUDGET		57,500	-25,613	-176	0	16,685	0	0	0	0.0%
PROJECTED ENDING FUND BALANCE							79,260	79,260	79,260	



**ACLS - Advanced Cardiac Life Support:** A certification that all paramedics must have, nationwide, to practice as a paramedic. It involves a two-year recertification and refers to the urgent resuscitation efforts of adults.

**AED - Automatic External Defibrillator:** A piece of equipment that provides an electrical shock to somebody in cardiac arrest. It is easy to use and is usually seen in public places for anybody to help the patient.

**AEMT - Advanced Emergency Medical Technician:** A medical certification in between basic Emergency Medical Technician (EMT) and paramedic. Seen more in rural areas and other departments. This certification can be qualified as ALS (Advanced Life Support).

**Ambulance:** UFA labels ambulance delivery as either ALS (advanced life support) or BLS (basic life support). There can be specialized ambulance service, but UFA has the two listed above.

Apparatus: This refers to any fire truck, fire engine or any other vehicle used in firefighting efforts, hazardous materials response, heavy rescue, or other special operations response. There are many types of apparatus and "typing" the apparatus is a national system used to ensure ordering the right apparatus for the right assignment. The typical fire engine you see every day is a TYPE I. This means it meets all the requirements to rate it a TYPE I. These requirements typical are including a pump that operates at 1000 gpm, a 400 gal/tank and various minimum length hoses. A TYPE III is usually designed for wildland firefighting and we have several of these as well. A TYPE VI is a smaller firefighting apparatus and looks like a flatbed pickup truck with a fire pump in the back.

**ALS – Advanced Life Support:** A medical response term defining the level of care delivered. This means one more paramedics and their appropriate equipment. This response can deliver advanced life saving techniques such as shocking the heart in cardiac arrest, securing advanced airways (intubation), and administering many different drugs.

**Balanced Budget:** A budget where Revenues and Other Finances Sources equal Expenditures and Other Financing Uses.

**BLS – Basic Life Support:** A medical response term defining the level of care delivered. This means any response without a paramedic or the paramedic level equipment. This response can deliver basic life saving techniques such as blood loss control, splinting, breathing for patients, and administering some drugs.

**Call Processing Time:** The time it takes VECC (Valley Emergency Communications Center) to gather information about an emergency and dispatch a crew.

**CAP -** Community Awareness Program

Capital Expenditures: An item with individual cost greater than \$5,000 and a useful life of more than one year

**CCTA -** Complex Coordinated Terrorist Attack

**CJIS – Criminal Justice Information System:** This is a computerized criminal justice information system that is a counterpart of the FBI's National Crime Information Center (NCIC), and is centralized in Washington D.C. It is maintained by the Department of Justice (DOJ) in each state and is available to authorized local, state, and federal law enforcement and criminal justice agencies.

**CIKR -** Critical Infrastructure and Key Resources

**Constant Staffing (or Constant Mans):** Overtime shifts to backfill for anyone in stations who is taking sick/vacation time off in order to maintain minimum staffing.

**Crediting members with excess fund balance**: The actual revenue and expenses during the fiscal year affect ending fund balance. Generally, most line item budget amounts have some funds remaining at fiscal year-end. This method divides the credit, by the percentage the member pays of the total member fee that is above the designated minimum fund balance.

**EMAC – Emergency Management Assistance Compact:** A state-to-state agreement that defines how assistance will be offered and paid for during an emergency. An EMAC request can only be from a State Governor to a State Governor. The 2017 wildfires in California saw two different EMAC requests from California.

**EMPG** - Emergency Management Performance Grant

**EMS – Emergency Medical Services**: A common term for the delivery of emergent medical care, usually related to ambulance service.

EMT - Emergency Medical Technician: The entry level medical certification required by UFA.

**EOC – Emergency Operations Center (Also referred to as the ECC or Emergency Coordination Center):** The physical location that coordinates resources for complex incidents. Ours is located at 3380 South 900 West.

**Engine Company:** A crew of three or four firefighters working on an apparatus with the capability of pumping water. The apparatus carries the tools necessary to assist the firefighters in solving most problems they face, including medical emergencies.

**Fire Soup:** A class that encompasses structure fire behavior, building construction and new fire tactics seen around the country.

**First Due Area:** The geographical area that the station serves where they are closer than any other station. These engine or truck companies assigned to that station are normally "first due" on incidents in this area.

FTE - Full Time Equivalent

**Fund Balance:** The governmental account that serves the functional equivalent to the owner's equity account in profit-seeking entities. An available balance in this account is the cumulative result of funding sources exceeding uses over time. Bond rating agencies use Fund Balance levels as a means of evaluating a government's ability to cover unanticipated shortfalls in revenue projections or emergency expenditures that arise during the year. The state of Utah requires a minimum fund balance of 5% of total revenues.

**HIPAA:** HIPAA (Health Insurance Portability and Accountability Act of 1996) is United States legislation that provides data privacy and security provisions for safeguarding medical information.

**IAAI -** International Association of Arson Investigators

ICC - International Code Council

**Incidents in the first due area:** The total number of incidents inside the station's first due geographical boundary, regardless of the type of incident or which unit is responding.

**Individual Member Fee:** The cost of services for each UFA member.

**IMT - Incident Management Team:** A set of individuals operating in specific roles that can be deployed to any type of incident. These teams usually do not take over incidents, but are there to support Operations through multiple operational periods (many days).

**ISO – Insurance Service Office:** This is a for profit organization that provides statistical information on property/casualty risk. For many years the "ISO Rating" had a large impact on most fire departments. The ISO (PPC) rating is from 10 - 1, with the lower score being better. At one time, almost all insurance companies calculated rates based upon the ISO rating.

**Kronos:** UFA's online timekeeping, payroll and HR system.

Minimum Staffing: Required minimum number of personnel on-shift in stations every day.

Naloxone (Narcan): The drug used to combat an opioid overdose.

**NFPA - National Fire Protection Association:** A global nonprofit organization, established in 1896, devoted to eliminating death, injury, property and economic loss due to fire, electrical and related hazards. This organization sets standards to which the firefighting profession measures their own organizations.

**NWCG - National Wildland Coordinating Group:** Provides national leadership to enable interoperable wildland fire operations among federal, state, local, tribal, and territorial partners.

**NWCG Task Book:** A book requiring check-offs verifying that the applicant has the knowledge, skills and abilities to perform the duties of the specific position. There are dozens of these books that provide a framework to qualify into more responsible positions in the wildland firefighting world.

OSHA - Occupational Safety and Health Administration

**PALS – Pediatric Advanced Life Support:** A certification that all paramedics must have, nationwide, to practice as a paramedic. It involves a two-year recertification and refers to the urgent resuscitation efforts for children.

**Peak Time (Load):** Time of day when most 9-1-1 calls come into the stations. Generally considered 7 a.m. to 7 p.m.

**PPE – Personal Protective Equipment:** Safety equipment for personnel. This is a very general term and can include ear protection, helmets, eye protection, proper footwear, gloves and fire turnouts.

**PulsePoint:** An app that allows users to register (for free) and be available for help when someone near them needs CPR. When your phone is activated, you will receive an alert when someone near you needs CPR. The app also shows where the nearest AED is located. This is available in Utah County (early 2018) and we are expecting this to be available for Salt Lake County soon.

**Quint:** A fire truck that is designed to provide five tools for firefighters: supply fire streams and water supply (pump, water tank and hoses), provide personnel with access to elevated areas (ground ladders), and provide elevated master fire stream (aerial device).

**Regionalized Costs:** Regional costs include; EMS transport, additional engine/truck companies, battalion chiefs, district chiefs, Training, Prevention, Investigation, Safety, Information Outreach, Information Technology, Logistics, Human Resources, Finance, Legal, Administration, and station operating costs. These costs are shared by all members of the UFA.

**Response Time:** The time it takes a crew from dispatch alerting them of a call, to the time they arrive at the address given.

**Retirement (Tier 1/Tier 2):** Prior to July 1, 2011 employees would earn 2.5% pension credit per year up to 20 years and 2% for each year worked after that with no limits on how much they can earn (Tier 1). Since the implementation of the Tier 2 Public Safety & Firefighter system July 1 2011, new employees have two options. In option one they can earn 1.5% pension credit for each year worked as well as 1.26% 401k contribution. In option two, an employee can take a 12% contribution into a URS 401k plan. Employees have one year after their hire date to choose an option.

**RRAP:** Regional Resiliency Assessment Program

**Rovers:** Any person, regardless of rank, that does not have a bid at a particular station. Bids refer to a seniority-based system that allow our operations people to secure a spot at a particular station.

**RTF - Rescue Task Force:** A group that involves fire departments and police departments. This is designed to get paramedics into hostile areas near active shooters with police escort. With cover from law enforcement, paramedics can treat and potentially save victims before they succumb to their wounds.

SAR - Suspicious Activity Reporting

**SCBA (masks and packs) - Self Contained Breathing Apparatus:** These are the packs firefighters wear into environments that are unsuitable for life. The masks are fitted for each individual and then secured to the airpacks with universal fittings. The bottles contain compressed air (same as you are breathing now), NOT pure oxygen.

- **S.L.I.C.E.-R.S.:** A nationally recognized acronym within the fire industry and UFA's desired way to operate efficiently and effectively on the fireground. This is a science driven strategy that we have adopted to better save life, property and stabilize incidents.
  - **S Size up:** Common practice, nationwide, to alert everyone listening to what is going on, what we are going to be doing and what else we might need right now.
  - **L Locate the fire:** To the best of our abilities, "read" the building, "read" the smoke, "read" the conditions and determine where the fire is located inside the structure.
  - I Identify/Isolate and control the flow path: Fire breathes. When we say flow path, we are speaking about the lanes or paths the fire is pulling air from to breathe. Sometimes these paths are pulling from the same place and sometimes these paths come from one place and go to another. To keep our people safer, it is imperative that we understand and act upon these flow paths.
  - **C Cool the fire from the safest location**: Getting water on the fire (and subsequently all heated gases) to cool down the environment. This keeps our people safer inside, reduces temperatures by hundreds of degrees and make the structure more inhabitable in case of trapped victims. We do this from outside the structure or from a safer location outside the fire room.
  - **E Extinguish the fire and protect exposures:** Exposures refer to anything near or around the main fire. A structure fire produces a lot of heat and a house nearby, or a fence, or a car could ignite due to the radiant heat spread.
  - **R Rescue:** If there is a rescue to take place, we rescue. The reason that it is this low in the acronym is that cooling the fire (and subsequent gases and air) is the best possible scenario for anyone trapped inside a burning building.
  - **S Salvage:** This term refers to us trying to save as much of the property as possible. This could include throwing tarps onto large areas of personal property, moving items away from fire or water, or just spending some time removing and then securing valuables from the house.

**SLIC -** Salt Lake Intelligence Center

**SOC** – Standard of Coverage: The Commission of Fire Accreditation International (CFAI) defines the Standard of Coverage as, "a rational and systematic way of looking at the basic service provided by an emergency services agency." Many factors are included in this evaluation such as community profiles, community risks, fire-scene tasks, and both the type and quantity of emergency calls.

**Stacks:** This refers to the designated group of units (fire engines, fire trucks, ambulances) that will respond to any given address depending on the nature of the call. A fire in a single-family dwelling will get a different response than a broken leg. A fire in a high-rise building would get a different response than a five-car crash on Interstate 15.

**Staffing cost for Engine and Truck Companies:** The total cost to staff one engine or truck company in its first due area for 24/7 staffing. This includes the normal "rover firefighters" and the overtime for backfill. These costs are proportioned for each UFA member.

**Station Operating Costs:** The costs that are specific to operating each fire station are also included in the regional cost. Those include engine and truck maintenance, lease payments for engines and trucks, fee for dispatch services, operational small equipment, turnouts, station computers and connectivity, mobile data computers, defibrillators, EMS supplies, station maintenance, fuel and station utilities.

**Strike Team:** Specified combinations of the same kind and type of resources, with common communications and a leader

**Task Force:** A group of resources with common communications and a leader that may be preestablished and sent to an incident or formed at an incident. At Unified Fire Authority this often refers to either Utah Task Force 1, a USAR (Urban Search and Rescue) team that is deployed or called out by FEMA for national disasters. A task force could also be a group of wildland firefighters from several agencies deployed to other states to fight fires per EMAC.

**Task Book:** A book requiring check-offs to ensure that the applicant has the knowledge, skills and abilities to perform the duties of the specific position. There are dozens of these books that provide a framework for personnel to qualify for more responsible positions.

TECC - Tactical Emergency Critical Care

**TIC - Thermal Imaging Camera:** A handheld piece of equipment that allows firefighters to see and read heat levels in very poor visibility. The TIC can see through light smoke when our eyes cannot. It is a very popular piece of equipment nationwide and has changed some aspects of our operations on the fireground.

**Total Member Fee:** The total cost of UFA services less any external revenue.

**Travel Time:** The time from the moment a crew leaves their station and arrives at an event scene.

THIRA - Threat and Hazard Identification and Risk Analysis.

**Time to Take Action on Scene:** The time it takes to assess a scene and make a decision on how the crew will respond.

**TRAN - Tax Revenue Anticipation Notes:** These are **notes** issued by states or municipalities to finance current operations before **tax revenues** are received. When the issuer collects the **taxes**, the proceeds are then used to retire that debt.

**Truck Company:** A crew of three or four firefighters working on an apparatus with a fixed aerial ladder. The apparatus carries the tools necessary to assist the firefighters in solving most problems they face, including medical emergencies.

Turnouts: The specialized boots, pants, coat and helmet that firefighters wear into hazardous incidents.

**Turnout Time:** The time is takes an individual (or crew) to put on their fire protective clothing. Also refers to the time it takes a crew to go in-route to an emergency call from the time of dispatch information has been received.

**UPIC -** Unified Police Intelligence Center

**USAR – Urban Search and Rescue:** At Unified Fire Authority this refers Utah Task Force 1, a USAR team that is deployed or called out by FEMA for national disasters.

**VEBA –** Voluntary Employees Beneficiary Association Plan

**VECC - Valley Emergency Communications Center:** This is the collection point for all 911 calls for UFA. Call takers assess the needs of the caller, re-route the call to fire or police (or animal control) and then we are dispatched by VECC. Once we are on an incident, any resources we need are routed through VECC over the radio.

**Wildland Urban Interface:** This is a term we use to define the situation where a wildland fire encroaches onto an urban area and threatens any man made structure.

**ZOLL Monitors:** These are pieces of equipment that are carried by all ALS units within the UFA. More specifically, they display the electrical activity of a patient's heart and are manual defibrillators that can deliver energy (shocks) to sick hearts.

### APPENDIX TWO: COMPENSATION & BENEFITS



Compensation & Benefits

FY22/22 Pay Plans

FY21/22 Pay Plan Summary of Options

Wage Comparable Tables

Job Classification Review – Civilian Positions



#### SUMMARY OF UFA COMPENSATION AND BENEFIT PRACTICES

#### Sworn (Firefighter) Employee Compensation

The Unified Fire Authority Board of Directors has adopted the following with regard to the compensation evaluation process for sworn firefighter employees:

- The Board adopted a "top three" compensation target for all sworn Firefighter ranks based on
  fifteen fire agencies along the Wasatch Front, meaning that it is the intent of the organization for
  employees to hold at least the #3 position with respect to compensation among the fifteen
  agencies identified.
  - o The Board has adopted the following agencies for the comparison: Draper, Layton, Lehi, Murray, Ogden, Orem, Park City, Provo, Salt Lake City, Sandy, South Davis Metro, South Jordan, South Salt Lake, West Jordan and West Valley.
  - o The UFA Board may modify this list based on recommendations from the Benefits and Compensation Committee.
- Each year, the Human Resources (HR) Division will conduct a wage comparison survey and prepare a wage comparable summary report that includes the following elements:
  - o Comparison of base wage plus other elements of compensation (i.e., longevity bonuses, deferred compensation accounts, VEBA accounts, service awards) that employees receive as a matter of course and which are not based on performance.
  - o The Technology Net Compensation Survey System is the primary source for comparable wage information. Data collected is verified with HR divisions of the respective entities.
  - O Covers the sworn positions of Entry Firefighter, AEMT (Senior) Firefighter, Engineer, Firefighter Specialist, Entry and Senior Paramedic and Captain. Battalion/Division Chiefs may also be included for informational purposes but are difficult to compare directly and may be evaluated through different means.
  - o Relative comparisons of each of UFA's ranks to the "top three" target.
  - o Reference to the current CPI information, utilizing CPI-U for the year-end average-to-average comparison.
- This wage comparable summary report will be presented by the Fire Chief to the UFA Benefits and Compensation Committee for review and discussion.
  - This wage comparable summary will be presented to leadership of Local 1696 for review, comment and discussion prior to submitting to the Benefits and Compensation Committee.
- The Benefits and Compensation Committee will make recommendations to the Finance Committee and full UFA Board, regarding adjustments to sworn firefighter compensation based on the wage comparison study and further analysis of the budget impact of such adjustments.
- The Benefits and Compensation Committee may also review and approve other proposals from UFA Administration related to the Firefighter Pay Plan or other structural adjustments for sworn Firefighter employees, including the Chief Officer ranks.
- Sworn Firefighter employees will be paid in accordance with the Firefighter Pay Plan.
  Compensation is based on the employee's years of service (if applicable to the position) and the
  specific rank/position they hold. The Firefighter Pay Plan will be adopted annually by the UFA
  Board as part of the resolution adopting the final budget and will be published to include annual,
  monthly and hourly rates.
- Separate pay plans will be established for Part-time EMS and Seasonal Wildland employees and those will also be adopted annually by the UFA Board as part of the resolution that adopts the final budget.



#### Civilian Employee Compensation

The Unified Fire Authority Board of Directors has adopted the following with regard to the compensation evaluation process for civilian employees:

- The Board has adopted a midpoint target for wages, generally using the Salt Lake/Wasatch Front area as the target market.
- The HR Division will follow a revolving Job Classification Review program to evaluate all civilian
  positions (titles, grades and job descriptions) at least every three-years. Part-time positions will be
  evaluated in the same manner as full-time positions. In addition, positions may also be reviewed
  prior to recruitment or during the fiscal year if the fundamental duties of the position have
  significantly changed.
- Each Classification Review entails the following:
  - Obtaining an updated job description
  - o Conducting a market analysis of both private and public sector markets
    - The Technology Net Compensation Survey System is the primary source for comparable public-sector wage information. The vast majority of public-sector jurisdictions (cities, counties and special districts) in the state subscribe to this system and input information regarding wage and benefits for a wide variety of positions.
    - The Utah Department of Workforce Service's economic data for the Salt Lake Area is the primary source for comparable private-sector wage information where available and appropriate.
    - Additional and specialized wage survey instruments may also be utilized
  - Comparing the position to internal comparisons based on organizational structure and similar levels of scope and responsibility
  - Considering other compensable factors related to the position as appropriate
  - Reviewing the results with the Division Chief/Manager, Section Chief, Fire Chief and CFO to ensure comparison accuracy
  - o Reviewing the analysis with each employee and his or her Division Chief/Manager
  - o This wage comparable summary report will be presented by the Fire Chief to the UFA Benefits and Compensation Committee for review and discussion.
- Each year, a summary report of the classification reviews, including recommendations for grade changes will be prepared by the HR Division and presented by the Fire Chief to the UFA Benefits and Compensation Committee for review and discussion.
- The Benefits and Compensation Committee will make recommendations to the Finance Committee, and full UFA Board, regarding adjustments to civilian employee compensation based on the classification review report and further analysis of the budget impact of such adjustments.
- The Benefits and Compensation Committee may also review and approve other proposals from UFA Administration related to the Civilian Pay Plan or other structural adjustments for civilian employees.
- Civilian employees will be paid in accordance with the Part-time and Full-time Civilian Pay Plan.
   Employees may be paid at any rate within the pay range for the grade that is assigned to the employee's position. In-grade adjustments may be approved by the Fire Chief in accordance with UFA policy. The Civilian Pay Plan will be adopted annually by the UFA Board as part of the resolution adopting the final budget and will be published to include annual, monthly and hourly rates.

256



#### Types of Employee Pay Actions

UFA has five primary types of wage increases available to employees:

#### Step/annual increases

These are given on the employee's anniversary date. The civilian employee standard annual increase is 2.75%, although increases of a greater amount may be approved by the Fire Chief and the Executive Team. To be eligible, an employee must be below the maximum of their pay range.

For employees on the Firefighter Pay Plan, step increases are defined within the plan and are currently either 2.75% or 5.58%, depending on the step.

#### **Promotional Increases**

For sworn Firefighter employees, promotional increases occur when an employee moves from one rank to another, such as from Paramedic to Captain. They also occur when an employee moves from the primary level of a rank to the senior level, such as from Paramedic Specialist I to Paramedic Specialist II. The amount of the increase is defined within the Firefighter Pay Plan and is consistently applied to all individuals who follow the same path.

For civilian employees, promotional increases occur when the employee's position is reclassified to a position with a higher pay grade based on the addition of new duties and responsibilities, or when the employee is promoted into a new position with a higher pay grade. The Fire Chief, in conjunction with the Executive Team, determines the amount of the increase. Overall pay ranges for full-time and part-time civilian employees are defined on the Civilian Pay Plan.

#### Longevity Pay

This is part of an employee's base wage and is paid the last payroll date in December. The pay is awarded as a 1% lump sum, so it is non-cumulative. To be eligible, an employee must be employed as of the last payroll date in December and have been at the maximum of their pay range for the entire preceding year.

#### **COLA Increases**

These are a cost-of-living adjustment to help maintain the buying power of employees existing wage. The Benefits and Compensation Committee determines the amount of a COLA using the CPI-U (Consumer Price Index), U.S. City Average (Average/Average) as a guideline. COLA increases are considered base wage increases and may occur as an increase to salary or through another vehicle (VEBA, 401k, etc.). Part-time employees in civilian support positions may also receive COLA increases. Pay rates for part-time EMS employees and seasonal Wildland Firefighters are governed by their respective pay plans and as such, they do not receive COLA increases unless specifically incorporated into their pay plan through the budget approval process described above.

#### Market Adjustments

These are given to bring employees into a competitive wage with other comparable agencies. Market adjustments shift either the entire pay plan, or the specific pay range for a particular rank (or position in the case of Civilians), depending on if they are targeted or global. These apply to all employees within the affected rank or position classification.



#### **Employee Benefit Programs**

The Unified Fire Authority Board has adopted the following with regard to benefit programs for UFA employees:

- UFA may utilize a Benefits Broker to assist in the procurement and selection process for UFA's major benefit programs (i.e., health, dental and life insurance, AD&D programs, employee assistance programs, etc.). UFA RFP procedures will be followed with regard to establishing and maintaining contracts with broker agencies.
- Annually, the HR Division, in conjunction with the Benefits Broker will present to the Fire Chief, and then the Benefits and Compensation Committee, a summary of the utilization and costs associated with the major benefit programs, including recommendations for modifications or market review processes.
- The Benefits and Compensation Committee will make recommendations to the Finance Committee, and full UFA Board, regarding adjustments to employee benefit programs based on the information presented and further analysis of the budget impact of such adjustments.
- The Benefits and Compensation Committee will also review and approve other proposals, resolutions or modified policies that relate to benefit programs or practices.
- A comprehensive list of current UFA benefits will be adopted annually by the UFA Board as part of the resolution adopting the final budget.

#### COMPENSATION AND BENEFIT PROCESS FOR FY21/22

#### Sworn (Firefighter) Employee Compensation

As the COVID-19 situation was still developing during the FY20/21 budget process, and as there was much concern about the uncertain economic impact on their respective entities, the UFA Board of Directors did not implement any pay changes as of July 1, 2020 but instructed staff to bring a market wage adjustment proposal to them for consideration as a mid-year (January) adjustment.

Following that directive, HR staff updated the Wage Comparable Report (provided for reference in this section) presented for the FY 20/21 process, identifying the current total base wage for all sworn firefighter ranks including their relative position in relation to the fifteen comparable agencies. HR Staff also surveyed the participating agencies to determine what, if any, mid-year adjustments they were intending to make in January 2021. This report was then reviewed by IAFF Local 1696.

Based on the Wage Comparable Report, the UFA Board of Directors, at the December 2020 meeting, considered a pay proposal worksheet (provided for reference in this section) aimed at providing market adjustments that would achieve the goal of placing all sworn firefighter ranks within the "Top 3" target with respect to wages. The pay proposal also provided a 1% over-market increase for Paramedic II and reduced the time to reach top step for all ranks by two years by merging Step 7 with Step 8 and Step 10 with Step 11, resulting in increases of 5.58% at the "new" Steps 7 and 9. Under the propose plan, employees would reach the top step after nine years. The strategic placement of larger increases at certain points in an employee's career should enhance UFA's ability to retain individuals and also attract candidates, especially experienced Paramedics from other agencies who may be participating in the Lateral Hire Process wherein recognition for previous employment with regard to initial placement in the pay plan is a key element.

The pay proposal worksheet was adopted by the UFA Board of Directors in their December 2020 meeting and the pay increases were implemented on January 1, 2021. Sworn employees received an average



increase of 2.74%. Wage increases ranged from 0% to 7.06% to maintain "Top 3" positioning of each individual rank in the market. As all sworn ranks are within the "Top 3" target following the January increases, no additional market adjustments were necessary for FY21/22.

For FY21/22, the Benefits and Compensation Committee adopted a proposal to restructure the Fire Prevention Division and adjust the pay grades of employees within that Division. Under the restructuring, Fire Prevention Specialists are paid at the same rates as Specialist II or Paramedic II until they are able to gain experience and qualifications necessary to be reclassified as a Fire Prevention Specialist III. The pay rate for the Specialist III position is set at 7% above Firefighter Specialist II. Additionally, the position of Fire Marshal will now be an FLSA-exempt position and be paid at the same rate as the Operations Chief, with the incumbent Fire Marshal receiving increases over a three-year period to reach the approved rate.

#### Cost-of-Living Adjustment for FY21/22

UFA relies on the CPI-U (U.S. City Average for all Urban Consumer) annual average as the target reference for discussions related to Cost-of-Living Adjustments. This is the same CPI that Utah Retirement Systems relies on to determine adjustments for its retirees.

For FY21/22, the CPI-U is 1.2%. In an effort to increase employee Voluntary Employees Beneficiary Association (VEBA) funds for post-employment medical expenses, the Benefits and Compensation Committee approved a proposal to channel the COLA increase to employee VEBA accounts. As there are tax savings associated with the VEBA plan for both the employee and employer, the UFA Finance Committee recommended a 2% VEBA Contribution for both Sworn and Civilian employees to begin on January 1, 2022. In addition to the VEBA contribution, the UFA Finance Committee recommended Civilian employees also receive a 1% COLA increase on July 1, 2021. These adjustments were approved by the UFA Board of Directors in the final budget resolution.

#### Civilian Employees Market (Classification) Reviews

HR staff attempted to meet the three-year classification review process for full-time and part-time Civilian positions, however, not all positions have been reviewed in the last three years. There is an action item in the Strategic Plan to remedy this issue for FY21/22. Five positions were reviewed in this year's cycle and one of those was determined to be appropriately classified with respect to the market while four others were proposed to be reclassified to a higher pay rate and those employees will receive increases ranging from 5% to 6.7%.

Additionally, a program was approved by the UFA Benefits and Compensation Committee for Logistics Division employees (Mechanics and the Fleet Manager) allowing them to progress to higher pay grades following completion of Emergency Vehicle Technician (EVT) or Manager certifications. This program will be beneficial in increasing UFA's ability to retain employees in this critical role, while also increasing the skill level of those employees. For mechanics, there are three levels. Achievement of the first level results in a 3% pay increase, while achievement of each of the subsequent levels results in an additional 5% increase. For the Fleet Manager, there is a single pay increase (5%) following attainment of the certification.

For the upcoming fiscal year, HR intends to focus significant attention on evaluating and enhancing the process used to compare wages and analyze compensation for our civilian positions with the goal of creating a system that is as comprehensive as the one developed for the sworn Firefighter ranks. A salary data subscription service has been used that focuses on public jurisdictions within the state to classify civilian positions. This system provides basic data and wage comparisons, but there are additional tools and practices (e.g. broader-reach salary survey systems, compensable factor point systems, desk audits) which will allow us to perform more complex, in-depth analysis, produce more detailed and timely reviews, and explore different kinds of compensation strategies. The goal, as it is with the sworn Firefighter process, is to attract, secure and retain the best employees to fill positions vital to supporting UFA's mission.



#### Health, Dental and other Insurance Renewals

The Benefits and Compensation Committee reviews claims experience data related to UFA's health insurance on an ongoing basis throughout the year. The loss ratio for the rolling 12 months was 94%, which indicates the plan is running very well. UFA's broker partner (Gallagher) indicated that there had been a COVID effect whereby claims dipped between 2% and 4% as some surgeries and/or medical visits were delayed or didn't take place at all. Based on those figures, their analysis of medical trend and their underwriting model, SelectHealth issued an initial renewal increase of 0%. However, following instruction by the Benefits and Compensation Committee, Gallagher conducted a deep-dive analysis of costs associated with a few pending high claimants as well as future claim forecasts and were able to negotiate a remarkable 4% renewal decrease. As a result, the UFA budgeted amount for health insurance premiums was reduced by \$222,772 and the employee premium for a family plan was reduced from \$320.50/month to \$307.68/month.

In addition to reviewing claims data, the Benefits and Compensation Committee examines and considers potential changes to UFA's health plan designs, including self-insured funding and HSAs with high-deductible health plans each year. No large-scale changes to plan design were recommended during this year's budget process based on a cost-benefit analysis provided by Gallagher and the significant cost savings generated from the renewal decrease.

Dental coverage, including the carrier, remained the same as well. Dental insurance premiums increased by a slight .5%, or \$2,259.

UFA continued to utilize Navigate, an online system for benefits enrollment, that has increased the effectiveness and efficiency of the enrollment process and provides employees with 24/7 access to their benefit information. The HR Division and Gallagher have also maintained a comprehensive Benefit Summary Booklet as part of the online system, which identifies carriers, enrollment rules, rates for coverage, etc. The online system proved especially valuable during the COVID-19 Pandemic as many interactions with employees and applicants shifted from in-person meetings to digital platforms.

#### GENERAL WAGE HISTORY

UFA was faced with difficult decisions following the 2007-2009 recession. Utah Retirement Systems suffered extensive losses during that time and as a result, restructured the pension system, adding the Tier 2 program. As part of that restructuring, the retirement rates paid to URS for existing employees increased for several years. Health care costs also continued to rise each year. Those costs, combined with the overall effects of the economy, had an impact on employee wages.

Just prior to the recession, the Benefits and Compesnation Committee adopted the CPI-U as the comparison index as it was the index also used by URS as a reference for their COLA rates. Prior to that, COLA increase amounts were decided upon as part of the budget process after reviewing wage comparisons with other jurisdictions. Following the recession, the CPI-U was referenced, but was often not attainable.

In four of the years following the recession, UFA gave no COLA increase. Due to the 2020 COVID -19 pandemic, UFA also did not provide a COLA increase for FY 2020-21 although they did provide a mid-year market adjustment for sworn employees.

With the exception of FY10/11, UFA has provided step/annual (previously known as merit) increases every year. In 2010, the year no merit increase was given, UFA reduced the entry-level Firefighter and Paramedic salaries by 2.75% by adding a Step 0 step to the Firefighter Pay Plan, increasing it from a



twelve-year plan to a thirteen-year plan. This did not affect the salaries of any existing employees but did lower the starting salaries for those who were hired subsequently.

In FY18/19, the UFA Board of Directors eliminated the Step 0 from the Firefighter Pay Plan, returning it to a twelve-year plan. They also increased the entry grade for Firefighter from P9 to P11 and implemented a 401(k) contribution of 6% for Tier 2 Firefighter employees in order to move the entry Firefighter position within the "Top 3" target. A 401(k) contribution of 3% for Tier 2 Civilian employees was also approved.

In FY19/20, the UFA Board of Directors further modified the Firefighter Pay Pan to create "double-steps" (5.58% vs. 2.75% increases) at Steps 5, 9 and 12. In addition, the AEMT rank was added and designated as the appropriate comparison for Senior Firefighter in the Wage Comparable Report.

Also in FY19/20, recognizing the difficulty UFA was having in attracting and maintaining key part-time employees in civilian positions, the UFA Board eliminated the separate part-time Civilian Pay Plan and adopted a single Civilian (Merit) Pay Plan for both full-time and part-time employees. This modification provides for part-time employees to be compensated at a comparable hourly rate in relation to their established pay grade.

The chart below summarizes the COLA, step and longevity increases for UFA since July 1, 2007. For comparison, it also references the CPI-U.

UFA Historical Wage Increases for Sworn Employees 2007 to Present							
Year	Step/Annual Increase	Longevity Pay	Wage Increase	CPI-U Avg/Avg*			
FY07/08	Yes	Yes	2.7%	2.8%			
FY08/09	Yes	Yes	2.8%	3.8%			
FY09/10	Yes	Yes	None	-0.4%			
FY10/11	None	None	None	1.6%			
FY11/12	Yes	None	1.6%	3.2%			
FY12/13	Yes	Yes	None	2.1%			
FY13/14	Yes	Yes	None	1.5%			
FY14/15	Yes	None	2.0%	1.6%			
FY15/16	Yes	Yes	3.0%	0.1%			
FY16/17	Yes	Yes	3.0%	1.3%			
FY17/18	Yes	Yes	3.0%	2.1%			
FY18/19	Yes	Yes	2.5%	2.4%			
FY19/20	Yes	Yes	Avg 8.82%	1.8%			
FY 20/21	Yes	Yes	Avg. 2.74%	1.2%			
FY 21/22	Yes	Yes					

<sup>\*</sup> The CPI-U shown is the year-end average-to-average comparison. Therefore, the number shown would have been used as the reference number for the **following** fiscal year.

<u>FY 19/20</u>: Sworn employees received an average of 8.82%, bringing all ranks near the market. Employees at Step 1 to 4 received 2%, Step 5-8 received 4.8%, step 9-11 received 7.7%, and Step 12 received 10.65%. Top step Firefighter was increased by an additional 2.75% and now requires AEMT. This rank received a 13.64% wage increase at step 12.

<u>FY20/21</u>: Sworn employees received an average of 2.74% on January 1, 2021. Wage increases ranged from 0% to 7.06% to maintain each individual rank's position in the market. In addition, Paramedic II was approved to be 1% over market and the time to reach top step for all ranks was reduced by two years by merging Step 7 with Step 8 and Step 10 with Step 11 (Nine years to reach top step).



#### BENEFIT HISTORY

UFA has made modifications in several benefit areas since its inception:

- A contract was established, following a competitive RFP process, with Gallagher as the UFA's benefit broker. They provide consultation services regarding best practices, negotiate rates with benefit vendors and provide expertise and support in all areas of benefits administration.
- The deferred compensation match program (2% contribution with an additional 1% match) was eliminated in 2009, just one year after it was implemented. In 2018, however, 401(k) contributions began again for Tier 2 employees to offset the impact of 2011 changes to the URS Retirement System. Civilian Tier 2 employees began to receive a 3% contribution. Sworn Tier 2 employees began to receive a 6% contribution.
- Additional legislative changes were implemented in the Tier 2 Firefighter System on July 1, 2020. The primary changes under the Hybrid Option were to increase the multiplier from 1.5% to 2% (on service earned after July 1, 2020) and increase the employer funding from 12% to 14%. Under the 401 (k) Option, the primary change was to increase the employer contribution from 12% to 14%. The legislation designated that employees pay the contribution rate beyond the 14% (for FY 20/21 that amount was 2.27%), but also allowed the employer to elect to pick that up. Since UFA had been contributing an additional 6% to the 401 (k) accounts of all Tier 2 Firefighter employees, that amount was offset by the additional 2% employer contribution. Based on a survey measuring the preference of affected employees, UFA elected to cover the pickup portion from the additional amount that was already being contributed. The other option, which was rejected, was for those employees to make that contribution themselves.
- Post-retirement health coverage was eliminated in two phases, beginning in 2012. Prior to that, UFA had covered the cost of 80% of the employee's premium from the time of retirement until the individual reached age 65 (Medicare-eligible) and then continued to cover 80% of the employee's Medicare Supplement Premium if they opted for a URS plan. In 2012, the Supplement Premium Program was eliminated, and in December 2013, the general Post-retirement Insurance Program was also eliminated.
  - The value of the post-retirement insurance benefit at the time of elimination was \$3,445.68 annually. In an effort to minimize the impact of the change for existing employees, the UFA Board of Directors authorized the implementation of a Voluntary Employees Beneficiary Association (VEBA) Plan and contributed \$1.75 million, primarily from fund balance, distributed among 352 UFA employees with four or more years of service, based on a formula involving age and years of service. Those contribution amounts ranged from \$25 to \$28,000 per employee, with an average amount of \$4,971.
- Also, in 2013, the UFA Board of Directors implemented a buy-back plan for sick leave that
  continues to serve as a means for employees to add funds to their VEBA account. The current
  buy-back rate is 60% and was adopted through resolution.
- SelectHealth was selected as UFA's health care provider for FY14/15, which helped to reduce premium increases but provided a narrower network option (Select Med) to employees than had been the case under PEHP (Public Employees Health Plan). To accommodate those employees wanting to participate within a broader network, UFA offered access to the Select Care plan, but employees assumed the full extra cost of that plan. UFA continues to offer both SelectHealth plans.



- A health reimbursement arrangement (HRA) was introduced to take advantage of securing the
  cost benefits associated with a higher-deductible plan (\$1,000 individual/\$2,000 family), but not
  changing the net effect of that higher deductible for the employees which remained, and still
  remains, at \$500 individual/\$1,000 family.
- In 2019, at the request of employees, several employee-paid, voluntary benefit programs were added, including critical illness, hospital indemnity, vision and identity theft protection.
- In January 2020 a long-awaited Vacation Buyback program was implemented which allows sworn employees, in certain circumstances, to turn in drawn vacation days, work those shifts instead, and be compensated additionally for those hours.

Since its inception, UFA has maintained an 80% (employer)/20% (employee) split with regard to health care premiums, so as healthcare costs have risen, the employees have generally incurred the same percentage increase as the UFA overall. The chart below shows those historical increases as well as the effect on the monthly family premium amount for the most-utilized plan.

UFA Employee Monthly Family Healthcare Premium Changes July 2010 to present						
Fiscal Year	Employee Premium	Increase from Prior Year				
FY10/11	\$181.50	11.7%				
FY11/12	\$205.10	13%				
FY12/13	\$224.60	9.5%				
FY13/14	\$250.68	11.6%				
FY14/15	\$256.38	2.3%				
FY15/16	\$260.48	1.6%				
FY16/17	\$273.50	5.0%				
FY17/18	\$289.92	6.0%				
FY18/19	\$301.52	4.0%				
FY19/20	\$312.08	3.5%				
FY 20/21	\$320.50	2.7%				
FY21/22	\$307.68	-4.0%				

263



#### RETENTION HISTORY

UFA's overall turnover rate for firefighters has generally been low (<5%) and has not significantly fluctuated. The chart below shows the number of firefighter employees who have either retired, resigned, or left under other circumstances (death or involuntary termination) with the corresponding turnover rate.

UFA Attrition and Turnover - Sworn Firefighter Ranks 2009 to Present						
Year	Number of Employees	Retirements	Resignations	Other Terminations	Total Attrition	Total Turnover
2009	385*	8	2	1	11	2.86%
2010	390*	7	1	2	10	2.56%
2011	419	2	4	0	6	1.43%
2012	421	6	0	1	7	1.66%
2013	439	11	2	1	14	3.19%
2014	451	6	4	0	10	2.22%
2015	452	9	5	0	14	3.10%
2016	454	4	6	0	10	2.20%
2017	417	20	8	0	28	6.71%**
2018	424	20	8	3	31	7.31%
2019	433	9	4	2	15	3.46%
2020	443	13	4	1	18	4.06%
2021YTD	443	8	0	2	10	2.26%
TOTAL		123	48	13	184	Average 3.31%

<sup>\*</sup> The specific employee numbers for these two years were not available. These are very close estimates.

The chart below focuses on the employees who have resigned, including turnover rate, and indicates if they left to work for another fire department and if they were leaving for the same position or a promotion. When looking at resignations only, the turnover rate is <2% for the time-period reported. There had been an upward trend in total turnover, 6.71% in 2017 and 7.31% in 2018, but since then, the rate appears to be returning to numbers that are more typical. In 2017, the rise can be partially explained by the fact that several individuals took advantage of the retirement incentive that was offered to offset the impact of Draper's withdrawal from the UFA or simply resigned to take promotions with Draper. There were no such special circumstances in 2018.

<sup>\*\* 2017</sup> was the year the Draper separation occurred. Retirees were offered an incentive (increased percentage cash-out for accrued sick leave balances) to offset the impact and six of the employees who resigned that year accepted promotions with Draper.



UFA Resignations - Sworn Firefighter Ranks 2009 to Present						
Year	Resignations	Turnover Rate (Resignations Only)	# Leaving for a Promotion with Another Fire Department	# Leaving for the Same Position with Another Fire Department	# Leaving for Non-Fire Department Employment	
2009	2	0.52%	0	1	1	
2010	1	0.26%	0	0	1	
2011	4	0.95%	0	1	3	
2012	0	0.00%	0	0	0	
2013	2	0.46%	0	0	2	
2014	4	0.89%	0	0	4	
2015	5	1.11%	0	1	4	
2016	6	1.32%	2	1	3	
2017	8	1.92%	6	0	2	
2018	8	1.89%	1	1	6	
2019	4	0.92%	1	1	2	
2020	4	0.90%	0	1	3	
2021YTD	0	0.00%	0	0	0	
TOTAL	45	Average 0.93%	10	7	31	

Of those who have resigned to take positions with other fire departments during the time period covered by the chart above:

- Eight to Draper
- Two to Salt Lake City
- One to Park City
- One to Riverdale
- One to Price City
- One to Brigham City
- One to American Fork
- One to an unknown Utah department
- One to a non-Utah department



#### RECRUITMENT HISTORY

Historically, UFA conducted testing processes every two or three years and established two-year hiring lists, one for Firefighter and one for Paramedic, which are the entry-level ranks. Those on the Paramedic list were eligible to receive credit for pay for time worked with another fire-based, first-responding agency.

Beginning in 2018, UFA moved to an every-year testing process for Firefighter. Paramedics are eligible to apply but compete through the same process. Paramedics hired in 2018, 2019 and 2020 were hired at the entry of the Paramedic pay range but with the process taking place in 2021 UFA implemented a Paramedic Lateral Process. Paramedics from pre-hospital or first-responding agencies, who pass the required assessment by the EMS Division, may be hired at a higher rate of pay (up through top step) depending on their years of service credit. In addition, they are eligible to receive preference points for the written examination and if currently employed as a career firefighter with a first-responder agency, they attend a four-week orientation rather than a full recruit camp.

The testing process begins with a third-party written Firefighter aptitude exam that measures concepts such as reading ability, mechanical ability, mathematical reasoning, problem solving, decision making, reasoning skills, teamwork, commitment and interpersonal skills. Individuals are ranked according to their written examination score plus any preference points. Preference points are awarded for part-time employment with UFA as a part-time EMT, part-time or Wildland Firefighter, for Paramedics who are eligible under the Paramedic Lateral Process, or for service in the U.S. Armed Forces. At least the top seventy scoring individuals, plus any individuals tied at the same score, will automatically move on to the oral board interview and physical performance exam. Those individuals whose final written score, with applicable preference points added, is above the established cut-off score will also be eligible to advance to the oral board interview and physical performance exam. Typically, 100-125 individuals advance to this next phase. In the oral board interview, individuals respond to scored questions intended to measure interpersonal skills, situational reasoning, oral comprehension, initiative, integrity, teamwork and the ability to learn new information.

Candidates are required to pass the physical performance exam to continue with the process. This exam is essentially an obstacle course where the individuals must perform (in full turn-out gear) such tasks as dragging a dummy, carrying hose up and down a stairwell, crawling through a maze wearing a blacked-out face-piece, connecting hose to a hydrant, raising a ladder and simulating a roof ventilation by hitting a railroad tie with multiple targets with a sledge hammer.

The Fire Chief invites, at a minimum, all individuals who served as evaluators, proctors, observers or administrators of the oral board interview and physical performance exam, and Local 1696 to discuss the candidates, in order to determine the banding of all candidates. Banding is based on the group's experiences with the candidates, including performance and behavior during the hiring process and any prior work history. The candidates are placed in bands for the purpose of prioritizing the background investigations and conditional offers of employment. The candidates with the strongest values and highest potential for success are placed in the higher bands with Band A being the highest band. Following the background investigations, contingent job offers are made. Those selected are then required to pass a medical examination, and drug test to complete the process. Typically 25-35 individuals are hired each year.



For each of the recent recruitment/testing processes, the chart below shows the number of applicants who applied during the entry-level recruitment process (Firefighter and Paramedic), the number of individuals who actually participated in the first-phase written hurdle test and the number of individuals hired. There was a definite decline in the number of applications received for the process in 2016 and 2018 but the numbers have increased with the implementation of the annual rotation schedule in 2018. The number of applicants in 2011 is more typical of the numbers from the 1990's where it was not atypical to have 1,000 applicants. The spike in 2011 could be partially explained by the fact that the process was conducted just as URS was implementing Tier 2 (July 1, 2011) and this was the last chance individuals had to be part of the Tier I system.

UFA Recruitment Information Entry-Level Firefighter and Paramedic Processes 2006 to Present							
Year Hiring List Was Established	# of Employees Hire from the List	Applications Received	# of Applicants Testing				
2006/2007*	71	578	545				
2009	32	733	625				
2011	23	988	890				
2014	40	689	614				
2016	15	354	342				
2018	27	463	318				
2019	33	654	423				
2020	36	641	397				

<sup>\*</sup> These are combined numbers from a 2006 Firefighter process (501 testing) and a separate 2007 Paramedic process (44 testing); the lists were combined for the purposes of hiring. The numbers from all other years reflect combined Paramedic and Firefighter processes.

DISCLAIMER - The information contained in this report has been related to the best of staff recollection in the few instances where the records were not clear or the data had not been tracked.

### UNIFIED FIRE AUTHORITY FIREFIGHTER PAY PLAN PROPOSED JULY 1, 2021 TO JUNE 30, 2022

Fig.   State												
F.F.AEMT		Rank	\$1	<b>S2</b>	\$3	<b>S4</b>	<b>S</b> 5	<b>S6</b>	<b>S7</b>	88	<b>S9</b>	S10
F.F.AEMT		FF	45,112	46,353	47,628	48,938	51,667	53,088	56,048	59,173	62,472	65,957
Taginger/Specialist												
Value   Capabin/Staff Capabin   Sanot   Sano	7											
Value   Capabin/Staff Capabin   Sanot   Sano	⋖											
Value   Capabin/Staff Capabin   Sanot   Sano			53,088	54,548	56,048	57,589	60,800	62,472	65,958	69,635	73,517	77,619
Value   Capabin/Staff Capabin   Sanota   Sanot	$\leq$	Paramedic I	52,393	53,834	55,314	56,835	60,004	61,654	65,094	68,723	72,555	76,603
Specialist III	Z	Paramedic II	55 186	56 703	58 263	59 865	63 202	64 940		72 387		
Copplain/Stoff Copplain	⋖											
B_C/Division Chief												
Frace												
FF		BC/Division Chief	76,077	78,169	80,319	82,528	87,128	89,524	94,520	99,789	105,353	111,231
FF												
FF		T										
Part			<b>S</b> 1	<b>S2</b>	<b>S3</b>	<b>S4</b>	<b>S</b> 5	<b>S6</b>	<b>S7</b>	88	<b>S9</b>	S10
Figuriner/Specialist   4,143.25   4,257.17   4,374.25   4,474.50   4,476.30   4,476.30   5,147.67   5,737.89   6,057.75		FF	3,759.33	3,862.75	3,969.00	4,078.17	4,305.58	4,424.00	4,670.67	4,931.08	5,206.00	5,496.42
Figuriner/Specialist   4,143.25   4,257.17   4,374.25   4,474.50   4,476.30   4,476.30   5,147.67   5,544.67   5,737.58   6,057.75	_	FF-AEMT	4 032 33	4 143 25	4 257 17	4 374 25	4 618 08	4 745 08	5 009 83	5 289 17	5 584 00	5 895 58
Part	7											
Part	I											
Part	5											
Part	~	Paramedic I	4,366.08		4,609.50		5,000.33	5,137.83	5,424.50	5,726.92	6,046.25	6,383.58
Paramedic     2,006,00   2,007,00   3,000,	9	Paramedic II	4,598.83	4,725.25	4,855.25	4,988.75	5,266.83	5,411.67	5,713.67	6,032.25	6,368.50	6,723.92
Captain/Stoff Captain	>											
Rank   S1   S2   S3   S4   S5   S6   S7   S8   S9   S10												
Rank												
FF		PC/DIVISION CRIET	6,339./5	6,514.08	6,693.25	6,8/7.33	7,260.67	7,460.33	7,876.67	8,315.75	8,/79.42	9,269.25
FF												
FF		Pank	<b>C1</b>	ço	C 2	<b>C</b> A	S.E	Ç1	57	0.0	02	\$10
Regineer/Specialist	>											
Regineer/Specialist	=											
Regineer/Specialist	亡			2,071.63					2,504.92		2,792.00	
Regineer/Specialist	Ż	Engineer/Specialist I	2,071.63	2,128.58	2,187.13	2,247.25	2,372.54	2,437.79	2,573.83	2,717.33	2,868.79	3,028.88
Regineer/Specialist	$\overline{C}$	Engineer/Specialist II	2.212.00	2,272,83	2.335.33	2.399.54	2.533.33	2,603,00	2.748.25	2,901,46	3.063.21	3.234.13
Regineer/Specialist	×											
Regineer/Specialist	~								-			
Regineer/Specialist	=											
Regineer/Specialist	2									-		
Regineer/Specialist	SE		2,733.17	2,808.29	2,885.54	2,964.88	3,130.17	3,216.25	3,395.75	3,585.04	3,784.92	3,996.13
FF		BC/Division Chief	3,169.88	3,257.04	3,346.63	3,438.67	3,630.33	3,730.17	3,938.33	4,157.88	4,389.71	4,634.63
FF												
FF												
Paramedic   17.93053   18.46804   19.8138   19.70876   20.80767   21.37988   22.57909   23.8128   25.15982   26.52366   26.015975   22.016830   22.27721   23.51916   24.83060   26.215975   24.016830   22.016830   22.26420   22.87645   24.15298   24.7330   24.7330   24.83060   26.215975   24.016830   22.26420   22.87645   24.15298   24.9732   26.92094   28.42300   26.01681   26.03593   26.748768   27.48768   28.24367   27.81793   30.63792   32.34771   34.15092   36.05510   38.06674   26.03593   26.748768   27.48768   28.24367   27.81793   30.63792   32.34771   34.15092   36.05510   38.06674   26.03593   26.94615   26.03693   26.94615   26.03693   26.9			I I									
Paramedic   17.93053   18.46804   19.8138   19.70876   20.80767   21.37988   22.57909   23.8128   25.15982   26.52366   26.015975   22.016830   22.27721   23.51916   24.83060   26.215975   24.016830   22.016830   22.26420   22.87645   24.15298   24.7330   24.7330   24.83060   26.215975   24.016830   22.26420   22.87645   24.15298   24.9732   26.92094   28.42300   26.01681   26.03593   26.748768   27.48768   28.24367   27.81793   30.63792   32.34771   34.15092   36.05510   38.06674   26.03593   26.748768   27.48768   28.24367   27.81793   30.63792   32.34771   34.15092   36.05510   38.06674   26.03593   26.94615   26.03693   26.94615   26.03693   26.9	SL)											
Paramedic   17.93053   18.46804   19.8138   19.70876   20.80767   21.37988   22.57909   23.8128   25.15982   26.52366   26.015975   22.016830   22.27721   23.51916   24.83060   26.215975   24.016830   22.016830   22.26420   22.87645   24.15298   24.7330   24.7330   24.83060   26.215975   24.016830   22.26420   22.87645   24.15298   24.9732   26.92094   28.42300   26.01681   26.03593   26.748768   27.48768   28.24367   27.81793   30.63792   32.34771   34.15092   36.05510   38.06674   26.03593   26.748768   27.48768   28.24367   27.81793   30.63792   32.34771   34.15092   36.05510   38.06674   26.03593   26.94615   26.03693   26.94615   26.03693   26.9	URL											
Paramedic   17.93053   18.46804   19.8138   19.70876   20.80767   21.37988   22.57909   23.8128   25.15982   26.52366   26.015975   22.016830   22.27721   23.51916   24.83060   26.215975   24.016830   22.016830   22.26420   22.87645   24.15298   24.7330   24.7330   24.83060   26.215975   24.016830   22.26420   22.87645   24.15298   24.9732   26.92094   28.42300   26.01681   26.03593   26.748768   27.48768   28.24367   27.81793   30.63792   32.34771   34.15092   36.05510   38.06674   26.03593   26.748768   27.48768   28.24367   27.81793   30.63792   32.34771   34.15092   36.05510   38.06674   26.03593   26.94615   26.03693   26.94615   26.03693   26.9	<b>JURL'</b>	FF	15.43874	15.86345	16.29979	16.74812	17.68207	18.16838	19.18138	20.25086	21.37988	22.57255
Paramedic I 17,93053 18,42368 18,93018 19,45072 20,53525 21,09993 22,27721 23,51916 24,83060 26,21595   Paramedic II 18,88638 19,40554 19,93944 20,48768 21,62971 22,22450 23,46475 24,77310 26,15400 27,61362   Specialist III 19,44011 19,97467 20,52396 21,08830 22,26420 22,87645 24,15298 25,49932 26,692094 28,64300   Captain/Staff Captain 22,44901 23,06405 23,70055 24,35216 25,70979 26,41684 27,89117 29,44593 31,08761 32,82238   BC/Division Chief 26,03593 26,75188 27,48768 28,24367 29,81793 30,63792 32,34771 34,15072 36,05510 38,06674    S1 S2 S3 S4 S5 S6 S7 S8 S9 S10   FF-AEMT 23,26346 23,90337 24,56058 25,3260 26,64279 27,37548 28,12837 29,9808 31,335385 33,10144 34,94856   Engineer/Specialist II 25,52308 26,22500 26,94615 27,68702 29,23077 30,03462 31,71058 33,47837 35,34471 37,31683   Paramedic I 25,18894 25,88173 26,59327 27,32452 28,84808 29,64135 31,29519 33,03990 34,88221 36,82837   Paramedic II 25,18894 25,88173 26,59327 27,32452 28,84808 29,64135 31,29519 33,03990 34,88221 36,82837   Paramedic II 26,18894 25,88173 32,59307 30,3858 31,22151 32,96346 34,80144 34,94856   Specialist III 27,30962 28,06058 28,83221 29,65500 31,27692 32,13702 33,9309 34,88221 36,82837   Paramedic II 25,18894 25,88173 32,94371 34,21010 36,11731 37,11058 39,18173 41,36587 39,72885   Specialist III 27,30962 28,06058 28,83221 29,65500 31,27692 32,13702 33,9309 35,82163 37,81875 39,72885   Specialist III 27,30962 28,06058 28,83221 29,65500 31,27692 32,13702 33,9309 35,82163 37,81875 39,72885   Specialist III 27,44,88 13,300,94 13,667,39   Specialist III 27,44,88 13,300,94 13,667,39   SEMI-MONTHLY 12,944,88 13,300,94 13,667,39   SEMI-M	HOURL	FF-AEMT	15.43874 16.55989	15.86345 17.01540	16.29979 17.48323	16.74812 17.96407	17.68207 18.96543	18.16838 19.48700	19.18138 20.57426	20.25086 21.72142	21.37988 22.93224	22.57255 24.21184
S1   S2   S3   S4   S5   S6   S7   S8   S9   S10		FF FF-AEMT Engineer/Specialist I	15.43874 16.55989 17.01540	15.86345 17.01540 17.48323	16.29979 17.48323 17.96407	16.74812 17.96407 18.45791	17.68207 18.96543 19.48700	18.16838 19.48700 20.02293	19.18138 20.57426 21.14031	20.25086 21.72142 22.31896	21.37988 22.93224 23.56297	22.57255 24.21184 24.87782
S1   S2   S3   S4   S5   S6   S7   S8   S9   S10		FF FF-AEMT Engineer/Specialist I Engineer/Specialist II	15.43874 16.55989 17.01540 18.16838	15.86345 17.01540 17.48323 18.66804	16.29979 17.48323 17.96407 19.18138	16.74812 17.96407 18.45791 19.70876	17.68207 18.96543 19.48700 20.80767	18.16838 19.48700 20.02293 21.37988	19.18138 20.57426 21.14031 22.57290	20.25086 21.72142 22.31896 23.83128	21.37988 22.93224 23.56297 25.15982	22.57255 24.21184 24.87782 26.56366
S1   S2   S3   S4   S5   S6   S7   S8   S9   S10		FF FF-AEMT Engineer/Specialist I Engineer/Specialist II Paramedic I	15.43874 16.55989 17.01540 18.16838 17.93053	15.86345 17.01540 17.48323 18.66804 18.42368	16.29979 17.48323 17.96407 19.18138 18.93018	16.74812 17.96407 18.45791 19.70876 19.45072	17.68207 18.96543 19.48700 20.80767 20.53525	18.16838 19.48700 20.02293 21.37988 21.09993	19.18138 20.57426 21.14031 22.57290 22.27721	20.25086 21.72142 22.31896 23.83128 23.51916	21.37988 22.93224 23.56297 25.15982 24.83060	22.57255 24.21184 24.87782 26.56366 26.21595
S1   S2   S3   S4   S5   S6   S7   S8   S9   S10		FF FF-AEMT Engineer/Specialist I Engineer/Specialist II Paramedic I Paramedic II	15.43874 16.55989 17.01540 18.16838 17.93053	15.86345 17.01540 17.48323 18.66804 18.42368	16.29979 17.48323 17.96407 19.18138 18.93018	16.74812 17.96407 18.45791 19.70876 19.45072	17.68207 18.96543 19.48700 20.80767 20.53525	18.16838 19.48700 20.02293 21.37988 21.09993	19.18138 20.57426 21.14031 22.57290 22.27721	20.25086 21.72142 22.31896 23.83128 23.51916	21.37988 22.93224 23.56297 25.15982 24.83060	22.57255 24.21184 24.87782 26.56366 26.21595
S1   S2   S3   S4   S5   S6   S7   S8   S9   S10		FF FF-AEMT Engineer/Specialist I Engineer/Specialist II Paramedic I Paramedic II	15.43874 16.55989 17.01540 18.16838 17.93053 18.88638	15.86345 17.01540 17.48323 18.66804 18.42368 19.40554	16.29979 17.48323 17.96407 19.18138 18.93018 19.93943	16.74812 17.96407 18.45791 19.70876 19.45072 20.48768	17.68207 18.96543 19.48700 20.80767 20.53525 21.62971	18.16838 19.48700 20.02293 21.37988 21.09993 22.22450	19.18138 20.57426 21.14031 22.57290 22.27721 23.46475	20.25086 21.72142 22.31896 23.83128 23.51916 24.77310	21.37988 22.93224 23.56297 25.15982 24.83060 26.15400	22.57255 24.21184 24.87782 26.56366 26.21595 27.61362
S1   S2   S3   S4   S5   S6   S7   S8   S9   S10		FF FF-AEMT Engineer/Specialist I Engineer/Specialist II Paramedic I Paramedic II Specialist III	15.43874 16.55989 17.01540 18.16838 17.93053 18.88638 19.44011	15.86345 17.01540 17.48323 18.66804 18.42368 19.40554 19.97467	16.29979 17.48323 17.96407 19.18138 18.93018 19.93943 20.52396	16.74812 17.96407 18.45791 19.70876 19.45072 20.48768 21.08830	17.68207 18.96543 19.48700 20.80767 20.53525 21.62971 22.26420	18.16838 19.48700 20.02293 21.37988 21.09993 22.22450 22.87645	19.18138 20.57426 21.14031 22.57290 22.27721 23.46475 24.15298	20.25086 21.72142 22.31896 23.83128 23.51916 24.77310 25.49932	21.37988 22.93224 23.56297 25.15982 24.83060 26.15400 26.92094	22.57255 24.21184 24.87782 26.56366 26.21595 27.61362 28.42300
FF		FF FF-AEMT Engineer/Specialist I Engineer/Specialist II Paramedic I Paramedic II Specialist III Captain/Staff Captain	15.43874 16.55989 17.01540 18.16838 17.93053 18.88638 19.44011 22.44901	15.86345 17.01540 17.48323 18.66804 18.42368 19.40554 19.97467 23.06605	16.29979 17.48323 17.96407 19.18138 18.93018 19.93943 20.52396 23.70055	16.74812 17.96407 18.45791 19.70876 19.45072 20.48768 21.08830 24.35216	17.68207 18.96543 19.48700 20.80767 20.53525 21.62971 22.26420 25.70979	18.16838 19.48700 20.02293 21.37988 21.09993 22.22450 22.87645 26.41684	19.18138 20.57426 21.14031 22.57290 22.27721 23.46475 24.15298 27.89117	20.25086 21.72142 22.31896 23.83128 23.51916 24.77310 25.49932 29.44593	21.37988 22.93224 23.56297 25.15982 24.83060 26.15400 26.92094 31.08761	22.57255 24.21184 24.87782 26.56366 26.21595 27.61362 28.42300 32.82238
FF		FF FF-AEMT Engineer/Specialist I Engineer/Specialist II Paramedic I Paramedic II Specialist III Captain/Staff Captain	15.43874 16.55989 17.01540 18.16838 17.93053 18.88638 19.44011 22.44901	15.86345 17.01540 17.48323 18.66804 18.42368 19.40554 19.97467 23.06605	16.29979 17.48323 17.96407 19.18138 18.93018 19.93943 20.52396 23.70055	16.74812 17.96407 18.45791 19.70876 19.45072 20.48768 21.08830 24.35216	17.68207 18.96543 19.48700 20.80767 20.53525 21.62971 22.26420 25.70979	18.16838 19.48700 20.02293 21.37988 21.09993 22.22450 22.87645 26.41684	19.18138 20.57426 21.14031 22.57290 22.27721 23.46475 24.15298 27.89117	20.25086 21.72142 22.31896 23.83128 23.51916 24.77310 25.49932 29.44593	21.37988 22.93224 23.56297 25.15982 24.83060 26.15400 26.92094 31.08761	22.57255 24.21184 24.87782 26.56366 26.21595 27.61362 28.42300 32.82238
Engineer/Specialist I 23,90337 24,56058 25,23606 25,92981 27,37548 28,12837 29,69808 31,35385 33,10144 34,94856   Engineer/Specialist II 25,5208 26,22500 26,94615 27,88702 29,23077 30,03462 31,71058 33,47837 35,34471 37,31883   Paramedic I 25,18894 25,88173 26,59327 27,32452 28,84808 29,64135 31,29519 33,03990 34,88221 36,82837   Paramedic II 26,33173 27,26106 28,01106 28,78125 30,38558 31,22115 32,96346 34,80144 36,74135 38,79183   Specialist III 27,30962 28,06058 28,83221 29,62500 31,27692 32,13702 33,93029 35,82163 37,81875 39,92885   Captain/Staff Captain 31,53654 32,40337 33,29471 34,21010 36,11731 37,11058 39,18173 41,36587 43,67212 46,10913   BC/Division Chief 31,5339 159,611 164,009   MONTHLY 12,944,88 13,300,94 13,667,39   SEMI-MONTHLY 12,944,88 13,300,94 13,667,39   SEMI-MONTHLY 6,472,44 6,650,47 6,833,69   Engineer/Specialist III 27,37548 28,12500 29,23007 30,03462 31,71058 33,171058 33,47837 35,34471 37,31883   SEMI-MONTHLY 6,472,44 6,650,47 6,833,69   Engineer/Specialist III 27,37548 28,12500 29,23007 30,03462 31,71058 31,71058 33,47837 36,82837   SEMI-MONTHLY 6,472,44 6,650,47 6,833,69   Engineer/Specialist III 27,37548 28,1250 29,23007 30,03462 31,71058 31,71058 33,47837 36,82837   SEMI-MONTHLY 6,472,44 6,650,47 6,833,69   Engineer/Specialist III 27,37548 28,1250 29,23007 30,03462 31,71058 31,71058 33,47837 36,82837   SEMI-MONTHLY 6,472,44 6,650,47 6,833,69   Engineer/Specialist III 27,37548 28,1250 29,23007 30,03462 31,71058 31,71		FF FF-AEMT Engineer/Specialist I Engineer/Specialist II Paramedic I Paramedic II Specialist III Captain/Staff Captain	15.43874 16.55989 17.01540 18.16838 17.93053 18.88638 19.44011 22.44901	15.86345 17.01540 17.48323 18.66804 18.42368 19.40554 19.97467 23.06605	16.29979 17.48323 17.96407 19.18138 18.93018 19.93943 20.52396 23.70055	16.74812 17.96407 18.45791 19.70876 19.45072 20.48768 21.08830 24.35216	17.68207 18.96543 19.48700 20.80767 20.53525 21.62971 22.26420 25.70979	18.16838 19.48700 20.02293 21.37988 21.09993 22.22450 22.87645 26.41684	19.18138 20.57426 21.14031 22.57290 22.27721 23.46475 24.15298 27.89117	20.25086 21.72142 22.31896 23.83128 23.51916 24.77310 25.49932 29.44593	21.37988 22.93224 23.56297 25.15982 24.83060 26.15400 26.92094 31.08761	22.57255 24.21184 24.87782 26.56366 26.21595 27.61362 28.42300 32.82238
Engineer/Specialist I 23,90337 24,56058 25,23606 25,92981 27,37548 28,12837 29,69808 31,35385 33,10144 34,94856   Engineer/Specialist II 25,5208 26,22500 26,94615 27,88702 29,23077 30,03462 31,71058 33,47837 35,34471 37,31883   Paramedic I 25,18894 25,88173 26,59327 27,32452 28,84808 29,64135 31,29519 33,03990 34,88221 36,82837   Paramedic II 26,33173 27,26106 28,01106 28,78125 30,38558 31,22115 32,96346 34,80144 36,74135 38,79183   Specialist III 27,30962 28,06058 28,83221 29,62500 31,27692 32,13702 33,93029 35,82163 37,81875 39,92885   Captain/Staff Captain 31,53654 32,40337 33,29471 34,21010 36,11731 37,11058 39,18173 41,36587 43,67212 46,10913   BC/Division Chief 31,5339 159,611 164,009   MONTHLY 12,944,88 13,300,94 13,667,39   SEMI-MONTHLY 12,944,88 13,300,94 13,667,39   SEMI-MONTHLY 6,472,44 6,650,47 6,833,69   Engineer/Specialist III 27,37548 28,12837 29,62500 31,27692 32,0337 30,33420 31,71058 39,18173 41,36587 43,67212 46,10913   SEMI-MONTHLY 12,944,88 13,300,94 13,667,39   SEMI-MONTHLY 6,472,44 6,650,47 6,833,69   Engineer/Specialist III 27,37548 28,12837 29,23007 30,03462 31,71058 31,71058 33,47837 35,84271 36,82837   SEMI-MONTHLY 6,472,44 6,650,47 6,833,69   Engineer/Specialist III 27,37548 28,12837 29,23007 30,03462 31,71058 31,29519 33,03990 34,88221 36,82837   SEMI-MONTHLY 6,472,44 6,650,47 6,833,69   Engineer/Specialist III 27,37548 28,12837 29,23007 30,03462 31,71058 31,29519 33,03990 34,88221 36,82837   SEMI-MONTHLY 6,472,44 6,650,47 6,833,69   Engineer/Specialist III 27,37548 28,12837 29,23007 30,03462 31,71058 31,29519 33,03990 34,88221 36,82837   SEMI-MONTHLY 6,472,44 6,650,47 6,833,69   Engineer/Specialist III 27,37548 28,12837 29,23007 30,03462 31,71058 31,29519 33,03990 34,88221 36,82837   SEMI-MONTHLY 6,472,44 6,650,47 6,833,69   Engineer/Specialist III 27,37548 28,1320 29,23007 30,03462 31,71058 31,2115 31,2115 32,9634   SEMI-MONTHLY 6,472,44 6,650,47 6,833,69   Engineer/Specialist III 27,30962 28,84808 29,44135 31,22115 29,62500 31,2215   SEMI-MONTHLY 6,472,44 6,650,47 6,833,69   Engi	PLATOON	FF FF-AEMT Engineer/Specialist I Engineer/Specialist II Paramedic I Paramedic II Specialist III Captain/Staff Captain BC/Division Chief	15.43874 16.55989 17.01540 18.16838 17.93053 18.88638 19.44011 22.44901 26.03593	15.86345 17.01540 17.48323 18.66804 18.42368 19.40554 19.97467 23.06605 26.75188	16.29979 17.48323 17.96407 19.18138 18.93018 19.93943 20.52396 23.70055 27.48768	16.74812 17.96407 18.45791 19.70876 19.45072 20.48768 21.08830 24.35216 28.24367	17.68207 18.96543 19.48700 20.80767 20.53525 21.62971 22.26420 25.70979 29.81793	18.16838 19.48700 20.02293 21.37988 21.09993 22.22450 22.87645 26.41684 30.63792	19.18138 20.57426 21.14031 22.57290 22.27721 23.46475 24.15298 27.89117 32.34771	20,25086 21,72142 22,31896 23,83128 23,51916 24,77310 25,49932 29,44593 34,15092	21.37988 22.93224 23.56297 25.15982 24.83060 26.15400 26.92094 31.08761 36.05510	22.57255 24.21184 24.87782 26.56366 26.21595 27.61362 28.42300 32.82238 38.06674
Engineer/Specialist I 23,90337 24,56058 25,23606 25,92981 27,37548 28,12837 29,69808 31,35385 33,10144 34,94856   Engineer/Specialist II 25,5208 26,22500 26,94615 27,88702 29,23077 30,03462 31,71058 33,47837 35,34471 37,31883   Paramedic I 25,18894 25,88173 26,59327 27,32452 28,84808 29,64135 31,29519 33,03990 34,88221 36,82837   Paramedic II 26,33173 27,26106 28,01106 28,78125 30,38558 31,22115 32,96346 34,80144 36,74135 38,79183   Specialist III 27,30962 28,06058 28,83221 29,62500 31,27692 32,13702 33,93029 35,82163 37,81875 39,92885   Captain/Staff Captain 31,53654 32,40337 33,29471 34,21010 36,11731 37,11058 39,18173 41,36587 43,67212 46,10913   BC/Division Chief 31,5339 159,611 164,009   MONTHLY 12,944,88 13,300,94 13,667,39   SEMI-MONTHLY 12,944,88 13,300,94 13,667,39   SEMI-MONTHLY 6,472,44 6,650,47 6,833,69   Engineer/Specialist III 27,37548 28,12837 29,62500 31,27692 32,0337 30,33420 31,71058 39,18173 41,36587 43,67212 46,10913   SEMI-MONTHLY 12,944,88 13,300,94 13,667,39   SEMI-MONTHLY 6,472,44 6,650,47 6,833,69   Engineer/Specialist III 27,37548 28,12837 29,23007 30,03462 31,71058 31,71058 33,47837 35,84271 36,82837   SEMI-MONTHLY 6,472,44 6,650,47 6,833,69   Engineer/Specialist III 27,37548 28,12837 29,23007 30,03462 31,71058 31,29519 33,03990 34,88221 36,82837   SEMI-MONTHLY 6,472,44 6,650,47 6,833,69   Engineer/Specialist III 27,37548 28,12837 29,23007 30,03462 31,71058 31,29519 33,03990 34,88221 36,82837   SEMI-MONTHLY 6,472,44 6,650,47 6,833,69   Engineer/Specialist III 27,37548 28,12837 29,23007 30,03462 31,71058 31,29519 33,03990 34,88221 36,82837   SEMI-MONTHLY 6,472,44 6,650,47 6,833,69   Engineer/Specialist III 27,37548 28,12837 29,23007 30,03462 31,71058 31,29519 33,03990 34,88221 36,82837   SEMI-MONTHLY 6,472,44 6,650,47 6,833,69   Engineer/Specialist III 27,37548 28,1320 29,23007 30,03462 31,71058 31,2115 31,2115 32,9634   SEMI-MONTHLY 6,472,44 6,650,47 6,833,69   Engineer/Specialist III 27,30962 28,84808 29,44135 31,22115 29,62500 31,2215   SEMI-MONTHLY 6,472,44 6,650,47 6,833,69   Engi	PLATOON	FF FF-AEMT Engineer/Specialist I Engineer/Specialist II Paramedic I Paramedic II Specialist III Captain/Staff Captain BC/Division Chief	15.43874 16.55989 17.01540 18.16838 17.93053 18.88638 19.44011 22.44901 26.03593	15.86345 17.01540 17.48323 18.66804 18.42368 19.40554 19.97467 23.06605 26.75188	16.29979 17.48323 17.96407 19.18138 18.93018 19.93943 20.52396 23.70055 27.48768	16.74812 17.96407 18.45791 19.70876 19.45072 20.48768 21.08830 24.35216 28.24367	17.68207 18.96543 19.48700 20.80767 20.53525 21.62971 22.26420 25.70979 29.81793	18.16838 19.48700 20.02293 21.37988 21.09993 22.22450 22.87645 26.41684 30.63792	19.18138 20.57426 21.14031 22.57290 22.27721 23.46475 24.15298 27.89117 32.34771	20.25086 21.72142 22.31896 23.83128 23.51916 24.77310 25.49932 29.44593 34.15092	21.37988 22.93224 23.56297 25.15982 24.83060 26.15400 26.92094 31.08761 36.05510	22.57255 24.21184 24.87782 26.56366 26.21595 27.61362 28.42300 32.82238 38.06674
Paramedic I	LY PLATOON	FF FF-AEMT Engineer/Specialist I Engineer/Specialist II Paramedic I Paramedic II Specialist III Captain/Staff Captain BC/Division Chief	15.43874 16.55989 17.01540 18.16838 17.93053 18.88638 19.44011 22.44901 26.03593 \$1 21.68846	15.86345 17.01540 17.48323 18.66804 18.42368 19.40554 19.97467 23.06605 26.75188	16.29979 17.48323 17.96407 19.18138 18.93018 19.93943 20.52396 23.70055 27.48768 \$3 22.89808	16.74812 17.96407 18.45791 19.70876 19.45072 20.48768 21.08830 24.35216 28.24367 \$4 23.52788	17.68207 18.96543 19.48700 20.80767 20.53525 21.62971 22.26420 25.70979 29.81793 \$5 24.83990	18.16838 19.48700 20.02293 21.37988 21.09993 22.22450 22.87645 26.41684 30.63792 \$6 25.52308	19.18138 20.57426 21.14031 22.57290 22.27721 23.46475 24.15298 27.89117 32.34771	20.25086 21.72142 22.31896 23.83128 23.51916 24.77310 25.49932 29.44593 34.15092 \$8 28.44856	21.37988 22.93224 23.56297 25.15982 24.83060 26.15400 26.92094 31.08761 36.05510	22.57255 24.21184 24.87782 26.56366 26.21595 27.61362 28.42300 32.82238 38.06674
Paramedic I	LY PLATOON	FF FF-AEMT Engineer/Specialist I Engineer/Specialist II Paramedic I Specialist III Captain/Staff Captain BC/Division Chief  FF FF-AEMT	15.43874 16.55989 17.01540 18.16838 17.93053 18.88638 19.44011 22.44901 26.03593 \$1 21.68846 23.26346	15.86345 17.01540 17.48323 18.66804 18.42368 19.40554 19.97467 23.06605 26.75188 \$2 22.28510 23.90337	16.29979 17.48323 17.96407 19.18138 18.93018 19.93943 20.52396 23.70055 27.48768 \$3 22.89808 24.56058	16.74812 17.96407 18.45791 19.70876 19.45072 20.48768 21.08830 24.35216 28.24367 \$4 23.52788 25.23606	17.68207 18.96543 19.48700 20.80767 20.53525 21.62971 22.26420 25.70979 29.81793 \$5 24.83990 26.64279	18.16838 19.48700 20.02293 21.37988 21.09993 22.22450 22.87645 26.41684 30.63792 \$6 25.52308 27.37548	19.18138 20.57426 21.14031 22.57290 22.27721 23.46475 24.15298 27.89117 32.34771 \$7 26.94615 28.90288	20.25086 21.72142 22.31896 23.83128 23.51916 24.77310 25.49932 29.44593 34.15092 \$8 28.44856 30.51442	21.37988 22.93224 23.56297 25.15982 24.83060 26.15400 26.92094 31.08761 36.05510 \$9 30.03462 32.21538	22.57255 24.21184 24.87782 26.56366 26.21595 27.61362 28.42300 32.82238 38.06674 \$10 31.71010 34.01298
Paramedic I	LY PLATOON	FF FF-AEMT Engineer/Specialist I Engineer/Specialist II Paramedic I Paramedic II Specialist III Captain/Staff Captain BC/Division Chief  FF FF-AEMT Engineer/Specialist I	15.43874 16.55989 17.01540 18.16838 17.93053 18.88638 19.44011 22.44901 26.03593 \$1 21.68846 23.26346 23.90337	15.86345 17.01540 17.48323 18.66804 18.42368 19.40554 19.97467 23.06605 26.75188 \$2 22.28510 23.90337 24.56058	16.29979 17.48323 17.96407 19.18138 18.93018 19.93943 20.52396 23.70055 27.48768 \$3 22.89808 24.56058 25.23606	16.74812 17.96407 18.45791 19.70876 19.45072 20.48768 21.08830 24.35216 28.24367 \$4 23.52768 25.23606 25.92981	17.68207 18.96543 19.48700 20.80767 20.53525 21.62971 22.26420 25.70979 29.81793 \$5 24.83990 26.64279 27.37548	18.16838 19.48700 20.02293 21.37988 21.09993 22.22450 22.87645 26.41684 30.63792 \$6 25.52308 27.37548 28.12837	19.18138 20.57426 21.14031 22.57290 22.27721 23.46475 24.15298 27.89117 32.34771 \$7 26.94615 28.90288 29.69808	20.25086 21.72142 22.31896 23.83128 23.51916 24.77310 25.49932 29.44593 34.15092 \$8 28.44856 30.51442 31.35385	21.37988 22.93224 23.56297 25.15982 24.83060 26.15400 26.92094 31.08761 36.05510 \$9 30.03462 32.21538 33.10144	22.57255 24.21184 24.87782 26.56366 26.21595 27.61362 28.42300 32.82238 38.06674 \$10 31.71010 34.01298 34.94856
Paramedic II   26.53173   27.26106   28.01106   28.78125   30.38558   31.22115   32.96346   34.80144   36.74135   38.79183	OURLY PLATOON	FF FF-AEMT Engineer/Specialist I Engineer/Specialist II Paramedic I Paramedic II Specialist III Captain/Staff Captain BC/Division Chief  FF FF-AEMT Engineer/Specialist I Engineer/Specialist II	15.43874 16.55989 17.01540 18.16838 17.93053 18.88638 19.44011 22.44901 26.03593 \$1 21.68846 23.26346 23.90337 25.52308	15.86345 17.01540 17.48323 18.66804 18.42368 19.40554 19.97467 23.06605 26.75188 \$2 22.28510 23.90337 24.56058	16.29979 17.48323 17.96407 19.18138 18.93018 19.93943 20.52396 23.70055 27.48768 \$3 22.89808 24.56058 25.23606 26.94615	16.74812 17.96407 18.45791 19.70876 19.45072 20.48768 21.08830 24.35216 28.24367 \$4 23.52768 25.23606 25.92981 27.68702	17.68207 18.96543 19.48700 20.80767 20.53525 21.62971 22.26420 25.70979 29.81793 \$5 24.83990 26.64279 27.37548	18.16838 19.48700 20.02293 21.37988 21.09993 22.22450 22.87645 26.41684 30.63792 \$6 25.52308 27.37548 28.12837	19.18138 20.57426 21.14031 22.57290 22.27721 23.46475 24.15298 27.89117 32.34771 \$7 26.94615 28.90288 29.69808	20.25086 21.72142 22.31896 23.83128 23.51916 24.77310 25.49932 29.44593 34.15092 \$8 28.44856 30.51442 31.35385 33.47837	21.37988 22.93224 23.56297 25.15982 24.83060 26.15400 26.92094 31.08761 36.05510 \$9 30.03462 32.21538 33.10144	22.57255 24.21184 24.87782 26.56366 26.21595 27.61362 28.42300 32.82238 38.06674 \$10 31.71010 34.01298 34.94856
Specialist III   27.30962   28.06058   28.83221   29.62500   31.27692   32.13702   33.93029   35.82163   37.81875   39.92885	OURLY PLATOON	FF FF-AEMT Engineer/Specialist I Engineer/Specialist II Paramedic I Paramedic II Specialist III Captain/Staff Captain BC/Division Chief  FF FF-AEMT Engineer/Specialist I Engineer/Specialist II	15.43874 16.55989 17.01540 18.16838 17.93053 18.88638 19.44011 22.44901 26.03593 \$1 21.68846 23.26346 23.90337 25.52308	15.86345 17.01540 17.48323 18.66804 18.42368 19.40554 19.97467 23.06605 26.75188 \$2 22.28510 23.90337 24.56058 26.22500	16.29979 17.48323 17.96407 19.18138 18.93018 19.93943 20.52396 23.70055 27.48768 \$3 22.89808 24.56058 25.23606 26.94615	16.74812 17.96407 18.45791 19.70876 19.45072 20.48768 21.08830 24.35216 28.24367 \$4 23.52768 25.23606 25.92981 27.68702	17.68207 18.96543 19.48700 20.80767 20.53525 21.62971 22.26420 25.70979 29.81793 \$5 24.83990 26.64279 27.37548 29.23077	18.16838 19.48700 20.02293 21.37988 21.09993 22.22450 22.87645 26.41684 30.63792 \$6 25.52308 27.37548 28.12837 30.03462	19.18138 20.57426 21.14031 22.57290 22.27721 23.46475 24.15298 27.89117 32.34771 \$7 26.94615 28.90288 29.69808 31.71058	20.25086 21.72142 22.31896 23.83128 23.51916 24.77310 25.49932 29.44593 34.15092 \$8 28.44856 30.51442 31.35385 33.47837	21.37988 22.93224 23.56297 25.15982 24.83060 26.15400 36.05510 \$9 30.03462 32.21538 33.10144 35.34471	22.57255 24.21184 24.87782 26.56366 26.21595 27.61362 28.42300 32.82238 38.06674 \$10 31.71010 34.01298 34.94856 37.31683
Captain/Staff Captain  31.53654  32.40337  33.29471  34.21010  36.11731  37.11058  39.18173  41.36587  43.67212  46.10913  BC/Division Chief  36.57548  37.58125  38.61490  39.67692  41.88846  43.04038  45.44231  47.97548  50.65048  53.47644   Cops Chief/Fire Marshal  ANNUAL  155,339  159,611  164,009  MONTHLY  12,944.88  13,300.94  13,667.39  SEMI-MONTHLY  6,472.44  6,650.47  6,833.69  Cops Chief/Fire Marshal  149,099  11,333  11,333  11,333  11,333  11,333  11,333	Y HOURLY PLATOON	FF FF-AEMT Engineer/Specialist I Engineer/Specialist II Paramedic I Paramedic II Specialist III Captain/Staff Captain BC/Division Chief  FF FF-AEMT Engineer/Specialist I Engineer/Specialist II Paramedic I	15.43874 16.55989 17.01540 18.16838 17.93053 18.88638 19.44011 22.44901 26.03593 \$1 21.68846 23.26346 23.90337 25.52308 25.18894	15.86345 17.01540 17.48323 18.66804 18.42368 19.40554 19.97467 23.06605 26.75188 \$2 22.28510 23.90337 24.56058 26.22500 25.88173	16.29979 17.48323 17.96407 19.18138 18.93018 19.93943 20.52396 23.70055 27.48768  \$3 22.89808 24.56058 25.23606 26.94615 26.59327	16.74812 17.96407 18.45791 19.70876 19.45072 20.48768 21.08830 24.35216 28.24367 <b>S4</b> 23.52788 25.23606 25.92981 27.68702 27.32452	17.68207 18.96543 19.48700 20.80767 20.53525 21.62971 22.26420 25.70979 29.81793 \$5 24.83990 26.64279 27.37548 29.23077 28.84808	18.16838 19.48700 20.02293 21.37988 21.09993 22.22450 22.87645 26.41684 30.63792 \$6 25.52308 27.37548 28.12837 30.03462 29.64135	19.18138 20.57426 21.14031 22.57290 22.27721 23.46475 24.15298 27.89117 32.34771 \$7 26.94615 28.90288 29.69808 31.71058 31.29519	20.25086 21.72142 22.31896 23.83128 23.51916 24.77310 25.49932 29.44593 34.15092 \$8 28.44856 30.51442 31.35385 33.47837 33.03990	21.37988 22.93224 23.56297 25.15982 24.83060 26.15400 26.92094 31.08761 36.05510 \$9 30.03462 32.21538 33.10144 35.34471 34.88221	22.57255 24.21184 24.87782 26.56366 26.21595 27.61362 28.42300 32.82238 38.06674 \$10 31.71010 34.01298 34.94856 37.31683 36.82837
State   Stat	Y HOURLY PLATOON	FF FF-AEMT Engineer/Specialist I Engineer/Specialist II Paramedic I Specialist III Captain/Staff Captain BC/Division Chief  FF FF-AEMT Engineer/Specialist I Engineer/Specialist II Paramedic I Paramedic II	15.43874 16.55989 17.01540 18.16838 17.93053 18.88638 19.44011 22.44901 22.63593 \$1 21.68846 23.26346 23.90337 25.52308 25.18894 26.53173	15.86345 17.01540 17.48323 18.66804 18.42368 19.40554 19.97467 23.06605 26.75188 \$2 22.28510 23.90337 24.56058 26.22500 25.88173 27.26106	16.29979 17.48323 17.96407 19.18138 18.93018 19.93943 20.52396 23.70055 27.48768  \$3 22.89808 24.56058 25.23606 26.94615 26.59327 28.01106	16.74812 17.96407 18.45791 19.70876 19.45072 20.48768 21.08830 24.35216 28.24367 <b>S4</b> 23.52788 25.23606 25.92981 27.68702 27.32452 28.78125	17.68207 18.96543 19.48700 20.80767 20.53525 21.62971 22.26420 25.70979 29.81793 \$5 24.83990 26.64279 27.37548 29.23077 28.84808 30.38558	18.16838 19.48700 20.02293 21.37988 21.09993 22.22450 22.87645 26.41684 30.63792 \$6 25.52308 27.37548 28.12837 30.03462 29.64135 31.22115	19.18138 20.57426 21.14031 22.57290 22.27721 23.46475 24.15298 27.89117 32.34771 \$7 26.94615 28.90288 29.69808 31.71058 31.29519 32.96346	20.25086 21.72142 22.31896 23.83128 23.51916 24.77310 25.49932 29.44593 34.15092 \$8 28.44856 30.51442 31.35385 33.47837 33.03990 34.80144	21.37988 22.93224 23.56297 25.15982 24.83060 26.15400 26.92094 31.08761 36.05510 \$\$9\$ 30.03462 32.21538 33.10144 35.34471 34.88221 36.74135	22.57255 24.21184 24.87782 26.56366 26.21595 27.61362 28.42300 32.82238 38.06674 \$10 31.71010 34.01298 34.94856 37.31683 36.82837 38.79183
Assistant Chief S1 S2 S3 Marshal Manager  ANNUAL 155,339 159,611 164,009 149,099 136,000  MONTHLY 12,944.88 13,300.94 13,667.39 12,424.92 11,333  SEMI-MONTHLY 6,472.44 6,650.47 6,833.69 6,212.46 5,667	AY HOURLY PLATOON	FF FF-AEMT Engineer/Specialist I Engineer/Specialist II Paramedic I Paramedic II Specialist III Captain/Staff Captain BC/Division Chief  FF FF-AEMT Engineer/Specialist I Engineer/Specialist II Paramedic I Paramedic II Specialist III	15.43874 16.55989 17.01540 18.16838 17.93053 18.88638 19.44011 22.44901 26.03593 \$1 21.68846 23.26346 23.26346 23.90337 25.52308 25.18894 26.53173 27.30962	15.86345 17.01540 17.48323 18.66804 18.42368 19.40554 19.97467 23.06605 26.75188 22.28510 23.90337 24.56058 26.22500 25.88173 27.26106 28.06058	16.29979 17.48323 17.96407 19.18138 18.93018 19.93943 20.52396 23.70055 27.48768  \$3 22.89808 24.56058 25.23606 26.94615 26.59327 28.01106 28.83221	16.74812 17.96407 18.45791 19.70876 19.45072 20.48768 21.08830 24.35216 28.24367 <b>S4</b> 23.52788 25.23606 25.92981 27.68702 27.32452 28.78125 29.62500	17.68207 18.96543 19.48700 20.80767 20.53525 21.62971 22.26420 25.70979 29.81793 \$5 24.83990 26.64279 27.37548 29.23077 28.84808 30.38558 31.27692	18.16838 19.48700 20.02293 21.37988 21.09993 22.22450 22.87645 26.41684 30.63792 \$6 25.52308 27.37548 28.12837 30.03462 29.64135 31.22115 32.13702	19.18138 20.57426 21.14031 22.57290 22.27721 23.46475 24.15298 27.89117 32.34771 \$7 26.94615 28.90288 29.69808 31.71058 31.29519 32.96346 33.93029	20.25086 21.72142 22.31896 23.83128 23.51916 24.77310 25.49932 29.44593 34.15092 \$8 28.44856 30.51442 31.35385 33.47837 33.03990 34.80144 35.82163	21.37988 22.93224 23.56297 25.15982 24.83060 26.15400 26.92094 31.08761 36.05510 \$9 30.03462 32.21538 33.10144 35.34471 34.88221 36.74135 37.81875	22.57255 24.21184 24.87782 26.56366 26.21595 27.61362 28.42300 32.82238 38.06674 \$10 31.71010 34.01298 34.94856 37.31683 36.82837 38.79183 39.92885
Assistant Chief         \$1         \$2         \$3         Marshal         Manager           ANNUAL         155,339         159,611         164,009         149,099         136,000           MONTHLY         12,944.88         13,300.94         13,667.39         12,424.92         11,333           SEMI-MONTHLY         6,472.44         6,650.47         6,833.69         6,212.46         5,667	AY HOURLY PLATOON	FF FF-AEMT Engineer/Specialist I Engineer/Specialist II Paramedic I Paramedic II Specialist III Captain/Staff Captain BC/Division Chief  FF FF-AEMT Engineer/Specialist I Engineer/Specialist II Paramedic I Paramedic II Specialist III Captain/Staff Captain	15.43874 16.55989 17.01540 18.16838 17.93053 18.88638 19.44011 22.44901 26.03593 \$1 21.68846 23.26346 23.90337 25.52308 25.18894 26.53173 27.30962 31.53654	15.86345 17.01540 17.48323 18.66804 18.42368 19.40554 19.97467 23.06605 26.75188 \$2 22.28510 23.90337 24.56058 26.22500 25.88173 27.26106 28.06058 32.40337	16.29979 17.48323 17.96407 19.18138 18.93018 19.93943 20.52396 23.70055 27.48768  \$3 22.89808 24.56058 25.23606 26.94615 26.59327 28.01106 28.83221 33.29471	16.74812 17.96407 18.45791 19.70876 19.45072 20.48768 21.08830 24.35216 28.24367 \$4 23.52788 25.23606 25.92981 27.32452 28.78125 29.62500 34.21010	17.68207 18.96543 19.48700 20.80767 20.53525 21.62971 22.26420 25.70979 29.81793 \$\$5\$ 24.83990 26.64279 27.37548 29.23077 28.84808 30.38558 31.27692 36.11731	18.16838 19.48700 20.02293 21.37988 21.09993 22.22450 22.87645 26.41684 30.63792 \$6 25.52308 27.37548 28.12837 30.03462 29.64135 31.22115 32.13702 37.11058	19.18138 20.57426 21.14031 22.57290 22.27721 23.46475 24.15298 27.89117 32.34771 \$7 26.94615 28.90288 29.69808 31.71058 31.29519 32.96346 33.93029 39.18173	20.25086 21.72142 22.31896 23.83128 23.51916 24.77310 25.49932 29.44593 34.15092 \$8 28.44856 30.51442 31.35385 33.47837 33.03990 34.80144 35.82163 41.36587	21,37988 22,93224 23,56297 25,15982 24,83060 26,15400 26,92094 31,08761 36,05510 \$9 30,03462 32,21538 33,10144 35,34471 34,88221 36,74135 37,81875 43,67212	22.57255 24.21184 24.87782 26.56366 26.21595 27.61362 28.42300 32.82238 38.06674 \$10 31.71010 34.01298 34.94856 37.31683 36.82837 38.79183 39.92885 46.10913
Assistant Chief         \$1         \$2         \$3         Marshal         Manager           ANNUAL         155,339         159,611         164,009         149,099         136,000           MONTHLY         12,944.88         13,300.94         13,667.39         12,424.92         11,333           SEMI-MONTHLY         6,472.44         6,650.47         6,833.69         6,212.46         5,667	AY HOURLY PLATOON	FF FF-AEMT Engineer/Specialist I Engineer/Specialist II Paramedic I Paramedic II Specialist III Captain/Staff Captain BC/Division Chief  FF FF-AEMT Engineer/Specialist I Engineer/Specialist II Paramedic I Paramedic II Specialist III Captain/Staff Captain	15.43874 16.55989 17.01540 18.16838 17.93053 18.88638 19.44011 22.44901 26.03593 \$1 21.68846 23.26346 23.90337 25.52308 25.18894 26.53173 27.30962 31.53654	15.86345 17.01540 17.48323 18.66804 18.42368 19.40554 19.97467 23.06605 26.75188 \$2 22.28510 23.90337 24.56058 26.22500 25.88173 27.26106 28.06058 32.40337	16.29979 17.48323 17.96407 19.18138 18.93018 19.93943 20.52396 23.70055 27.48768  \$3 22.89808 24.56058 25.23606 26.94615 26.59327 28.01106 28.83221 33.29471	16.74812 17.96407 18.45791 19.70876 19.45072 20.48768 21.08830 24.35216 28.24367 \$4 23.52788 25.23606 25.92981 27.32452 28.78125 29.62500 34.21010	17.68207 18.96543 19.48700 20.80767 20.53525 21.62971 22.26420 25.70979 29.81793 \$\$5\$ 24.83990 26.64279 27.37548 29.23077 28.84808 30.38558 31.27692 36.11731	18.16838 19.48700 20.02293 21.37988 21.09993 22.22450 22.87645 26.41684 30.63792 \$6 25.52308 27.37548 28.12837 30.03462 29.64135 31.22115 32.13702 37.11058	19.18138 20.57426 21.14031 22.57290 22.27721 23.46475 24.15298 27.89117 32.34771 \$7 26.94615 28.90288 29.69808 31.71058 31.29519 32.96346 33.93029 39.18173	20.25086 21.72142 22.31896 23.83128 23.51916 24.77310 25.49932 29.44593 34.15092 \$8 28.44856 30.51442 31.35385 33.47837 33.03990 34.80144 35.82163 41.36587	21,37988 22,93224 23,56297 25,15982 24,83060 26,15400 26,92094 31,08761 36,05510 \$9 30,03462 32,21538 33,10144 35,34471 34,88221 36,74135 37,81875 43,67212	22.57255 24.21184 24.87782 26.56366 26.21595 27.61362 28.42300 32.82238 38.06674 \$10 31.71010 34.01298 34.94856 37.31683 36.82837 38.79183 39.92885 46.10913
Assistant Chief         \$1         \$2         \$3         Marshal         Manager           ANNUAL         155,339         159,611         164,009         149,099         136,000           MONTHLY         12,944.88         13,300.94         13,667.39         12,424.92         11,333           SEMI-MONTHLY         6,472.44         6,650.47         6,833.69         6,212.46         5,667	AY HOURLY PLATOON	FF FF-AEMT Engineer/Specialist I Engineer/Specialist II Paramedic I Paramedic II Specialist III Captain/Staff Captain BC/Division Chief  FF FF-AEMT Engineer/Specialist I Engineer/Specialist II Paramedic I Paramedic II Specialist III Captain/Staff Captain	15.43874 16.55989 17.01540 18.16838 17.93053 18.88638 19.44011 22.44901 26.03593 \$1 21.68846 23.26346 23.90337 25.52308 25.18894 26.53173 27.30962 31.53654	15.86345 17.01540 17.48323 18.66804 18.42368 19.40554 19.97467 23.06605 26.75188 \$2 22.28510 23.90337 24.56058 26.22500 25.88173 27.26106 28.06058 32.40337	16.29979 17.48323 17.96407 19.18138 18.93018 19.93943 20.52396 23.70055 27.48768  \$3 22.89808 24.56058 25.23606 26.94615 26.59327 28.01106 28.83221 33.29471	16.74812 17.96407 18.45791 19.70876 19.45072 20.48768 21.08830 24.35216 28.24367 \$4 23.52788 25.23606 25.92981 27.32452 28.78125 29.62500 34.21010	17.68207 18.96543 19.48700 20.80767 20.53525 21.62971 22.26420 25.70979 29.81793 \$\$5\$ 24.83990 26.64279 27.37548 29.23077 28.84808 30.38558 31.27692 36.11731	18.16838 19.48700 20.02293 21.37988 21.09993 22.22450 22.87645 26.41684 30.63792 \$6 25.52308 27.37548 28.12837 30.03462 29.64135 31.22115 32.13702 37.11058	19.18138 20.57426 21.14031 22.57290 22.27721 23.46475 24.15298 27.89117 32.34771 \$7 26.94615 28.90288 29.69808 31.71058 31.29519 32.96346 33.93029 39.18173	20.25086 21.72142 22.31896 23.83128 23.51916 24.77310 25.49932 29.44593 34.15092 \$8 28.44856 30.51442 31.35385 33.47837 33.03990 34.80144 35.82163 41.36587	21,37988 22,93224 23,56297 25,15982 24,83060 26,15400 26,92094 31,08761 36,05510 \$9 30,03462 32,21538 33,10144 35,34471 34,88221 36,74135 37,81875 43,67212	22.57255 24.21184 24.87782 26.56366 26.21595 27.61362 28.42300 32.82238 38.06674  \$10 31.71010 34.01298 34.94856 37.31683 36.82837 38.79183 39.92885 46.10913
ANNUAL     155,339     159,611     164,009     149,099     136,000       MONTHLY     12,944.88     13,300.94     13,667.39     12,424.92     11,333       SEMI-MONTHLY     6,472.44     6,650.47     6,833.69     6,212.46     5,667	AY HOURLY PLATOON	FF FF-AEMT Engineer/Specialist I Engineer/Specialist II Paramedic I Paramedic II Specialist III Captain/Staff Captain BC/Division Chief  FF FF-AEMT Engineer/Specialist I Engineer/Specialist II Paramedic I Paramedic II Specialist III Captain/Staff Captain	15.43874 16.55989 17.01540 18.16838 17.93053 18.88638 19.44011 22.44901 26.03593 \$1 21.68846 23.26346 23.90337 25.52308 25.18894 26.53173 27.30962 31.53654	15.86345 17.01540 17.48323 18.66804 18.42368 19.40554 19.97467 23.06605 26.75188 \$2 22.28510 23.90337 24.56058 26.22500 25.88173 27.26106 28.06058 32.40337	16.29979 17.48323 17.96407 19.18138 18.93018 19.93943 20.52396 23.70055 27.48768  \$3 22.89808 24.56058 25.23606 26.94615 26.59327 28.01106 28.83221 33.29471	16.74812 17.96407 18.45791 19.70876 19.45072 20.48768 21.08830 24.35216 28.24367 \$4 23.52788 25.23606 25.92981 27.32452 28.78125 29.62500 34.21010	17.68207 18.96543 19.48700 20.80767 20.53525 21.62971 22.26420 25.70979 29.81793 \$5 24.83990 26.64279 27.37548 29.23077 28.84808 30.38558 31.27692 36.11731 41.88846	18.16838 19.48700 20.02293 21.37988 21.09993 22.22450 22.87645 26.41684 30.63792 \$6 25.52308 27.37548 28.12837 30.03462 29.64135 31.22115 32.13702 37.11058 43.04038	19.18138 20.57426 21.14031 22.57290 22.27721 23.46475 24.15298 27.89117 32.34771 \$7 26.94615 28.90288 29.69808 31.71058 31.29519 32.96346 33.93029 39.18173	20.25086 21.72142 22.31896 23.83128 23.51916 24.77310 25.49932 29.44593 34.15092 \$8 28.44856 30.51442 31.35385 33.47837 33.03990 34.80144 35.82163 41.36587 47.97548	21.37988 22.93224 23.56297 25.15982 24.83060 26.15400 26.92094 31.08761 36.05510  \$9 30.03462 32.21538 33.10144 35.34471 34.88221 36.74135 37.81875 43.67212 50.65048	22.57255 24.21184 24.87782 26.56366 26.21595 27.61362 28.42300 32.82238 38.06674  \$10 31.71010 34.01298 34.94856 37.31683 36.82837 38.79183 39.92885 46.10913
MONTHLY       12,944.88       13,300.94       13,667.39       12,424.92       11,333         SEMI-MONTHLY       6,472.44       6,650.47       6,833.69       6,212.46       5,667	AY HOURLY PLATOON	FF FF-AEMT Engineer/Specialist I Engineer/Specialist II Paramedic I Paramedic II Specialist III Captain/Staff Captain BC/Division Chief  FF FF-AEMT Engineer/Specialist I Engineer/Specialist II Paramedic I Paramedic II Specialist IIII Captain/Staff Captain BC/Division Chief	15.43874 16.55989 17.01540 18.16838 17.93053 18.88638 19.44011 22.44901 26.03593 \$1 21.68846 23.26346 23.90337 25.52308 25.18894 26.53173 27.30962 31.53654 36.57548	15.86345 17.01540 17.48323 18.66804 18.42368 19.40554 19.97467 23.06605 26.75188 \$2 22.28510 23.90337 24.56058 26.22500 25.88173 27.26106 28.06058 32.40337 37.58125	16.29979 17.48323 17.96407 19.18138 18.93018 19.93943 20.52396 23.70055 27.48768  \$3 22.89808 24.56058 25.23606 26.94615 26.59327 28.01106 28.83221 33.29471 38.61490	16.74812 17.96407 18.45791 19.70876 19.45072 20.48768 21.08830 24.35216 28.24367 \$4 23.52788 25.23606 25.92981 27.32452 28.78125 29.62500 34.21010	17.68207 18.96543 19.48700 20.80767 20.53525 21.62971 22.26420 25.70979 29.81793  \$5 24.83990 26.64279 27.37548 29.23077 28.84808 30.38558 31.27692 36.11731 41.88846	18.16838 19.48700 20.02293 21.37988 21.09993 22.22450 22.87645 26.41684 30.63792  \$6 25.52308 27.37548 28.12837 30.03462 29.64135 31.22115 32.13702 37.11058 43.04038	19.18138 20.57426 21.14031 22.57290 22.27721 23.46475 24.15298 27.89117 32.34771 \$7 26.94615 28.90288 29.69808 31.71058 31.29519 32.96346 33.93029 39.18173	20.25086 21.72142 22.31896 23.83128 23.51916 24.77310 25.49932 29.44593 34.15092 \$8 28.44856 30.51442 31.35385 33.47837 33.03990 34.80144 35.82163 41.36587 47.97548	21.37988 22.93224 23.56297 25.15982 24.83060 26.15400 26.92094 31.08761 36.05510  \$9 30.03462 32.21538 33.10144 35.34471 34.88221 36.74135 37.81875 43.67212 50.65048	22.57255 24.21184 24.87782 26.56366 26.21595 27.61362 28.42300 32.82238 38.06674  \$10 31.71010 34.01298 34.94856 37.31683 36.82837 38.79183 39.92885 46.10913
SEMI-MONTHLY 6,472.44 6,650.47 6,833.69 6,212.46 5,667	AY HOURLY PLATOON	FF FF-AEMT Engineer/Specialist I Engineer/Specialist II Paramedic I Paramedic II Specialist III Captain/Staff Captain BC/Division Chief  FF FF-AEMT Engineer/Specialist I Engineer/Specialist II Paramedic I Paramedic II Specialist III Captain/Staff Captain BC/Division Chief	15.43874 16.55989 17.01540 18.16838 17.93053 18.88638 19.44011 22.44901 26.03593 S1 21.68846 23.26346 24.390337 25.52308 25.18894 26.53173 27.30962 31.53654 36.57548	15.86345 17.01540 17.48323 18.66804 18.42368 19.40554 19.97467 23.06605 26.75188 \$2 22.28510 23.90337 24.56058 26.22500 25.88173 27.26106 28.06058 32.40337 37.58125	16.29979 17.48323 17.96407 19.18138 18.93018 19.93943 20.52396 23.70055 27.48768  \$3 22.89808 24.56058 25.23606 26.94615 26.59327 28.01106 28.83221 33.29471 38.61490	16.74812 17.96407 18.45791 19.70876 19.45072 20.48768 21.08830 24.35216 28.24367 \$4 23.52788 25.23606 25.92981 27.32452 28.78125 29.62500 34.21010	17.68207 18.96543 19.48700 20.80767 20.53525 21.62971 22.26420 25.70979 29.81793  \$5 24.83990 26.64279 27.37548 29.23077 28.84808 30.38558 31.27692 36.11731 41.88846	18.16838 19.48700 20.02293 21.37988 21.09993 22.22450 22.87645 30.63792  \$6 25.52308 27.37548 28.12837 30.03462 29.64135 31.22115 32.13702 37.11058 43.04038	19.18138 20.57426 21.14031 22.57290 22.27721 23.46475 24.15298 27.89117 32.34771 \$7 26.94615 28.90288 29.69808 31.71058 31.29519 32.96346 33.93029 39.18173	20.25086 21.72142 22.31896 23.83128 23.51916 24.77310 25.49932 29.44593 34.15092 \$8 28.44856 30.51442 31.35385 33.47837 33.03990 34.80144 35.82163 41.36587 47.97548	21.37988 22.93224 23.56297 25.15982 24.83060 26.15400 26.92094 31.08761 36.05510  S9 30.03462 32.21538 33.10144 35.34471 34.88221 36.74135 37.81875 43.67212 50.65048  ergency	22.57255 24.21184 24.87782 26.56366 26.21595 27.61362 28.42300 32.82238 38.06674  \$10 31.71010 34.01298 34.94856 37.31683 36.82837 38.79183 39.92885 46.10913
SEMI-MONTHLY         6,472.44         6,650.47         6,833.69         6,212.46	AY HOURLY PLATOON	FF FF-AEMT Engineer/Specialist I Engineer/Specialist II Paramedic I Specialist III Captain/Staff Captain BC/Division Chief  FF FF-AEMT Engineer/Specialist II Engineer/Specialist II Paramedic I Paramedic II Specialist III Captain/Staff Captain BC/Division Chief	15.43874 16.55989 17.01540 18.16838 17.93053 18.88638 19.44011 22.44901 26.03593 S1 21.68846 23.26346 24.390337 25.52308 25.18894 26.53173 27.30962 31.53654 36.57548	15.86345 17.01540 17.48323 18.66804 18.42368 19.40554 19.97467 23.06605 26.75188 \$2 22.28510 23.90337 24.56058 26.22500 25.88173 27.26106 28.06058 32.40337 37.58125	16.29979 17.48323 17.96407 19.18138 18.93018 19.93943 20.52396 23.70055 27.48768  \$3 22.89808 24.56058 25.23606 26.94615 26.59327 28.01106 28.83221 33.29471 38.61490	16.74812 17.96407 18.45791 19.70876 19.45072 20.48768 21.08830 24.35216 28.24367 \$4 23.52788 25.23606 25.92981 27.32452 28.78125 29.62500 34.21010	17.68207 18.96543 19.48700 20.80767 20.53525 21.62971 22.26420 25.70979 29.81793  \$5 24.83990 26.64279 27.37548 29.23077 28.84808 30.38558 31.27692 36.11731 41.88846	18.16838 19.48700 20.02293 21.37988 21.09993 22.22450 22.87645 30.63792  \$6 25.52308 27.37548 28.12837 30.03462 29.64135 31.22115 32.13702 37.11058 43.04038	19.18138 20.57426 21.14031 22.57290 22.27721 23.46475 24.15298 27.89117 32.34771 \$7 26.94615 28.90288 29.69808 31.71058 31.29519 32.96346 33.93029 39.18173	20.25086 21.72142 22.31896 23.83128 23.51916 24.77310 25.49932 29.44593 34.15092 \$8 28.44856 30.51442 31.35385 33.47837 33.03990 34.80144 35.82163 41.36587 47.97548	21.37988 22.93224 23.56297 25.15982 24.83060 26.15400 26.92094 31.08761 36.05510  S9 30.03462 32.21538 33.10144 35.34471 34.88221 36.74135 37.81875 43.67212 50.65048  ergency	22.57255 24.21184 24.87782 26.56366 26.21595 27.61362 28.42300 32.82238 38.06674  \$10 31.71010 34.01298 34.94856 37.31683 36.82837 38.79183 39.92885 46.10913
6/1/2/11 6/66617 6/66617 6/66617	AY HOURLY PLATOON	FF FF-AEMT Engineer/Specialist I Engineer/Specialist II Paramedic I Specialist III Captain/Staff Captain BC/Division Chief  FF FF-AEMT Engineer/Specialist II Engineer/Specialist II Paramedic I Paramedic II Specialist III Captain/Staff Captain BC/Division Chief	15.43874 16.55989 17.01540 18.16838 17.93053 18.88638 19.44011 22.44901 26.03593 \$1 21.68846 23.26346 24.30937 25.52308 25.18894 26.53173 27.30962 31.53654 36.57548	15.86345 17.01540 17.48323 18.66804 18.42368 19.40554 19.97467 23.06605 26.75188 \$2 22.28510 23.90337 24.56058 26.22500 25.88173 27.26106 28.06058 32.40337 37.58125	16.29979 17.48323 17.96407 19.18138 18.93018 19.93943 20.52396 23.70055 27.48768  \$3 22.89808 24.56058 25.23606 26.94615 26.59327 28.01106 28.83221 33.29471 38.61490	16.74812 17.96407 18.45791 19.70876 19.45072 20.48768 21.08830 24.35216 28.24367 \$4 23.52788 25.23606 25.92981 27.32452 28.78125 29.62500 34.21010	17.68207 18.96543 19.48700 20.80767 20.53525 21.62971 22.26420 25.70979 29.81793  \$5 24.83990 26.64279 27.37548 29.23077 28.84808 30.38558 31.27692 36.11731 41.88846	18.16838 19.48700 20.02293 21.37988 21.09993 22.22450 22.87645 26.41684 30.63792  \$6 25.52308 27.37548 28.12837 30.03462 29.64135 31.22115 32.13702 37.11058 43.04038	19.18138 20.57426 21.14031 22.57290 22.27721 23.46475 24.15298 27.89117 32.34771 \$7 26.94615 28.90288 29.69808 31.71058 31.29519 32.96346 33.93029 39.18173	20.25086 21.72142 22.31896 23.83128 23.51916 24.77310 25.49932 29.44593 34.15092 \$8 28.44856 30.51442 31.35385 33.47837 33.03990 34.80144 35.82163 41.36587 47.97548	21.37988 22.93224 23.56297 25.15982 24.83060 26.15400 26.92094 31.08761 36.05510  \$9 30.03462 32.21538 33.10144 35.34471 34.88221 36.74135 37.81875 43.67212 50.65048  ergency ager 136,000	22.57255 24.21184 24.87782 26.56366 26.21595 27.61362 28.42300 32.82238 38.06674  \$10 31.71010 34.01298 34.94856 37.31683 36.82837 38.79183 39.92885 46.10913
71.00	AY HOURLY PLATOON	FF FF-AEMT Engineer/Specialist I Engineer/Specialist II Paramedic I Specialist III Captain/Staff Captain BC/Division Chief  FF FF-AEMT Engineer/Specialist I Engineer/Specialist II Paramedic I Paramedic I Specialist III Captain/Staff Captain BC/Division Chief	15.43874 16.55989 17.01540 18.16838 17.93053 18.88631 18.884011 22.44901 26.03593 \$1 21.68846 23.26346 23.26346 23.90337 25.52308 25.18894 26.53173 27.30962 31.53654 36.57548	15.86345 17.01540 17.48323 18.66804 18.42368 19.40554 19.97467 23.06605 26.75188 \$2 22.28510 23.90337 24.56058 26.22500 25.88173 27.26106 28.06058 32.40337 37.58125	16.29979 17.48323 17.96407 19.18138 18.93018 19.93943 20.52396 23.70055 27.48768  \$3 22.89808 24.56058 25.23606 26.94615 26.59327 28.01106 28.83221 33.29471 38.61490  \$3 164,009 13,667,39	16.74812 17.96407 18.45791 19.70876 19.45072 20.48768 21.08830 24.35216 28.24367 \$4 23.52788 25.23606 25.92981 27.32452 28.78125 29.62500 34.21010	17.68207 18.96543 19.48700 20.80767 20.53525 21.62971 22.26420 25.70979 29.81793  \$5 24.83990 26.64279 27.37548 29.23077 28.84808 30.38558 31.27692 36.11731 41.88846	18.16838 19.48700 20.02293 21.37988 21.09993 22.22450 22.87645 26.41684 30.63792  \$6 25.52308 27.37548 28.12837 30.03462 29.64135 31.22115 32.13702 37.11058 43.04038  sief/Fire shal 149.099 12,424,92	19.18138 20.57426 21.14031 22.57290 22.27721 23.46475 24.15298 27.89117 32.34771 \$7 26.94615 28.90288 29.69808 31.71058 31.29519 32.96346 33.93029 39.18173	20.25086 21.72142 22.31896 23.83128 23.51916 24.77310 25.49932 29.44593 34.15092 \$8 28.44856 30.51442 31.35385 33.47837 33.03990 34.80144 35.82163 41.36587 47.97548	21.37988 22.93224 23.56297 25.15982 24.83060 26.15400 26.92094 31.08761 36.05510  \$9 30.03462 32.21538 33.10144 35.34471 34.88221 36.74135 37.81875 43.67212 50.65048  ergency ager 136,000 11,333	22.57255 24.21184 24.87782 26.56366 26.21595 27.61362 28.42300 32.82238 38.06674 \$10 31.71010 34.01298 34.94856 37.31683 36.82837 38.79183 39.92885 46.10913
	AY HOURLY PLATOON	FF FF-AEMT Engineer/Specialist I Engineer/Specialist II Paramedic I Specialist III Captain/Staff Captain BC/Division Chief  FF FF-AEMT Engineer/Specialist II Engineer/Specialist II Paramedic I Paramedic I Specialist III Captain/Staff Captain BC/Division Chief	15.43874 16.55989 17.01540 18.16838 17.93053 18.88438 19.44011 22.44901 26.03593 \$1 21.68846 23.26346 23.26346 23.90337 25.52308 25.18894 26.53173 27.30962 31.53654 36.57548	15.86345 17.01540 17.48323 18.66804 18.42368 19.40554 19.97467 23.06605 26.75188 \$2 22.28510 23.90337 24.56058 26.22500 25.88173 27.26106 28.06058 32.40337 37.58125 \$2 159.611 13,300.94 6,650.47	16.29979 17.48323 17.96407 19.18138 18.93018 19.93943 20.52396 23.70055 27.48768  \$3 22.89808 24.56058 25.23606 26.94615 26.59327 28.01106 28.83221 33.29471 38.61490  \$3 164,009 13,667.39 6,833.69	16.74812 17.96407 18.45791 19.70876 19.45072 20.48768 21.08830 24.35216 28.24367 \$4 23.52788 25.23606 25.92981 27.32452 28.78125 29.62500 34.21010	17.68207 18.96543 19.48700 20.80767 20.53525 21.62971 22.26420 25.70979 29.81793  \$5 24.83990 26.64279 27.37548 29.23077 28.84808 30.38558 31.27692 36.11731 41.88846	18.16838 19.48700 20.02293 21.37988 21.09993 22.22450 22.87645 26.41684 30.63792  S6 25.52308 27.37548 28.12837 30.03462 29.64135 31.22115 32.13702 37.11058 43.04038  sief/Fire shal 149.099 12.424,92 6,212.46	19.18138 20.57426 21.14031 22.57290 22.27721 23.46475 24.15298 27.89117 32.34771 \$7 26.94615 28.90288 29.69808 31.71058 31.29519 32.96346 33.93029 39.18173	20.25086 21.72142 22.31896 23.83128 23.51916 24.77310 25.49932 29.44593 34.15092 \$8 28.44856 30.51442 31.35385 33.47837 33.03990 34.80144 35.82163 41.36587 47.97548	21.37988 22.93224 23.56297 25.15982 24.83060 26.15400 36.05510  \$9 30.03462 32.21538 33.10144 35.34471 34.88221 36.74135 37.81875 43.67212 50.65048  ergency ager 136,000 11,333 5,667	22.57255 24.21184 24.87782 26.56366 26.21595 27.61362 28.42300 32.82238 38.06674 \$10 31.71010 34.01298 34.94856 37.31683 36.82837 38.79183 39.92885 46.10913

# UNIFIED FIRE AUTHORITY P/T & F/T CIVILIAN PAY PLAN PROPOSED FY21/22 (7/1/21 through 6/30/22)

reflects a 1.0% COLA effective July 1, 2021

	Но	urly	Semi-Monthly		Мо	nthly	An	nual
Grade	Minimum	Maximum	Minimum	Maximum	Minimum	Maximum	Minimum	Maximum
5	9.30	12.39	805.63	1,073.42	1,611.25	2,146.83	19,335	25,762
6	9.76	13.00	846.21	1,126.92	1,692.42	2,253.83	20,309	27,046
7	10.23	13.66	886.83	1,184.04	1,773.67	2,368.08	21,284	28,417
8	10.74	14.35	930.96	1,243.42	1,861.92	2,486.83	22,343	29,842
9	11.29	15.05	978.67	1,304.67	1,957.33	2,609.33	23,488	31,312
10	11.83	15.77	1,025.21	1,367.08	2,050.42	2,734.17	24,605	32,810
11	12.41	17.30	1,075.71	1,499.50	2,151.42	2,999.00	25,817	35,988
12	13.00	18.16	1,126.92	1,573.58	2,253.83	3,147.17	27,046	37,766
13	13.65	19.07	1,182.79	1,652.96	2,365.58	3,305.92	28,387	39,671
14	14.29	20.03	1,238.21	1,736.00	2,476.42	3,472.00	29,717	41,664
15	14.98	21.03	1,298.13	1,822.46	2,596.25	3,644.92	31,155	43,739
16	15.72	22.06	1,362.38	1,911.96	2,724.75	3,823.92	32,697	45,887
17	16.49	23.15	1,428.88	2,006.67	2,857.75	4,013.33	34,293	48,160
18	17.30	24.28	1,499.50	2,104.33	2,999.00	4,208.67	35,988	50,504
19	18.16	25.48	1,573.58	2,208.54	3,147.17	4,417.08	37,766	53,005
20	19.06	26.75	1,651.96	2,318.58	3,303.92	4,637.17	39,647	55,646
21	19.99	28.09	1,732.46	2,434.54	3,464.92	4,869.08	41,579	58,429
22	20.99	29.47	1,819.00	2,554.00	3,638.00	5,108.00	43,656	61,296
23	22.01	30.94	1,907.29	2,681.04	3,814.58	5,362.08	45,775	64,345
24	23.09	33.95	2,000.79	2,942.38	4,001.58	5,884.75	48,019	70,617
25	24.21	35.65	2,097.92	3,090.08	4,195.83	6,180.17	50,350	74,162
26	25.40	37.45	2,200.92	3,245.42	4,401.83	6,490.83	52,822	77,890
27	26.65	39.32	2,309.71	3,407.83	4,619.42	6,815.67	55,433	81,788
28	27.98	41.29	2,424.54	3,578.46	4,849.08	7,156.92	58,189	85,883
29	29.36	43.36	2,544.58	3,758.00	5,089.17	7,516.00	61,070	90,192
30	30.81	45.53	2,670.46	3,946.25	5,340.92	7,892.50	64,091	94,710
31	32.35	47.82	2,803.46	4,144.04	5,606.92	8,288.08	67,283	99,457
32	33.96	50.21	2,943.58	4,351.17	5,887.17	8,702.33	70,646	104,428
33	35.64	52.71	3,088.88	4,568.38	6,177.75	9,136.75	74,133	109,641
34	37.42	55.35	3,243.13	4,796.63	6,486.25	9,593.25	77,835	115,119
35	39.26	58.10	3,402.54	5,035.54	6,805.08	10,071.08	81,661	120,853
36	41.20	61.00	3,570.88	5,286.83	7,141.75	10,573.67	85,701	126,884
37	43.25	64.02	3,748.04	5,548.17	7,496.08	11,096.33	89,953	133,156
38	45.40	67.21	3,935.08	5,824.79	7,870.17	11,649.58	94,442	139,795
39	47.67	70.58	4,131.13	6,117.25	8,262.25	12,234.50	99,147	146,814
40	50.01	74.09	4,334.13	6,421.46	8,668.25	12,842.92	104,019	154,115
41	52.53	77.76	4,552.50	6,739.13	9,105.00	13,478.25	109,260	161,739
42	55.15	81.65	4,779.58	7,076.46	9,559.17	14,152.92	114,710	169,835

# UNIFIED FIRE AUTHORITY PART-TIME EMS PAY PLAN PROPOSED FY21/22 (7/1/21 through 6/30/22)

EMT	Hourly Rate
Starting	\$15.25
6 Months	\$15.75
1.5 Years	\$16.25
2.5 Years	\$16.75
Paramedic	\$25.00

AEMT	Hourly Rate
Starting	\$16.25
6 Months	\$16.75
1.5 Years	\$17.25
2.5 Years	\$17.75
Paramedic	\$25.00

#### **UNIFIED FIRE AUTHORITY** SEASONAL WILDLAND FIREFIGHTERS PAY SCALE PROPOSED FY21/22 (7/1/21 through 6/30/22)

		Step 1	Step 2	Step 3	Step 4	Step 5	Step 6	Step 7	Step 8	Step 9	Step 10
GS 3 (Entry Level Firefighter)	Basic	13.16	N/A								
- No experience	Overtime	19.74	N/A								
GS3 (Experienced Firefighter, Crew Member)	Basic	N/A	13.59	14.01	14.44	14.86	15.29	15.71	16.14	16.56	16.99
- Minimum one year of documented fire experience	Overtime	N/A	20.39	21.02	21.66	22.29	22.94	23.57	24.21	24.84	25.49
- Firefighter Type 2 qualified (FFT2)		-									
GS 4 (Lead Crew Member, Engine Operator, Sawyer, Lead EMT) 1	Basic	14.78	15.25	15.73	16.20	16.68	17.15	17.63	18.10	18.58	19.05
- Commercial Driver License (Lead Crew; ENOP)	Overtime	22.17	22.88	23.60	24.30	25.02	25.73	26.45	27.15	27.87	28.58
- Lead Crew Member	1								1		•

- FFT1 / ICT5 Task Book Initiated
- FALB Task Book Initiated

#### **Engine Operator (ENOP)**

- -ENOP Task Book Initiated
- FFT1 / ICT5 Task Book Initiated
- Sawyer must be "B" Faller qualified (FALB)

-Lead EMT (EMT or AEMT fireline qualified)

1 Lead Crew Member; Sawyer (SL1); Engine Operator (CW), Lead EMT both

#### GS 5 (Squad Leader, Asst. Module Leader)<sup>2</sup>

- Firefighter Type 1 qualified (FFT1)
- Incident Commander Type 5 qualified (ICT5)
- Commercial Driver License
- Single Resource Task Book Initiated
- "B" Faller (FALB) \*handcrew only
- Engine Operator (ENOP) \*\*engine only

Basic	16.53	17.07	17.60	18.13	18.67	19.20	19.74	20.27	20.80	21.34
Overtime	24.80	25.61	26.40	27.20	28.01	28.80	29.61	30.41	31.20	32.01

<sup>2</sup> Squad Boss (SL1); Asst. Module Leader (CW)

#### GS 6 (Crew Boss, Engine Boss - Module Leader) 3

#### GS 6 must be qualified at the Single Resource level in:

- -Engine Boss (ENGB) and/or
- -Crew Boss (CRWB)
- Incident Commander Type 5 qualified (ICT5)
- Commercial Driver License

-Incident Commander Type 4 (ICT4) Task Book Initiated and/or

-Strike Team or Task Force Leader Task Book Initiated

Basic	18.43	19.02	19.62	20.21	20.81	21.40	22.00	22.59	23.18	23.78
Overtime	27.65	28.53	29.43	30.32	31.21	32.10	33.00	33.89	34.77	35.67

<sup>3</sup> Crew Boss (SL1), Engine Boss (E302, CW), Module Leader (CW)

## Unified Fire Authority Wage Comparable Summary Report Fiscal Year 2020-2021

Last Updated 1-15-2021

Agency (Population)		Entry Firefighter	AEMT Firefighter	Firefighter Specialist	Engineer	Entry Paramedic	Senior Paramedic	Captain	BC-Operations	Division Chief
Draper	(49,600)	\$ 41,444	\$ 57,425	n/a	\$ 67,820	\$ 48,454	\$ 69,626	\$ 80,517	\$ 93,850	n/a
Layton	(75,655)	\$ 41,596	\$ 65,654	n/a	\$ 72,046	\$ 49,914	\$ 77,040	\$ 85,768	\$ 104,165	\$ 104,165
Lehi	(69,724)	\$ 42,503	\$ 68,799	n/a	\$ 78,862	\$ 49,034	\$ 75,524	\$ 102,236	\$ 120,309	n/a
Murray	(49,295)	\$ 49,792	\$ 67,035	n/a	\$ 78,176	\$ 54,149	\$ 80,383	\$ 89,596	\$ 108,170	\$ 108,170
Ogden	(87,773)	\$ 41,981	\$ 53,095	\$ 55,178	\$ 60,908	\$ 48,278	\$ 68,389	\$ 76,454	\$ 96,032	\$ 96,032
Orem	(97,500)	\$ 43,546	\$ 63,868	n/a	\$ 76,675	\$ 50,096	\$ 76,675	\$ 91,317	\$ 109,037	n/a
Park City Fire	(35,000)	\$ 46,885	\$ 74,782	\$ 76,738	\$ 78,724	\$ 52,260	\$ 82,870	\$ 93,674	\$ 115,837	\$ 115,837
Provo	(117,000)	\$ 42,207	\$ 56,891	n/a	\$ 69,152	\$ 48,889	\$ 69,152	\$ 80,052	\$ 97,304	\$ 97,304
Salt Lake City	(192,672)	\$ 43,602	\$ 71,450	\$ 76,296	\$ 76,296	\$ 50,260	\$ 82,224	\$ 92,957	\$ 106,296	\$ 106,296
Sandy	(99,700)	\$ 46,236	\$ 69,618	n/a	\$ 78,312	\$ 52,023	\$ 78,312	\$ 99,882	\$ 115,502	\$ 115,502
South Davis Metro	(120,000)	\$ 43,841	\$ 62,208	n/a	\$ 76,815	\$ 54,135	\$ 76,815	\$ 96,855	\$ 114,618	\$ 114,618
South Jordan	(75,550)	\$ 42,959	\$ 61,063	n/a	\$ 70,817	\$ 54,489	\$ 70,817	\$ 81,834	\$ 114,913	\$ 114,913
South Salt Lake	(25,582)	\$ 47,233	\$ 73,893	n/a	\$ 77,013	\$ 50,301	\$ 78,261	\$ 88,711	\$ 106,458	\$ 106,458
West Jordan	(114,500)	\$ 45,778	\$ 66,186	n/a	\$ 73,070	\$ 55,776	\$ 80,683	\$ 91,228	\$ 105,810	\$ 105,807
West Valley	(136,574)	\$ 45,019	\$ 64,524	\$ 67,769	\$ 71,528	\$ 54,820	\$ 73,924	\$ 89,163	\$ 103,196	\$ 103,196
Related to Top Three FY 17-18		-4.44%	-10.68%	9.38%	-4.68%	-6.73%	-7.23%	-8.24%	-8.23%	-8.23%
Related to Top Three FY 18-19		8.62%	-13.32%	10.37%	-7.43%	-1.43%	-7.88%	-8.33%	-8.03%	-10.50%
Related to Top Three FY 19-20		3.65%	-3.95%	15.67%	0.28%	-5.13%	-0.17%	-1.67%	-8.46%	-5.70%
Related to Top Three FY 20-21		0.07%	0.01%	15.68%	0.11%	0.00%	1.01%	0.01%	-2.81%	-2.29%
Unified Fire Authority	(422,049)	\$46,916	\$71,454	\$78,395	\$78,395	\$54,489	\$81,494	\$96,866	\$112,343	\$112,343

<sup>•</sup> Negative figures indicate UFA wages are below comparable wage in the specific category

Salt Lake and Utah County Subcounty Estimates;

Subcounty Estimates Data (Excel Format) / City-Population tab / Total Population column

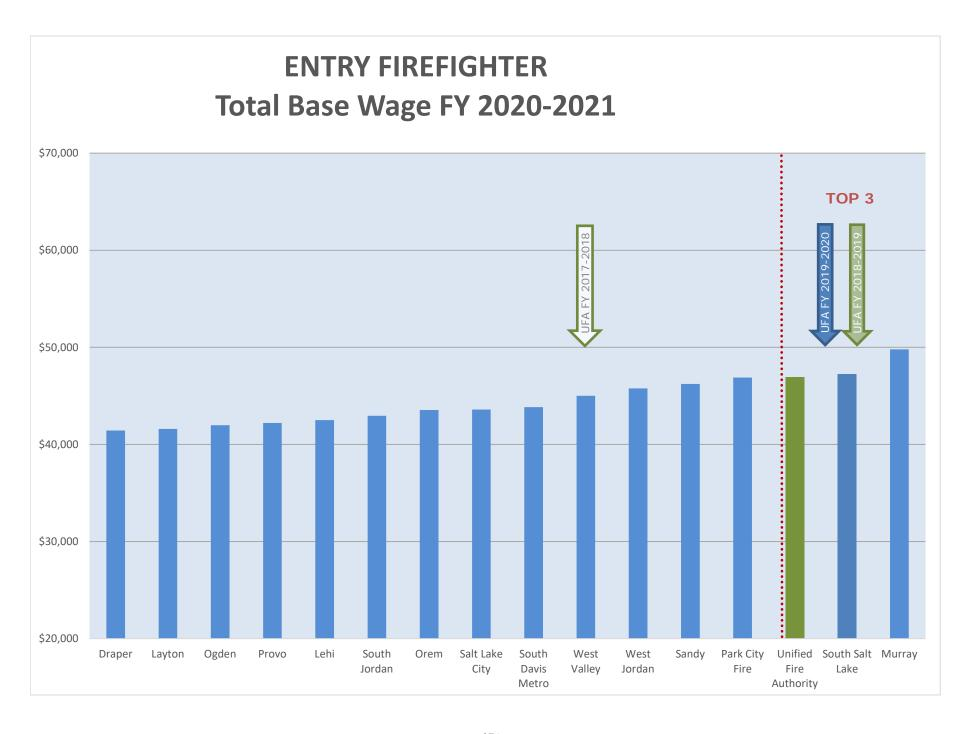
<sup>•</sup> Positive figures indicate UFA wages are above the comparable wage in the specific category

<sup>•</sup> Unified Fire Authority Population figure source: Kem Gardner Policy Institute, University of Utah

#### ENTRY FIREFIGHTER FY 2020-2021 (Employees # 89)

		Base Salary	Bonus	VEBA	Deferred	Comp	Employer U for Ti	•	Total Base Wage	Specialty Pay	Comments	
Agency (Populat	ion)				Percentage	Amount	Percetage	Amount				
Murray	(49,295)	47,299	-	-	3.00%	1,419	2.27%	1,074	49,792	-		1
South Salt Lake	(25,582)	46,087	100	-	-	-	2.27%	1,046	47,233	-	AEMT is minimum level	UFA
Park City Fire	(35,000)	45,844	-	-	-	-	2.27%	1,041	46,885	1	AEMT is minimum level	TOP THREE
Sandy	(99,700)	44,034	1	-	2.73%	1,202	2.27%	1,000	46,236	1	Deferred Comp is Tier 2 Only	
West Jordan	(114,500)	44,762	-	-	-	-	2.27%	1,016	45,778	-		
West Valley	(136,574)	43,175	-	-	2.00%	864	2.27%	980	45,019	-	Deferred Comp is Tier 2 Only	
South Davis Metro	(120,000)	42,868	-	-	-	-	2.27%	973	43,841	-	AEMT is minimum level	
Salt Lake City	(192,672)	42,016	-	632	-	-	2.27%	954	43,602	-		
Orem	(97,500)	42,579	-	-	-	-	2.27%	967	43,546			
South Jordan	(75,550)	40,689	-	-	3.31%	1,347	2.27%	924	42,959	-	DC is Tier 2 Only; AEMT is min level	
Lehi	(69,724)	41,496	65	-	-	-	2.27%	942	42,503	-		
Provo	(117,000)	41,270	-	-	-	-	2.27%	937	42,207	-		
Ogden	(87,773)	39,081	-	-	5.15%	2,013	2.27%	887	41,981	-	Deferred Comp is Tier 2 Only	
Layton	(75,655)	40,673	-	-	-	-	2.27%	923	41,596	-		
Draper	(49,600)	39,254	-	-	3.31%	1,299	2.27%	891	41,444	-	Deferred Comp is Tier 2 Only	
Average		42,742							44,308			1
Unified Fire Authority	(422,049)	45,112	-	-	1.73%	780	2.27%	1,024	46,916	-	Deferred Comp is Tier 2 Only	
Related to Top Three FY 1	17-18								-4.44%	-		
Related to Top Three FY 1	18-19								8.62%	-		
Related to Top Three FY 1	19-20								3.65%	-		
Related to Top Three Curr	ent								0.07%			

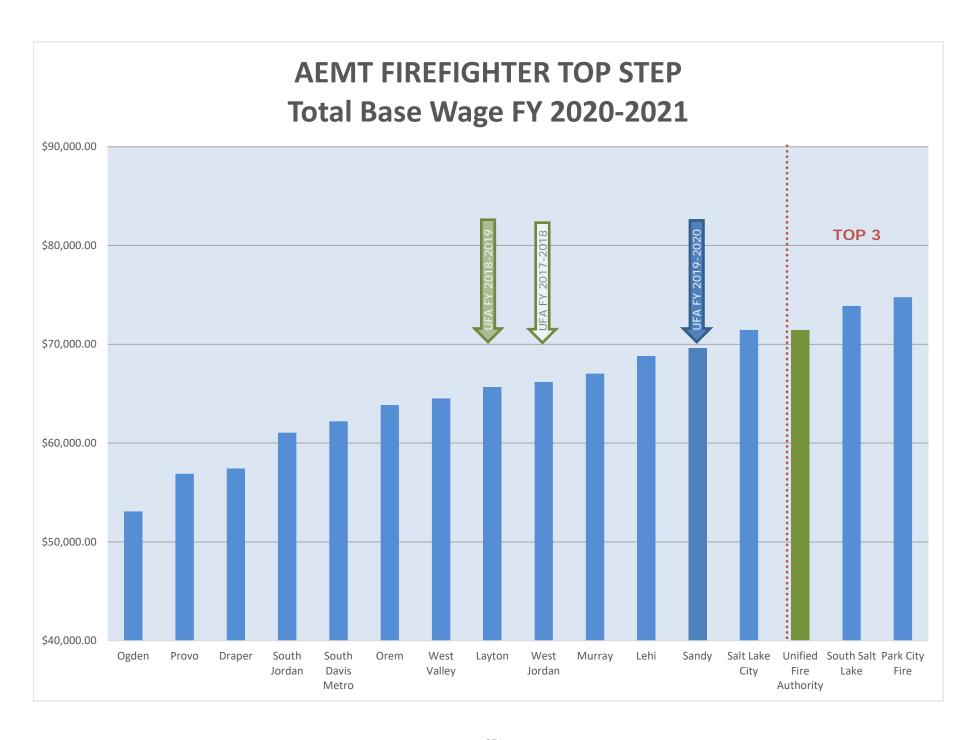
<sup>•</sup> Data complied from Wasatch Compensation salary survey system and jurisdiction pay plans; verified with jurisdiction's HR departments.



#### AEMT FIREFIGHTER TOP STEP FY 2020-2021 (Employees # 89)

		Base Salary	Bonus	VEBA	Deferre	d Comp	Total Base Wage	Specialty Pay	Comments	
Agency (Populat	ion)				Percentage	Amount				
Park City Fire	(35,000)	70,752	30	4,000	-	-	74,782	-	AEMT is minimum level	1
South Salt Lake	(25,582)	70,955	2,938	-	-	-	73,893	-	AEMT is minimum level	UFA
Salt Lake City	(192,672)	69,618	1,200	632	-	-	71,450	-		TOP THREE
Sandy	(99,700)	69,618	-	-	-	-	69,618	-		
Lehi	(69,724)	68,689	110	-	-	-	68,799	-	AEMT is required at this level	
Murray	(49,295)	65,083	-	-	3.00%	1,952	67,035	-		
West Jordan	(114,500)	66,186	-	-	-	-	66,186	-		
Layton	(75,655)	65,654	-	-	-	-	65,654	-		
West Valley	(136,574)	64,524	-	-	-	-	64,524	3,245	Hazmat/Tech Rescue Speciality Pay	
Orem	(97,500)	63,868	-	-	-	-	63,868		AEMT is required at this level	
South Davis Metro	(120,000)	62,208	-	-	-	-	62,208	-	AEMT is minimum level	
South Jordan	(75,550)	60,458	605	-	-	-	61,063	-		
Draper	(49,600)	57,425	-	-	-	-	57,425	-	AEMT is required at this level	
Provo	(117,000)	56,891	-	-	-	-	56,891	-		
Ogden	(87,773)	53,403	1,000	-	-2.45%	(1,308)	53,095	-	Tier 1 pay 2.45% of URS, AEMT Required	
Average		64,355					65,099			
Unified Fire Authority	(422,049)	70,747	707	-	-	-	71,454	_	AEMT is required at this level	
Related to Top Three FY	/ 17-18						-10.68%	-		
Related to Top Three FY	/ 18-19						13.32%	-		
Related to Top Three FY	/ 19-20						-3.95%	-		
Related to Top Three							0.01%			

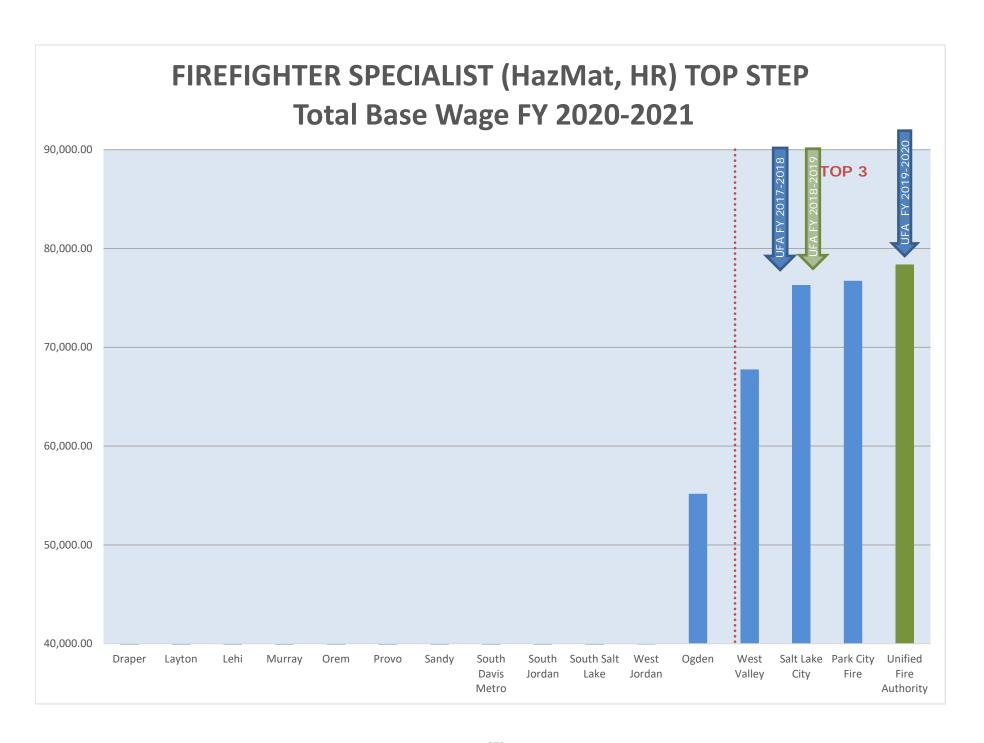
<sup>•</sup> Data complied from Wasatch Compensation salary survey system and jurisdiction pay plans; verified with jurisdiction's HR departments.



#### SENIOR SPECIALIST (HazMat, Heavy Rescue) FY 2020-2021 (Employees #18)

									East Opuated 1 13 202	=
		Base Salary	Bonus	VEBA	Deferre	d Comp	Total Base Wage	Specialty Pay	Comments	
Agency (Populat	tion)				Percentage	Amount				UFA
Park City Fire	(35,000)	72,708	30	4,000	-	-	76,738	-	Rescue Techs are also HazMat	
Salt Lake City	(192,672)	74,464	1,200	632	-	-	76,296	-		
West Valley	(136,574)	67,769	-	-	-	-	67,769	9,400	Paramedic Specialty Pay	TOP THE
Ogden	(87,773)	55,539	1,000	-	-2.45%	(1,361)	55,178	-	Tier 1 pay 2.45% of URS	
Draper	(49,600)								No match at this rank	
Layton	(75,655)								No match at this rank	
Lehi	(69,724)								No match at this rank	
Murray	(49,295)								No match at this rank	
Orem	(97,500)								No match at this rank	
Provo	(117,000)								No match at this rank	
Sandy	(99,700)								No match at this rank	
South Davis Metro	(120,000)								No match at this rank	
South Jordan	(75,550)								No match at this rank	
South Salt Lake	(25,582)								No match at this rank	
West Jordan	(114,500)								No match at this rank	
Average		67,620					68,995			
Unified Fire Authority	(422,049)	77,619	776	-	-	-	78,395	2,134	Paramedic Specialty Pay	
Related to Top Three F	Y 17-18						9.38%	-		
Related to Top Three F	Y 18-19						10.37%	-		
Related to Top Three F	Y 19-20						15.67%	-		1
Related to Top Three							15.68%			

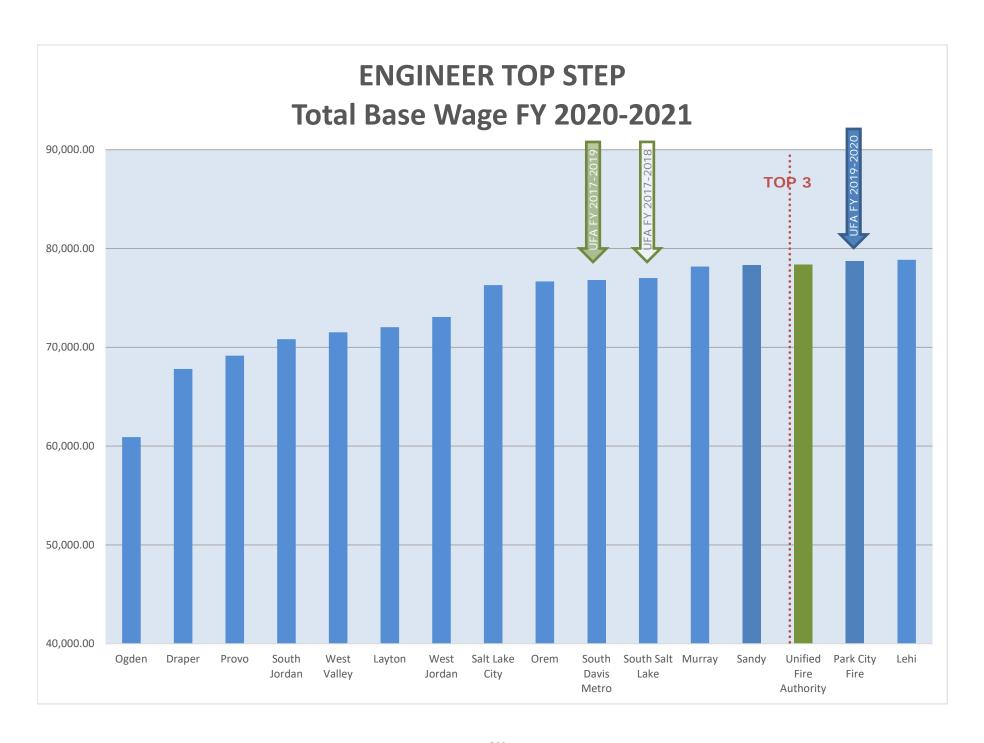
<sup>•</sup> Data complied from Wasatch Compensation salary survey system and jurisdiction pay plans; verified with jurisdiction's HR departments.



#### ENGINEER TOP STEP FY 2020-2021 (Employees # 92)

									Last Opuateu 1-13-2021	
		Base Salary	Bonus	VEBA	Deferre	d Comp	Total Base Wage	Specialty Pay	Comments	
Agency (Population	on)				Percentage	Amount				1
Lehi	(69,724)	78,752	110	-	-	-	78,862	-		1
Park City Fire	(35,000)	74,694	30	4,000	-	-	78,724	-		UFA
Sandy	(99,700)	78,312	-	-	-	-	78,312	-		TOP THR
Murray	(49,295)	75,899	-	-	3.00%	2,277	78,176	2,143	Paramedic Specialty Pay	
South Salt Lake	(25,582)	73,955	3,058	-	-	-	77,013	-		
South Davis Metro	(120,000)	76,815	-	-	-	-	76,815	-		
Orem	(97,500)	76,675	-	-	-	-	76,675	-		
Salt Lake City	(192,672)	74,464	1,200	632	-	-	76,296	-		
West Jordan	(114,500)	73,070	-	-	-	-	73,070	-		
Layton	(75,655)	72,046	-	-	-	-	72,046	7,391	Paramedic Specialty Pay	
West Valley	(136,574)	71,528	-	-	-	-	71,528	12,645	Hazmat/Tech Rescue/PM Specialty Pay	
South Jordan	(75,550)	70,116	701	-	-	-	70,817	-		
Provo	(117,000)	69,152	-	-	-	-	69,152	-		
Draper	(49,600)	67,820	-	-	-	-	67,820	-		
Ogden	(87,773)	61,413	1,000	-	-2.45%	(1,505)	60,908	-	Tier 1 pay 2.45% of URS	
Average		72,981					73,748			
Unified Fire Authority	(422,049)	77,619	776	-	-	-	78,395	2,134	Paramedic Specialty Pay	
Related to Top Three FY 1	7-18						-4.68%	-		
Related to Top Three FY 1	.8-19						-7.43%	-		
Related to Top Three FY 1	.9-20						0.28%	-		
Related to Top Three							0.11%			

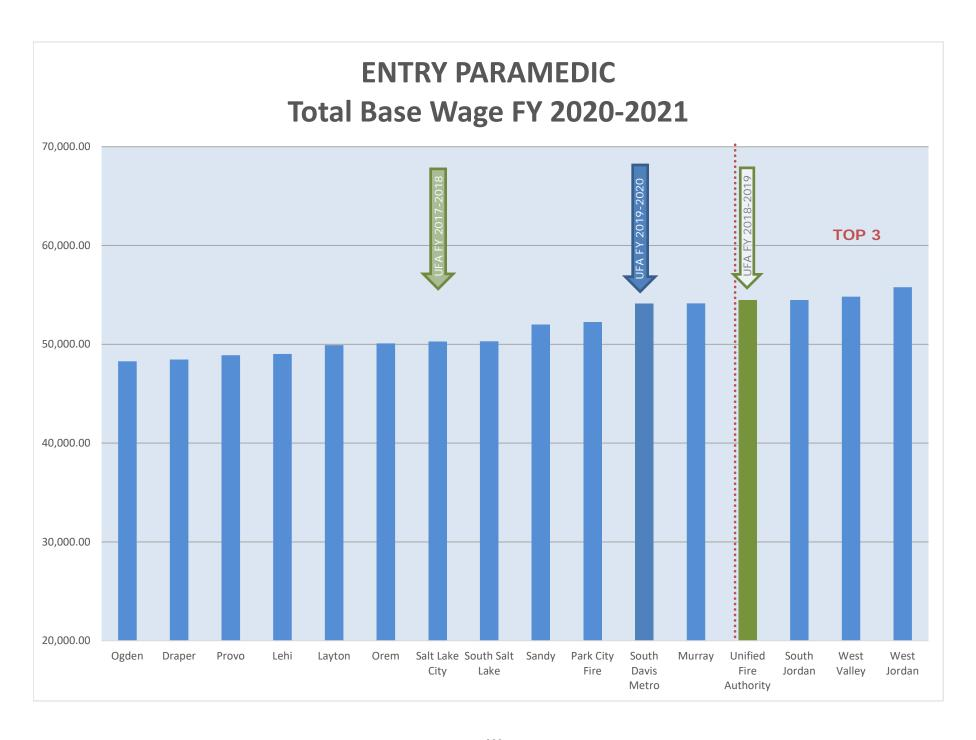
<sup>•</sup> Data complied from Wasatch Compensation salary survey system and jurisdiction pay plans; verified with jurisdiction's HR departments.



#### ENTRY PARAMEDIC FY 2020-2021 (Employees # 125)

											Last Opuateu 1-13-2021	_
		Base Salary	Bonus	VEBA	Deferred	Comp	Employe	er URS Pickup	Total Base Wage	Specialty Pay	Comments	
Agency (Populat	tion)				Percentage	Amount	Percetage	Amount				
West Jordan	(114,500)	54,538	-	-	-	-	2.27%	1,238	55,776	-		1
West Valley	(136,574)	52,575	-	-	2.00%	1,052	2.27%	1,193	54,820	3,245	DC Tier 2 Only; HM/HR Specialty Pay	
South Jordan	(75,550)	51,609	-	-	3.31%	1,708	2.27%	1,172	54,489	-	Deferred Comp is Tier 2 Only	TOP THRE
												UFA
Murray	(49,295)	51,438	-	-	3.00%	1,543	2.27%	1,168	54,149	-	Deferred Comp is Tier 2 Only	
South Davis Metro	(120,000)	52,933	-	-	-	-	2.27%	1,202	54,135	-		
Park City Fire	(35,000)	51,100	-	-	-	-	2.27%	1,160	52,260	-		
Sandy	(99,700)	49,546	-	-	2.73%	1,353	2.27%	1,125	52,023	-		
South Salt Lake	(25,582)	49,087	100	-	-	-	2.27%	1,114	50,301	-		
Salt Lake City	(192,672)	48,526	-	632	-	-	2.27%	1,102	50,260	-		
Orem	(97,500)	48,984	-	-	-	-	2.27%	1,112	50,096	-		
Layton	(75,655)	48,806	-	-	-	-	2.27%	1,108	49,914	-		
Lehi	(69,724)	47,882	65	-	-	-	2.27%	1,087	49,034	-		
Provo	(117,000)	47,804	-	-	-	-	2.27%	1,085	48,889	-		
Draper	(49,600)	45,893	-	-	3.31%	1,519	2.27%	1,042	48,454	-	Deferred Comp is Tier 2 Only	
Ogden	(87,773)	44,943	-	-	5.15%	2,315	2.27%	1,020	48,278	=	Deferred Comp is Tier 2 Only	
Average		49,711							51,525			
Unified Fire Authority	(422,049)	52,393	-	-	1.73%	906	2.27%	1,189	54,489	-	Deferred Comp is Tier 2 Only	
Related to Top Three F	Y 17-18								-6.73%	-		
Related to Top Three F	Y 18-19								-1.43%	-		
Related to Top Three F	Y 19-20								-5.13%	-		
Related to Top Three									0.00%			

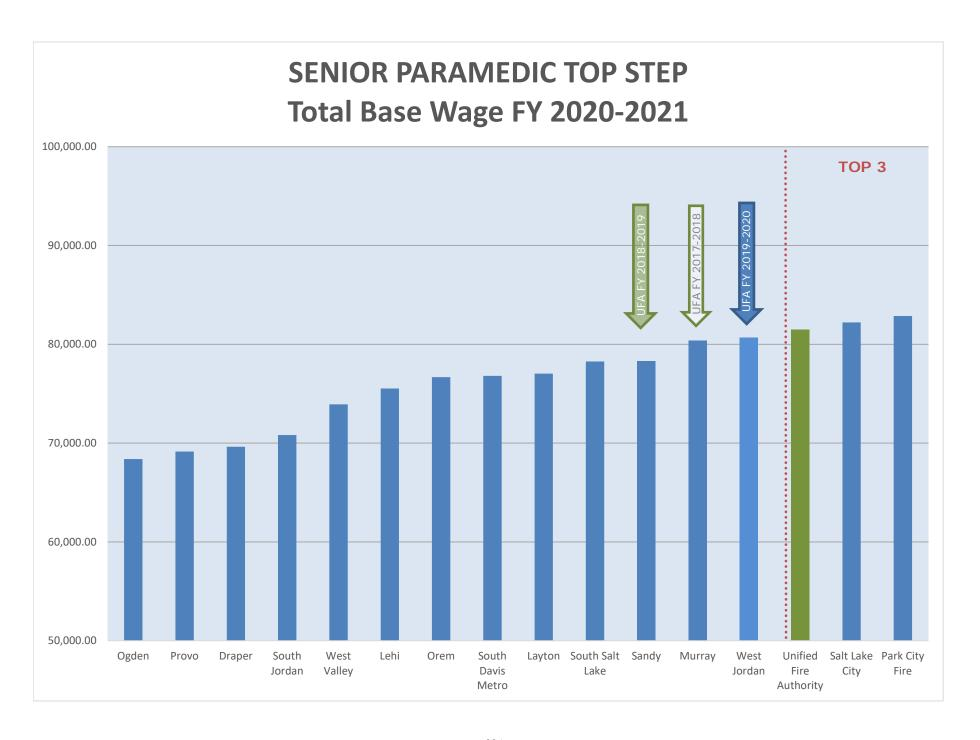
<sup>•</sup> Data complied from Wasatch Compensation salary survey system and jurisdiction pay plans; verified with jurisdiction's HR departments.



#### SENIOR PARAMEDIC TOP STEP FY 2020-2021 (Employees # 125)

									Last Updated 1-15-2021	Ī
		Base Salary	Bonus	VEBA	Deferre	d Comp	Total Base Wage	Specialty Pay	Comments	
Agency (Popula	ation)				Percentage	Amount				
Park City Fire	(35,000)	78,840	30	4,000	-	-	82,870	-		
Salt Lake City	(192,672)	80,392	1,200	632	-	-	82,224	-		UFA
West Jordan	(114,500)	80,683	-	-	-	1	80,683	-		TOP THREE
Murray	(49,295)	78,042	-	-	3.00%	2,341	80,383	-		
Sandy	(99,700)	78,312	-	-	-	-	78,312	-		
South Salt Lake	(25,582)	75,155	3,106	-	-	-	78,261	-		
Layton	(75,655)	77,040	-	-	-	-	77,040			
South Davis Metro	(120,000)	76,815	-	-	-	-	76,815	-		
Orem	(97,500)	76,675	-	-	-	-	76,675	-		
Lehi	(69,724)	75,414	110	-	-	-	75,524	-		
West Valley	(136,574)	73,924	-	-	-	-	73,924	3,245	Hazmat/Tech Rescue Specialty Pay	
South Jordan	(75,550)	70,116	701	-	-	-	70,817	-		
Draper	(49,600)	69,626	-	-	-	-	69,626	-		
Provo	(117,000)	69,152	-	-	-	-	69,152	-		
Ogden	(87,773)	69,082	1,000	-	-2.45%	(1,693)	68,389	-	Tier 1 pay 2.45% of URS	
Average		75,285					76,046			
<b>Unified Fire Authority</b>	(422,049)	80,687	807	-	-	-	81,494	-		
Related to Top Three 1	FY 17-18						-7.23%	-		
Related to Top Three I	FY 18-19						-7.88%	-		
Related to Top Three I	FY 19-20						-0.17%	-		
Related to Top Three							1.01%			

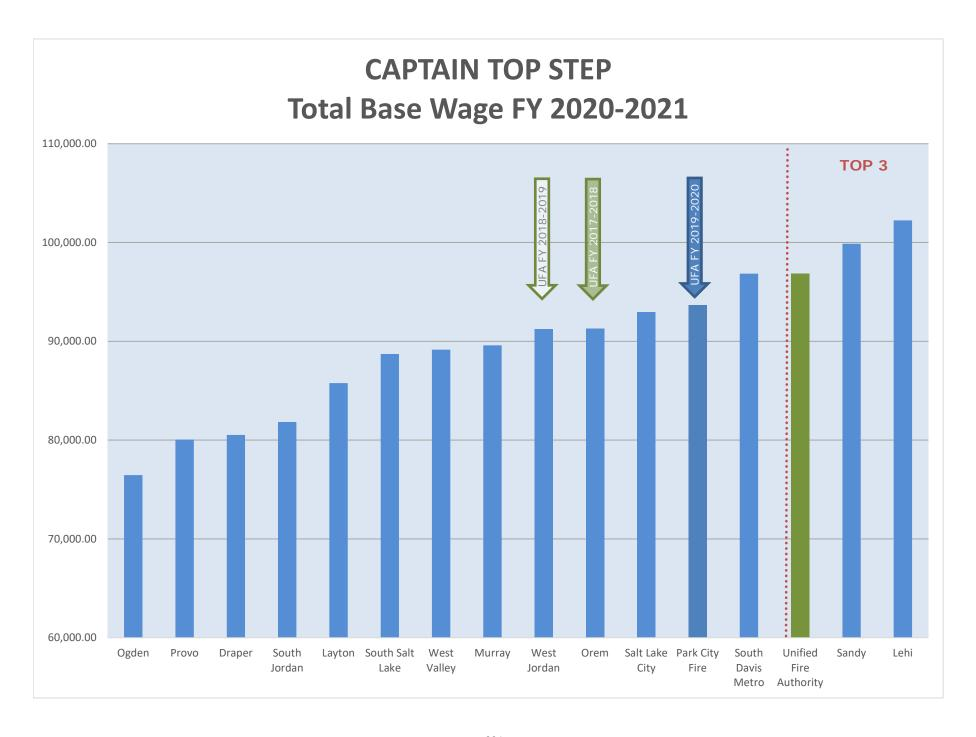
<sup>•</sup> Data complied from Wasatch Compensation salary survey system and jurisdiction pay plans; verified with jurisdiction's HR departments.



#### CAPTAIN TOP STEP FY 2020-2021 (Employees # 95)

									2031 Opuateu 1-13-202.	_
		Base Salary	Bonus	VEBA	Deferr	ed Comp	Total Base Wage	Specialty Pay	Comments	]
Agency (Populat	ion)				Percentage	Amount				
Lehi	(69,724)	102,126	110	-	-	-	102,236	-		1
Sandy	(99,700)	99,882	-	-	-	-	99,882	-		UFA
South Davis Metro	(120,000)	96,855	-	-	-	-	96,855			TOP THR
Park City Fire	(35,000)	89,644	30	4,000	-	-	93,674	-		
Salt Lake City	(192,672)	91,125	1,200	632	-	-	92,957	-		
Orem	(97,500)	91,317	-	-	-	-	91,317	-		
West Jordan	(114,500)	91,228	-	-	-	-	91,228	-		
Murray	(49,295)	86,986	-	-	3.00%	2,610	89,596	-		
West Valley	(136,574)	89,163	-	-	-	-	89,163	4,700	Paramedic Specialty Pay	
South Salt Lake	(25,582)	85,203	3,508	-	-	-	88,711	-		
Layton	(75,655)	85,768	-	-	-	-	85,768	7,396	Paramedic Specialty Pay	
South Jordan	(75,550)	81,024	810	-	-	-	81,834	-		
Draper	(49,600)	80,517	-	-	-	-	80,517	-		
Provo	(117,000)	80,052	-	-	-	-	80,052	-		
Ogden	(87,773)	77,349	1,000	1	-2.45%	(1,895)	76,454	-	Tier 1 pay 2.45% of URS	
Average		88,549					89,350			
Unified Fire Authority	(422,049)	95,907	959	-	-	-	96,866	-		
Related to Top Three FY	17-18						-8.24%	-		
Related to Top Three FY	18-19						-8.33%	-		
Related to Top Three FY	19-20						-1.67%	-		
Related to Top Three							0.01%			

<sup>•</sup> Data complied from Wasatch Compensation salary survey system and jurisdiction pay plans; verified with jurisdiction's HR departments.



## BATTALION CHIEF TOP STEP FY 2020-2021 (Employees # 18) (24-hour Platoon Schedule)

		Base Salary	Bonus	VEBA	Deferre	ed Comp	OT Eligible	Total Base Wage	Specialty Pay	Comments	
Agency (Populat	tion)				Percentage	Amount					
Lehi	(69,724)	120,199	110	-	-	-	No	120,309	-		
Park City Fire	(35,000)	111,807	30	4,000	-	-	Yes	115,837	-		
Sandy	(99,700)	115,502	-	-	-	-	Yes	115,502	-		TOP THREE
South Jordan	(75,550)	113,775	1,138				Yes	114,913			
South Davis Metro	(120,000)	114,618	-	-	-	-	No	114,618	-		UFA
Orem	(97,500)	109,037	-	-	-	-	No	109,037	-		
Murray	(49,295)	105,019	-	-	3.00%	3,151	Yes	108,170	-		
South Salt Lake	(25,582)	102,267	4,191	-	-	-	Yes	106,458	-		
Salt Lake City	(192,672)	104,464	1,200	632	-	-	No	106,296	-		
West Jordan	(114,500)	105,810	-	-	-	-	No	105,810	-		
Layton	(75,655)	104,165	-	-	-	-	No	104,165	-		
West Valley	(136,574)	103,196	-	-	-	-	No	103,196	-	Straight OT Pre-Approved Shifts	
Provo	(117,000)	97,304	-	-	-	-	No	97,304	-		
Ogden	(87,773)	97,419	1,000	-	-2.45%	(2,387)	No	96,032	-	Tier 1 pay 2.45% of URS	
Draper	(49,600)	93,850	-	-	-	1	Yes	93,850	-		
Average		106,562						107,433			
Unified Fire Authority	(422,049)	111,231	1,112	-	-	-	Yes	112,343	-		
Related to Top Three F	/ 17-18							-8.23%	-		
Related to Top Three F\	/ 18-19							-8.03%	-		
Related to Top Three F\	Y 19-20							-8.46%	-		
Related to Top Three								-2.81%	_		1

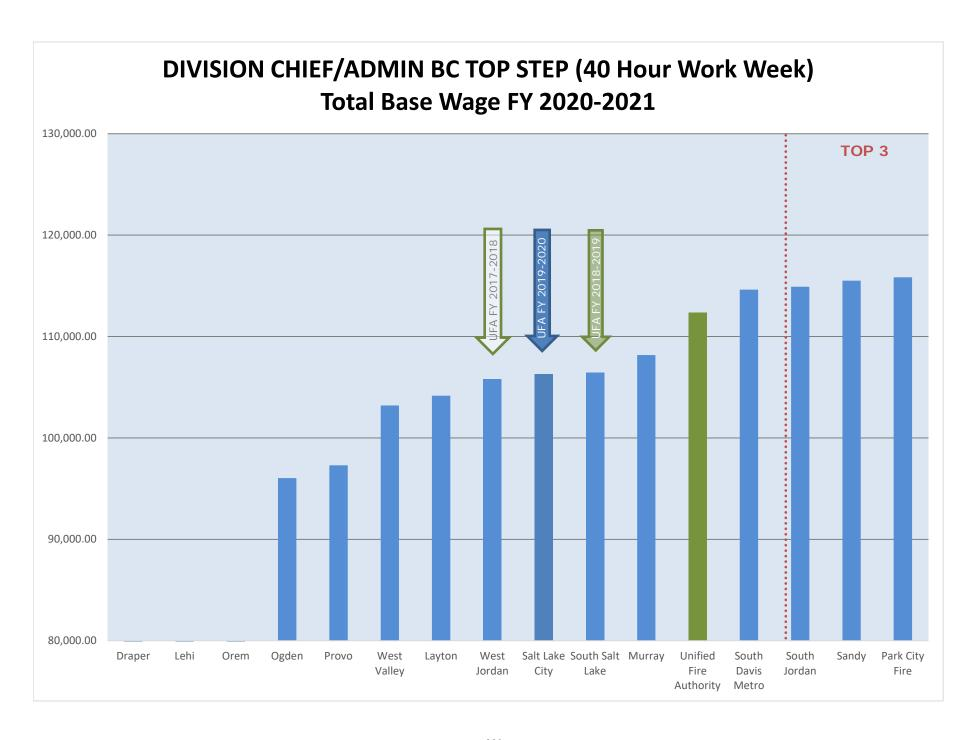
<sup>•</sup> Data complied from Wasatch Compensation salary survey system and jurisdiction pay plans; verified with jurisdiction's HR departments.



## DIVISION CHIEF/ADMINISTRATIVE BC TOP STEP FY 2020-2021 (40 Hour Work Week) (Employees # 18)

		Base Salary	Bonus	VEBA	Deferro	ed Comp	OT Eligible	Total Base Wage	Specialty Pay	Comments (see Supplemental Info Sheet #1)	
Agency (Populat	tion)				Percentage	Amount					
Park City Fire	(35,000)	111,807	30	4,000	-	-	No	115,837	-	Training Officer, Admin BC and Fire Marshal	
Sandy	(99,700)	115,502	-	-	-	-	Yes	115,502	-	Fire Marshal and Training Officer	
South Jordan	(75,550)	113,775	1,138	-	-	-	No	114,913	-	Administrative BC; FM is lower level	TOP THREE
South Davis Metro	(120,000)	114,618	-	-	-	-	No	114,618	-	Training Officer & Fire Marshal	UFA
Murray	(49,295)	105,019	-	-	3.00%	3,151	Yes	108,170	-	Emergency Management (EM)	
South Salt Lake	(25,582)	102,267	4,191	-	-	-	Yes	106,458	-	Training	
Salt Lake City	(192,672)	104,464	1,200	632	-	-	No	106,296	-	Fire Marshal, Logistics, Training, Airport, Community Relations, Medical	
West Jordan	(114,500)	105,807	-	-	-	-	No	105,807	-	Training Officer & Fire Marshal	
Layton	(75,655)	104,165	-	-	-	-	No	104,165	-	Training (FM is lower level)	
West Valley	(136,574)	103,196	-	-	-	-	No	103,196	-	Fire Marshal, Training, Medical	
Provo	(117,000)	97,304	-	-	-	-	No	97,304	-	Training Officer & Fire Marshal	
Ogden	(87,773)	97,419	1,000	-	-2.45%	(2,387)	No	96,032		FM, EM, Training; Tier 1 pay 2.45% of URS	
Orem	(97,500)									no match at this rank; FM is lower level	
Lehi	(69,724)									no match at this rank; FM is lower level	
Draper	(49,600)									no match at this rank; FM is lower level	
Average		106,279						107,358			
Unified Fire Authority	(422,049)	111,231	1,112	-	-	-	Yes	112,343	-		
Related to Top Three F	/ 17-18							-8.23%	-		
Related to Top Three F\	Related to Top Three FY 18-19							-10.50%	-		
Related to Top Three F\	Related to Top Three FY 19-20							-8.77%	-		
Related to Top Three								-2.29%			

<sup>•</sup> Data complied from Wasatch Compensation salary survey system and jurisdiction pay plans; verified with jurisdiction's HR departments.



### UFA Wage Comparable Report FY20/21

#### Supplemental Information Extra Compensation Specific to Tier 2 Employees

#### Currently Providing Extra Compensation

City	Extra Compensation	Comments
Draper	3.31% to a 401(k)	Division A differential between Tier 1 and Tier 2
Ogden	5.15% to a 401(k)	Difference between Division B Tier 2 rate
Sandy	2.73% to a 401(k)	Implemented 2019 for Tier 2 police & fire personnel
South Jordan	3.31% to a 401(k)	Division A differential between Tier 1 and Tier 2
West Valley	2.00% to a 401(k)	

All above are reflected in total base wage calculation for Entry Firefighter and Entry Paramedic

City	Extra Compensation	Comments
Sandy	up to an additional 3% to a 401 (k)	Dollar-for-dollar match; all Tier 2 employees
West Valley	up to an additional 2% to a 401(k)	Dollar-for-dollar match

All above are match programs and not reflected in the total base wage calculation for Entry Firefighter and Entry Paramedic as not standard for all employees:

Draper, Ogden, Sandy and South Jordan decreased extra compensation by 2.27%. That decrease was used to pick up the URS cost of 2.27%.

#### Agencies Picking Up URS 2.27% Retirement Cost

- Draper
- Layton
- Lehi
- Murray
- Ogden
- Orem
- Park City Fire
- Provo
- Salt Lake City
- Sandy
- South Davis Metro
- South Jordan
- South Salt Lake
- West Jordan
- West Valley

### UFA Wage Comparable Report FY 20/21

#### Supplemental Information Sheet Detail on "Other" Compensation Practices

#### VEBA and Variations on VEBA

- Park City Must be employed for a full-year to receive and then there is an annual contribution set aside during the budget and the amount is divided equally among eligible employees and deposited quarterly into a 501(c)9. For FY 20-21 the amount is \$4000/employee. The average amount has historically been about \$4,000/eligible employee. Reflected in the total base wage calculation for all top-step positions as not available at entry
- Salt Lake City current VEBA contribution rate is \$24.30/pay period (\$632 annual) Reflected in the total base wage calculation for all positions
- Lehi at retirement, 75% of unused sick is paid out into a Retirement Health Savings Account Not reflected in the total base wage calculation, varying amounts and only for retirees

#### Variations on Bonus Awards

#### Longevity, Redline or Service Awards

- Ogden –for FY 20-21 they have "Loyalty Pay". Awarded to satisfactory employees at completion of years 1 through 5 they receive \$1000 for each year of employment in cash. After that, in five-year increments from 10 years to 35 years, they receive either \$5000 in cash or \$15000, with a 2-1 match formula, if they invest it in a qualified retirement account. Reflected in the total base wage calculation for all top-step positions in an annualized amount (\$1000/year) that would be available to employees after 11 years (the point at which UFA employees reach the top-step)
- Park City and Lehi provide lump sum service awards when employees reach benchmarks of 5, 10, 15, 20, 25 years, etc. Park City awards \$10/year so \$50, \$100, \$150, etc. Lehi awards \$75 for each 5 years of service. Reflected in the total base wage calculation for all top-step positions in an annualized amount (\$30/year (Provo and Park City; \$45/year (Lehi)) that would be available to employees after 11 years (the point at which UFA employees reach the top-step and which coincides with the 15 year award)
- Salt Lake City after employees complete six years of service, they are eligible for longevity pay in the following amounts: \$50/month for years 6-10; \$75/month for years 11-16; \$100/month for years 17-20; \$125/month for 20+ years. Reflected in the total base wage calculation for all top-step positions at the amount (\$1200/year) that would be available to employees after 11 years (the point at which UFA employees reach the top-step and which coincides with the 11-16 category)
- South Jordan service awards of 5% as a lump-sum to employees at years 12 and 17 and 2% as a lump-sum at years 22 and 27. Reflected in the total base wage calculation for all top-step positions in an annualized amount (1% of base/year) that would be available to employees after 11 years (the point at which UFA employees reach the top-step and which coincides with the 12 year award)
- South Salt Lake implement 1%-4% lump sum redline bonuses for those at max in years when merit increases are awarded (considered in lieu of merit for those who are topped out); in FY 20-21 there was a 4% given July 1, 2020. Reflected in the total base wage calculation for all top-step positions

#### Annual Gift Programs

- Lehi \$110 (\$50 for holiday, \$25 for every 5 years of service and \$15 for birthday) Reflected in the total base wage calculation for all positions
- South Salt Lake \$100 Christmas gift card Reflected in the total base wage calculation for all
  positions

### UFA Wage Comparable Report FY 20/21

#### Supplemental Information Sheet Detail on "Other" Compensation Practices

#### **Deferred Compensation Plans**

- Murray 3% contribution, without a matching requirement Reflected in the total base wage calculation for all positions
- Ogden (-2.45%) Tier 1 employees pay 2.45% toward retirement; the City contributes 21.5% of the current 23.95% URS contribution Reflected in the total base wage calculation (as a deduction) for all top-step positions, which are assumed to still be primarily Tier 1
- Draper up to 3% as a 50% match program Not reflected in total base wage calculation as a match program and not standard for all employees
- Orem up to 4% as a dollar-for-dollar match plus 17.9% of the amount earned in overtime Not reflected in total base wage calculation as a match program and not standard for all employees
- Park City up to 4% as a dollar-for-dollar match to a 401(k) Not reflected in total base wage calculation as a match program and not standard for all employees
- Provo up to 2% as a dollar-for-dollar match Not reflected in total base wage calculation as a match program and not standard for all employees
- South Jordan 4% as a dollar-for-dollar match Not reflected in total base wage calculation as a match program and not standard for all employees
- South Salt Lake 2% as a dollar-for-dollar match Not reflected in total base wage calculation as a match program and not standard for all employees

NOTE: For the FY18/19 report (reflecting FY17/18 wage data) deferral plans for all of the jurisdictions listed above were reflected in the total base wage calculation. In subsequent years, we looked deeper to identify which programs were automatic (provided to all employees in the particular rank) and which required employees to contribute their own funds in order to have them matched by the employer, and which were therefore not standard for all employees in the particular rank. Only those deferral programs, which were automatic, were used in the total base wage calculation. The other information is still being included in this supplemental information sheet to identify separately those jurisdictions who offer Matching Deferred Compensation programs.

Similarly, in the FY18/19 report, we did not reflect the fact that Ogden City's Tier 1 employees pay a percentage (2%) of the URS contribution. In subsequent years, we have reflected that in the total base wage calculation for the top-step positions as the employees in these positions are assumed to be primarily Tier 1.

#### Other Unique Programs or Plans

- Orem pay-for-performance plan; 3% of the Division budget is available to the Chief to allocate to
  the "top performers" at his discretion in amounts that can range anywhere from 0% to whatever.
  Once at maximum, the amount is awarded as a lump sum. Practically speaking, the individual
  amounts are rarely over 5%. Not reflected in total base wage calculation as not standard for all
  employees
- Park City offers \$50 recognition awards annually (e.g. Customer Service award, Outstanding Crew award) Not reflected in total base wage calculation as not standard for all employees
- Sandy offers performance bonuses (1% of the Division budget for the Chief to allocate at his discretion) and 1% spot awards (separate, limited budget) Not reflected in total base wage calculation as not standard for all employees
- Sandy also offers merit increases as a lump sum payment (redline bonus) to individuals who are at the pay range maximum. The amounts can vary and are based on performance Not reflected in total base wage calculation as not standard for all employees
- Lehi offers \$15 spot and safety recognition awards Not reflected in total base wage calculation as not standard for all employees

# JOB CLASSIFICATION REVIEW – CIVILIAN POSITIONS

#### **OVERVIEW**

The Human Resource Division has developed a Job Classification Review program to evaluate civilian positions (titles, grades and job descriptions) on a rotating three-year basis. In addition to the rotating schedule, positions will also be reviewed prior to recruitment or if a position has significantly changed since it was last reviewed.

Each Classification Review entails the following:

- Obtaining an updated job description
- Conducting a market analysis of both private and public sector markets
  - We utilize the Technology Net Compensation Survey System as the primary source for comparable public-sector wage information. The vast majority of public-sector jurisdictions (Cities, Counties and Special Districts) in the State subscribe to this system and input information regarding wage and benefits for a wide variety of positions. This is the same system that we used to compile the Wage Comparison Tables for the sworn Firefighter positions.
  - We utilize the Utah Department of Workforce Service's economic data for the Salt Lake
     Area to obtain private-sector wage information where available and appropriate.
- Comparing the position to internal comparisons based on organizational structure and similar levels of scope and responsibility
- Reviewing the results with the Division Chief, Section Chief, Fire Chief and CFO to ensure comparison accuracy
- Reviewing the analysis with each employee and his or her Division Chief

#### SUMMARY

We conducted classification reviews for five positions as part of this year's budget process. As a result of the Classification Reviews:

- Three of the reviewed positions are proposed to be reclassified to a higher pay grade and title:
  - 1. Full-Time Communications Supervisor Grade 28 is proposed to be reclassified as a Senior Network Engineer Grade 30.
    - A pay increase of 5% has been proposed for this position adjusting the salary annually from \$85,033 to \$89,285; an increase in salary of \$4,252 annually.
  - 2. Full-Time Communications Tech Grade 24 is proposed to be reclassified as a Server Administrator Grade 28.
    - A pay increase of 5% has been proposed for this position adjusting the salary annually from \$67,377 to \$70,746; an increase in salary of \$3,369 annually.
  - 3. Full-Time Human Resource Technician Grade 19 is proposed to be reclassified as a Human Resource Analyst Grade 22.
    - A pay increase of 6.7% has been proposed for this position adjusting the salary annually from \$52,480 to \$55,996; an increase in salary of \$3,516 annually.
- One position is currently under review.
  - o Director of Communications Grade 33
- One of the reviewed positions had no proposed changes to title or grade.
  - o GIS Specialist Grade 27

# JOB CLASSIFICATION REVIEW – CIVILIAN POSITIONS

Full classification reviews are available for each of these positions. These reviews provide the specific pay range amounts and the background, analysis and rationale for the recommendation.

	FY21/22 BUDGET YEAR CLASSIFICATION REVIEWS				
Division	Current Position Title	Current Grade	Proposed Position Title	Proposed Grade	Full-time/ Part-time
Information	Communications		Senior Network		
Technology	Supervisor	28	Engineer	30	FT
	Communications				
	Technician	24	Server Administrator	28	FT
Information	Director of	33-		Under	
Outreach	Communications	Exempt	Under Review	Review	FT
Emergency					
Management	GIS Specialist	27	GIS Specialist	27	FT
Human					
Resources	HR Technician	19	HR Analyst	22	FT

Grade change recommended

# APPENDIX TWO – FINANCE POLICIES

Volume	Chapter	Section	Description	Page
I	4	1	Management of Public Funds	297
I	4	4	Full Cost Recovery	303
l	4	7	Purchasing of Services, Supplies, and Equipment	304
l	4	8	Fund Balance Reporting	314
I	4	9	Budget Process	316
II	2	3	Acceptance of Bad Checks	320
II	2	6	Fee Refunds	322
<u> </u>	2	8	Surplus Property Disposition	323
II	2	10	Business Travel	330
II	2	11	Purchasing Card	343
II	2	12	Ambulance Service Collections	352
	2	13	Purchasing of Meals	357

Employees can access policies in Target Solutions: File Center > Admin > UFA Policies.

For those without access to Target Solutions, please email UFA's Records Manager at <a href="mailto:records@unifiedfire.org">records@unifiedfire.org</a> with your policy record request.

UNIFIED FIRE AUTHORITY Rules, Policies and Procedures			
Volume I UFA Board Administrative Code of Policies and Procedures	Chapter 4 Financial	Section 1 Management of Public Funds	

#### **PURPOSE:**

The Management of Public Funds Policy establishes standards by which public monies are received, recorded and deposited. Through the Management of Public Funds program, functions and responsibilities will be defined to establish internal control. Internal control is a system designed to prevent a single employee from exclusively controlling a monetary transaction. The policy provides suggested internal controls for the segregation of duties in such a way that persons who are responsible for the custody of funds and performance of cashiering duties have no part in keeping, nor access to, those records which establish CFO or designee control over the funds and operations (and vice versa). The duties of individuals should be so divided as to maximize employee protection and minimize the potential for collusion, perpetration of inequities and falsification of accounts. The objective is to provide the maximum safeguards practicable, giving due consideration to the risks involved and the cost of maintaining controls. Established internal controls work to provide reasonable assurance that daily transactions are executed in accordance with prescribed managerial policies and errors and omissions are detected.

The operation of the fund management system, the duties of any employee designated as a cashier, and all other matters including physical security, designation of cashiers and accountability for the receipt, deposit, transmittal, or disbursement of funds not otherwise specified by statute shall be regulated by UFA policies and procedures adopted by the UFA Board.

#### **DEFINITIONS:**

**Audit Program** – A regular review of collecting and reporting procedures by CFO or designee to ensure compliance with established policies and procedures.

**Cashier** – One who is designated to receive money from the public. The UFA may designate multiple cashiers depending upon workload, number of locations, work schedules, etc.

**Donations** – Monies voluntarily given to UFA for purposes that are individually stated. Acceptance of donations and gifts is subject to the requirements of UFA Policy. Donations and gifts, when accepted, will be properly receipted and recognized as revenue by the UFA.

**Equipment** – Items necessary for proper cash handling, CFO or designee recording of cash receipts and disbursements or the general care and securing of public funds. Included are bank deposit bags, cash boxes, safes and computer equipment, as required.

**Financial/Fiscal Officer** – The department officer who is responsible reconciling, budgeting, security, etc. of public funds or monies in the department.

**Internal Control** – Internal control is the plan of organization and all methods and procedures that are concerned mainly with safeguarding of assets, authorization of transactions, and reliability of financial records.

Approved by Fire Chief Dan Petersen: May 20, 2020	Page 1 of 6
Policy distributed: June 3, 2020	

UNIFIED FIRE AUTHORITY Rules, Policies and Procedures			
Volume I UFA Board Administrative Code of Policies and Procedures	Chapter 4 Financial	Section 1 Management of Public Funds	

**Merchant Agreement** – A written agreement between a bank and a merchant (i.e. the UFA) setting forth the terms, guidelines and standards whereby the merchant agrees to honor all valid bank cards, presented as payment for services, products or events and the bank agrees to accept valid sales drafts or transaction records presented for payment.

Overages/Shortages – Any amount in excess of, or less than, the amount collected and the amount that should have been collected.

**Public Funds and Public Monies** – Money and other funds and accounts, regardless of the source from which these funds and accounts are derived, which are owned, held or administered by the UFA, its employees, or any of its offices, boards, commissions, departments, divisions, agencies or other similar instrumentalities.

**Receipts** – Written confirmation of monies received, usually provided by the recipient to the one making payment at the time the payment is made.

**Revenues** – Any money in the form of donations, fees or taxes collected by UFA.

#### 1.0 Collections

- 1.1. Receipt of Collections
  - 1.1.1. All money collected will be received, where practicable, by the Cashier. When it is necessary that collections be received by officials other than the Cashier, the amounts received and accepted will be delivered to the Cashier on the business day during which the collections are received. When circumstances make such action impractical, the delivery will be made no later than three (3) business days following receipt.
  - 1.1.2. Collections received via mail should be delivered to the Cashier in the envelope in which received. The Cashier should retain the envelope until the remittance is processed.
  - 1.1.3. Checks or credit cards can only be accepted in accordance with UFA Policy.
  - 1.1.4. Except as otherwise provided in statute or by policy, all persons remitting cash to UFA will receive verification of their payment with a receipt.
- 1.2. Forms of Remittances.

Approved by Fire Chief Dan Petersen: May 20, 2020	Page 2 of 6
Policy distributed: June 3, 2020	

UNIFIED FIRE AUTHORITY Rules, Policies and Procedures				
Volume I UFA Board Administrative Code of Policies and Procedures	Chapter 4 Financial	Section 1 Management of Public Funds		

- 1.2.1. Remittances in the form of cash (in an organized manner), checks, online credit card transactions, traveler's checks, and money orders will be accepted.
- 1.3. Processing Remittance.
  - 1.3.1. Collection received by Cashiers from remitter in person or via mail.
    - 1.3.1.1.When a remitter presents sufficient information and identification to process the remittance, the transaction will be performed crediting the appropriate account. Where possible a validated register receipt will be returned to the remitter.
  - 1.3.2. Bill for Collection, (Due Bills): Any monies due to UFA. Due Bills are prepared by CFO or designee.
- 1.4. Examinations of Remittances
  - 1.4.1. Remittances, such as checks, etc., will be examined for omissions and discrepancies before deposit.
  - 1.4.2. In general, unsigned checks, drafts, two-party checks, etc., will be returned to the remitter. When the check is payable to the order of the remitter and has not been endorsed, it will be returned for endorsement. Two-party checks will not be accepted.
  - 1.4.3. Checks received with the name of the payee omitted should be completed by inserting Unified Fire Authority on the "Pay to the Order of" line. If either the script or the numerical amount is omitted, the amount omitted will be inserted to complete the check for deposit purposes. Checks received with the date omitted will have the current date supplied. Serious errors or omissions or unusual circumstances should be referred to the CFO for resolution.
  - 1.4.4. When a check is made payable to a Government agency or office and the name is misspelled, or it is made payable to a different agency, the receiving agency may endorse the check if the amount is correct, and the receiving agency is the intended recipient of the check.
  - 1.4.5. Collections received that are for credit to the accounts of another agency will be forwarded to that agency for processing and deposit or returned to the remitter.

Approved by Fire Chief Dan Petersen: May 20, 2020	Page 3 of 6
Policy distributed: June 3, 2020	

UNIFIED FIRE AUTHORITY Rules, Policies and Procedures				
Volume I UFA Board Administrative Code of Policies and Procedures	Chapter 4 Financial	Section 1 Management of Public Funds		

#### 1.5. Receipts

- 1.5.1. The Cashier will prepare a physical receipt for all cash received. Receipts may be issued for other forms of payment upon request. The original receipt will be given to the person tendering payment. The duplicate receipt will be kept by the agency for CFO or designee auditing purposes.
  - 1.5.1.1. The supply of un-issued counter receipts will be kept in a safe, locked drawer or secure area. The first and last numbers of receipts should be verified by the Cashier and entered into a receipt log maintained by the agency. As blank receipts are released to cashiers for use, the log should be updated accordingly.
  - 1.5.1.2. The receipt forms will be used in numerical order. Unless specifically provided, no remittance will be receipted in a manner other than by issuance of the prescribed form of pre-numbered receipt. Each receipt will be completed to show all information required on the form.
  - 1.5.1.3. When it is necessary to void a receipt, all copies will be marked "void," including the original (customer) copy, if available. The cashier who initiated the void will document on the front of the voided receipt the cause of the voided transaction and its resolution. The voided receipts will be filed in proper numerical sequence and kept for audit purposes.
- 1.5.2. Electronic receipts will be created at the time of entry into the accounting software. The software assigns sequential receipt numbers. Electronic receipts can be reproduced at any time.
- 1.5.3. Agency receipts must be completed in sufficient detail to identify the appropriation or funds to be credited.
- 1.6. Endorsements of Checks and Other Negotiable Instruments
  - 1.6.1. All checks and other negotiable instruments received should be restrictively endorsed upon receipt using the UFA endorsement stamp.
- 1.7. Deposit of Collections

Approved by Fire Chief Dan Petersen: May 20, 2020	Page 4 of 6
Policy distributed: June 3, 2020	

Rules, Polici	ies and Procedure	es
Volume I  UFA Board Administrative  Code of Policies and	Chapter 4 Financial	Section 1  Management of  Public Funds

- 1.7.1. CFO or designee will establish all depository accounts for use by UFA departments, and arrange for such account maintenance services and cash management services as CFO or designee deems appropriate. The Fire Chief, Chief Financial Officer, Assistant Chiefs, and/or designee(s) shall be authorized signers on all depository accounts.
- 1.7.2. As required by Section 51-4-2, Utah Code Annotated, all public funds shall be deposited daily whenever practicable but not later than three banking days after receipt.
- 1.7.3. Deposit Balancing Procedures:
  - 1.7.3.1.Each deposit day, CFO or designee should balance collections to register (or receipt log) totals and prepare a deposit.
  - 1.7.3.2.All over and short transactions must be accompanied by appropriate over or short documentation.
- 1.7.4. Each physical deposit to be delivered to the bank should include an original and duplicate copy of the deposit slip.
- 1.7.5. Each electronic deposit transmitted to the bank should include a desktop deposit report. Original checks should be attached to the desktop deposit report.
- 1.8. Deposit Adjustments
  - 1.8.1 The depository bank(s) will notify the UFA of deposit errors, returned items, bank charges, and other adjustments to deposits and balances.
- 1.9. Refer to UFA Policy, Collection of Bad Checks for procedures related to uncollectible items.
- 1.10. Refunds
  - 1.10.1. No refunds are to be issued out of depository accounts. These accounts are strictly for depositing of revenue.
    - 1.10.1.1. As a general rule, refunds should be issued through the established procedures as outlined in UFA Policies.

Approved by Fire Chief Dan Petersen: May 20, 2020	Page 5 of 6
Policy distributed: June 3, 2020	

	IED FIRE AUTHOR s, Policies and Procedure	
Volume I UFA Board Administrative Code of Policies and Procedures	Chapter 4 Financial	Section 1 Management of Public Funds

#### 1.11. Credit Card Transactions

- 1.11.1. Any agency authorized to accept credit cards as payment for UFA services, products or events must contact the UFA CFO or designee for account preparation.
- 1.12 The cashier preparing the deposit will balance credit card receipts against the daily summary report of electronically transmitted activity and against the register tender total for credit card activity (if applicable).
  - 1.12.1 Attach the daily report to the cashier's deposit balance sheet.

#### 2.0 Cash Disbursements

#### 2.1. General

- 2.1.1. Cash disbursements such as refunds, payments, reimbursements, etc. will not be made from revenue receipts. Disbursements may be accomplished only in accordance with the general disbursements process.
- 2.1.2. Cash payments may not be made for money orders.

#### 3.0 Overages and Shortages

- 3.1. UFA staff will make its best effort to collect payment in full and pursue transaction shortages. If overages occur appropriate steps should be taken to refund the overage consistent with UFA policies, or to credit the account of the remitter, if appropriate. Small overages and amounts for which ownership cannot be determined should be deposited.
- 3.2. Any overages will be deposited into the agency's depository account.

#### 3.3. Records/Archives

3.3.1. Records of the UFA will be retained for such period of times as established in the Utah Code Annotated and in compliance with UFA policies.

Replaces policy dated: July 1, 2004

Approved by Fire Chief Dan Petersen: May 20, 2020	Page 6 of 6
Policy distributed: June 3, 2020	

UNIFIED FIRE AUTHORITY Rules, Policies and Procedures		
Volume I UFA Board Administrative Code of Policies and Procedures	Chapter 4 Financial	Section 4 Full Cost Recovery

#### **POLICY:**

- 1.0 The methodology of determining full costs of UFA services shall be the responsibility of the Division Chief overseeing the program. Chief Financial Officer or designee shall maintain and disseminate forms and review procedures as necessary for the determination of the full costs of UFA services.
- 2.0 Non-statutory fees or charges for services provided by the UFA shall be set by the UFA Board, based upon its review of the full costs of providing such services. Such rates shall be reviewed annually with the adoption of the annual budget.
- 3.0 The categories of fees and charges relating to UFA services shall include, but not be limited to:
  - Statutory Fines, Fees and Charges. Fines, fees and charges set out by state statute shall be imposed at the amount set.
  - Non-statutory Fines, Fees and Charges. For fees and charges not set out by statute, the level of cost recovery should be established at the full cost of the services, including overhead.
  - Services Performed through Inter-local Agreements. All charges for services performed by the UFA through inter-local agreement should be charged at full cost.
  - Services Provided to Public or Private Agencies. Services provided to public or private agencies, for their sole use, should be charged at full cost. In the event UFA were to provide services or information to a public or private agency for resale, the services or information provided should be charged at fair market value.
- 4.0 The Fire Chief has discretion to waive fees or charges up to \$3,000 (see UFA Policy and Procedure Ambulance Services Collection, which allows a fee waiver up to \$3000). Any fee waiver above \$3,000 will require UFA Board approval.
- 5.0 This policy does not apply to ambulance services which are covered in separate policy, see UFA Policy and Procedure Ambulance Service Collections Policy.

Replaces policy dated July 1, 2004

# UNIFIED FIRE AUTHORITY Rules, Policies and Procedures Volume I UFA Board Administrative Code of Policies and Procedures Code of Policies and Procedures Code of Policies and Procedures Code of Policies and Procedures

#### **REFERENCES:**

UFA Policy and Procedure – Purchasing Card Policy

**UFA Purchasing of Meals Policy** 

**UFA Purchasing Process Flowchart** 

Check & ACH Purchase Flowchart

#### **PURPOSE:**

To establish the rules governing the acquisition of services, supplies and equipment and to ensure that all such purchases or encumbrances are made equitably, efficiently and economically.

#### **DEFINITIONS:**

**Invitation for Bids** – Solicitation (including soliciting documents) of competitive sealed bids for procurement of services, supplies and equipment. An invitation—for—bids—should—be—used—as determined by the Fire Chief or designee when UFA is capable of specifically defining the scope of work for which the services, supplies and equipment are required or when UFA is capable of establishing precise specifications defining the actual commodity or group of commodities required.

**Material Requisition (M.R.)** - A materials requisition form is a source document that the fire department uses to request materials. A typical materials requisition form has the purchase order number, date of request, material description, quantity, and proper management signatures.

**Request for Proposals** – Solicitation (including soliciting documents) of competitive sealed proposals for procurement of services, supplies and equipment. The request for proposals should be used as determined by the Fire Chief or designee when there may be a need for price and service negotiations, there may be a need for negotiations during the performance of a contract, whether the relative skill and expertise of the offer or needs to be evaluated, whether costs are secondary to the characteristics of the product or service sought (for example, in a work of art), and whether the conditions of the service, product or delivery conditions are unable to be sufficiently described in the invitation for bids.

**Services** – All types of services including, but not limited to, attorney, auditing, environmental support, civil service executive director, personnel, payroll, purchasing, treasurer, risk management, information services, communication telephone services, fleet management, firearms certification, and insurance.

**Supplies and Equipment** – any and all tangible property or things which will be furnished to or used by UFA or its employees within the scope of their employment with UFA.

#### POLICY:

1. Budgetary Compliance

Approved by UFA Board: April 18, 2017 Policy distributed April 27, 2017	Page 1 of 10
--	--------------

# UNIFIED FIRE AUTHORITY Rules, Policies and Procedures Volume I UFA Board Administrative Code of Policies and Procedures Chapter 4 Financial Financial Section 7 Purchasing of Services, Supplies, and Equipment Supplies, and Equipment

The Fire Chief or designee shall require all expenditures for services, supplies and equipment to conform with the budget.

#### 2. Acquisition of Services, Supplies and Equipment

Subject to sections 2, 3, 4, 5, 6 and 7, UFA may obtain services, supplies and equipment in strict compliance with the following:

- 2.1 Where the amount to be paid by UFA is \$10,000 or less, the material request or other requisition process approved by the Fire Chief (e.g., Wells Fargo purchasing card, or other types of procurement cards) must conform to the adopted budget and be approved by the Division Commander.
  - 2.1.1 The purchase or service request shall be approved by the supervisor responsible for their respective budget(s).
    - 2.1.1.1 Where the service is to be performed on UFA owned property or facilities, Supplier shall obey all laws, ordinances, regulations and rules of the Federal, State, County and Municipal governments that may be applicable to its operations. Said laws include, but are not limited to, the Equal Employment Opportunity laws, the Fair Labor Standards Act, Occupational Safety & Health Administration (OSHA), and the Americans with Disabilities Act (ADA). Any violation of applicable law shall constitute a breach of this Agreement and Supplier shall defend and hold UFA harmless from any and all liability arising out of, or in connection with, said violations including any attorney's fees and costs incurred by UFA as a result of such violation.
  - 2.1.2 The authorized person making the acquisition must provide the required documentation as per the Fire Chief approved requisition process (<u>UFA Purchasing Process flowchart</u>).
  - 2.1.3 The purchase of capital assets (individual items having an estimated useful life of more than one year and a cost equal to or greater than \$5,000) must be requisitioned through the Material Request/Purchase Order process, approved by the Division Commander, and notification made to the Finance Division for capital asset tracking purposes.
- 2.2 Where the amount to be paid by UFA is greater than \$10,000:
  - 2.2.1 The purchase must first be approved by the supervisor, the purchase process approved by the Chief Financial Officer and for non-contract acquisitions, the

Approved by UFA Board: April 18, 2017 Policy distributed April 27, 2017	Page 2 of 10
--	--------------

# UNIFIED FIRE AUTHORITY Rules, Policies and Procedures Volume I UFA Board Administrative Code of Policies and Procedures Chapter 4 Financial Financial Section 7 Purchasing of Services, Supplies, and Equipment Supplies, and Equipment

purchase shall be reviewed by the Chief Legal Officer as to compliance with the Purchasing Policy.

- 2.2.2 The purchaser shall, prior to the purchase, post on the main website for UFA and on a state website that is owned, managed by, or provided under contract with, the State of Utah for posting a public procurement notice for a period of at least 5 calendar days unless the purchase is an emergency acquisition pursuant to section 3.
  - 2.2.2.1 Such bid requests and quotes shall be made in writing and made without favoritism or bias.
  - 2.2.2.2 If only one quote or bid is received in response to a request for quote or request for bids, an award may be made to the single bidder if: the quote is from a prior approved sole source vendor; the quote is from a current contract or agreement is in place; the single price quote submitted is determined to be fair and reasonable; that other prospective bidders had reasonable opportunity to bid; and the bid specifications were not restrictive. Otherwise the bid shall be rejected and:
    - 2.2.2.2.1.1 New bids or offers may be solicited to allow for more competition on this product or service: or
    - 2.2.2.2.1.2 The proposed procurement may be cancelled: or 2.2.2.3 shall apply.
  - 2.2.2.3 When no vendor or only unqualified vendors respond to a posted bid, UFA may initiate a secondary process to obtain qualified bids, with the written approval of the Fire Chief or designee.
    - 2.2.2.3.1 Solicitation and Award: Purchases shall be made by soliciting no less than three (3) businesses:
      - 2.2.2.3.1.1 For purchases of supplies or nonprofessional services, the businesses shall submit telephone or written quotations to meet UFA's described needs. Award shall be made to the business offering the lowest acceptable quotation.

Approved by UFA Board: April	18,2017
Policy distributed April 27	2017

UNIFIED FIRE AUTHORITY Rules, Policies and Procedures		
Volume I  UFA Board Administrative  Code of Policies and  Procedures	Chapter 4 Financial	Section 7 Purchasing of Services, Supplies, and Equipment

- 2.2.2.3.1.2 For professional services, UFA shall prepare a brief statement of needs. The UFA may communicate this statement to the businesses in writing or verbally, and the businesses shall submit their qualifications to meet the described needs. Award shall be made to the business presenting the best overall qualifications and value to UFA.
- 2.2.2.3.1.3 For construction work, including building improvements the businesses shall submit telephone or written quotations to meet UFA's described needs, and shall submit qualifications in the manner described for professional services in 2.1.1.1. Award shall be made to the qualified business submitting the lowest acceptable quotation.
- 2.2.2.4 All information relating to the purchase and subsequent selection of a vendor shall be kept in accordance with UFA Policy and Procedure – Records Management.
- 2.3 Where the amount to be paid by UFA is estimated to be greater than \$40,000 an invitation for bids or a request for proposals shall be issued prior to acquisition and the following procedures shall apply:
  - 2.3.1 The Fire Chief or designee shall develop appropriate plans and/or specifications for each such acquisition or project.
  - 2.3.2 The Fire Chief or designee shall cause notice inviting bids or responses to request for proposals to be given to interested parties and posted on the main website for UFA and on a state website that is owned, managed by, or provided under contract with, the State of Utah for posting a public procurement notice for a period of at least 2 weeks.
  - 2.3.3 Bids or responses to proposals shall be sealed and delivered to the location or person designated by the bid or proposal before the time and date specified.

Approved by UFA Board: April 18, 2017 Policy distributed April 27, 2017	Page 4 of 10

UNIFIED FIRE AUTHORITY Rules, Policies and Procedures		
Volume I  UFA Board Administrative  Code of Policies and  Procedures	Chapter 4 Financial	Section 7 Purchasing of Services, Supplies, and Equipment

- 2.4 For purposes of determining the amount to be paid for a single purchase, or what would commonly be considered a single purchase, the purchase shall not be subdivided into component parts to avoid the authorization limits.
- 2.5 Change orders or amendments to purchase orders and other contracts shall be documented and approved by the persons within the limits indicated above as long as the total price, including the change order, is within the original budget amount.
- 2.6 Notwithstanding the foregoing, if the Fire Chief or designee determines in writing, a copy of which shall be given to the Board at the next regular meeting, that the method described above is either not practical or not advantageous to UFA, a contract may be entered into as provided in Utah Code Ann. § 63G-6a-801-806, or other methods provided for in Utah Code Ann. § 63G-6a-101, *et seq.*, or when approved by the Board, by the solicitation of three competitive bids from qualified providers to procure services, supplies and equipment.
- 2.7 Notwithstanding the foregoing, the Fire Chief or designee may purchase supplies, materials and equipment from the vendor who has submitted the lowest bid price for such items to the State of Utah Division of Purchasing and General Services at the quoted price, without any solicitation, price quotation or invitation to bid. For such purposes, the quoted price shall be deemed to be the lowest price available for such items and need not follow the solicitation procedures otherwise required by these rules.
- 2.8 Notwithstanding the foregoing, the Fire Chief or designee may (a) purchase supplies, materials, equipment or services from vendors to assure standardization of supplies, materials, equipment or services, provided that such standardization is in the public interest, (b) with approval of the Chief Legal Officer, purchase supplies, materials, equipment or services which can be procured from only one source, manufacturer, or distributor, (c) purchase supplies, materials, equipment or services from other government entities pursuant to Utah Code Ann. § 11-13-101, et. seq. (Inter-local Cooperative Act), (d) purchase supplies, materials, equipment or services from vendors who are also vendors for a "Member" of UFA, without any solicitation, price quotations, request for proposals, or invitation to bid by the UFA when such supplies, materials, equipment or services has been competitively procured by the "Member" and such contracts, by their terms or the terms of the original solicitation, are available for use by the UFA, or (e) purchase supplies, materials, equipment or services from vendors who are also vendors of any government entity or association of governmental entities who has solicited competitive bids or requests for proposals

UNIFIED FIRE AUTHORITY Rules, Policies and Procedures		
Volume I  UFA Board Administrative  Code of Policies and  Procedures	Chapter 4 Financial	Section 7 Purchasing of Services, Supplies, and Equipment

for such supplies, materials, equipment or services and such contracts, by their terms or the terms of the original solicitation, are available for use by the UFA.

It is beneficial for Unified Fire Authority to purchase equipment according to 2.8.1 agreed-upon standards to achieve better pricing, less administrative overhead, faster processing of requests, better support, less costly maintenance, and a better ability to train on and provide assistance with technologies purchased. While the purchase of non-standard technology components is not prohibited, such requests should be minimized as much as reasonably possible. The purchase of non-standard technology components must be justified by the existence of special circumstances or business purpose and be approved by the Division Commander and Communications and Technology Bureau Chief, or if the purchaser is a Division Commander or Assistant Chief, the Fire Chief will approve. If the purchaser is the Fire Chief, approval will be made by the Unified Fire Authority (UFA) Board Chair, or in the absence of the Chair, the Vice Chair. The user of a non-standard technology component must also document the source of support for the non-standard component before purchase is approved.

To maintain standardization and to ensure that all communications technology purchases are included in UFA maintenance agreements and asset tracking, all IT software or equipment with individual cost greater than \$200 and/or having memory (e.g. cellular phones, radios, tablets, computers, etc.) must be purchased through, and approved by, the Communications and Technology Bureau Chief or designee. Exceptions to this will require approval from the Communications and Technology Bureau Chief as well as the appropriate supervisor (e.g. Division Commander for individuals below that rank, the Fire Chief for Division Commanders or Deputy Chief and the UFA Board Chair, or in the absence of the Chair, the Vice Chair for the Fire Chief)

# 3. Emergency Acquisitions

In case of an actual emergency, the Fire Chief or designee may purchase directly any services, supplies and equipment whose immediate procurement is essential to prevent any delays in the work of UFA that may vitally affect life, health, safety or welfare of the public. On a monthly basis, the Fire Chief shall provide the Board with a brief summary of the circumstances of the emergency, and, if requested by the Board, a full written report of the circumstances of the emergency.

### 4. Conditions of Acceptance

Approved by UFA Board: April 18, 2017	
Policy distributed April 27, 2017	

# UNIFIED FIRE AUTHORITY Rules, Policies and Procedures Volume I UFA Board Administrative Code of Policies and Procedures Code of Policies and Procedures UNIFIED FIRE AUTHORITY Chapter 4 Financial Financial Section 7 Purchasing of Services, Supplies, and Equipment

- 4.1 UFA reserves the right to reject any and all responses or bids. No bidder or responder shall have any right, legal or equitable, or claim against UFA for any expense or cost incurred by the bidder in the preparation or submission of bidder's bid or proposal, which is rejected, regardless of the reasons for the rejection.
- 4.2 UFA expressly reserves the right to waive minor or slight irregularities in a bid or proposal which in the judgment of the Fire Chief or designee are in the best interest of UFA. The decision of the Fire Chief or designee on irregularities on a bid shall be final and conclusive and shall not create any right to bidders or respondents. Further, UFA reserves the right to amend, modify or waive any request for a request for proposal or invitation for bids.
- 4.3 Except as otherwise provided herein, services, supplies and equipment shall be obtained from the lowest responsive and responsible bidder. In determining the lowest responsive and responsible bidder, UFA may consider, in addition to price:
  - 4.3.1 the ability, capacity and skill of the bidder to perform the service required;
  - 4.3.2 whether the bidder can perform the contract or provide his services promptly, or within the time specified without delay or interference;
  - 4.3.3 the character, integrity, reputation, judgment, experience and efficiency of the bidder;
  - 4.3.4 the quality and performance of previous services by the bidder;
  - 4.3.5 previous and existing compliance by the bidder with all applicable laws, ordinances, regulations and rules of the Federal, State, County and Municipal governments that may be applicable to its operations;
  - 4.3.6 sufficiency of the financial resources of the bidder to perform the contract or provide the services;
  - 4.3.7 quality, availability and adaptability of the supplies or contractual services to the particular use required;
  - 4.3.8 the ability of the bidder to provide future maintenance and service;
  - 4.3.9 the number and scope of conditions attached to the bid or price quotation;

Approved by UFA Board: April 18, 2017	
Policy distributed April 27, 2017	

UNIFIED FIRE AUTHORITY Rules, Policies and Procedures		
Volume I  UFA Board Administrative  Code of Policies and  Procedures	Chapter 4 Financial	Section 7 Purchasing of Services, Supplies, and Equipment

- 4.3.10 such other factors as the Fire Chief or designee shall determine, including inventory, mechanic's expertise and ease of maintenance; and
- 4.3.11 the value provided to UFA.

### 5. Blanket Purchase Orders

The Fire Chief or designee is authorized to arrange with suppliers blanket purchase orders which authorize continuing charges against UFA. Such purchase orders shall be reviewed and renewed at least once each fiscal year. The Fire Chief or designee shall, in advance of any transaction negotiated upon such blanket purchase order, notify the merchant or supplier of the specific UFA employee authorized to take delivery and sign the purchase order. No billing against UFA shall be valid as applied against the purchase order unless the person taking delivery was authorized to do so and the supplier can provide UFA with a signature and printed name of that person.

# **6.** Payment of Routine Expenditures

The Fire Chief or designee is authorized to approve payments for routine expenditures such as utility bills, leases, and payroll related expenses, provided that such expenditures are referenced in the then approved budget, that the funds are available for such expenditures, and that sufficient documentation is provided concerning such expenditures. The Fire Chief or designee is authorized to approve payments for supplies, materials and payments on approved contracts, provided that such expenditures are referenced in the then approved budget, that the funds are available for such expenditures, and that sufficient documentation is provided concerning such expenditures.

6.1 All invoices received where no discrepancies exist between the invoice and the underlying contract or quotation shall be timely paid. Invoices where discrepancies exist shall be paid as to all undisputed amounts with disputed amounts reconciled as soon as possible.

# 7. Payment of Payroll Obligations

The Fire Chief or designee is authorized to approve payroll checks or disbursements, if they are prepared in accordance with a salary schedule established by the Board.

#### 8. Protest

Persons, who are aggrieved over an invitation for bids or a request for proposals, may file a protest with the Fire Chief.

8.1 A protest in regard to specifications of an invitation for bids or a request for proposals shall be submitted, in writing, prior to opening of bids or proposals. All other protests

Approved by UFA Board: April 18, 2017 Policy distributed April 27, 2017	Page 8 of 10
--	--------------

# UNIFIED FIRE AUTHORITY Rules, Policies and Procedures Volume I UFA Board Administrative Code of Policies and Procedures Code of Policies and Procedures UNIFIED FIRE AUTHORITY Chapter 4 Financial Financial Section 7 Purchasing of Services, Supplies, and Equipment

shall be submitted, in writing, within five working days after the aggrieved person knows or should have known that it was UFA's intent to award the bid or contract.

- 8.2 If a protest is received before the award, UFA shall not proceed further in its attempt to acquire the services, supplies and equipment until the protest is either withdrawn or approved for award by the Fire Chief. The Fire Chief, may, however, make a written determination that the award of contract, without delay, is necessary to protect the interest of UFA.
- 8.3 Protests must specifically state the facts which constitute error in the award and the desired remedy.
- 8.4 The Fire Chief, together with the attorney, shall investigate and make a recommendation to the Board. After reviewing the recommendation, the Board will make a decision on the protest.

# 9. Reimbursement Requests

9.1 Request for reimbursement of funds will be in accordance with UFA Policy and Procedure – Reimbursement Request.

#### 10. Claims

- 10.1 Whenever payment is requested from UFA that is not provided for by contract, purchase order, service request, check requisition or other requisition process described in these rules, the payment shall be processed as a claim under this provision.
- 10.2 The Fire Chief or designee shall review all claims for services, supplies and equipment.
- 10.3 After consideration of the recommendation by the attorney, the Fire Chief or designee shall approve the claim if it appears to be just, lawful and properly due and owing. Otherwise, the Fire Chief or designee shall disapprove the claim.
- 10.4 All claims for services, supplies and equipment must describe in detail the basis for the claim including the following: names, dates, services, supplies and equipment rendered, and to whom the services, supplies and equipment were furnished.
- 10.5 All claims must be presented to the Fire Chief or designee within one year of the last date that the services, supplies and equipment subject to claim were rendered or

Approved by UFA Board: April 18, 2017 Policy distributed April 27, 2017	Page 9 of 10
--	--------------

UNIFIED FIRE AUTHORITY Rules, Policies and Procedures		
Volume I UFA Board Administrative Code of Policies and Procedures	Chapter 4 Financial	Section 7 Purchasing of Services, Supplies, and Equipment

provided. If the Fire Chief or designee rejects a claim because it is not properly made out, the Fire Chief or designee shall give written notice to the claimant or agent and allow a reasonable time for clarification or further itemization or substantiation. Further time allowed hereunder shall null the one year limitation but shall not exceed thirty (30) days from the date of the Fire Chief's written notice.

Replaces policy dated January 20, 2009

UNIFIED FIRE AUTHORITY Rules, Policies and Procedures		
Volume I UFA Board Administrative Code of Policies and Procedures	Chapter 4 Financial	Section 8 Fund Balance Reporting

#### **PURPOSE:**

To establish the rules governing the classification and reporting of fund balance in accordance with GASB Statement 54.

#### **Definitions:**

# 1. Fund Balance Components

- a. **Nonspendable** This component is *inherently nonspendable* in the current period, including assets that cannot be converted to cash, such as prepaid expenses and inventory; assets that cannot be converted to cash quickly, such as long-term loans receivable; and resources required by legal or contractual requirements to remain intact, such as endowment principal. UFA reports *nonspendable* fund balance for prepaid expenses and inventory balances.
- b. **Restricted** This component is subject to externally enforceable legal restrictions, such as those imposed by bondholders, creditors, grantors, contributors, other governments, and by law through constitutional provisions or enabling legislation.
- c. **Committed** This component is constrained by limitations imposed on the entity by its governing body that remain binding unless removed in the same manner. Commitments of fund balance are required to be in place before the end of the fiscal year (including the amount to be committed).
- d. **Assigned** This component is used to reflect the intended use of resources established by the governing body or its designee.
- e. **Unassigned** This component is the net resources in excess of what is classified in the above categories. The General fund is the only fund reporting positive *unassigned* fund balance.

## 1.0 Budgetary Compliance

The Chief or designee shall require that all fund balance classifications conform to the budget and Board designations.

### 2.0 Fund Balance Requirements

- 2.1 In accordance with Utah Code 10-6-116(4), UFA will retain a minimum General Fund fund balance of 5% of the following year's total budgeted revenues (less beginning appropriated fund balances).
- 2.2 In accordance with Utah Code 10-6-116(2), UFA's unrestricted fund balance will not exceed 18% of the following year's total budgeted General Fund revenue (less beginning appropriated fund balances).

#### 3.0 Expenditure Recognition

- 3.1 When an expenditure is incurred for purposes for which both restricted and unrestricted resources are available, UFA generally uses resources with the highest level of restriction first. Thus, the order in which funds will be spent, when applicable, is the following:
  - 3.1.1 Restricted
  - 3.1.2 Committed
  - 3.1.3 Assigned
  - 3.1.4 Unassigned

Approved by UFA	<b>Board March</b>	15, 2011	L
-----------------	--------------------	----------	---

UNIFIED FIRE AUTHORITY Rules, Policies and Procedures		
Volume I  UFA Board Administrative  Code of Policies and  Procedures	$\begin{array}{c} \text{Chapter 4} \\ Financial \end{array}$	Section 8 Fund Balance Reporting

#### 4.0 Procedures Required to Designate or Reclassify Committed Fund Balance

- 4.1 The UFA Board (the Board) shall designate fund balance as committed through formal resolution as part of the annual budget adoption or amendment process and at such other times as it deems necessary or appropriate. In order for commitments of fund balance to exist for a given fiscal year, the resolution shall be passed prior to the end of the fiscal year.
- 4.2 The Board shall include in the resolution the nature of the commitment and the amount to be committed.
- 4.3 In order to reclassify funds from committed fund balance, the Board shall approve a formal resolution, including the nature of the original commitment and the amount to be reclassified to another fund balance component.

#### 5.0 Procedures Required to Designate or Reclassify Assigned Fund Balance

- 5.1 The Board or the UFA Finance Committee (the Finance Committee) shall designate fund balance as assigned through a passing motion during a meeting in which minutes are recorded.
- 5.2 The Board or the Finance Committee shall include in the motion the nature of the assignment and the amount to be assigned.
- 5.3 An assignment of fund balance can be made after the end of the fiscal year.
- 5.4 In order to reclassify funds from assigned fund balance, the Board or Finance Committee shall pass a motion during a meeting in which minutes are recorded, including the nature of the original assignment and the amount to be reclassified to another fund balance component.

UNIFIED FIRE AUTHORITY Rules, Policies and Procedures		
Volume I UFA Board Administration Code of Policies and Procedures	Chapter 4 Financial	Section 9 Budget Process

#### **REFERENCES:**

UCA §11-13-5 Fiscal Procedures for Interlocal Entities
UFA Policy and Procedure – Management of Public Funds
UFA Policy and Procedure – Fund Balance Reporting

#### **PURPOSE:**

The purpose of this policy is to provide a formal structure, timeline and process for establishing the annual Unified Fire Authority (UFA) budget. It clarifies the roles of the Fire Chief, the Compensation and Benefits Committee, the Finance Committee and the Unified Fire Authority Board (the "Board").

# **DEFINITIONS:** (if applicable)

#### **POLICY:**

UFA is committed to effective management and monitoring of the organization's funds. This will be accomplished by:

- Developing an annual budget for UFA that is approved by the Finance Committee and the Board.
- Monitoring income and expenditure against the budget on a regular basis.
- Reporting to the Finance Committee and/or the Board regularly on the budget position.
- Taking appropriate action when there is a significant variation between projected and actual figures.
- Reviewing and adjusting the budget on a regular basis.

#### **PROCEDURE:**

### 1.0 Developing and approving an annual budget.

- 1.1. At the February board meeting each year, the Fire Chief will submit a budget calendar outlining all applicable budget and tax related dates for Board approval.
- 1.2. Bureau budget requests for the following fiscal year will be submitted to the Fire Chief and Chief Financial Officer no later than March 1st of each year. The budget requests will be in sufficient detail, content and scope to support the request and shall be in the manner and on forms established by the Chief Financial Officer. Each Bureau budget request will be accompanied by documentation supporting the budget request.
- 1.3. Representatives of employee groups will meet with the Fire Chief and the Compensation and Benefits Committee periodically as required throughout the year

Approved by UFA Board: April 18, 2017	Page 1 of 4
Policy distributed: April 27, 2017	

UNIFIED FIRE AUTHORITY Rules, Policies and Procedures		
Volume I  UFA Board Administration  Code of Policies and  Procedures	Chapter 4 Financial	Section 9 Budget Process

to review compensation and benefit changes for the following fiscal year. The Compensation and Benefits Committee and representatives of employee groups will submit recommendations on compensation or benefit changes to the Fire Chief for consideration in the Fire Chief's proposed budget no later than March 15th of each year. Such recommendations may be joint or separate depending on the actions of the Committee.

- 1.4. At a Finance Committee meeting the first week of April each year, the Fire Chief will submit his proposed budget. The budget will specifically identify the Fire Chief's compensation and benefit recommendations and capital facilities or equipment recommendations for the UFA. Proposals for light and heavy fleet expenditures will be based on the departmental fleet replacement plans. Staffing recommendations will be itemized by Bureau or program. The proposed budget will identify budget requests by program and fund and shall include a projection of revenues from all sources.
- 1.5. At a Finance Committee meeting, no later than April 30<sup>th</sup> each year, each Bureau manager will present their budget for review and questions. The Finance Committee will submit its analysis and recommendations regarding the proposed budget to the Board for consideration at the regularly scheduled May Board meeting.
- 1.6. The Board will adopt a tentative UFA budget no later than May 31st. Upon adoption of the tentative budget the Chief Financial Officer will cause notice of the public hearing on the budget to be given as required by law.
- 1.7. A final budget will be formally adopted by resolution approved by the Board no later than June 30th of each year. Upon adoption, the Chief Financial Officer will distribute member assessment sheets for the forthcoming fiscal year to each member. The final budget will be filed with thirty (30) days after adoption with each member and the state auditor.

# 2.0 Monitoring and reporting.

- 2.1 UFA's budget will be monitored continuously by the CFO and Finance Division staff.
- Twice monthly, the CFO and Finance Division will produce a Budget vs. Actuals report to Bureau/Budget Managers.

Approved by UFA Board: April 18, 2017	Page 2 of 4
Policy distributed: April 27, 2017	

UNIFIED FIRE AUTHORITY Rules, Policies and Procedures		
Volume I  UFA Board Administration  Code of Policies and  Procedures	Chapter 4 Financial	Section 9 Budget Process

- 2.2.1 In addition to the Budget vs. Actuals reporting, the Finance Division will provide an Open Purchase Orders report to Bureau/Budget Managers monthly for the purpose of monitoring open purchase orders.
- 2.3 The CFO and Finance Division will produce quarterly reports for the UFA Board.

# 3.0 Budget Amendments

- 3.1 At any time during the fiscal year and after holding the public hearing required by <u>UCA Sec. 11-13-519</u>, the Board may, by resolution, amend the budgets of the various governmental funds to reflect changes in program requirements and available revenues. Amendment of proprietary fund budgets will be subject to the provisions of <u>UCA Sec. 11-13-524</u> and <u>11-13-525</u>.
  - 3.1.1 Types of budget adjustments and the levels at which approval may be granted are listed in **Appendix A**. Transfers between categories in the same Bureau or between Bureaus will be considered a transfer of appropriated balances between accounts in the same fund pursuant to UCA Sec. 11-13-518.
    - 3.1.1.1 The CFO may makes transfers within a Bureau or between Bureaus up to to \$100,000 in emergency situations, in consultation with the members of the Finance Committee to the extent possible. Such transfers will then be evaluated at the next available meeting to the Finance Committee.

#### 4.0 Fund Balance

4.1 Classification and reporting of fund balance will be in accordance with <u>UFA Policy</u> and Procedure – Fund Balance Reporting.

#### 5.0 Review

5.1 This policy and all appendices will be reviewed annually by the UFA Finance Committee.

New policy dated: Finance Committee Approved 4/5/17

Approved by UFA Board: April 18, 2017	Page 3 of 4
Policy distributed: April 27, 2017	

# Appendix A

# TYPES OF BUDGET AMENDMENTS

BUDGET AMENDMENT TYPE	FIRE CHIEF	FINANCE COMMITTEE	UFA BOARD
Increase to budget – (New grants,	None	Recommends to Board	Approves
use of fund balance, etc.)			
Interfund Transfers	None	Recommends to Board	Approves
Transfers Between Categories			
within the Same Bureau:	\$0 -\$25,000	\$25,000.01 - \$100,000	Above
Capital	Allowed.	Finance Committee	\$100,000
General & Administrative	Disclose to	approves.	requires UFA
Operations	Finance	Disclose to UFA Board.	Board
	Committee.		approval.
Long-term Debt	None	Recommends to Board	Approves
Personnel	None	Recommends to Board	Approves
Transfers between Bureau:			
		\$10,000.01 - \$100,000	Above
Same Category	\$0 -\$10,000	Finance Committee	\$100,000
Different Category	Allowed.	approves.	requires UFA
	Disclose to	Disclose to UFA Board	Board approval
	Finance		
	Committee.		

# UNIFIED FIRE AUTHORITY Rules, Policies and Procedures Volume II UFA Operational Policies and Procedures Chapter 2 Finance Finance Acceptance of Checks

#### **DEFINITIONS:**

**Counter check** – a temporary check issued by a bank, generally is missing a check number, account number, and/or payee name, address, etc.

**Return Checks** – any check issued to the UFA for which payment has been refused by the financial institution upon which it was drawn.

**Collection of bad checks** – recovery of funds due the UFA together with applicable fees and costs from the person or persons who issued the returned check.

#### **PURPOSE:**

In order to ensure the integrity of revenue collections, this policy is established to describe the circumstances under which UFA divisions should accept checks and set forth proper procedures with regard to collection of checks returned to any UFA agency.

#### **POLICY:**

- 1.0 UFA will accept checks for payments of user fees and other revenues. Exceptions are as follows:
  - No UFA employee checks of any type should be "cashed" by the UFA.
  - No "two-party" checks will be accepted.
  - No counter checks will be accepted.
  - Checks shall not be accepted in amounts greater than the amount of "purchase" (i.e., the cost of direct goods or services being paid for by the issuer).

# 2.0 Administrative Controls and Procedures

When a check has been accepted but fails to clear the bank, collection procedures should be followed. UFA agencies shall employ whatever means deemed appropriate under the circumstances to prevent the acceptance of bad checks. Recovery of debts due UFA, including returned checks, is the responsibility of the UFA CFO or designee who may, by mutual agreement delegate certain responsibilities to other offices, agencies, or contractors. The following procedures are hereby adopted as UFA policy.

- 2.1. Except as otherwise provided herein, the CFO or designee shall attempt collection of all returned checks.
- 2.2. Upon notification by a bank that a check is dishonored, CFO or designee will call, email, or mail a Notice of the Returned Check to the debtor.

Approved by Fire Chief Dan Petersen: May 20, 2020 Policy distributed: June 3, 2020	Page 1 of 2

UNIFIED FIRE AUTHORITY Rules, Policies and Procedures			
$egin{array}{c cccc} Volume \ II & Chapter \ 2 & Section \ 3 \ UFA \ Operational \ Policies & Finance & Acceptance \ of \ \end{array}$			
and Procedures  Checks			

- 2.2.1. The maximum service charge permitted by law may be assessed on each dishonored check and included in the total amount due reflected in the Notice of Returned Check.
- 2.3. If the debtor fails to respond within 15 days of first notification, CFO or designee will mail a Final Notice of Returned Check informing the debtor of legal follow-up.
  - 2.3.1. The maximum collection cost permitted by law may be assessed on each dishonored check and included in the total amount due reflected in the Second Notice of Returned Check.
- 2.4. If there is no response within 15 days following the mailing of the Final Notice, the returned check, together with copies of related correspondence shall be turned over to the UFA Attorney for legal action.
- 2.5. At the discretion of the UFA Attorney, a Summons and Complaint shall be filed with the Clerk of the Court.
- 2.6. CFO or designee shall notify each division having returned checks.
- 2.7. Service Charges and collection costs may be waived in circumstances beyond the payer's control, including bank error, stolen checks, forgeries, and similar circumstances if requested in writing by the payer, and supported by adequate evidential matter. Service charges, collection costs, court costs, attorney's fees, damages, and any other related costs may be written-off at the direction of the UFA Attorney.
- 2.8. Entries to write-off uncollectible returned checks shall be prepared by CFO or designee only after completion of these procedures.
- 2.9. The Attorney may contract with a collection agency for the collection of bad checks.

# 3.0 Exceptions to the policy

3.1 Exceptions shall be considered on a case-by-case basis by the Chief Financial Officer.

Replaces policy dated July 1, 2004

Approved by Fire Chief Dan Petersen: May 20, 2020	
Policy distributed: June 3, 2020	

UNIFIED FIRE AUTHORITY Rules, Policies and Procedures				
Volume II Chapter 2 Section 6 UFA Operational Policies Finance Fee Refunds and Procedures				

#### **PURPOSE:**

To establish a policy on the refund of permit, license, inspection and other service fees which may compensate the UFA for its administrative expense in the event the fee is refunded.

#### **POLICY:**

It is the general policy of UFA to refund any permit, license, inspection or other service fee at the request of the payer, if a service was not provided or if the reason for the refund is the fault of the UFA, unless the rules governing the refund are otherwise provided by law.

#### 1.0 Refunds for Course Fees

Fees for classes may be partially refunded based on the portion of the class attended and supplies distributed, less any non-refundable deposit paid. Partial refund available will be calculated based on the schedule provided by the Division Chief over the course. Eligible refunds will be paid to the original payer(s) by check or credit card.

# 2.0 Crediting of Monies Withheld

Monies withheld from refunds will be credited to the revenues of the department or division concerned.

Replaces policy dated July 1, 2004

	TIED FIRE AUTHORI s, Policies and Procedure	
Volume II  UFA Operational Policies  and Procedures	Chapter 2 Finance	Section 8 Surplus Property Disposition

#### **PURPOSE:**

This policy describes the procedures and financial requirements for the authorized surplus property disposition of Unified Fire Authority's (UFA) personal property.

#### Reference

This policy shall apply to all dispositions of UFA personal property. This policy is applicable regardless or original purchase price, current fair market value (actual or estimated), accounting classification, or method of acquisition.

All dispositions shall comply with the "Uniform Fiscal Procedures Act" and generally accepted accounting principles as required by the "State Uniform Accounting Manual."

This policy shall apply to personal property only.

#### **Definitions**

- 1. **Purchasing Agent** The UFA employee responsible for UFA Purchasing and the disposition of surplus UFA personal property.
- 2. **UFA Division** Any division whose operations are funded by the Unified Fire Authority.
- 3. **Property** Any tangible supplies, materials, or equipment overtime which the UFA has acquired title by means of purchase, donation, grant, exchange, or any other lawful means of acquisition.
- 4. **Personal Property** All property that is not considered real property. All UFA personal property shall be subject to these provisions, regardless of the means of acquisition.
- 5. **Real Property** Land, and buildings or structures, permanently affixed thereto.
- 6. **Surplus Property** Personal property that is no longer needed by a UFA division for the performance of its duties.
- 7. **Scrap** Personal Property for which there is no residual value beyond the value of its material content.
- 8. **UFA Property Surplus Form (UFA-S Form)** UFA Form that is used to record the disposition of personal property.
- 9. **Surplus Sale** A method of disposing of surplus personal property which is needed by any UFA division desiring to dispose of assets. Such disposal may take the form of a sealed bid sale, a public auction, a public sale, a negotiated sale, trade-ins, returns to

Revision Date: September 2, 2007 Page 1 of 7 Michael H.
---

	TIED FIRE AUTHORI	
Rule	es, Policies and Procedure	es
Volume II	Chapter 2	Section 8
UFA Operational Policies	Finance	Surplus Property
and Procedures		Disposition

vendor/supplier, donations under the UTAH Interlocal Cooperation Act, selling as scrap, advertising for sale, destruction or sale through a nationally recognized auction site.

10. **CFO or designee** – The UFA personnel with the responsibility to maintain the fixed asset records for individual personal property items with an original cost of \$5,000 or more.

### 1.0 Accountability

- 1.1. The purchasing agent is, by UFA policy, responsible for the disposition of surplus UFA property, unless otherwise specified by ordinance.
- 1.2. All property dispositions that involve a sale of surplus UFA property require prior authorization in compliance with UFA policies.

Any individual property valued at \$5,000 or more must have the approval of the Fire Chief before disposition.

#### 2.0 General Conditions

- 2.1. When personal property is disposed of by sale, the Purchasing Agent will maintain a record of the sale. Copies of the completed UFA-S Form will be maintained on file.
  - 2.1.1. The UFA-S Form serves as the initiating document, and must be used to document all surplus property transactions.

#### 3. Condition of Property

- 3.1. All surplus, obsolete or unusable personal property, regardless of its physical condition, shall be disposed of in accordance with these provisions.
  - 3.1.1. In order for any item to be disposed of as scrap, the Purchasing Agent or designee, CFO or designee, and the responsible UFA division must unanimously agree that it meets the definition of scrap prior to disposal.
- 3.2. Departments shall not surplus used consumables, such as ink cartridges, typewriter ribbons, correction ribbons, etc. Such items may be discarded after use.

Computer and other electronic equipment will first have the hard drive or other memory erased, if possible. If this is not possible, the hard drive or memory will be removed and destroyed.

Revision Date. September 2, 2007   Fage 2 of 7   Michael H. Jensen, Fire Uniel	Revision Date: September 2, 2007	Page 2 of 7	Michael H. Jensen, Fire Chief
--	----------------------------------	-------------	-------------------------------

	TIED FIRE AUTHORI es, Policies and Procedure	
Volume II UFA Operational Policies	Chapter 2 <i>Finance</i>	Section 8 Surplus Property
and Procedures	1 brownee	Disposition

- 3.3. Surplus vehicles should, to the extent possible, be sent to the warehouse in good marketable condition. They should be complete, i.e. they should have four tires, a working battery, and they should be clean inside and out, since the condition of this type of property will significantly affect its resale value.
- 3.4. All property that is surplused should be sent to the warehouse in good, marketable condition.
- 3.5. Hazardous materials such as insecticides, solvents, medical wastes, computer components, batteries, cell phones, paints, combustibles and any other toxic or hazardous items are not to be surplused. When divisions need to disposing of hazardous items, they are to contact the Health Department for guidance.

# 4.0 Conveyance of Surplus Personal Property for Consideration other than Monetary.

- 4.1 Personal property that has no further use by any UFA divisions may be conveyed to another entity if there is fair and adequate consideration given by the non-UFA division.
  - 4.1.1 Consideration must be defined as a service provided to the UFA and its citizens, responsibility equivalent to the fair market value of the property.
- 4.2 Non-profit organizations, associations and governmental entities are allowed to request the equipment after UFA divisions have had an opportunity to receive the property and before the assets are put up for sale or auction to the general public.
- 4.3 The personal property conveyance will be made on a first come basis after being declared surplus by the Fire Chief.
- 4.4 The receiving non-UFA organization must provide services within UFA and to UFA citizens, which are consistent with the public goals and services of UFA. That service is what the UFA might otherwise perform or be required to perform. The receiving agency is responsible to define in writing the service it will provide to the UFA or its citizens, in consideration of the personal property.

# 5.0 Disposition of Surplus Property by UFA Divisions

- 5.1 UFA Property Surplus Form (UFA-S) is to be completed for all dispositions.
- 5.2 If sufficient information is not provided, the asset(s) cannot be identified and it is not possible to update the fixed asset accounting records. In that case, faxed assets will remain on the division's fixed asset records, even though the particular fixed asset(s) have already been transferred or sold.

	Revision Date: September 2, 2007	Page 3 of 7	Michael H. Jensen, Fire Chief
--	----------------------------------	-------------	-------------------------------

UNII	TIED FIRE AUTHORI	TY
Rule	es, Policies and Procedure	es
Volume II	Chapter 2	Section 8
UFA Operational Policies	Finance	Surplus Property
$and\ Procedures$		Disposition

- 5.3 Disposition of personal property already sold, or destroyed but remaining on divisions' fixed asset records.
  - 5.3.1 Sometimes personal property remains on the divisions' fixed asset records even though the particular asset(s) have already been sold, or destroyed, or the UFA's may have been prepared but not processed, or the personal property may have been destroyed, or it cannot be located after thorough research and inventorying has been performed.
  - 5.3.2 In the above kinds of situations, a completed UFA-S Form, listing items to be written off from the fixed asset records, is to be submitted for approval to the Fire Chief. A description of the circumstances explaining why the personal property is to be written off, and a description of the steps taken to locate the missing property should be attached. Prior to submission to the Fire Chief, the list of items to be written off should be reviewed by the CFO or designee and then submitted to the purchasing agent.
- 5.4 Disposition of personal property acquired with grant funds
  - 5.4.1 Many grants place restrictions on the disposal of personal property acquired with grant funds. Personal property acquired with grant funds must be disposed of in accordance with grant requirements.

#### 6.0 Conduct of Sales

- 6.1 All sales will be conducted under the delegated authority of the Purchasing Agent. Sales will be conducted in an open manner consisted with good business practice, and generally accepted accounting principles.
- 6.2 The Fire Chief, will approve all sales of surplus property. (Generally speaking, the Fire Chief must give prior approval to the method of sale, as well as final approval to consummate the sale).
- 6.3 The Purchasing Agent will provide the CFO or designee with a final approved list of items sold, including: Fixed Asset Property Number, Description, Serial Number if applicable, Sales Price, and Disposal Date.
- 6.4 The Purchasing Agent will provide the CFO or designee with a final, approved list of items scrapped or otherwise discarded as per instructions by the Fire Chief. This list will include Fixed Asset Property Number, Description, Serial Number if applicable, Sales Price, and Disposal Date.

	Revision Date: September 2, 2007	Page 4 of 7	Michael H. Jensen, Fire Chief
--	----------------------------------	-------------	-------------------------------

	TIED FIRE AUTHORI	
Rule	es, Policies and Procedure	es
Volume II	Chapter 2	Section 8
UFA Operational Policies	Finance	Surplus Property
and Procedures		Disposition

- 6.5 Surplus property may be sold, including recyclable or reclaimed materials, without a competitive process if UFA determines that a sale will result in increased net revenue and the following conditions are compiled with:
  - 6.5.1 When the current market value per item is deemed to be less than \$5,000 UFA may establish a selling price, schedule and advertise a sale date, and sell to the first qualified buyer meeting the sale terms.
  - 6.5.2 When the current market value per item is more than \$5,000 but less then \$25,000 UFA may establish a selling price, schedule and advertise a sale date, and sell to the first qualified buyer meeting the sale terms upon approval by the Fire Chief.
  - 6.5.3 When the current value per item is deemed to exceed \$25,000 the surplus property will be offered for written competitive bid and be advertised, or be offered for sale at public auction. If no bids are received or if a determination is made that the market value of the property exceeds the offer of the highest responsible bidder, all bids may be rejected.
- 6.6 All sales will be considered final, with no guarantees or warranties of any kind as to the actual condition or function of the equipment sold. All applicable fees and taxes must be paid at time of sale. All surplus property shall be sold "As-Is, Where-Is". It shall be the responsibility of the buyer to provide all services necessary to de-install, package, remove, and transport the equipment, at buyers' expense, and in a timely manner prescribed by UFA.

#### 6.7 Methods of Payment

- 6.7.1 All property purchased at a surplus sale will be promptly paid for by cash or by check, in compliance with the requirements of *UFA Rules, Policies and Procedures Volume I, Chapter 4, Section 1 Management of Public Funds*, and in compliance with UFA *Rules, Policies and Procedures Volume II, Chapter 2, Section 3 Acceptance of Personal Checks*. All purchases of surplus UFA vehicles shall be by cash, certified funds, or trade-ins.
- 6.7.2 The means of payment at any given sale may be made more restrictive, in the interest of the UFA.
- 6.7.3 The Purchasing Agent will provide a detailed list to the CFO or designee of amounts received in cash and checks.

	Revision Date: September 2, 2007	Page 5 of 7	Michael H. Jensen, Fire Chief
--	----------------------------------	-------------	-------------------------------

P	<u> </u>	TIED FIRE AUTHORS s, Policies and Procedur	
F	Volume II UFA Operational Policies	Chapter 2 Finance	Section 8 Surplus Property
	and Procedures	Finance	Disposition

- 6.7.4 All cash receipts will be deposited with CFO or designee, in accordance with current *UFA Rules, Policies, and Procedures Volume 1, Chapter 4, Section 1 Management of Public Funds* Management.
- 6.8 When large sums of cash are likely to be received at a give sale, appropriate security measures will be instituted.
- 6.9 All property sold through UFA surplus will be properly receipted, showing the sale date, purchaser, description of property sold, and the consideration received by the UFA.
- 6.10 There will be no extension of credit in the sale of surplus property at any time, or to any person, employee, or agency.
- 6.11 No property will be released to any buyer at any surplus property sale, regardless of the type of sale, until UFA has received the agreed upon consideration, in the form of cash or check, or other consideration.

#### 6.12 Negotiated sales

I

- 6.12.1 The UFA will give due consideration to any offer to purchase surplus property made by a potential buyer. Such an offer may be tendered at any time other then in response to a sealed bid solicitation, or an auction.
- 6.12.2 Such offers, however, will normally be for equipment of a relatively specialized nature, which the general public would not ordinarily purchase.
- 6.12.3 The Fire Chief must approve such purchases in advance, and the offer must represent a full and fair market value for the equipment.
- 6.12.4 The decision as to which items may be sold by negotiated sale is the sole province of the UFA Purchasing Agent, subject to the approval of the Fire Chief.
- 6.13 In any instance where UFA property is to be disposed of by trading it in on the purchase of new equipment, the trade-in will be treated as any other disposition of property, and a UFA-S Form will be initiated, signed, and the original copy forwarded to the CFO or designee. This will ensure proper accountability.
- 6.14 In most cases surplus property will not be deemed to scrap unless all efforts to dispose of it otherwise are unsuccessful.
- 6.15 Participation of UFA employees in property sale

UNIFIED FIRE AUTHORITY Rules, Policies and Procedures			
Volume II Chapter 2 Section 8  UFA Operational Policies Finance Surplus Property and Procedures Disposition			

- 6.15.1 UFA employees shall be permitted to participate in the purchase of UFA surplus personal property, only in the same manner as the public-at-large, except that no UFA employee shall be given any consideration or privilege in any such sale that might be construed as giving him or her an advantage in obtaining any surplus property.
- 6.15.2 The Purchasing Agent shall be prohibited from participating in sealing bid sales, and shall be permitted to participate in public sales only after the public-at-large shall have been extended sufficient opportunity to have first choice of the property.

# 7. Exception to Policy

7.1 There shall be no exceptions to this policy, except as may be granted by the UFA Fire Chief in accordance with applicable UFA policies.

#### 

#### **REFERENCE:**

**UFA Policy and Procedure - Definitions** 

UFA Policy and Procedure – Overtime and Compensatory Time

UFA Policy and Procedure - Staff Vehicle Assignment and Use

UFA Policy and Procedure - Discipline

UFA Policy and Procedure – Purchasing Card Policy

UFA Policy and Procedure – Purchasing of Meals

UFA Mileage Reimbursement Form

**UFA Travel Request Form** 

UFA Travel Return and Reimbursement Form

**GSA Per Diem** 

#### **DEFINITIONS:**

*ACH* - Automated Clearing House (ACH) is an electronic network for financial transactions in the United States. ACH processes large volumes of credit and debit transactions in batches. ACH credit transfers include direct deposit, payroll and vendor payments.

Authorized Travel Approver ("Approver") – The person designated to approve travel by a Unified Fire Authority (UFA) employee. If the employee is a Battalion Chief, /Division Supervisor or less in rank, the Approver will be the Section Chief. If the employee is a Section Chief, the Approver will be the Fire Chief. If the traveler is the Fire Chief, the Approver will be the UFA Board Chair, or in the absence of the Chair, the Vice Chair. It will be the responsibility of the Approver to ensure that travel is necessary and appropriate to the business and mission of UFA.

Travel Coordinator/Auditor ("Coordinator") – The person responsible for coordinating the travel requirements of UFA employees. This includes but is not limited to scheduling of flights, arranging hotel accommodations, evaluating the need for rental cars, procuring necessary documentation and managing return travel reimbursement. This person is also responsible for auditing travel records and ensuring that travel expenses are efficient and necessary.

#### **PURPOSE:**

The intent of the policy is to ensure that individuals traveling on Unified Fire Authority (UFA) business do not receive pecuniary benefit from travel reimbursement and do not expend personal funds that are not reimbursed. As funds to support travel are limited, it is necessary that clear and unambiguous reimbursement and expenditure guidelines be in place before funds are committed or expenses incurred. It is also critical that all individuals traveling on UFA business understand the compliance requirements established by the Internal Revenue Service and other oversight agencies. This policy applies to travel for business that exceeds twelve hours.

Approved by Fire Chief Dan Petersen: May 4, 2020	
Policy distributed: May 6, 2020	Page 1 of 13
Policy Updated: October 13, 2020	

UNIFIED FIRE AUTHORITY Rules, Policies and Procedures				
UFA Operat	Volume II Chapter 2 Section 10 UFA Operational Policies Finance Business Travel and Procedures			

#### **POLICY:**

It is the policy of UFA to pay for all reasonable expenses incurred for travel for the purpose of conducting UFA business. The General Services Administration (GSA) Per Diem rates for meals and incidental expenses will serve as the basis by which UFA advances funding for anticipated expenses incurred for travel. **All travel by UFA employees shall be coordinated through the UFA Coordinator**. Questions regarding the business purpose or reasonableness of a travel request or a reimbursement request will immediately be brought to the attention of the Fire Chief for resolution. Employees who have been issued a UFA Purchasing Card are to use the card as their primary form of payment.

#### 1.0 Travel Authorization and General Provisions

- 1.1 Employees traveling must have authorization from the Approver in accordance with this policy. Travel arrangements (e.g. hotel, airline and rental car reservations) will be made when the Approver approves the request and the Coordinator receives the completed and signed Travel Request Form detailing the justification for the travel. The Approver is responsible for ensuring that travel is appropriate, reasonable and necessary to the mission, responsibilities, or duties of UFA. Under no circumstances may an individual approve his or her own Travel Request Form. A Travel Request Form must be completed with all known applicable costs as soon as the information is available. If possible, the form should be submitted no later than 30 days prior to the travel date. If the Coordinator has questions as to the reasonableness of the travel request or any of the requested travel accommodations, he/she shall bring to the attention of the Fire Chief, or his designee, for resolution. Adjustments to the travel request will be explained on the Travel Request Form and communicated to the traveling employee by the Coordinator.
  - 1.1.1 Travel requests will generally be reviewed and accepted or denied by the Approver within ten calendar days.
- 1.2 After the Travel Request Form is completed, signed and approved, the form will be forwarded to the Coordinator who will assign the current GSA Per Diem rates for meals and incidental expenses and calculate the advance due to the traveler in accordance with paragraph 4.0. The Finance Division will issue an ACH to deposit the travelers per diem into their designated payroll account. The travel advance is calculated based on the GSA Per Diem rate per day as identified on the General Service Administration travel web site. (http://www.gsa.gov/portal/content/104877)
  - 1.2.1 The only exemptions to an ACH deposit of per diem should be for non-UFA employees, as described in paragraph 1.4.

Approved by Fire Chief Dan Petersen: May 4, 2020	
Policy distributed: May 6, 2020	Page 2 of 13
Policy Updated: October 13, 2020	

#### 

- 1.2.1.1 When a per diem check is approved, authorized individuals will sign for their per diem check or they may designate a responsible party to sign for the check by emailing the Coordinator.
- 1.3 Companions may travel with a UFA employee or authorized individual with pre-approval by the Approver. However, any increase in travel expenses associated with travel for companions, will not be covered by UFA. For example, companions may stay in a hotel room (see paragraph 3.2) paid for by UFA or ride in an approved rental car covered by UFA (see paragraph 6.1), but UFA will not cover transportation costs for companions or upgrades to, or increased costs for, hotel rooms or rental cars for companions. When completing the Travel Request Form employees must designate if traveling with family.
- 1.4 The Fire Chief or designee may authorize travel that is appropriate, reasonable and necessary to the mission, responsibilities, or duties of UFA for individuals who are **not** employees of Unified Fire Authority. The individual's travel arrangements (e.g. hotel, airline and rental car reservations) will be arranged by the Coordinator, once the Fire Chief or designee receives and approves a Travel Request Form, unless 1.4.2 applies. The form should be submitted 30 days prior to the travel date. For this type of approved travel, the Finance Division will either generate a per diem check or reimburse the traveler upon return.
  - 1.4.1 Non-employees will receive per diem similar to UFA employees, as described in paragraph 4.0.
  - 1.4.2 If a contracted non-employee is traveling, UFA will either negotiate travel expenses as part of the contract or provide reimbursement for reasonable travel expenses as part of the contract for their services.
- 1.5 Approval must be given by the Fire Chief or designee before allowing UFA vendors to pay for any expense associated with employee travel and such travel must be arranged in accordance with paragraph 10.0 of this policy.
- 1.6 If an employee's travel plans change after initial approval, the employee is required to notify the Coordinator and his or her Approver in writing of any change along with the associated cost. The Approver will acknowledge the travel change in writing. Any change in a non-employee's travel plans must be approved by the Fire Chief or designee along with providing documentation of any change in associated cost. Contracted non-employee travel changes will similarly require the approval of the Fire Chief or designee and related documentation, as provided for in this policy.

#### 2.0 Transportation

Approved by Fire Chief Dan Petersen: May 4, 2020	
Policy distributed: May 6, 2020	Page 3 of 13
Policy Updated: October 13, 2020	

UNIFIED FIRE AUTHORITY Rules, Policies and Procedures			
Volume II Chapter 2 Section 10 UFA Operational Policies Finance Business Travel and Procedures			

#### 2.1 Air

- 2.1.1 UFA generally will purchase only coach-class tickets aboard a regularly scheduled commercial carrier for both domestic and international flights. The Coordinator will take into account all circumstances, including medical or safety considerations of the traveler, when booking airfare, to provide the most efficient and cost-effective use of travel funds. All tickets or expenses associated with air travel should be paid for by using a UFA Purchasing Card. A personal credit card may be used in an emergency, with documentation as to why the UFA Purchasing Card could not be used provided with any request for reimbursement. Non-stop flights, while at times, more expensive, may be justified if alternative flights impose other costs than airfare, or require such circuitous routing that it is inconvenient for the Traveler. When this occurs, the Coordinator will find the most economical option available and document this on the Travel Request Form. Travelers who choose to upgrade to business, comfort class, or first class may do so by paying the difference with personal funds. In such circumstances the cost of a coach ticket (with all available discounts applied) for the same trip should be determined; that documentation should be included with the Travel Request Form. Unless it is impossible to do so, advanced-purchase-discount tickets should be purchased. In each case, every effort must be made to obtain a reasonable fare. If a ticket must be changed or cancelled due to a business need, or a personal matter that requires a change in plans, such as a death in the family, or change in travel approval status, the Approver shall be notified in accordance with paragraph 1.6 and the Coordinator shall also be notified. Travelers are encouraged to book unused tickets whenever possible.
- 2.1.2 Employees may retain for personal use promotional items, including frequent flyer miles, received during the course of an official business trip if such items are obtained under the same conditions as those offered to the general public at no additional cost to the UFA. UFA shall not be liable for any loss of benefit (e.g. frequent flyer number not used in association with booking) by employee.

#### 2.2 UFA Vehicles and Privately-Owned Vehicles

2.2.1 Only when out of state travel by vehicle is the same price as, or less than, the overall cost of air travel (e.g. ticket, luggage fees, parking, vehicle rental, etc.) as determined by the Coordinator, will travel by vehicle be considered as a possible option.

Approved by Fire Chief Dan Petersen: May 4, 2020	
Policy distributed: May 6, 2020	Page 4 of 13
Policy Updated: October 13, 2020	

UNIFIED FIRE AUTHORITY Rules, Policies and Procedures			
Volume II Chapter 2 Section 10 UFA Operational Policies Finance Business Travel and Procedures			

- 2.2.2.1 The comparison information shall be made part of the overall travel documentation and retained with the Travel Request Form.
- 2.2.2 Employees with assigned take-home vehicles must receive approval from the Approver prior to driving UFA vehicles outside of approved areas in accordance with UFA Policy and Procedure Staff Vehicle Assignment and Use.
- 2.2.3 Generally employees who are not assigned a take-home vehicle will be provided with UFA pool vehicle for travel on UFA business. If a UFA pool vehicle is not available, the use of private vehicles for UFA business may be approved by the Approver prior to departure. When approved to use a private vehicle, the mileage at the prevailing IRS standard mileage reimbursement amount for miles to and from, using the shortest highway route, will be paid once the employee submits the required Mileage Reimbursement Form. The mileage reimbursement rate is intended to cover all operating costs including depreciation, repairs, gasoline, insurance, towage and other similar expenditures.
  - 2.2.3.1 If an employee chooses to drive their personal vehicle in lieu of using an available UFA pool vehicle, the employee will not be reimbursed for mileage as described in paragraph 2.2.3
  - 2.2.3.2 If a UFA Pool Vehicle is not available, and an employee chooses to drive their personal vehicle in lieu of air travel, when the cost of the air travel is determined to be more economical as described in paragraph 2.2.1, he or she will only be reimbursed for the cost of comparable air travel as determined by the Coordinator and will not be reimbursed for mileage as described in paragraph 2.2.3.
- 2.2.4 When two or more employees are traveling to the same destination, for the same time period, carpooling in either UFA take-home or pool vehicles will be required.
  - 2.2.4.1 If an employee chooses to drive their personal vehicle in lieu of carpooling in a UFA vehicle, the employee will not be reimbursed for mileage as described in paragraph 2.2.3

#### 2.3 BUS, BOAT, RAIL

2.3.1 Comparison with all methods of travel shall be a consideration when UFA employees are traveling. A UFA employee may request to travel by rail, bus, or boat, but such travel shall only be approved if the cost is the same price as, or less

Approved by Fire Chief Dan Petersen: May 4, 2020	
Policy distributed: May 6, 2020	Page 5 of 13
Policy Updated: October 13, 2020	

UNIFIED FIRE AUTHORITY Rules, Policies and Procedures			
Volume II Chapter 2 Section 10 UFA Operational Policies and Procedures Finance Business Travel			

than, the overall cost of vehicle travel or air travel (e.g. ticket, luggage fees, parking, etc.) as determined by the Coordinator, depending upon the destination and circumstances. When such travel is approved by the Approver, advanced-purchase-discount tickets should be purchased, and every effort must be made to obtain a reasonable fare. If a ticket must be changed or cancelled due to a documented business need, the Coordinator shall be notified. Travelers are encouraged to book unused tickets whenever possible.

2.3.1.1 If an employee chooses to travel by bus, boat or rail in lieu of air travel or vehicle transportation when the cost of the air travel or vehicle transportation is determined to be more economical as described in paragraph 2.3.1, he or she will only be reimbursed for the cost of comparable travel as determined by the Coordinator and will not be reimbursed for any additional transportation cost.

# 3.0 Lodging

- 3.1 The Coordinator should select modestly priced accommodations and find rates that are in line with the GSA Per Diem rates for lodging (refer to www.gsa.gov). At times, lodging rates will be priced higher than the approved GSA rates. When this occurs, the Coordinator will find the most economical option available and document this on the Travel Request Form. This may include booking a room at the hotel where a conference is being held, in order to reduce other travel related costs or booking a room at a higher priced hotel due to a legitimate safety concern based upon the location of the GSA rate hotel. Advanced rates that are non-refundable should be avoided even if they are the least expensive alternative to avoid the risk of forfeiture in the event of changes in travel plans. For seminars, meetings or other group activity, UFA will only pay for a standard room. All lodging or expenses associated with lodging should be paid for by using a UFA Purchasing Card. A personal credit card may be used in an emergency, with documentation as to why the UFA Purchasing Card could not be used provided with any request for reimbursement. The original receipted hotel, motel, or other bill must substantiate lodging expenses. The bill must specify rate, date(s) of stay, and evidence of payment and must be part of the purchasing card expense reporting (if applicable). Express checkout itemized receipts are acceptable, but the receipt must show the credit card being charged. Credit card slips/receipts alone are not adequate support.
  - 3.1.1 On the final day of travel, if there is not an available return flight (or other means of travel) that will arrive before 10:00 p.m., employees have the option of staying the night with lodging expenses paid for by UFA.

Approved by Fire Chief Dan Petersen: May 4, 2020	
Policy distributed: May 6, 2020	Page 6 of 13
Policy Updated: October 13, 2020	

UNIFIED FIRE AUTHORITY Rules, Policies and Procedures				
UFA Operat	Volume II Chapter 2 Section 10 UFA Operational Policies Finance Business Travel and Procedures			

- 3.1.2 Employees traveling less than 50 miles from their home are not entitled to lodging without a documented business need allowed by the Approver.
- 3.2 A companion traveling with a UFA employee is permitted to stay in lodging provided by UFA. Travelers have the option to upgrade by paying the difference with personal funds. UFA will provide and pay for a standard room only.
- 3.3 If an employee fails to cancel a reservation in a timely fashion, he or she may be held responsible for any cancellation fees. A written explanation for any failure to cancel must be submitted to the Approver.

#### 4.0 Meals Per Diem

4.1 The meal per diem is calculated based on the GSA Per Diem rate per day for the destination city each day, as identified on the General Service Administration travel web site (www.gsa.gov) and is intended to cover gratuities as well. On the day that travel begins, or ends, per diem for meals will be paid in accordance with the tables below. For all other travel days, the employee will be allowed 100% of the applicable rate. The traveler will not need receipts to justify this amount, but UFA will not reimburse for meals in excess of the established GSA Per Diem rate for meals. Per Diem ACH deposits will be calculated by the Coordinator and issued by the Finance Division prior to the employee's departure as explained in paragraph 1.2. Employees whose travel does not exceed twelve hours will not receive a per diem advance, nor are they eligible to request reimbursement for expenses for meals and incidental expenses (with the exception of regular mileage reimbursement requests).

Table 1			
The Day Travel Begins			
00:00 - 07:59	08:00 - 13:59	14:00 - 19:59	20:00 - 23:59
B, L, D	L, D	D	No meals
B = Breakfast, L = Lunch, D = Dinner			

	Table 2	
The Day Travel Ends		
00:00 - 11:59	12:00 - 17:59	18:00 – 23:59
В	B, L	B,L,D
B = Breakfast, L = Lunch, D = Dinner		

4.1.1. If a per diem ACH deposit is not issued before travel, then the per diem amount will be reconciled upon the employee's return.

Approved by Fire Chief Dan Petersen: May 4, 2020	
Policy distributed: May 6, 2020	Page 7 of 13
Policy Updated: October 13, 2020	

UNIFIED FIRE AUTHORITY Rules, Policies and Procedures		
Volume II  UFA Operational Policies  and Procedures	Chapter 2 Finance	Section 10 Business Travel

- 4.1.2. If an employee purchases a meal on his or her UFA assigned Purchasing Card, then the employee must reimburse UFA for the actual amount spent for that meal. This will be done as part of the travel return process.
- 4.1.3 Per Diem will not be provided for a meal when the traveler's itinerary indicates that a meal is being provided by the conference, event or a third-party vendor. In addition, per diem will not be provided for breakfast when that meal is included in the cost of the hotel charge unless responding to a reimbursable event, such as a FEMA US&R deployment, a National Forest Service, BLM or US Fish and Game requested Wildland Response, EMAC, SMAA resource deployment, Statemandated or Federally-mandated EOC activation, or other similar activities.
- 4.1.4 When completing the Travel Request Form, indicate which meals, if any, are being provided as part of the travel and attach appropriate documentation. If a meal is provided for an employee that wasn't anticipated prior to traveling, the employee must reimburse UFA for the actual amount spent for that meal. Or, conversely, if an employee must purchase a meal for an unforeseen circumstance (e.g. the conference-provided meal could not be eaten due to a food allergy) then UFA may reimburse the employee for the actual amount spent. This will be done as part of the travel return process.

# 5.0 Conference Registration

- 5.1 Conference registration, when possible, should be paid by the Coordinator. Employees with an UFA Purchasing Card will use that method of payment. A personal credit card may be used in an emergency, with documentation as to why the UFA Purchasing Card could not be used provided with any request for reimbursement When paying by UFA Purchasing Card or personal credit card, copies of conference registration information shall be forwarded to the Coordinator. A check can also be issued by the Finance Division. The Finance Division will not issue a registration check unless the M.R. includes the registration form with all fees associated with the class/course/event indicated.
  - 5.1.1 Attendees will submit a brief report of the conference proceedings upon their return.

#### 6.0 Car Rental

6.1 UFA will reimburse/pay for a rental car only when there is an approved business justification or when there is no other means of comparable transportation. Economical ground transportation including buses, taxis, transportation network services (e.g. Uber,

Approved by Fire Chief Dan Petersen: May 4, 2020	
Policy distributed: May 6, 2020	Page 8 of 13
Policy Updated: October 13, 2020	

# UNIFIED FIRE AUTHORITY Rules, Policies and Procedures Volume II UFA Operational Policies and Procedures Finance Business Travel Business Travel

Lyft) and shuttle services should be utilized whenever possible. Use of a rental car shall be approved by the Approver in writing and the approval forwarded to the Coordinator. When approved, car rentals are generally expected to be for intermediate or economy size classifications for individual travelers. The Approver may approve larger vehicles or vans when groups of employees are traveling together or there is an approved business justification. Employees traveling within the state of Utah should have all taxes exempted, if possible, from the cost of the car rental. Individual travelers have the option to upgrade to a more expensive classification of rental car by paying the difference with personal funds.

- 6.2 Rental car expenses shall be booked by the UFA Coordinator and any exception requires the written approval of the Approver. Receipts for use of a rental car will be turned in to the Coordinator upon return.
- 6.3 When renting a vehicle, reservations will be made using UFA's existing contract with either Enterprise or Hertz whenever possible as both of those agencies are under state contract and rental costs includes liability and damage insurance.
  - 6.3.1 At a minimum, the Loss or Collision Damage Waiver shall be purchased.
- 6.4 Should a rental car accident occur the employee should immediately contact:
  - The rental car company, in accordance with the rental contract
  - Local authorities, as required
  - On Duty Safety Officer
  - The Section Chief

#### 7.0 Incidental Travel Expenses

- 7.1 Allowable, incidental travel expenses should be paid for by using a P-Card. A personal credit card may be used in an emergency, with documentation as to why the UFA Purchasing Card could not be used provided with any request for reimbursement. Employees traveling should have all taxes exempted from miscellaneous travel expenses when traveling within the state of Utah if possible. If a UFA Purchasing Card is not used, a receipt will be necessary to receive reimbursement. The receipt will be turned into the Coordinator for reimbursement.
  - 7.1.1 Allowed Incidental Travel Expenses for Business Purposes Only
    - Internet or Wi-Fi charges
    - Fuel for rental car (for business purposes and de minimis personal use)
    - Parking fees

Approved by Fire Chief Dan Petersen: May 4, 2020	
Policy distributed: May 6, 2020	Page 9 of 13
Policy Updated: October 13, 2020	

# UNIFIED FIRE AUTHORITY Rules, Policies and Procedures Volume II UFA Operational Policies and Procedures Finance Business Travel and Procedures

- Southwest Airlines Early Bird Check-In (paid in advance by the Coordinator)
- Standard baggage fees
- Taxi, shuttle, bus or other transportation charges
- Toll charges
- Freight or shipping
- 7.1.2 Disallowed Incidental Travel Expenses
  - Airline club membership dues
  - Alcohol
  - Car washes for personal vehicles
  - Child/Elder Care expenses
  - Health club sauna or massage fees
  - In-flight cash bar
  - Personal items
  - Fuel for rental car for personal purposes
  - Hotel Incidental Charges

# 8.0 Compensable Hours of Work During Travel

8.1 When traveling on *required* business for the UFA, time spent traveling is considered "hours worked" for the purpose of compensation. This includes any amount of time the employee was flying, driving, or otherwise being transported. In addition, for any type of travel other than a vehicle, it includes the amount of time spent checking-in or waiting for transportation (up to two hours prior to the stated departure time), any lay-over time spent within an airport and the time after arrival spent claiming luggage and arriving at the employee's hotel or other lodging facility.

Time spent traveling by vehicle, boat, rail or bus will only be approved when it is economical for the UFA; In instances where the employee chose to travel by means that were more costly than comparable air travel (as referenced in paragraphs 2.2 and 2.3) only the time which would have been necessary for comparable air travel (or vehicle travel depending on the circumstances) will be considered "hours worked" for the purpose of compensation.

8.2 If an employee is required to stay extra days to accommodate business travel, he or she will be compensated for the number of hours that constitute the employee's regular workday for any "hold-over" days.

Approved by Fire Chief Dan Petersen: May 4, 2020	
Policy distributed: May 6, 2020	Page 10 of 13
Policy Updated: October 13, 2020	

UNIFIED FIRE AUTHORITY Rules, Policies and Procedures		
Volume II UFA Operational Policies	Chapter 2 Finance	Section 10 Business Travel
and Procedures		

- 8.3 While traveling, time spent participating in seminars, classes or conferences or in meetings for business purposes is considered "hours worked" for the purpose of compensation. This includes breakfast, lunch or dinner meetings where there is a conference-sponsored speaker, or which would be considered working meetings.
- 8.4 Anticipated overtime hours for travel must be approved by the Approver prior to the employee's departure and should be documented on the Travel Request Form.
- 8.5 Employees should report accurate hours worked on their regular timecard once they have returned from travel.

#### 9.0 Travel Return and Reimbursement Process

- 9.1 The UFA Travel Return and Reimbursement Form and the related documentation should be processed within ten (10) days of the traveler's return. Processing means the following: (1) the traveler or their designee **must** complete and submit a completed form, with all appropriate documentation. If the traveler used a UFA Purchasing Card for some of the related transactions, then duplicate copies of the receipts will need to be made in order to complete both the UFA Purchasing Card reconciliation process and the Travel Return Form. (2) It shall be the responsibility of the Approver to review the itemized report form and verify the propriety of each receipt, e.g. to determine the receipt is for the amount claimed, it is an authorized expenditure, it is reasonable in amount and nature, and it does not violate provisions of UFA Rules, Policies or Procedures. (3) signature(s) from the Approver (as indicated on the form) will signify review and acceptance of the itemized report.
- 9.2 Completed Travel Return and Reimbursement form(s) shall be submitted to the Coordinator. If the Coordinator has any questions regarding a reimbursement request, he/she will bring it to the attention of the Fire Chief, or the Chief's designee, for resolution. Reimbursement shall be calculated by the Coordinator and approved and issued by the Finance Division through ACH deposit.
- 9.3 The UFA Purchase Card related documentation should be processed in accordance with UFA Policy and Procedure Purchasing Card Policy.
- 9.4 No travel will be reimbursed in advance of any actual travel incurred or event dates. For example: airfare purchased in advance, conference and registration fees, etc.

# 10.0 Third Party Reimbursed Travel

Approved by Fire Chief Dan Petersen: May 4, 2020	
Policy distributed: May 6, 2020	Page 11 of 13
Policy Updated: October 13, 2020	

UNIFIED FIRE AUTHORITY Rules, Policies and Procedures		
Volume II  UFA Operational Policies  and Procedures	Chapter 2 <i>Finance</i>	Section 10 Business Travel

- 10.1 When a third party is covering all travel expenses (hotel, per diem, transportation, etc.) they will either make the arrangements themselves or have the employee make the arrangements. In these instances, no per diem shall be issued and no reservations shall be made by the Coordinator. A Travel Request Form must still be completed and approved so that UFA can track the travel time for the employee unless he or she are using their own leave (e.g. vacation).
- 10.2 In any instance where an employee receives reimbursement from a third party for only a portion of travel expenses initially covered by UFA, a copy of the reimbursement or other appropriate documentation must be forwarded to the Coordinator if requested. It is the responsibility of the traveler to reimburse UFA for the amount paid by UFA once the travel is completed and within two weeks after the traveler receives reimbursement. If the request for third party reimbursement was not completed correctly or in a timely manner and the request was denied for those reasons, the traveler is still required to reimburse UFA for that portion of travel paid by the UFA funds. If this is not done within sixty days of the date of return, it will be collected from the employee via payroll deduction.
- 10.3 If the reimbursement is anticipated to never occur for reasons beyond the employee's control, the Fire Chief or designee may waive the payroll deduction. If, at any time, the employee actually does receive the reimbursement once it has been waived, he or she is required to pay back the UFA funds.

### 10.4 National Fire Academy/Emergency Management Institute Attendance

- 10.4.1 Employees desiring to attend the National Fire Academy (NFA), or Emergency Management Institute (EMI), must have approval from the appropriate supervisor, and the Fire Chief or designee. Generally, this travel is considered voluntary and is not considered "hours worked". However, if attendance at NFA/EMI courses is required for the employee's current position, then compensation for "hours worked" would be in accordance with paragraph 8.0 and UFA Policy and Procedure Overtime and Compensatory Time.
- 10.4.2 As soon as the employee receives approval from the Academy it will be the employee's responsibility to forward a copy of the acceptance letter to their supervisor, the staffing office and the UFA Coordinator.
- 10.4.3 UFA will only reimburse for a rental car during NFA/EMI classes or events when there is a business justification in accordance with the approval and procedure process outlined in paragraph 6.0.

Approved by Fire Chief Dan Petersen: May 4, 2020	
Policy distributed: May 6, 2020	Page 12 of 13
Policy Updated: October 13, 2020	

# UNIFIED FIRE AUTHORITY Rules, Policies and Procedures Volume II UFA Operational Policies and Procedures Finance Business Travel Business Travel

- 10.4.4 UFA will reimburse for eligible incidental travel expenses during NFA/EMI classes or events when there is a business justification in accordance with the approval and procedure process outlined in paragraph 9.0.
- 10.4.5 For travel days to and from NFA/EMI, employees will be paid per diem in accordance with Table 1. NFA/EMI requires that a meal ticket be purchased when staying at NFA/EMI dorms. This meal ticket will substitute for the meals per diem while attending NFA/EMI. The meal ticket will need to be purchased by the employee, using a personal credit card. The cost of the meal ticket will be added to the employee's per diem and issued by the Finance Division prior to the employee's departure, as explained in paragraph 1.2.
- 10.4.6 If dorms are not available at the time of the travel request, documentation from NFA/EMI must be provided indicating that dorms are full and other lodging arrangements must or will be made. UFA will attempt to pay for those non-dorm lodging days in advance or reimburse the employee upon their return.
- 10.4.7 The NFA/EMI reimburses employees directly for transportation costs and other expenses, in this instance the provisions of paragraph 10.1 and 10.1.1 shall apply.

# 11.0 Foreign Travel

11.1 All foreign travel requires the pre-approval of the UFA Fire Chief and the UFA Board Chair, or in the absence of the Chair, the Vice Chair.

### 12.0 Recovery of Funds/Discipline

- 12.1 UFA reserves the right to seek reimbursement for employee expenditures that are found to be a violation of UFA policies and procedures or inappropriate use of public funds.
- 12.2 Violation of the provisions of this policy may result in discipline, up to and including termination, in accordance with UFA Policy and Procedure Discipline.

Replaces previous policy "Business Travel," dated April 18, 2017

Approved by Fire Chief Dan Petersen: May 4, 2020
Policy distributed: May 6, 2020
Policy Updated: October 13, 2020
Page 13 of 13

# UNIFIED FIRE AUTHORITY Rules, Policies and Procedures Volume II UFA Operational Policies and Procedures Chapter 2 Finance Purchasing Card Policy and Procedures

## **REFERENCE:**

<u>UFA Policy and Procedure – Records Management</u>

UFA Policy and Procedure - Discipline

UFA Policy and Procedure – Authorization & Processing of Certain Payments

UFA Policy and Procedure – Purchasing of Services, Supplies and Equipment

<u>UFA Policy and Procedure – Business Travel</u>

UFA Policy and Procedure – Purchasing of Meals

**UFA Missing Receipt Form** 

UFA Tax Exempt Form for Vendors

## **PURPOSE:**

The Unified Fire Authority (UFA) Purchasing Card Program is established to provide a more efficient and cost-effective method of payment for transactions. This policy establishes standards and guidelines for the procurement of goods and services within UFA with the use of a purchasing card.

#### **DEFINITIONS:**

**Billing Cycle** - Number of days between one statement period (during which statements are finalized) and the next. The statement closing date is the last day of the Billing Cycle for that billing statement.

**Capital Asset -** Individual items having an estimated useful life of more than one year and a cost equal to or greater than \$5,000.

**Cardholder Agreement** – The agreement entered into between the cardholder and the UFA setting forth terms and conditions for use of the purchasing card by the cardholder.

**Payment Agent** –An employee designated by the Fire Chief or Chief Financial Officer (CFO) who assists in the selection and purchase of goods and services by gathering and screening information about products, prices, and suppliers.

**Purchasing Card** – A charge card used for the procurement of goods and services.

**Purchasing Card Approver** – Reviews transactions and approves Cardholder Statements.

**Purchasing Card Holder (Cardholder)** – A UFA designated employee authorized to use a purchasing card to facilitate the purchasing or payment process for goods and services.

**Purchasing Card Program Administrator (Program Administrator)** – An employee designated by the Fire Chief or designee to track, coordinate and administer the authorization and use, as well as the number of UFA purchasing cards. For the purposes of this policy: Chief Financial Officer (CFO), Senior Accountant, and Purchasing Manager.

Approved by UFA Board: April 18, 2017 Policy distributed: April 27, 2017	Page 1 of 9
---	-------------

# UNIFIED FIRE AUTHORITY Rules, Policies and Procedures Volume II UFA Operational Policies and Procedures Chapter 2 Finance Purchasing Card Policy Purchasing Card Policy

**Purchasing Card Reconciler** – Reconciles statements and confirms appropriate assignment of purchases to designated accounts. Responsible for receipt collection and any acquisition related document record keeping.

## 1.0 Policy

The program is NOT intended to avoid or bypass appropriate purchasing or payment procedures, refer to UFA Policy and Procedure – Authorization & Processing of Certain Payments and UFA Policy and Procedure - Purchasing of Services, Supplies and Equipment. Rather, the program compliments the existing processes available. The program is not intended to replace the current travel and per diem program and should not be used for per diem reimbursement expenses. The card is not to be used for personal use.

- 1.1 The program can be used for in-store purchases as well as internet, mail, telephone, fax orders and other UFA Administration approved payments.
- 1.2 Standard Purchasing Card limits will be established as follows:

Tier I \$500 per billing cycle
Tier II \$1,000 per billing cycle
Tier III \$2,500 per billing cycle

- 1.2.1 Custom tiers, with higher dollar amounts per billing cycle, may be assigned by the Fire Chief or designee to designated Payment Agents and shall be consistent with the requirements of UFA Policy and Procedure Purchasing of Services, Supplies, and Equipment.
- 1.3 Cardholders are responsible for:
  - 1.3.1 Compliance with all applicable Rules, Policies and Procedures.
  - 1.3.2 Safekeeping of cards, card numbers and purchasing documentation.
  - 1.3.3 All charges made on the Purchasing Card assigned to them.
  - 1.3.4 Maintaining appropriate documentation for purchases made on the Purchasing Card.
  - 1.3.5 Completing the billing cycle online statement reconciliation.

Approved by UFA Board: April 18, 20	$\mathcal{I}17$
Policy distributed: April 27, 2017	

UNIFIED FIRE AUTHORITY Rules, Policies and Procedures		
Volume II UFA Operational Policies and Procedures	Chapter 2 Finance	Section 11 Purchasing Card Policy

- 1.3.6 Immediately reporting lost or stolen cards and reporting and disputing any fraudulent or improper charges appearing on their billing cycle statement in accordance with 4.0.
- 1.4 Cards may be cancelled for lack of use or failure to comply with this policy on the part of the cardholder.

## 2.0 Proper Card Use/Restrictions

- 2.1 All cards are to be utilized in accordance with current UFA purchasing/financial policies.
- 2.2 Individuals receiving cards must read and understand the cardholder agreement they receive with their cards and the applicable policies and procedures. The cardholder's signature on the Agreement indicates that the cardholder understands the intent of the program and agrees to adhere to the guidelines established for the program.
- 2.3 When the card is received, the cardholder must sign the back of the card and always keep it in a secure place. Although the card is issued in the individual's name, it is the property of UFA and is to be used for UFA purchases as described in this document.
- 2.4 The UFA has been assigned an overall credit limit for the Purchasing Card program. Within that overall credit limit, each card has been assigned an individual credit limit. If over time that limit proves too low to accommodate the purchasing requirements, the limit may be adjusted by contacting the employee's supervisor who will then contact the Division Commander. The Program Administrator can adjust purchasing card limits for card holders. Requests to increase assigned cardholder limits shall be submitted in writing or via email.
  - 2.4.1 An exception to 2.4 would be an emergency situation (e.g.: flooding, earthquake, urban interface fire, etc.) or a deployment such as Wildland, EMAC or US&R. In this instance, a Program Administrator may increase the purchasing limit for an individual without a request being submitted in writing. The Fire Chief or designee shall be notified by the Program Administer of the increase at the earliest opportunity.
    - 2.4.1.1 At the conclusion of a deployment or emergency situation, as described in 2.4.1, the cardholder whose credit limit was increased will contact their supervisor to have a Program Administrator adjust the purchasing card back to the assigned credit limit. The Program Administrator will have the responsibility to make sure the credit limit has been reset.

Approved by UFA Board: April 18, 2017 Policy distributed: April 27, 2017

## UNIFIED FIRE AUTHORITY Rules, Policies and Procedures Volume II UFA Operational Policies and Procedures Chapter 2 Finance Purchasing Card Policy Purchasing Card Policy

- 2.5 Various Merchant Category Code (MCC's) codes have been "blocked" from usage in the program. If the cardholder presents the card to any of these suppliers, the transaction will be declined. Cardholders can utilize the Wells Fargo CEO mobile application or call the Wells Fargo 800 number on the back of the card to determine if the card was declined because of merchant blocking, exceeding the billing cycle credit limit, or any other limit imposed on the card and the appropriate action to take. If the card is declined and should not have been, Wells Fargo will remedy the situation or the cardholder may also contact their supervisor or a Program Administrator for assistance.
- 2.6 Purchases, quotes and bids need to follow UFA Policy and Procedure Purchasing of Services, Supplies, and Equipment.
- 2.7 Payment for services provided on UFA owned or operated facilities must be in accordance Utah law and UFA Policy and Procedure Purchasing of Services, Supplies, and Equipment.
- 2.8 Purchases may not be split to circumvent single purchase limits.
- 2.9 Where a contract exists, UFA contract negotiated pricing for supplies, services and equipment will be adhered to. Questions regarding contract pricing shall be coordinated through the Contract Administrator or designee before any payment is made.
- 2.10 Determine if a vendor charges a fee for the privilege of accepting the card. If the fee exceeds the greater of either 5 percent of the purchase price or \$100.00, payment may need to be completed by another approved process (e.g. check, Purchase Order, ACH, etc.). Generally, fees greater than 5 percent are considered excessive.
  - 2.10.1 In emergency situations, the Division Commander may authorize a purchase with a transaction fee greater than 5 percent or \$100.00 with follow up documentation provided for justification, as soon as practical.
- 2.11 Purchase card credit limits are refreshed on the 1<sup>st</sup> of each month.
- 2.12 Examples of Purchasing Card Use:
  - 2.12.1 In general, Purchasing Cards should be used (where accepted) for the following type of purchases:

Approved by UFA Board: April 18, 2017 Policy distributed: April 27, 2017 Page 4 of 9
--

## UNIFIED FIRE AUTHORITY Rules, Policies and Procedures Volume II Chapter 2 Section 11 UFA Operational Policies Finance Purchasing Card Policy and Procedures 2.12.1.1 Routine purchases, including items available through state contract or local vendors. 2.12.1.2 Food purchases, in accordance with UFA Policy and Procedure – Purchasing of Meals. 2.12.1.3 Subscriptions, books, seminars, training classes, printing, advertising, etc. 2.12.1.4 Miscellaneous pre-approved fleet minor maintenance requirements on UFA owned vehicles. 2.12.1.5 Routine invoice payments with supervisor's approval and notification made to Finance Division. 2.12.2 Examples of what Purchasing Cards should **NOT** be used for include but are not limited to: 2.12.2.1 Purchases of anything considered an inappropriate use of public funds (e.g. alcohol or food purchases not consistent with the UFA Policy and Procedure—Purchasing of Meals). 2.12.2.2 Capital asset(s), with certain exceptions when pre-approved by Finance. 2.12.2.3 Grant purchase(s), with certain exceptions when pre-approved by Finance Division. 2.12.2.4 Items for personal use. 2.12.2.5 Shipments to an employee's home address 2.12.2.6 Cash advances or cash back. 2.12.2.7 ATM cash advances. 2.12.2.8 Gift cards.

2.12.2.8.1 Gift cards will be purchased through the Office of the Fire Chief which shall maintain records regarding the purchase, use and tracking of the gift cards.

Approved by UFA Board: April 18, 2017 Policy distributed: April 27, 2017

Page 5 of 9

UNIFIED FIRE AUTHORITY Rules, Policies and Procedures		
Volume II  UFA Operational Policies  and Procedures	Chapter 2 Finance	Section 11 Purchasing Card Policy

- 2.12.2.9 IT equipment with individual cost greater than \$200 and/or having memory (e.g. cellular phones, tablets, computers).
  - 2.12.2.9.1 IT equipment will be purchased through the IT bureau, which shall maintain records regarding the purchase, use and tracking of the equipment in accordance with UFA Policy and Procedure IT Acceptable Use Policy.
- 2.12.2.10 Transactions over \$5,000 (unless accompanied by documented approval from Division Commander or made by a Payment Agent).
- 2.12.3 Use of Purchasing Cards for travel will be in accordance with UFA Policy and Procedure Business Travel.

## 3.0 Purchasing Card Reconciliation

- 3.1 Cardholders will receive an email from Wells Fargo <a href="CCER@wellsfargo.com">CCER@wellsfargo.com</a> telling them to sign on and reconcile their statement online. Typically, this will occur on or about the first day of the month, depending on holidays (ex. New Year's Day). If you have not received your email by the third day of the month proceed with 3.2.
- 3.2 It is the cardholder's responsibility to immediately sign on and reconcile any purchases made on the card during the statement period.
- 3.3 The cardholder must always obtain an itemized receipt when using the purchasing card consistent with section 6.0. Cardholders will be asked to verify that they are submitting a receipt for each purchase and that all expense coding is correct.
- 3.4 Card holders will have four (4) days to complete the review and make any necessary coding changes. It is highly recommended that cardholders reconcile purchases online soon after a purchase has been made, in order to expedite the reconciliation process.
  - 3.4.1 At the expiration of the 4-day review period, Wells Fargo will lock the cardholder statement and automatically forward it to the cardholder's Approver. Any cardholder accounts that have not been reconciled will be locked by Wells Fargo.
- 3.5 When the reconciliation procedure is complete, the statement will be forwarded to the designated Approver who will have four (4) days to complete the approval process.

## 4.0 Lost, Stolen Cards or Fraud/Improper Transactions

Approved by UFA Board: April 18, 2017 Policy distributed: April 27, 2017	Page 6 of 9
---	-------------

## UNIFIED FIRE AUTHORITY Rules, Policies and Procedures Volume II UFA Operational Policies and Procedures Chapter 2 Finance Purchasing Card Policy Purchasing Card Policy

- 4.1 Because of the controls falling more on the cardholder for a Commercial Card program, there is a responsibility to ensure communication by cardholders in reporting lost/stolen cards to Approvers, Purchasing Agents and/or Wells Fargo immediately to reduce being liable for fraudulent charges. All are capable of assisting with reporting.
- 4.2 As soon as found or made aware of, cardholders shall report lost or stolen cards or fraud/improper transactions to Wells Fargo Bank by calling the number on the back of the card (1-800-932-0036) followed by contacting their designated approver and supervisor. Cardholders will also notify the Finance Division Program Administrators, at the earliest opportunity.
  - 4.2.1 In the cases where card information is stolen and not the card itself, the 60-day reporting window is crucial. As long as it is reported in the 60-day window, the cardholder can be credited back the fraudulent charges once the case/investigation is resolved. Cardholders will take whatever actions are required by Wells Fargo or the UFA to resolve the issue(s) in a timely manner.
- 4.3 Cardholders shall email a Finance Division Program Administer with the details concerning card loss, card theft or fraud transactions as soon as practical.

### 5.0 Sales and Use Tax

- 5.1 UFA is a sales tax exempt organization. Cardholders should make every effort to avoid sales tax charges for purchases made within the state of Utah.
- 5.2 The cardholder may be required by the vendor to provide a <u>tax exempt certificate</u> verifying that the purchase is exempt. UFA Finance Division updates the tax exempt certificate annually.

## 6.0 Receipts

- All transactions made with the purchasing card require a receipt. Receipts shall be itemized, contain a brief description of the item or items purchased, date of transaction, payment amount, and a signature when required.
- After uploading to the cardholder's account, receipts shall be forwarded to the cardholder's designated Reconciler, if applicable.
- 6.3 Original receipts and accompanying procurement documentation shall be stored on

Approved by UFA Board: April 18, 2017 Policy distributed: April 27, 2017	Page 7 of 9

# UNIFIED FIRE AUTHORITY Rules, Policies and Procedures Volume II UFA Operational Policies and Procedures Chapter 2 Finance Purchasing Card Policy and Procedures

site by the purchase cardholder for a period of one year. After one year, the bureau having made the purchase is responsible for storage and retention in accordance with UFA Policy and Procedure – Records Management.

In the <u>RARE</u> instance when a receipt is not available, an original invoice, packing list, printed internet order screen shot or digital picture containing the information required by section 6.1 can be substituted. Every effort should be made to obtain the receipt or other substitute information from the vendor. If these documents are also not available, cardholders shall document the purchase with a <u>UFA Missing Receipt Form</u>. This form states the purpose of the purchase and why the original document is not available. The efforts taken to obtain a receipt should also be documented on the form. The purchaser's supervisor, or if the supervisor is not available anyone in the purchaser's chain of command, shall sign this form.

## 7.0 Audits

7.1 Periodic internal audits of cardholder transactions will be conducted by the Finance Division to insure proper documentation and use of the purchasing card. Items that will be reviewed include but are not limited to: reconciliation completed, proper GL coding, purchase descriptions, detailed receipts, contract pricing, etc.

## 8.0 Transfer or Termination of Cardholder

- 8.1 Upon notification of an employee terminating their UFA employment, the card holder's supervisor shall take possession of the purchasing card and any outstanding receipts that have not been reconciled. The supervisor shall immediately notify a Program Administrator of the card holder's pending termination.
- 8.2 Cards will be linked to a specific Division budget/program. Employees changing from one division or bureau to another will need to notify a Finance Division Program Administrator immediately to update their card to their new budget/program or have a new card issued.
  - 8.2.1 Employees who are transferred to another division or bureau in the middle of a statement period will need to notify a Program Administrator as of the date of their transfer.
  - 8.2.2 The cardholder will have to define in the description box to which budget (former or current) any outstanding purchases will be assigned.
  - 8.2.3 It shall be the former Approver's responsibility to complete the

Approved by UFA Board: April 18, 2017 Policy distributed: April 27, 2017	Page 8 of 9
---	-------------

UNIFIED FIRE AUTHORITY Rules, Policies and Procedures		
Volume II  UFA Operational Policies  and Procedures	Chapter 2 Finance	Section 11 Purchasing Card Policy

approval/reconciliation process for the statement period.

## 9.0 Discipline

- 9.1 The various sections of this policy are for the protection of the UFA, its officers and employees and are intended to limit the possibility for fraud or loss. Failure to comply with this policy and the Purchasing Card operating standards may result in discipline including, but not limited to, rescinding the purchasing card or terminating employment and could result in criminal charges.
- 9.2 UFA reserves the right to seek reimbursement for employee expenditures that are found to be a violation of UFA policies and procedures or inappropriate use of public funds. Violation of the provisions of this policy may result in discipline, up to and including termination, in accordance with UFA Policy and Procedure Discipline.

Replaces policy dated November 23, 2015

Approved by UFA Board: April 18, 2017 Policy distributed: April 27, 2017

# UNIFIED FIRE AUTHORITY Rules, Policies and Procedures Volume II Chapter 2 Section 12 UFA Operational Policies Finance Ambulance Service and Procedures Collections Policy

#### **PURPOSE:**

To initiate a process by the Unified Fire Authority (UFA) for the collection of an ambulance service billing and a means by which a responsible party may petition to modify or appeal a billing.

#### **DEFINITIONS:**

**Ambulance Billing Committee** – a committee consisting of two Finance personnel and two or more EMS Operations personnel, or others as designated by Section Chiefs.

**Ambulance billing service provider** and collections agency—the third party companies specializing in medical billing with which UFA has contracted for accounts receivable billing and collection services.

**Discretionary income** – the amount of household income that is left for spending, investing, or saving after paying taxes and paying for personal necessities, such as food, shelter, and clothing.

**Extended Family -** for the purposes of this policy, extended family means mother, father, legal guardian, son/daughter 26 years of age or older, mother-in-law, father-in-law, (also includes "step" relatives of the same order).

**Family** – for the purposes of this policy, family means dependents eligible for UFA employee medical coverage (Spouse, son/daughter under 26 years of age, also includes 'step' relatives of the same order)

**Income** – the sum of federal adjusted gross income as defined in Section 62 of the Internal Revenue Code. "Income" does not include: aid, assistance, or contributions from a tax-exempt nongovernmental source; surplus foods; or relief in-kind supplied by a public or private agency.

**Patient account balance** – remaining balance for all transports for an individual.

**Responsible party** – the patient transported or individual(s) legally responsible for the patient.

## **POLICY:**

## 1. Authority

1.1 The final authority to negotiate collection terms on patient accounts with balances over \$3,000 shall rest with the Fire Chief or designee or by a majority vote of the

Approved by Fire Chief Dan Petersen: January 8, 2018	D 1 6 W
Policy distributed: January 10, 2018	Page 1 of 5

UNIFIED FIRE AUTHORITY Rules, Policies and Procedures		
Volume II  UFA Operational Policies  and Procedures	Chapter 2 Finance	Section 12 Ambulance Service Collections Policy

Ambulance Billing Committee. Accounts with balances \$3,000 or less may be negotiated by the Ambulance Billing Committee (the Committee).

### 2. Process

- 2.1 The ambulance billing service provider (billing agent) will always try to direct the responsible party toward a monthly payment plan whenever they call in for a discount/hardship. The billing agent will first try to get the responsible party to pay on a credit card in full because credit cards may offer a lower interest rate than UFA can offer.
- 2.2 If the responsible party cannot pay his/her balance in full, UFA authorizes the billing agent to offer the following payments plans:
  - 2.2.1 Payment plan #1 three month payment plan: three equal monthly payments totaling the remaining balance of the transport.
  - 2.2.2 Payment plan #2 equal monthly payments rounded to the nearest \$100 for the number of months required to total the remaining balance of the transport.
  - 2.2.3 Payment plan #3 equal monthly payments of an amount suitable to the responsible party, but no less than \$25, for the number of months required to total the remaining balance of the transport. If this plan results in payments extending past 24 months, the account will be suggested for hardship consideration.
- 2.3 If the responsible party will not set up a payment plan or is unwilling to pay \$25 or more monthly, UFA authorizes the billing agent to offer a billing adjustment to the responsible party for up to 20% of the original transport charges, if the balance will be paid in full by the responsible party.
- 2.4 If the responsible party is not willing or able to pay the remaining balance through the above options, the billing agent will send out the attached hardship form. Hardship forms and requested documentation should be submitted back to the billing agent. The billing agent will present hardship consideration packets to the Committee for review. The following guidelines are to be used by the Committee to evaluate hardship requests:

Approved by Fire Chief Dan Petersen: January 8, 2018	Page 2 of 5
Policy distributed: January 10, 2018	1 age 2 01 5

UNIFIED FIRE AUTHORITY Rules, Policies and Procedures		
Volume II  UFA Operational Policies  and Procedures	Chapter 2 Finance	Section 12 Ambulance Service Collections Policy

- 2.4.1 Any balance under \$300 is generally written off, if the form shows some kind of financial hardship.
- 2.4.2 Write off any service charges/interest that has accrued, plus stop future service charges/interest from accruing.
- 2.4.3 Assess patient's household income level. Consider the amount the responsible party states they could make as a monthly payment.
  - 2.4.3.1 The Committee shall use the Salt Lake County Indigent/Hardship Sliding Scale as a guideline for determining the level of financial assistance to be provided.
- 2.4.4 Once a discount rate is determined based on hardship forms and documentation provided, UFA will divide the remaining balance by no more than 24 months to calculate monthly payment (no less than \$25 per month).
- 2.4.5 The billing agent shall contact the responsible party stating UFA's proposal to write off and stop the service charges and to give them the agreed-upon discount if they will agree to the proposed monthly payment schedule. UFA will make no adjustments to the responsible party's account until the first payment is received.
- 2.4.6 If it is determined that the responsible party has discretionary income but is unable to commit to a payment plan or arrangements as listed above, a one-time discounted payment may be accepted as payment in full.
- 2.4.7 If it is determined that the responsible party has no disposable income with which to make a monthly payment, the account will be completely written off.
- 2.5 In the event that the billing agent cannot collect payment in full or negotiate payment through the above arrangements, accounts will be submitted to the Committee for approval to transfer to collections.
  - 2.5.1 On a monthly basis, the billing agent will submit reports of accounts believed to be uncollectible to UFA for review. The Committee will review the list of accounts and issue approval for accounts to be sent to the collections agency.
  - 2.5.2 The Committee will send accounts to UFA's collection agency if:
    - 2.5.2.1 The account shows at least 90 days with no activity.

Approved by Fire Chief Dan Petersen: January 8, 2018	Page 3 of 5
Policy distributed: January 10, 2018	1 age 3 of 5

UNIFIED FIRE AUTHORITY Rules, Policies and Procedures		
Volume II UFA Operational Policies	Chapter 2 <i>Finance</i>	Section 12 Ambulance Service
and Procedures	1 mance	Collections Policy

- 2.5.2.2 The account is otherwise deemed uncollectible by the billing agent.
- 2.5.2.3 The remaining transport balance is at least \$100.
- 2.5.2.4 The account does not meet exceptions to this policy, noted below.

## 3. Exceptions

- 3.1 UFA employees transported while at work or on duty. Any transport charges incurred by a UFA employee while at work or on duty will be written off.
- 3.2 Professional courtesy, non-work or duty related ambulance transports.
  - 3.2.1 Billing agent will attempt to collect from any insurance available. After receipt of any applicable insurance payment, the following reduction or abatement will be offered.
    - 3.2.1.1 UFA full-time employee and retirees (including family as defined by this policy) after the patient's responsibility for the applicable deductible, the remaining balance will be written off.
    - 3.2.1.2UFA part-time employee or family members after the patient's responsibility for the applicable deductible, the remaining balance will be written off (not to exceed \$499 per fiscal year per household)
    - 3.2.1.3UFA Board members, other fire department and/or law enforcement employees the remaining balance, including any applicable deductible, will be written off. This courtesy does not extend to family.
- 3.3 Death of patient.
  - 3.3.1 On Scene/non-transport no bill.
  - 3.3.2 During Transport or within 24 hours of transport the billing agent will attempt to collect from any insurance available. The remaining balance will be written off after receipt of any applicable insurance payment and copy of death certificate or other verification of death (i.e. obituary).
  - 3.3.3 After 24 hours of transport the billing agent will attempt to collect from any insurance available. If there is no other legally responsible party surviving, the remaining balance will be written off after receipt of any applicable insurance

Approved by Fire Chief Dan Petersen: January 8, 2018	Page 4 of 5
Policy distributed: January 10, 2018	1 age 4 01 5

UNIFIED FIRE AUTHORITY Rules, Policies and Procedures		
Volume II  UFA Operational Policies  and Procedures	Chapter 2 Finance	Section 12 Ambulance Service Collections Policy

payment and copy of death certificate or other verification of death (i.e. obituary).

- 3.4 Death of responsible party the billing agent will attempt to collect from any insurance available. If there is no other legally responsible party surviving, the remaining balance will be written off after receipt of any applicable insurance payment and copy of death certificate or other verification of death (i.e. obituary).
- 3.5 Bankruptcy if notice of bankruptcy is received for a patient or responsible party, UFA will write off any remaining balance after receipt of any applicable insurance payment.

Replaces policy dated July 22, 2015

## UNIFIED FIRE AUTHORITY Rules, Policies and Procedures Volume II UFA Operational Policies and Procedures Chapter 2 Finance Purchasing of Meals

#### **REFERENCES:**

Internal Revenue Service Publication 15-B

UFA Policy and Procedure Purchasing of Services, Supplies and Equipment

UFA Policy and Procedure – Purchasing Card Policy

UFA Policy and Procedure – Business Travel

**UFA Meals Expense Form** 

## **DEFINITIONS:**

De Minimis Meals - In general, a De Minimis benefit is one for which, considering its value and the frequency with which it is provided, is so small as to make accounting for it unreasonable or impractical.

#### **PURPOSE:**

Provide guidelines and limits on charges, including reimbursable expenses incurred by Unified Fire Authority (UFA) on a recurring or one-time basis for the purchase of meals.

#### **POLICY**

- 1.0 Functions where meal expenditures are permissible, after obtaining approval as outlined in paragraph 4.0 of this policy,
  - 1.1 A UFA Meals Expense Form is required for special training and organizational or educational events conducted on UFA premises, if the primary purpose of the activity is to enhance the organization's ability to perform their functions and where it would be more practical and in UFA's best interest to keep the attendees in order to complete the meeting or required training. Included would be training or project meetings or promotional/entry level exam processes, etc. These could also include meetings of recognized UFA Board sub-committees or UFA organizational meetings.
    - 1.1.1 The Meals Expense form requires that all UFA employees are identified by name. Where the number of attendees exceeds fifteen (15), UFA employees will all still be identified by name but individuals from other organizations may be identified by group (e.g., Salt Lake County Public Works).
    - 1.1.2 A Meals Expense Form can be found in the UFA Adobe forms central library.
    - 1.2 De Minimis meals Any occasional meal you provide to an employee if it has so little value (taking into account how frequently you might provide a meal to your employee(s) that accounting for it would be unreasonable or administratively impracticable) do not require a UFA Meals Expense Form.

Policy distributed: May 6, 2020	Approved by Fire Chief Dan Petersen: May 4, 2020 Policy distributed: May 6, 2020	Page 1 of 4
---------------------------------	---	-------------

# UNIFIED FIRE AUTHORITY Rules, Policies and Procedures Volume II UFA Operational Policies and Procedures Chapter 2 Finance Purchasing of Meals and Procedures

- 1.2.1 For UFA, these include such things as, refreshments at a promotional or awards ceremony, pizza for a recruit evening orientation event, donuts/bagels for an organization—wide staff meeting (e.g. General Staff), provided they are within the established budget amount.
- 1.2.2 Retirement party or open house for full-time employees, not to exceed \$200.00. For larger, more widely attended events the Fire Chief may authorize a higher dollar amount, if budget allows.
- 1.2.3 Emergency incidents where food costs must be incurred in the line of duty (e.g., prolonged fire incidents, wildland interface fires, flooding, etc.).
- 1.2.4 Employee events such as the Annual Employee Banquet for employees and their guests, the Wildland Awards Banquet or other similar events specifically approved by the Fire Chief as part of the annual budget process.
- 2.0 Functions where meal expenditures are not permissible:
  - 2.1 Meetings where the primary purpose is to further personal or social relationships between the employee(s) and guest(s) or the UFA and guest(s).
  - 2.2 Meals/meetings between UFA employees and/or guest(s) occurring when there is little or no probability of engaging in the active conduct of government business such as meetings at night clubs, sporting events or essentially social gatherings.
  - 2.3 Meals provided for friends, relatives or spouses of employees attending a meeting with the employee, even when the purpose of the meeting is to transact UFA business.
    - 2.3.1 The Annual Banquet, promotional ceremonies, promotional related activities, or other similar events where family members are invited as a matter of course are an exception to this rule, with the approval of the Fire Chief.
- 3.0 Limits on Expenditures
  - 3.1 It is the responsibility of the Fire Chief or Section Chief to monitor expenses and determine the legitimacy and reasonableness for the meal before granting approval.
  - 3.2 Meals that are obviously not De Minimis by definition shall be subject to reporting requirements of the Internal Revenue Service (IRS) by UFA as taxable income. In addition, if a benefit is too large to be considered De Minimis, the entire value of the

Approved by Fire Chief Dan Petersen: May 4, 2020 Policy distributed: May 6, 2020

Page 2 of 4

# UNIFIED FIRE AUTHORITY Rules, Policies and Procedures Volume II UFA Operational Policies and Procedures Chapter 2 Finance Purchasing of Meals And Procedures

benefit is taxable to the employee, not just the excess over a designated De Minimis amount. Frequency and value will be considered by the Finance Division, to determine if an employee has exceeded the threshold and should be taxed for the added benefit.

- 3.3 The GSA Per Diem rate, as identified on the General Service Administration travel web site (<a href="www.gsa.gov">www.gsa.gov</a>), should serve as the guideline for determining the per-person cost for meal purchases.
- 3.4 No purchasing of alcoholic beverages is allowed.
- 4.0 Procedures to Obtain Approval
  - 4.1 To obtain approval, the requesting purchaser will contact their Section Chief through the chain of command with an explanation of the meeting, training, event, etc. before the purchase takes place. If the requesting purchaser is a Section Chief, they will obtain approval from the Fire Chief. The Fire Chief has the discretion to work within his/her established budget regarding meal purchases. As part of the annual budget process, the

Fire Chief will include a report to the UFA Board regarding meal purchases.

- 4.1.1 When a Meals Expense Form is required (refer to paragraph 1.1), the individual approving the purchase will be required to sign the form as well.
- 4.2 If by the nature of the function the requesting purchaser could not anticipate the charge before the function takes place (e.g., emergency incident, emergency meeting, etc.) then he/she should notify their Section Chief (or the Fire Chief in the case of Section Chiefs) through the chain of command as soon as practical.
- 5.0 Processing Purchase
  - 5.1 UFA Policy and Procedure Purchasing of Services, Supplies and Equipment and UFA Policy and Procedure, Purchasing Card Policy will be followed when making meal purchases.
  - 5.2 All meal purchase documentation shall be submitted through the normal purchasing process.
    - 5.2.1 Receipts shall be itemized, not just the original credit card signature receipt.
- 6.0 Meals While Traveling

UNIFIED FIRE AUTHORITY Rules, Policies and Procedures		
Volume II UFA Operational Policies and Procedures	Chapter 2 Finance	Section 13 Purchasing of Meals

6.1. Meals per diem and meal purchases while traveling will be in accordance with UFA Policy and Procedure, Business Travel, reference paragraph 4.0.

Replaces Previous Policy dated: April 18, 2017

Approved by Fire Chief Dan Petersen: May 4, 2020 Policy distributed: May 6, 2020