

#### UNIFIED FIRE AUTHORITY BOARD AGENDA

December 21, 2021, 7:30 a.m.

NOTICE IS HEREBY GIVEN THAT THE UNIFIED FIRE AUTHORITY BOARD OF DIRECTORS SHALL ASSEMBLE BOTH ELECTRONICALLY AND IN-PERSON FOR A MEETING AT UFA HEADQUARTERS LOCATED AT 3380 SOUTH 900 WEST, SALT LAKE CITY, UT 84119

THE PUBLIC MAY ATTEND IN-PERSON OR ELECTRONICALLY VIA ZOOM WEBINAR AT: <a href="https://zoom.us/j/98255960431?pwd=VW9iWk1KQ0JYTi9ISDIxMS96KzZXZz09">https://zoom.us/j/98255960431?pwd=VW9iWk1KQ0JYTi9ISDIxMS96KzZXZz09</a> Password: 123911

1. <u>Call to Order</u> – Chair Perry

#### 2. Public Comment

Please limit comments to three minutes each. The UFA Board typically will not engage directly but may direct staff to address comments following the meeting.

There are three options for comments during this meeting:

- a. In-Person.
- b. Live during the Webinar by logging in as described above. If you wish to make a comment, select the "Raise Hand" button at the bottom of the screen. You will then be added to the que and invited to speak.
- c. EMAIL: Public comments will be accepted prior to the meeting via email at <a href="mailto:publiccomment@unifiedfire.org">publiccomment@unifiedfire.org</a> until 7:00 a.m. December 20, 2021. Emailed comments submitted prior to 7:00 a.m. December 20, 2021, will be read or summarized into the record, comments received after the deadline will be forwarded to the UFA Board, but not read into the meeting record or addressed during the meeting.
- 3. <u>Minutes Approval</u> Chair Perry
  - a. November 16, 2021
- 4. <u>Consent Agenda</u>
  - a. Review of November Disbursements CFO Hill
- 5. Committee Updates
  - a. Benefits & Compensation Committee (Next meeting 2/14/22) Chair Dahle
  - b. Governance Committee (No meeting) Chair Silvestrini
  - c. Finance Committee (Meeting held 12/17/21) Chair Stewart
    - I. GFOA Recognition
- 6. Review/Approval Fiscal Year 20/21 Financial Report and Audit
  - Finance Committee Chair Stewart/CFO Hill

- 7. <u>Ad Hoc Committee for Fire Chief Selection Process</u> Mayor Dahle
  - Consider the recommendations from the Ad Hoc Committee
- 8. <u>Transition of Board Appointments</u> CLO Roberts
- 9. <u>Consider Resolution 12-2021A Approving Proposed Exhibit A to the</u> UFA/UFSA Interlocal Agreement for Services for Calendar Year 2022 – CFO Hill
- 10. <u>Public Hearing to Receive and Consider Comments on Proposed</u> Amendments to the 21/22 Fiscal Year Budget – CFO Hill
- 11. <u>Consider Resolution 12-2021B Approving Budget Amendments to the</u> 21/22 Fiscal Year Budget CFO Hill
- 12. <u>Consider Resolution 12-2021C Approving the Proposed Amendment to</u>
  2012 Interlocal Agreement with the Utah Military Installation Development
  Authority for the Provision of HazMat Response and Other Services CLO Roberts
- 13. Approval of the FY22/23 Budget Calendar CFO Hill
- 14. <u>Seismic Retrofit Update</u> DC Robinson
- 15. Fire Chief Report
  - a. Operational Staffing
  - b. USAR Deployment to Kentucky for Tornados
  - c. Fuel Projections
  - d. Ransomware Attack on Payroll and Staffing
  - e. 5 Year Accomplishments AC Pilgrim
- 16. <u>Possible Closed Session</u>

The Board may consider a motion to enter Closed Session. A closed meeting described under Utah Code Section 52-4-205 may be held for specific purposes including, but not limited to:

- a. discussion of the character, professional competence, or physical or mental health of an individual;
- b. strategy sessions to discuss pending or reasonably imminent litigation;
- c. strategy sessions to discuss the purchase, exchange, or lease of real property;
- d. discussion regarding deployment of security personnel, devices, or systems; and
- e. investigative proceedings regarding allegations of criminal misconduct.

A closed meeting may also be held for attorney-client matters that are privileged pursuant to Utah Code § 78B-1-137, and for other lawful purposes that satisfy the pertinent requirements of the Utah Open and Public Meetings Act.

Re-Open the Meeting

- 17. <u>Board Service Recognition Presentation</u> UFA Chair Perry/UFSA Chair Overson
- 18. Adjournment Chair Perry

The next Board meeting will be held January 18, 2022, at 7:30 a.m. both electronically and at UFA Headquarters located at 3380 South 900 West, Salt Lake City, UT 84119

THE PUBLIC IS INVITED TO PARTICIPATE IN ALL UFA MEETINGS.
In accordance with the Americans with Disabilities Act, UFA will make reasonable accommodation for participation in the meetings. Please call the clerk at least three working days prior to the meeting at 801-743-7213. Motions relating to any of the foregoing, including final action, may be taken at the meeting. This meeting may be held telephonically/electronically to allow a member of the UFA Board to participate. This agenda is subject to change with a minimum 24-hour notice.

The undersigned, does hereby certify that the above agenda notice was posted on this  $17^{th}$  day of December, 2021, on the UFA bulletin boards, the UFA website <a href="http://www.utah.gov/pmn/index.html"><u>www.utah.gov/pmn/index.html</u></a> and was emailed to at least one newspaper of general circulation within the jurisdiction of the public body.

Cynthia Young, UFA Board Clerk



#### UNIFIED FIRE AUTHORITY BOARD MINUTES

November 16, 2021, 7:30 a.m.

Electronically Via ZOOM Webinar/UFA Headquarters – 3380 South 900 West SLC, UT 84119

#### 1. Call to Order

Quorum was obtained

Chair Perry called the meeting to order at 7:31 a.m.

#### 2. Public Comment

None

Public comment was made available live and with a posted email address

#### 3. Approval of Minutes

Council Member Stewart moved to approve the minutes from the October 19, 2021, UFA Board Meeting as submitted

Council Member Hull seconded the motion

All voted in favor, none opposed

#### 4. <u>Consent Agenda</u>

- a. Review of October Disbursements
  - No discussion

Mayor Silvestrini moved to approve the October disbursements as submitted

Mayor Overson seconded the motion

All voted in favor, none opposed

#### 5. <u>Committee Updates</u>

- Benefits & Compensation Committee
  - No meeting held
- Governance Committee
  - No meeting held
- Finance Committee
  - Meeting date pending

#### 6. Fire Chief Ad Hoc Committee Update

- The Committee Members and staff met 11/4
- The timeline, mission, and philosophy of the committee was discussed and their role in presenting the best candidate to the Board
- The next meeting is scheduled for 12/17 wherein the contract will be reviewed, and the timeline will be set in preparation to present to the Board 12/21

## 7. <u>Consider Date of December 21, 2021, for a Public Hearing to Receive and Consider Comments on</u> Proposed Amendments to the 2021-2022 Fiscal Year Budget

- CFO Hill stated that this is normal process/timeline to present amendments to the budget
- No questions

Mayor Silvestrini moved to set the date of December 21, 2021, for a Public Hearing to Receive and Consider Comments on Proposed Amendments to the 2021-2022 Fiscal Year Budget Council Member Stewart seconded the motion

All voted in favor, none opposed

#### 8. <u>Approval of 2022 UFA Board Meeting Schedule</u>

- Council Member Stewart proposed moving the 12/20/22 meeting to the week prior, 12/13/22
- This will help with holiday conflicts and those traveling for Christmas

Council Member Stewart moved to approve the 2022 UFA Board Meeting Schedule with the date for the December meeting moved to the week prior

Mayor Silvestrini seconded the motion

All voted in favor, none opposed

#### 9. <u>Seismic Retrofit Update</u>

- 5 Structural Retrofits
  - o Station's 110/116
    - Projects on hold as work continues on cost share agreement with SLCo
    - The RFP for general contractor has closed, the notice of award for these two stations has not been issued
  - o Station's 107/109/115
    - Projects are still in the design phase
    - Expecting 90% design set in early December
    - Still targeting early January for posting General Contractor RFP
- 20 Non-Structural Retrofits
  - Work is under way
  - o Coleman Seismic has completed non-structural upgrades at
    - 108 Brighton, 113 Snowbird, 119 Emigration Canyon, 106 Millcreek, 104 Holladay
  - o 111 Magna is scheduled to begin this week
  - o Anticipate completion of non-structural retrofits by the end of 2021
- 3 Emergency Generators
  - o Station's 103/107
    - Have received permits from Herriman and West Jordan
    - Generators and transfer switches have been ordered for both stations
  - Station 113
    - Currently in the permit review process with MSD
    - Generator order will be placed once the permit application is approved

2

#### 10. Fire Chief Report

- 5 Year Progress Poster
  - o Acting Chief Pilgrim presented the draft poster asking for any suggestions from the Board
  - o This poster will be distributed at years end rather than the Accomplishments/Wicked Issues poster
  - o Mayor Silvestrini thinks the poster is great and is amazed at the progress since the audit
    - This is a credit to the membership, Command Staff, and the UFA Board
  - o Council Member Stewart suggested the addition of overcoming the inability of upward communication, this is one area that great strides were made
  - Council Member Hull also mentioned a cultural shift that went beyond communication and felt this should be a separate item
  - Mayor Sondak agreed, there is now a presence of organizational culture and psychological safety
- Preliminary FF Wage Survey Results/Impact
  - The market survey will be completely updated and prepared for the Benefits & Compensation meeting in February
  - o Meeting market wages alone results in a 1.25% impact to the Member Fee
  - o The CPI currently is 5.4% from September 2020-2021, this will be a massive impact on the Member Fee, resulting in a 4.22% increase
  - Chief Petersen is considering options such as a 3% CPI, but will continue to refine options as the wage surveys are reviewed
  - o Acting Chief Pilgrim reminded the Board that these are very preliminary numbers
  - o Chief Petersen is anticipating a 5.5% increase to meet wages, critical issues, and the inflationary impacts the organization is experiencing
    - Keeping an eye on fuel costs, maintaining the Capital Fund Transfer, FTE's, and the unknown with Health Insurance
  - o There will not be much room in the budget on asks and extra items this year

#### Mayor Peterson joined the meeting

- Captain Bone Funeral
  - o UFA appreciated the support given for the funeral last week
  - o Chair Perry thanked the members who organized this event
- New Hire Statistics
  - o 16 final offers have been made thus far
  - o 45 individuals going through background checks currently
    - 11 of these individuals have PM certification
  - o 4 Lateral Paramedics begin an abbreviated camp this week
  - o Chief Petersen currently projects the hiring of 29 for camp at the beginning of next year

#### 11. Closed Session

Mayor Silvestrini moved to temporarily recess the meeting to convene in a closes session to discuss matters as provide by Utah Code Annotated a§52-4-205

Mayor Hale seconded the motion

Roll call vote taken

Bailey	Y	Overson	Y
Bowen	Y	Perry	Y
Butterfield	Y	Peterson	Y



Dahle	Y	Silvestrini	Y
Hale	Y	Sondak	Y
Henderson	Y	Stewart	Y
Hull	Y	Theodore	Y
Kanter	-	Westmoreland	Y
Knopp	-		

Mayor Silvestrini moved to re-open the meeting to the public Council Member Stewart seconded the motion Roll call vote taken

Bailey	Y	Overson	Y
Bowen	Y	Perry	Y
Butterfield	Y	Peterson	Y
Dahle	Y	Silvestrini	Y
Hale	Y	Sondak	Y
Henderson	Y	Stewart	Y
Hull	Y	Theodore	-
Kanter	-	Westmoreland	Y
Knopp	-		

#### 12. Discussion on Performance for the Fire Chief and Chief Legal Officer

- The Board is pleased with the performance and accomplishments of Chief Petersen
  - o Recognizing his role in getting the organization where it is today
- The Board is also pleased with the performance of CLO Roberts

#### 13. Consideration of Compensation for the Fire Chief and Chief Legal Officer

- Chief Petersen requested that his compensation not be adjusted and that it be applied to establish an appropriate comparison for the incoming Fire Chief
- Mayor Dahle clarified that CLO Roberts works directly for the Board, but as he works with Chief Petersen and those who report directly to Chief, input was also gathered on behalf of his performance
  - Mayor Dahle recommends a 7.5% increase to the base pay for CLO Roberts, consistent with the language in his contract as to the effective date
  - o Mayor Silvestrini stated that in the 5 years CLO Roberts has been with UFA, there has not been a market adjustment other than CPI's
    - Mayor Silvestrini believes the wage for CLO Roberts should be in the Top 3 as well
    - This will provide the incentive to continue to provide a valuable service to UFA and help with the upcoming transition for Chief

Mayor Dahle moved to approve compensation as discussed for CLO Roberts Mayor Silvestrini seconded the motion All voted in favor, none opposed

#### 14. Adjournment

Council Member Stewart moved to adjourn the November 16, 2021, meeting Council Member Hill seconded the motion All voted in favor, none opposed

#### **BOARD MEMBERS IN ATTENDANCE:**

Council Member Kathleen Bailey

Council Member Chrystal Butterfield

Council Member Gary Bowen

Mayor Robert Dahle

Council Member Trish Hull

Mayor Robert Hale Mayor Dan Knopp

Mayor Kristie Overson

Council Member Jared Henderson

Mayor Mike Peterson

Council Member Allan Perry Mayor Tom Westmoreland

Council Member Sheldon Stewart

Mayor Jeff Silvestrini Mayor Harris Sondak

Council Member Dea Theodore

#### **BOARD MEMBERS ABSENT:** Deputy Mayor Catherine Kanter

#### STAFF IN ATTENDANCE:

AC Pilgrim – Acting Chief

CFO Tony Hill

### STAFF ABSENT:

Chief Petersen

#### **OTHER ATTENDEES:**

AC Higgs

Anthony Widdison

Bill Brass

**Brad Larson** 

Clint Mecham

Darran Park

David Chipman, public

Dustin Dern

Dustin Dern

**Embret Fossum** 

Erica Langenfass

Jay Torgersen

Kate Turnbaugh

Kiley Day

Kiyoshi Young

Krystal Griffin

Lana Burningham

Lana Burningham

CLO Roberts

Cynthia Young, Clerk

Larson Wood Linda Price Michael Conn

Nathan Cherpeski - Herriman

Nile Easton

Nyla Benedict

Patrick Costin

Paul Fotheringham

Rachel Anderson Richard Rich

Rob Ayres

Ryan Love

Steve Quinn

Tim Tingey, CWH

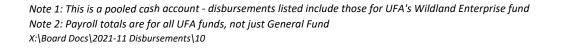
Tua Tho

Wade Russell

**Zach Robinson** 

# UNIFIED FIRE AUTHORITY CASH DISBURSEMENTS - GENERAL FUND POOLED CHECKING NOVEMBER 2021

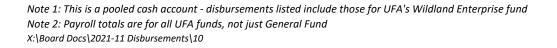
GL Period	Check Date	Ref#	Vendor Name	Invoice#	Check Amount
Nov-21	11/24/2021	2	PAYROLL TRANS FOR 11/15/21 PAY PERIOD	N	\$ 1,409,813.89
Nov-21	11/10/2021	1	PAYROLL TRANS FOR 10/31/21 PAY PERIOD	N	1,200,355.07
Nov-21	11/10/2021	85370	SELECTHEALTH	11302021	555,386.40
Nov-21	11/30/2021	15	URS ACH Payment - 11/24/21 Payroll	N	530,242.80
Nov-21	11/10/2021	7	URS ACH Payment - 11/10/2021 Payroll	N	511,774.14
Nov-21	11/26/2021	13	EFTPS - 11/24/21 Payroll	N	285,558.13
Nov-21	11/10/2021	6	EFTPS - 11/10/21 Payroll	N	219,271.28
Nov-21	11/6/2021	11062021	WELLS FARGO BUSINESS CARD	Multiple	207,967.01
Nov-21	11/24/2021	14	State Tax ACH - 11/24/21 Payroll	N	162,844.58
Nov-21	11/15/2021	12	TRANSFER FUNDS TO UFSA FOR PDM GRANT PAID TO UFA IN ERROR	N	84,306.84
Nov-21	11/24/2021	85402	UTAH LOCAL GOVERNMENTS TRUST	1595004	72,155.99
Nov-21	11/10/2021	85355	UTAH LOCAL GOVERNMENTS TRUST	1594399	71,205.32
Nov-21	11/10/2021	85368	PUBLIC EMPLOYEES HEALTH PROGRAM	OCTBILL2021	68,388.81
Nov-21	11/18/2021	85381	FUEL NETWORK	F2204E00966	64,052.06
Nov-21	11/24/2021	85400	UNIFIED FIRE SERVICE AREA	134	62,687.04
Nov-21	11/17/2021	111721	LES OLSON COMPANY	Multiple	57,049.16
Nov-21	11/18/2021	85376	DARKHORSE ANALYTICS INC	INV-1869	51,000.00
Nov-21	11/23/2021	112321	GCS BILLING SERVICES	2712	45,021.99
Nov-21	11/4/2021	85320	APA BENEFITS INC	390	43,029.28
Nov-21	11/3/2021	110322	GCS BILLING SERVICES	2682	42,892.26
Nov-21	11/10/2021	85351	ROCKY MTN POWER	Multiple	30,459.45
Nov-21	11/10/2021	85360	CUSTOM BENEFIT SOLUTIONS, INC.	11102021	22,336.92
Nov-21	11/4/2021	85326	L.N. CURTIS AND SONS	Multiple	19,223.51
Nov-21	11/10/2021	85359	AFLAC GROUP INSURANCE	10312021	18,692.73
Nov-21	11/10/2021	85350	PRESIDIO NETWORKED SOLUTIONS LLC	6.01122E+12	17,113.60
Nov-21	11/4/2021	85333	WELLS FARGO ADVISOR FBO UFA4064-8710	44501	15,763.87
Nov-21	11/18/2021	85375	COMCAST	133691722	15,571.30
Nov-21	11/24/2021	85398	ROCKY MTN POWER	Multiple	14,818.17
Nov-21	11/10/2021	85353	UNIVERSITY MEDICAL BILLING	44501	14,202.00
Nov-21	11/10/2021	85337	CAPSTONE STRATEGIES	44501	13,333.33
Nov-21	11/23/2021	112322	MAYORS FINANCIAL ADMIN	MFA0000772	12,222.39
Nov-21	11/4/2021	85321	CENTERPOINT LEADERSHIP SVCS	2086	9,750.00
Nov-21	11/12/2021	9	TRANSFER FUNDS FOR PATIENT REFUNDS - 11/12/21	N	9,307.94
Nov-21	11/18/2021	85379	ENTERPRISE RENT-A-CAR CO OF UT, LLC	Multiple	9,300.73
Nov-21	11/10/2021	85364	LOCAL 1696 - IAFF	11102021	9,216.48
Nov-21	11/24/2021	85405	MANUAL CHECK FOR LEAVE PAYOUT	N	9,137.87
Nov-21	11/10/2021	85342	GABRIEL ROEDER SMITH & COMPANY	465716	8,500.00
Nov-21	11/17/2021	111722	NAPA AUTO PARTS	44500	8,413.73
Nov-21	11/10/2021	85372	SELECTHEALTH	11302021 RET	7,959.10
Nov-21	11/17/2021	111724	WEIDNER FIRE	60850	7,476.54
Nov-21	11/18/2021	85385	MIDVALE CITY CORPORATION	44515	7,192.00
Nov-21	11/10/2021	85344	KEDDINGTON & CHRISTENSEN LLC	4077	7,000.00
Nov-21	11/10/2021	85339	DEPARTMENT OF PSYCHIATRY	Multiple	6,407.43
Nov-21	11/10/2021	85354	UNIVERSITY OF UTAH	UFA-2021-10	6,240.00
Nov-21	11/3/2021	110321	APPARATUS EQUIPMENT & SERVICE, INC	Multiple	5,939.13
Nov-21	11/24/2021	85393	FERRELLGAS	Multiple	5,088.34
Nov-21	11/10/2021	85358	ZOLL MEDICAL CORPORATION	3387714	4,801.50
Nov-21	11/18/2021	85382	GALLAGHER BENEFIT SERVICES INC	242215	4,500.00
Nov-21	11/24/2021	85397	L.N. CURTIS AND SONS	INV541670	4,258.79
Nov-21	11/9/2021	110922	WEIDNER FIRE	Multiple	3,379.36
Nov-21	11/10/2021	85361	FIDELITY SECURITY LIFE INSURANCE CO	164966128	3,363.31





# UNIFIED FIRE AUTHORITY CASH DISBURSEMENTS - GENERAL FUND POOLED CHECKING NOVEMBER 2021

GL Period	Check Date	Ref#	Vendor Name	Invoice#	Check Amount
Nov-21	11/4/2021	85334	XANTIE LLC	1796	3,183.75
Nov-21	11/15/2021	8	Unemployment ACH Payment - October 2021	N	3,131.62
Nov-21	11/24/2021	85394	FORMAN, CHAD	1018	2,700.00
Nov-21	11/18/2021	85380	EPISCOPAL DIOCESE OF UTAH	EDU-20211101	2,319.80
Nov-21	11/10/2021	85336	BLOMQUIST HALE EMPLOYEE ASSISTANCE	NOV21261	2,230.00
Nov-21	11/10/2021	85371	FIREFIGHTERS CREDIT UNION	11102021TV	2,143.00
Nov-21	11/10/2021	85363	INFOARMOR	10312021	2,133.10
Nov-21	11/3/2021	110323	SERVICEMASTER OF SALT LAKE	135355	2,124.65
Nov-21	11/4/2021	85325	KRONOS INCORPORATED	11829020	1,958.35
Nov-21	11/2/2021	2	FUNDS TRANSFER FROM FIRE TO EM - CCTA JULY-SEPTEMBER 2021	N	1,900.29
Nov-21	11/18/2021	85386	PURCELL TIRE CO.	2850292	1,848.32
Nov-21	11/24/2021	85396	KRONOS INCORPORATED	11842286	1,818.48
Nov-21	11/18/2021	85390	STRYKER SALES LLC	Multiple	1,710.93
Nov-21	11/10/2021	85362	FIREFIGHTERS CREDIT UNION	11102021SF	1,700.00
Nov-21	11/10/2021	85357	XANTIE LLC	1840	1,692.50
Nov-21	11/1/2021	1	RECORD US MERCHANT FEE 11/1/21	N/A	1,685.64
Nov-21	11/10/2021	85367	OFFICE OF RECOVERY SERVICES	11102021	1,640.51
Nov-21	11/4/2021	85328	ROB SCHMIDT BODY & PAINT INC.	RS16225	1,623.82
Nov-21	11/10/2021	85340	DOMINION ENERGY	Multiple	1,268.13
Nov-21	11/24/2021	85392	DOMINION ENERGY	Multiple	1,254.63
Nov-21	11/18/2021	85384	LUCKY JAKES FIREFIGHTING EQUIPMENT	44487	1,175.00
Nov-21	11/24/2021	85395	HAYLEY ADAMS	Multiple	1,080.00
Nov-21	11/18/2021	85374	BURTON IMPROVEMENT ENDEAVORS	101	1,062.50
Nov-21	11/18/2021	85388	SKAGGS PUBLIC SAFETY UNIFORM & EQUIP	Multiple	1,000.00
Nov-21	11/4/2021	85324	JAN-PRO OF UTAH	Multiple	960.00
Nov-21	11/4/2021	85322	DOMINION ENERGY	Multiple	942.13
Nov-21	11/3/2021	110325	WEIDNER FIRE	Multiple	829.95
Nov-21	11/10/2021	85349	PHOENIX REBELLION THERAPY LLC	44497	800.00
Nov-21	11/10/2021	85335	A TO Z LANDSCAPING, INC.	27621	765.72
Nov-21	11/10/2021	85341	DOMINION ENERGY	G-ADM 10/21	762.62
Nov-21	11/23/2021	85404	MANUAL CHECK FOR DIRECT DEPOSIT RETURN	N	675.00
Nov-21	11/9/2021	110921	MOUNTAIN ALARM	2586641	659.70
Nov-21	11/10/2021	85347	LOVE COMMUNICATIONS LLC	58955	637.50
Nov-21	11/12/2021	10	RECORD CLIENT ANALYSIS FEE 11/12/21	N	601.48
Nov-21	11/18/2021	85383	HIRERIGHT LLC	G3330383	584.21
Nov-21	11/4/2021	85330	SHRED-IT USA	8000178217	556.76
Nov-21	11/18/2021	85387	PURCHASE POWER	POSTAGE 10/21	520.99
Nov-21	11/4/2021	85323	HENRY SCHEIN, INC.	11545336	514.50
Nov-21	11/18/2021	85389	SNOWBIRD RESORT LLC	2BY5Y7-C103121	444.79
Nov-21	11/3/2021	3	RECORD PAYMENTECH FEE 11/3/21	N	427.50
Nov-21	11/24/2021	85403	WELCH, JAIME ALLISON	Multiple	420.00
Nov-21	11/10/2021	85343	JOHNSON ROBERTS & ASSOCIATES INC	146947	350.00
Nov-21	11/18/2021	85373	APA BENEFITS INC	44910	329.00
Nov-21	11/18/2021	85378	DOMINION ENERGY	Multiple	279.54
Nov-21	11/10/2021	85348	MEANING TO LIVE	Multiple	240.00
Nov-21	11/4/2021	85331	UTAH BROADBAND LLC	1122993	199.00
Nov-21	11/24/2021	85401	UTAH BROADBAND LLC	1129674	199.00
Nov-21	11/5/2021	5	RECORD XPRESS BILL PAY FEES FOR UFSA & UFA 11/5/21	N	188.67
Nov-21	11/17/2021	111723	VEHICLE LIGHTING SOLUTIONS INC	9949	187.34
Nov-21	11/4/2021	85332	WELCH, JAIME ALLISON	161	180.00
Nov-21	11/10/2021	85356	WELCH, JAIME ALLISON	163	180.00





# UNIFIED FIRE AUTHORITY CASH DISBURSEMENTS - GENERAL FUND POOLED CHECKING NOVEMBER 2021

<b>GL</b> Period	Check Date	Ref#	Vendor Name	Invoice#	Check Amount
Nov-21	11/18/2021	85391	WELCH, JAIME ALLISON	164	180.00
Nov-21	11/10/2021	85366	ND CHILD SUPPORT DIVISION	11102021	179.00
Nov-21	11/24/2021	85399	SHRED-IT USA	8000353576	169.26
Nov-21	11/10/2021	85346	LIFE-ASSIST, INC	Multiple	165.69
Nov-21	11/10/2021	85369	SALT LAKE VALLEY LAW ENFORCE ASSOC	11102021	152.00
Nov-21	11/4/2021	85327	MEANING TO LIVE	44494	120.00
Nov-21	11/10/2021	85338	COPPERTON IMPROVEMENT DISTRICT	W-#115 10/21	115.00
Nov-21	11/10/2021	85352	SALT LAKE COUNTY SERVICE AREA #3	W/S-#113 10/21	103.52
Nov-21	11/15/2021	11	RECORD CONVENIENT FEES FOR OCTOBER 11/15/21	N	57.15
Nov-21	11/3/2021	110324	VEHICLE LIGHTING SOLUTIONS INC	9894	53.10
Nov-21	11/5/2021	4	RECORD AMERICAN EXPRESS FEE 11/5/21	N	34.49
Nov-21	11/10/2021	85365	MOUNTAIN AMERICA CREDIT UNION	11102021PFF	26.00
Nov-21	11/4/2021	85329	ROCKY MOUNTAIN WATER COMPANY	Multiple	22.88
Nov-21	11/10/2021	85345	KRONOS INCORPORATED	11833451	5.36

\$ 6,135,175.44

# UNIFIED FIRE AUTHORITY CASH DISBURSEMENTS - EMERGENCY MANAGEMENT CHECKING NOVEMBER 2021

<b>GL Period</b>	Check Date	Ref#	Vendor Name	Invoice#	Ch	eck Amount
Nov-21	11/30/2021	3	FUNDS TRANSFER FROM EM TO FIRE - 11/24/21 PAYROLL	N/A	\$	59,505.30
Nov-21	11/16/2021	1	FUNDS TRANSFER FROM EM TO FIRE - 11/10/21 PAYROLL	N/A		54,215.48
Nov-21	11/30/2021	2	FUNDS TRANSFER FROM EM TO FIRE - OCTOBER EM PCARDS	N/A		14,808.47
Nov-21	11/10/2021	7696	ROCKY MTN POWER	E-ECC 9/21		5,379.99
Nov-21	11/24/2021	7703	ROCKY MTN POWER	E-ECC 10/21		3,622.50
Nov-21	11/10/2021	7697	UTAH LOCAL GOVERNMENTS TRUST	1594399		2,243.02
Nov-21	11/18/2021	7699	FUEL NETWORK	F2204E00966		1,954.78
Nov-21	11/3/2021	110326	SERVICEMASTER OF SALT LAKE	135355		1,738.35
Nov-21	11/18/2021	7700	SKAGGS PUBLIC SAFETY UNIFORM & EQUIP	450_A_68019_2		1,560.00
Nov-21	11/24/2021	7705	UTAH LOCAL GOVERNMENTS TRUST	1595004		1,292.35
Nov-21	11/18/2021	7701	SYRINGA NETWORKS LLC	21NOV0198		1,175.00
Nov-21	11/23/2021	112323	LES OLSON COMPANY	616734UFA		1,096.70
Nov-21	11/24/2021	7702	POWER STROKES PAINTING INC.	1995		837.56
Nov-21	11/10/2021	7693	A TO Z LANDSCAPING, INC.	27621		626.50
Nov-21	11/10/2021	7694	DOMINION ENERGY	G-ECC 10/21		623.97
Nov-21	11/10/2021	7698	PUBLIC EMPLOYEES HEALTH PROGRAM	10312021EOC		309.96
Nov-21	11/4/2021	7691	APA BENEFITS INC	390		256.34
Nov-21	11/9/2021	110924	WAXIE SANITARY SUPPLY	80419647		235.44
Nov-21	11/17/2021	111725	LES OLSON COMPANY	MNS16753		180.00
Nov-21	11/17/2021	111726	MAYORS FINANCIAL ADMIN	FAC0000745		140.00
Nov-21	11/4/2021	7692	SHRED-IT USA	8000178217		138.48
Nov-21	11/24/2021	7704	SHRED-IT USA	8000353576		138.48
Nov-21	11/10/2021	7695	PURE WATER SOLUTIONS OF AMERICA LLC	79735		105.00
Nov-21	11/9/2021	110923	GOLD CUP SERVICES INC	940301		65.00

\$ 152,248.67

# UNIFIED FIRE AUTHORITY CASH DISBURSEMENTS - FIRE CAPITAL REPLACEMENT FUND NOVEMBER 2021

<b>GL Period</b>	<b>Check Date</b>	Ref#	Vendor Name	Invoice#	Check Amount
Nov-21	11/29/2021	210011	ROSENBAUER MINNESOTA LLC	Multiple	\$ 5,026,709.00
Nov-21	11/29/2021	210012	ROSENBAUER SOUTH DAKOTA LLC	101521	430,255.00
Nov-21	11/23/2021	21002	STRYKER SALES LLC	Multiple	106,449.75
Nov-21	11/18/2021	85377	DISCOUNTCELL, INC	OE-25078	37,440.00
					\$ 5,600,853.75

# TABLE OF CONTENTS For the Year Ended June 30, 2021

	Page
INDEPENDENT AUDITORS' REPORT	2
MANAGEMENT'S DISCUSSION AND ANALYSIS	4
BASIC FINANCIAL STATEMENTS GOVERNMENT-WIDE FINANCIAL STATEMENTS Statement of Net Position	10
Statement of Activities	
GOVERNMENTAL FUND FINANCIAL STATEMENTS  Balance Sheet – Governmental Funds	14
Reconciliation of the Balance Sheet – Governmental Funds to the Statement of Net Position Statement of Revenues, Expenditures and Changes in Fund Balances – Governmental Funds to the Statement of Revenues, Expenditures and Changes in Fund Balances Covernmental Funds to the Statement of Activities	ds 16 s –
Governmental Funds to the Statement of Activities	17
Statement of Net Position – Proprietary Fund	18
Statement of Revenues, Expenses and Changes in Fund Net Position – Proprietary Fund  Statement of Cash Flows – Proprietary Fund	
NOTES TO BASIC FINANCIAL STATEMENTS	
Note 1 – Organization and Summary of Significant Accounting Policies Note 2 – Cash and Cash Equivalents	
Note 3 – Receivables	
Note 4 – Capital Assets	28
Note 5 – Compensated Absences	29
Note 6 – Capital Leases	
Note 8 – Defined Contribution Savings Plan	
Note 9 – Other Post-Employment Benefits	
Note 10 – Related Party Transactions	
Note 11 – Transactions Between Funds	
Note 12 – Commitments and Contingencies	
Note 13 – Subsequent Events	42
REQUIRED SUPPLEMENTARY INFORMATION	
Budgetary Comparison Schedule – General Fund	43
Budgetary Comparison Schedule – Special Revenue Fund	44
Schedule of Changes in UFA's Total OPEB Liabilities and Related Ratios	45
URS Pension – Schedule of the Proportionate Share of the Net Pension Liability	
URS Pension – Schedule of Contributions	
Notes to Required Supplementary Information	50
SUPPLEMENTARY INFORMATION	
Independent Auditor's Report on Internal Control over Financial Reporting and on Compliance	
and Other Matters Based on an Audit of Financial Statements Performed in Accordance with	F0
Government Auditing Standards	52
Compliance for Each Major State Program, and Internal Control Over Compliance	54



Gary K. Keddington, CPA Phyl R. Warnock, CPA Marcus K. Arbuckle, CPA Steven M. Rowley, CPA

#### INDEPENDENT AUDITOR'S REPORT

To the Board of Trustees Unified Fire Authority Salt Lake City, Utah

#### **Report on the Financial Statements**

We have audited the accompanying financial statements of the governmental activities, the business-type activities, and each major fund of Unified Fire Authority (UFA) as of and for the year ended June 30, 2021, and the related notes to the financial statements, which collectively comprise the UFA's basic financial statements as listed in the table of contents.

#### Management's Responsibility for the Financial Statements

Management is responsible for the preparation and fair presentation of these financial statements in accordance with accounting principles generally accepted in the United States of America; this includes the design, implementation, and maintenance of internal control relevant to the preparation and fair presentation of financial statements that are free from material misstatement, whether due to fraud or error.

#### **Auditor's Responsibility**

Our responsibility is to express an opinion on these financial statements based on our audit. We conducted our audit in accordance with auditing standards generally accepted in the United States of America and the standards applicable to financial audits contained in *Governmental Auditing Standards*, issued by the Comptroller General of the United States. Those standards require that we plan and perform the audit to obtain reasonable assurance about whether the financial statements are free of material misstatement.

An audit involves performing procedures to obtain audit evidence about the amounts and disclosures in the financial statements. The procedures selected depend on the auditor's judgment, including the assessment of the risks of material misstatement of the financial statements, whether due to fraud or error. In making those risk assessments, the auditor considers internal control relevant to the entity's preparation and fair presentation of the financial statements in order to design audit procedures that are appropriate in the circumstances, but not for the purpose of expressing an opinion on the effectiveness of the entity's internal control. Accordingly, we express no such opinion. An audit also includes evaluating the appropriateness of accounting policies used and the reasonableness of significant accounting estimates made by management, as well as evaluating the overall presentation of the financial statements.

We believe that the audit evidence we have obtained is sufficient and appropriate to provide a basis for our audit opinions.

#### **Opinion**

In our opinion, the financial statements referred to above present fairly, in all material respects, the respective financial position of the governmental activities, the business-type activities, and each major fund of UFA, as of June 30, 2021, and the respective changes in financial position and, where applicable, cash flows thereof for the year then ended in accordance with accounting principles generally accepted in the United States of America.

Telephone (801) 590-2600 Fax (801) 265-9405 1455 West 2200 South, Suite 201 Salt Lake City, Utah 84119

#### **Other Matters**

Required Supplementary Information

Accounting principles generally accepted in the United States of America require that the management's discussion and analysis and other schedules and notes as noted on the table of contents, be presented to supplement the basic financial statements. Such information, although not a part of the basic financial statements, is required by the Governmental Accounting Standards Board, who considers it to be an essential part of financial reporting for placing the basic financial statements in an appropriate operational, economic, or historical context. We have applied certain limited procedures to the required supplementary information in accordance with auditing standards generally accepted in the United States of America, which consisted of inquiries of management about the methods of preparing the information and comparing the information for consistency with management's responses to our inquiries, the basic financial statements, and other knowledge we obtained during our audit of the basic financial statements. We do not express an opinion or provide any assurance on the information because the limited procedures do not provide us with sufficient evidence to express an opinion or provide any assurance.

#### Other Reporting Required by Government Auditing Standards

In accordance with Government Auditing Standards, we have also issued a report dated December 8, 2021 on our consideration of Unified Fire Authority's internal control over financial reporting and on our tests of its compliance with certain provisions of laws, regulations, contracts, and grant agreements and other matters. The purpose of that report is solely to describe the scope of our testing of internal control over financial reporting and compliance and the results of that testing, and not to provide an opinion on the effectiveness of UFA's internal control over financial reporting or on compliance. That report is an integral part of an audit performed in accordance with Government Auditing Standards in considering UFA's internal control over financial reporting and compliance.

Keddington & Christensen, LLC

Salt Lake City, Utah December 8, 2021

## MANAGEMENT'S DISCUSSION AND ANALYSIS June 30, 2021

As management of Unified Fire Authority (UFA), we offer readers of UFA's financial statements this narrative overview and analysis of the financial activities of UFA for the fiscal year ended June 30, 2021. We encourage readers to consider the information presented here in conjunction with additional information that we have furnished in the notes to the financial statements.

#### FINANCIAL AND OPERATIONAL HIGHLIGHTS

UFA's government-wide net position (the amount by which assets and deferred outflows exceeded its liabilities and deferred inflows) as of June 30, 2021, was \$45,229,183. Net position increased \$14,460,070 in 2021 over the previous year's numbers (see table on page 6).

UFA reported combined ending fund balance for governmental funds of \$18,611,639 as of June 30, 2021, (2% decrease compared to \$18,981,741 in 2020). The decrease is primarily due to budgeted use of committed fund balances for capital replacement cash purchases. The total spendable fund balance on June 30, 2021, was \$17.442,963, which represents 23% of total fund expenditures. Of the total spendable fund balance, \$11,391,423 is available for appropriation and spending (unassigned fund balance), \$1,304,338 is assigned for future purchases, and \$4,747,202 is committed. Unassigned fund balance includes \$3,658,330 (5% of fiscal year 2021 general fund revenues) required by the State of Utah to be retained as fund balance, leaving a balance of \$7,733,093 available for appropriation. Total unassigned fund balance in 2021 decreased \$1,448,855 (22%). Management believes the current unassigned fund balance to be a good indicator of UFA's positive financial position.

During the fiscal year ending June 30, 2021, UFA station crews responded to 12,687 fire-related calls and 21,342 medical calls, for a total of 34,029 calls (compared to 28,993 total calls in prior year). The average number of calls per station increased from 1,261 in 2020 to 1,480 in 2021 due to a seventeen percent increase in overall call volume.

UFA's 21,342 medical calls generated 11,039 billable ambulance transports, compared to 10,453 in 2020 (six percent increase). Actual ambulance call volume during the year resulted in gross billings of \$20.5 million (19% increase from \$17.2 million in 2020). The increase resulted from both higher transports as well as an increase in transport base rates. Transport base rates are adjusted annually as allowed by the State of Utah (14% increase compared to prior year). Earned revenues, net of adjustments and allowances, increased 37% to more than \$9.4 million in the fiscal year ended June 30, 2021. As of year-end, net receivables related to ambulance service were nearly \$2.2 million.

UFA's Wildland Fund reported wildland fee revenues over \$3.2 million as of June 30, 2021 (70% increase from 2020). The wildland program experienced a busy fire season in 2021 resulting in growth in billings for the fiscal year ending June 30, 2021. Net increase in net position totaled \$398,436 (43%). Wildfire suppression crews worked in Utah, Nevada, Arizona, California, Michigan, Colorado, Oregon, Montana, Idaho, and Washington during the 2021 season.

#### **REQUESTS FOR INFORMATION**

This financial report is designed to provide a general overview of UFA's finances for all those with an interest in UFA's finances. Questions concerning any of the information provided in this report or requests for additional financial information should be addressed to Chief Financial Officer, 3380 South 900 West, Salt Lake City, UT, 84119

#### **OVERVIEW OF THE FINANCIAL STATEMENTS**

This discussion and analysis are intended to serve as an introduction to UFA's basic financial statements. UFA's basic financial statements are comprised of three components: 1) government-wide financial statements, 2) fund financial statements, and 3) notes to the financial statements. This report also contains other supplementary information in addition to the basic financial statements.

## MANAGEMENT'S DISCUSSION AND ANALYSIS June 30, 2021

Government-wide financial statements: The government-wide financial statements are designed to provide readers with a broad overview of UFA's finances, in a manner similar to a private-sector business. The statement of net position presents information on all UFA's assets and liabilities, with the difference between the two reported as net position. Over time, increases or decreases in net position may serve as a useful indicator of whether the financial position of UFA is improving or deteriorating. The statement of activities presents information showing how the government's net position changed during the most recent fiscal year. All changes in net position are reported as soon as the underlying event giving rise to the change occurs, regardless of the timing of related cash flows. Thus, revenues and expenses are reported in this statement on an accrual basis. Cash flow from such transactions could impact future fiscal periods.

The government-wide financial statements identify functions of UFA that are principally supported by taxes and intergovernmental revenues, as governmental activities. Revenues designed to recover all or a significant portion of the activity costs are identified as business-type activities. Using resources of 388 field firefighter allocations and operating from 23 stations, UFA provides these governmental activities: fire suppression, fire prevention, training, EMS support, hazmat services, arson/bomb investigations, and emergency management conducted primarily within the UFA service area. The business-type activity of UFA is wildfire suppression that is conducted largely outside UFA's service area on a contract basis with other governmental agencies.

Fund financial statements: A fund is a grouping of related accounts that is used to maintain control over resources that have been segregated for specific activities or objectives. UFA, like other state and local governments, uses fund accounting to ensure and demonstrate compliance with finance-related legal requirements. UFA uses both governmental funds and a proprietary fund.

Governmental funds are used to account for essentially the same functions reported as governmental activities in the government-wide financial statements. However, unlike the government-wide financial statements, governmental fund financial statements focus on near-term inflows and outflows of spendable resources, as well as on balances of spendable resources available at the end of the fiscal year. Such information may be useful in evaluating a government's near-term financing requirements. Because the focus of governmental funds is narrower than that of the government-wide financial statements, it is useful to compare the information presented for governmental funds in the fund financial statements with similar information presented for governmental activities in the government-wide financial statements. By doing so, readers may better understand the long-term impact of the government's near-term financing decisions. Both the governmental fund balance sheet and the governmental fund statement of revenues, expenditures, and changes in fund balances provide a reconciliation to facilitate this comparison between governmental funds and governmental activities.

UFA maintains three major governmental funds: the General fund, the Special Revenue fund, and the Fire Capital Projects fund. UFA also maintains the Emergency Services Capital Projects fund, a non-major governmental fund. Information is presented separately in the governmental fund balance sheet and in the governmental fund statement of revenues, expenditures, and changes in fund balances for these funds.

Proprietary funds (also referred to as "enterprise funds") provide the same type of information as the government-wide financial statements, only in more detail. Enterprise funds are used to account for operations that are financed and operated in a manner similar to private business enterprises where the intent of the governing body is that the costs (expenses, including depreciation) of providing goods or services to the general public on a continuing basis be financed or recovered primarily through user charges; or where the governing body has decided that periodic determination of revenues earned, expenses incurred and/or net income is appropriate for capital maintenance, public policy, management control, accountability or other purposes. UFA currently operates a single enterprise fund for wildland fire suppression services.

Notes to the Financial Statements: The notes to the financial statements provide additional information that is essential to a full understanding of the data provided in the government-wide and fund financial statements.

Required Supplementary Information (RSI): UFA adopts an annual appropriated budget for its funds. Budgetary comparison statements (pages 43-44) have been provided for the general and special revenue funds to demonstrate compliance with the budget. RSI also includes required schedules for other post-employment benefits as well as pension plans (pages 45-49).

## MANAGEMENT'S DISCUSSION AND ANALYSIS June 30, 2021

#### FINANCIAL ANALYSIS OF UFA AS A WHOLE

#### **Net Position**

As noted earlier, net position may serve over time as a useful measurement to assist with understanding the financial position of UFA. As of June 30, 2021, assets and deferred outflows exceeded liabilities and deferred inflows by \$45,229,183 (an increase of \$14,460,070 over 2020).

#### **Summary of Statement of Net Position** For the Fiscal Years Ended June 30.

	Governmental		Business-Type		Total F		
	Acti	vities	Activ	rities	Gove	rnment	Total \$
	2021	2020	2021	2020	2021	2020	Change
Assets							
Current and other assets	\$ 67,548,931	\$ 42,698,172	\$1,239,058	\$ 899,330	\$ 68,787,989	\$ 43,597,502	\$ 25,190,487
Capital assets	16,504,187	20,524,516	649,637	808,453	17,153,824	21,332,969	(4,179,145)
Total Assets	84,053,118	63,222,688	1,888,695	1,707,783	85,941,813	64,930,471	21,011,342
Deferred Outflows of Resources	8,395,854	7,681,685	37,398	27,514	8,433,252	7,709,199	724,053
Liabilities							
Current and other liabilities	5,174,000	4,195,140	352,020	484,554	5,526,020	4,679,694	846,326
Long-term liabilities	15,918,837	20,502,092	140,550	279,311	16,059,387	20,781,403	(4,722,016)
Total Liabilities	21,092,837	24,697,232	492,570	763,865	21,585,407	25,461,097	(3,875,690)
Deferred Inflows of Resources	27,438,257	16,350,896	122,218	58,564	27,560,475	16,409,460	11,151,015
Net Position							
Invested in capital assets,							
net of related debt	10,825,609	12,148,938	511,240	534,399	11,336,849	12,683,337	(1,346,488)
Restricted	1,168,676	1,043,718		-	1,168,676	1,043,718	124,958
Unrestricted	31,923,593	16,663,589	800,065	378,469	32,723,658	17,042,058	15,681,600
Total Net Position	\$ 43,917,878	\$ 29,856,245	\$1,311,305	\$ 912,868	\$ 45,229,183	\$ 30,769,113	\$14,460,070

Current assets increased nearly 8% during the fiscal year ended June 30, 2021. Cash increased over \$650,000 primarily due to an increase in unrestricted cash resulting from excess revenues collected and efficient management of expenses. Other current assets increased nearly \$1 million (receivables increased \$1,094,465 primarily related to grant reimbursements as well as ambulance transport and member fees receivable, prepaid decreased \$8,462, interfund receivables decreased \$250,000, and inventory increased \$133,420).

Other assets increased over \$23.5 million in 2021, resulting from UFA's net pension asset reported as part of UFA's implementation of GASB 68 (\$42,542,654 compared to \$18,979,315 in 2020). For more information on GASB 68, see Note 7, beginning on page 30.

Capital assets, net of depreciation, decreased \$4,179,145 (20%) compared to 2020 because depreciation expense (\$4,578,551) and net disposals (\$199,798) exceeded capital additions (\$599,204) during fiscal year 2021. For more information on UFA's capital assets, see note 4 on page 28.

As a result of the implementation of GASB 68, UFA recognizes deferred outflows and inflows of resources related to pensions. Deferred outflows of resources increased from 2020 to 2021 by \$724,053. Deferred inflows of resources related to pensions increased \$11,151,015 as of June 30, 2021.

Current liabilities on June 30, 2021, increased \$846,326 (18%) compared to balances on June 30, 2020. Total accounts payable decreased \$424,283 (28%), accrued liabilities increased \$412,733 (14%), unearned revenue increased \$1,107,876, and interfund payables decreased \$250,000 from 2020 to 2021. The leading reason for the decrease in payables is invoices related to personal protective equipment (PPE) purchases as well as supplies for COVID-19 response that were accrued in 2020, not in 2021.

## MANAGEMENT'S DISCUSSION AND ANALYSIS June 30, 2021

Total long-term liabilities decreased from 2020 to 2021 by over \$4.7 million (23%). The net pension liability decreased by \$987,525 (67%) from 2020 to 2021. Other post-employment benefits (OPEB) liability decreased \$750,815 (24%). Compensated absence liability obligations increased \$530,520 (10%) over 2020. Capital leases and notes payable decreased \$3,514,196 during the fiscal year ending June 30, 2021, resulting from principal payments. See Notes 5, 6, 7, and 9 for more information regarding pension plans, other post-employment benefits, compensated absences, and capital leases, respectively.

UFA's net investment in capital assets is \$11,336,849, or 25%, of total net position. Net investment in capital assets decreased \$1,346,488 (11%) in 2021 due to depreciation and disposals offset by capital acquisitions purchases and debt payments. Although UFA's investment in its capital assets is reported net of related debt, it should be noted that the resources needed to repay this debt must be provided from other sources, since capital assets themselves cannot be used to liquidate these liabilities.

Restricted net position increased \$124,958 (12%) from 2020 to 2021. The increase resulted primarily from an increase in inventory at fiscal year end, offset by a decrease in prepaid expenses. Restricted amounts are related to supplies and equipment inventory (\$1,022,833) held at UFA's warehouse and funds paid to vendors prior to receipt of good and/or services (\$145,843).

Unrestricted net position may be used to meet UFA's ongoing financial obligations to citizens and creditors. As of June 30, 2021, unrestricted net position was \$32,723,658 (\$15,681,600 increase over 2020). The increase is mainly due to recognition of GASB 68 activity related to pension liabilities (\$14.1 million), as well as cost savings in personnel resulting from vacancies, spending delays due to COVID-19 restrictions, and effective management of expenses.

#### **Summary of Changes in Net Position** For the Fiscal Years Ended June 30,

	Govern	mental	Busines	ss-Type	Total Primary		
	Activ	/ities	Acti	vities	Gove	nment	
	2021	2020	2021	2020	2021	2020	
Program Revenues		Y					
Charges for services	\$ 76,925,815	\$ 73,628,599	\$ 3,764,699	\$ 2,429,774	\$ 80,690,514	\$ 76,058,373	
Grants and contributions	506,019	710,523	90,658	77,061	596,677	787,584	
General Revenues							
Unrestricted net							
investment earnings	72,873	358,413	-	-	72,873	358,413	
Other	4,908,621	9,536,770	-	-	4,908,621	9,536,770	
Member contributions	109,173	-	-	-	109,173	-	
Total revenues	82,522,501	84,234,305	3,855,357	2,506,835	86,377,858	86,741,140	
Program Expenses							
Fire protection services	63,968,556	68,794,693	-	-	63,968,556	68,794,693	
Emergency management	4,128,778	3,997,859	-	-	4,128,778	3,997,859	
Wildfire protection services	-	-	3,710,040	2,667,402	3,710,040	2,667,402	
Interest on long-term debt	239,681	315,594	4,154	6,868	243,835	322,462	
Total expenses	68,337,015	73,108,146	3,714,194	2,674,270	72,051,209	75,782,416	
Excess (deficiency)							
before transfers	14,185,486	11,126,159	141,163	(167,435)	14,326,649	10,958,724	
Transfers	(148,100)	(151,302)	257,273	151,302	109,173	-	
Change in net assets	14,037,386	10,974,857	398,436	(16,133)	14,435,822	10,958,724	
Net position - beginning	29,856,245	18,910,301	912,868	929,001	30,769,113	19,839,302	
Increase in inventory	133,420	(28,913)	-	-	133,420	(28,913)	
Net position - ending	\$ 44,027,051	\$ 29,856,245	\$ 1,311,304	\$ 912,868	\$ 45,338,355	\$ 30,769,113	

## UNIFIED FIRE AUTHORITY

## ANNUAL FINANCIAL REPORT

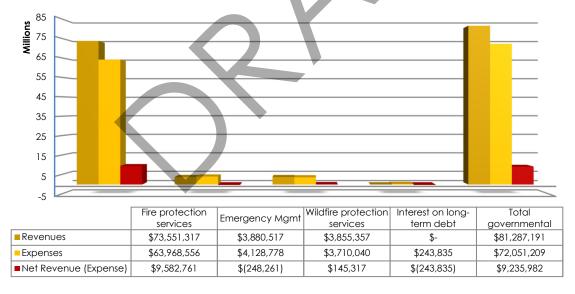
## MANAGEMENT'S DISCUSSION AND ANALYSIS June 30, 2021

Program revenues consist of charges for services as well as grants and contributions. Total combined program revenue in 2021 increased \$4,441,234 (6%) from 2021 to 2020. Charges for services include amounts received from those who purchase, use or directly benefit from or are affected by a program, such as member fees, as well as fees paid for ambulance transport, emergency management, wildland firefighting, etc. Member fees, which account for approximately 70% of UFA's charges for services, rose \$1,043,377 (2%) as a result of an increase in fees approved by the UFA Board. Reimbursements increased by \$2,458,872 primarily due to greater reimbursements for EMAC and USAR deployments, increased reimbursements from Salt Lake County and UFA members for COVID-19 response, and member reimbursements for emergency management planner services than were received in 2020. Wildland fees increased \$1,322,682 (72%) due to a busy 2020 wildfire season. These increases were offset by a decrease in emergency management fees (\$530,000) due to budget cuts by Salt Lake County, other fees (\$209,592), and grants (\$190,907).

Ambulance service revenues are the second largest source of revenue for UFA (12% of UFA charges for services in 2021) and continue to provide a significant contribution to UFA's budget. The adjacent table shows ambulance activity for the past five years. Ambulance transport fee collections increased \$546,802 (6%) due to increased base rates set by the State of Utah and ambulance staffing changes during the fiscal year.

	Trans	sports		Collections				
	Annual #	% Change	_	Annual \$	% Change			
6/30/2021	11,039	6%	\$	9,402,171	6%			
6/30/2020	10,453	1%	\$	8,855,369	16%			
6/30/2019	10,310	-1%	\$	7,648,224	9%			
6/30/2018	10,393	-7%	\$	7,006,776	-17%			
6/30/2017	11,194	-2%	\$	8,398,626	8%			

#### Program Expense and Revenue - Governmental Activities For the Fiscal Year Ended June 30, 2021



Program expenses decreased \$3,731,207 (5%) compared to the prior year, due primarily to the net effect of:

- Net operational personnel cost increases of more than \$5.8 million including new full-time allocations, USAR and EMAC deployments, staffing for increased response to COVID-19 activation, merit raises and cost of living increase (CPI), and increased overtime to maintain minimum staffing levels.
- More than \$8.9 million decrease in benefit costs related to GASB 68 reporting requirements for pensions
- Decrease in other post-employment benefit (OPEB) obligations of approximately \$750,000 compared to an increase of \$33,000 in 2020

General revenues include all revenues that do not qualify as program revenues, such as investment earnings, gain/loss on sale of capital assets, capital contributions, and other miscellaneous revenues. General revenues decreased \$4,804,516 (49%) compared to the previous fiscal year. This decrease is mainly due to decreased nonemployee contributions recognized in connection with GASB 68 reporting (\$4.6 million in 2021 compared to \$9.1 million in 2020).

## MANAGEMENT'S DISCUSSION AND ANALYSIS June 30, 2021

#### **FINANCIAL ANALYSIS OF UFA'S FUNDS**

Governmental Funds: As of June 30, 2021, the aggregate fund balance of UFA's governmental funds decreased \$370,102 (2%) to \$18,611,639. The decrease is primarily due to budgeted use of committed fund balances for capital replacement cash purchases.

Approximately 61% of the aggregate fund balance, or \$11,391,423, is unassigned and is available for appropriation by the UFA Board. Unassigned fund balance on June 30, 2021, decreased \$1,448,855 (22%) compared to 2020. Unassigned fund balance includes \$3,658,330 required by the State of Utah to be retained as fund balance (5% of fiscal year 2021 general fund revenues), leaving a balance of \$7,733,093 available for appropriation.

The remaining fund balance is not available for new spending because it has already been obligated:

#### Fund Balances - Governmental Funds At June 30, 2021

## Unassigned \$11,391,423 61% Committed \$4,747,202 26% Assigned Nonspendable \$1,304,338 \$1,168,676 7% 6%

#### Assigned \$1,304,338:

- Encumbrances \$245,005
- Special revenue \$1,058,333

#### Committed \$4,747,202:

- Compensated absences \$785,940
- Retirement contributions \$103,220
- Capital acquisitions \$3,858,042

#### Nonspendable \$1,168,676:

- Inventory \$1,022,833
- Prepaid \$145,843

Business-Type Funds: As of June 30, 2021, UFA's business-type fund net position decreased \$398,437 (44%) from 2020. The increase in net position resulted from a busy 2021 wildfire season. The Wildland program plans to utilize existing net assets for expenses associated with starting up the 2022 wildfire season and reserving funds for vehicle replacement. The division continues to focus on action-oriented and meaningful solutions to mitigate the threat of wildfire. Division resources engage in wildfire prevention and mitigation strategies that improve the resiliency of our communities.

#### **GENERAL FUND BUDGETARY HIGHLIGHTS**

#### Significant variations in actual results compared to final budget:

- Budget exceeded actual grants due to a delay of the Assistance to Firefighters (AFG) grant program resulting from the COVID-19 pandemic (\$266,873). The grant performance period has been extended through March 2022.
- Budget exceeded actual member pass-through contributions by \$779,670 due to a delay in revenue recognition. UFA billed its members directly, for their portion of UFA's additional COVID-19 costs but elected to defer the revenues until the following fiscal year (FY21/22).
- Budget exceeded actual investment income due primarily due to low interest rates
- Staffing vacancies, offset by excess overtime to retain staffing levels, provided savings in actual salaries and benefits expenditures of nearly \$2.6 million compared to budget.
- Delays in administrative spending due to COVID-19 resulted in cost savings: travel and training (\$114,743), professional fees (\$88,018), and AFG behavioral health and wellness grant program costs (\$167,680)
- Operating costs savings over \$930,000 resulted primarily from delay of purchases including maintenance, education and training, and the CCTA grant program as well as efficient management of operational needs.

## MANAGEMENT'S DISCUSSION AND ANALYSIS June 30, 2021

#### Significant differences between the original budget and the final budget:

- \$628,481 increase in ambulance revenue and personnel costs due to a mid-year market adjustment for sworn staff
- \$406,784 increase in grants and donations, including \$18,305 of donations from local businesses and community members as well as multiple grants, including: AFG grant program for behavioral health and wellness postponed from 2020 due to COVID-19 (\$328,186), EMS equipment and training (\$24,374), an explosive detection canine and tactical gear for Special Enforcement (\$22,000), and rescue task force (RTF) equipment purchases (\$13,919)
- \$3,304,539 increase in reimbursements: member contributions (\$1,278,839) related to UFA's COVID-19 pandemic response (reimbursement of staffing, supplies, and equipment), EMAC wildfire deployments (\$1,265,765) and related equipment and personnel costs, as well as USAR deployments and related personnel and support costs (\$759,935)
- \$250,000 increase in transfers in to replenish fund balance for a repayment from Wildland for funds loaned in 2020
- \$408,227 increase in transfers out for EMAC equipment reimbursements including transfers to Fire Capital Replacement, Emergency Management Capital Replacement, and Wildland Funds

For detailed budgetary comparison schedules, see the Required Supplementary Information section, beginning on page 43.

#### **CAPITAL ASSET AND DEBT ADMINISTRATION**

Capital Assets: UFA's investment in capital assets on June 30, 2021, was \$17,153,824 (net of \$46,432,201 depreciation). Capital assets decreased over \$4.1 million (20%) over the prior fiscal year, due to the fact that depreciation (\$4,412,869) and net disposals (\$188,858) outweighed 2021 net additions (\$422,581).

#### Capital Assets, Net of Depreciation As of June 30,

	<u>Governmen</u>	tal Activities	Business-Ty	oe Activities	To	tal	Total %
	2021	2020	2021	2020	2021	2020	Change
Building and improvements	\$ 2,644,412	\$ 2,749,956	\$ 2,077	\$ 2,392	\$ 2,646,489	\$ 2,752,348	-4%
Computer software & equipment	602,375	912,104	-	-	602,375	912,104	-34%
Construction in progress	-	192,440	-	-	-	192,440	-100%
Furniture & equipment	3,706,600	4,356,136	-	-	3,706,600	4,356,136	-15%
Land & improvements	519,349	536,221	-	-	519,349	536,221	-3%
Transportation equipment	9,031,451	11,777,659	647,560	806,061	9,679,011	12,583,720	-23%
	\$ 16,504,187	\$ 20,524,516	\$ 649,637	\$ 808,453	\$ 17,153,824	\$ 21,332,969	-20%

Major capital assets for Governmental activities put in service during the year ended June 30, 2021, included:

- Medium and heavy apparatus capital maintenance totalina \$61,238
- Light fleet purchased having a total cost of \$112,311
- Breathing air compressors with net book value of \$109,173 transferred from Unified Fire Service Area

For more information on capital assets and depreciation, see Note 4, on page 28.

Long-term Debt: During the year, UFA made principal and interest payments on long-term debt totaling \$3,800,556. For more information on UFA's long-term debt, see Notes 6 and 10.

## MANAGEMENT'S DISCUSSION AND ANALYSIS June 30, 2021

#### **ECONOMIC FACTORS AND NEXT YEAR'S BUDGETS**

Like most organizations, UFA's economic condition has been stressed by the effects of the continuing global coronavirus pandemic. The entities that make up UFA have widely developed and diverse economic sectors with solid growth in taxable sales, construction activity, and household income with a low unemployment rate. Because of this, UFA was able to withstand the pandemic well and remain in a strong economic position. UFA is the largest fire department in the State of Utah. As of June 30, 2021, UFA responds from 24 operating stations serving an estimated 430,000 residents in fifteen municipalities and unincorporated Salt Lake County, UFA has 694 total employees, 443 fulltime sworn firefighters and 57 full-time civilian staff. In 2020, UFA responded to 34,029 emergency incidents.

A complete and updated strategic plan was adopted in December 2017. The three-year plan covered 2018-2020. In January 2021, UFA adopted an updated plan cover 2021-2023.

#### The Sustaining Goals are:

- **Best Practices**
- Community and Partner Involvement
- Resilient Culture
- **Professional Development**
- Well-being of our People

#### The Key Initiatives are:

- Enhanced Leadership
- Improved Emergency Services Delivery
- Improved Community Involvement
- Improve Behavioral Health



The fiscal year 21/22 budget has been approved and includes an average increase of 3.50% to each of the entities' member fee. The member fee increase is being used mainly to cover the full year wages for the market adjustment approved by the Board in FY20/21 to meet the Board's adopted goal of being in the "top 3", to provide 2% of base pay in a VEBA contribution for all employees, and to improve our ambulance deployment in Taylorsville and Eagle Mountain. UFA continues to work to gain efficiencies in support services.

The COVID-19 pandemic has caused stress on the FY20/21 budget, but we identified funding through our members that was used to offset additional costs incurred combatting the pandemic. Most of these additional costs were to provide "COVID leave" for staff who were infected with coronavirus. This leave was also available to care for family members with COVID. Finally, we used these funds to purchase additional PPE needed to protect our firefighters as they responded to many calls involving COVID.

UFA approved the purchase of \$11.8M of capital replacement purchases. This will be used to replace three type-1 engines, four type-6 engines, two ladder trucks, five ambulances, twelve staff vehicles, and other equipment.

UFA continues to support our neighboring states by sending our staff on EMAC and USAR deployments. These employees help fight the wildfires and other natural disasters in these states.

During the FY20/21 fiscal year, Riverton and Herriman City made the decision to separate from UFSA and become direct UFA members. The Town of Alta voted to join UFSA instead of being a direct UFA member. These changes in UFSA membership will not have an effect of UFA operations.

UFA's Finance Committee, Benefits and Compensation Committee, Local 1696 of the International Association of Firefighters, and UFA Administration, are continually working on the long-term plan for wages and benefits of UFA employees. This plan will impact budget outcomes in the future. Wages and benefits comprise approximately 80% of the overall budget.



## STATEMENT OF NET POSITION June 30, 2021

	Primary Government			
	Governmental	Business-Type	Total	
	Activities	Activities	2021	
ASSETS				
Cash and cash equivalents	\$ 19,116,475	\$ 311,581	\$ 19,428,056	
Receivables	4,909,783	738,820	5,648,603	
Inventory	1,022,833	-	1,022,833	
Prepaid expense	145,843	-	145,843	
Capital assets, net of depreciation	16,504,187	649,637	17,153,824	
Net pension asset	42,353,997	188,657	42,542,654	
TOTAL ASSETS	84,053,118	1,888,695	85,941,813	
DEFERRED OUTFLOWS OF RESOURCES				
Deferred outflows of resources related to pensions	8,395,854	37,398	8,433,252	
Before define we defined to perisions	0,070,001	07,070	0,100,202	
LIABILITIES		•		
Accounts payable	1,025,720	91,712	1,117,432	
Accrued liabilities	3,040,404	260,308	3,300,712	
Noncurrent liabilities				
Due within one year	5,305,532	138,397	5,443,929	
Due in more than one year	10,130,085	-	10,130,085	
Net pension liability	483,220	2,153	485,373	
TOTAL LIABILITIES	19,984,961	492,570	20,477,531	
DEFERRED INFLOWS OF RESOURCES				
Deferred inflows of resources related to pensions	27,438,257	122,218	27,560,475	
Deterted it flows of resources related to perisions	27,430,237	122,210	27,360,473	
NET POSITION				
Net investment in capital assets	10,825,609	511,240	11,336,849	
Restricted for inventory	1,022,833	-	1,022,833	
Restricted for prepaid expense	145,843	-	145,843	
Unrestricted	33,031,469	800,065	33,831,534	
TOTAL NET POSITION	\$ 45,025,754	\$ 1,311,305	\$ 46,337,059	

# STATEMENT OF ACTIVITIES Year ended June 30, 2021

		PRO	OGRAM REVENU	ES	
			Operating	Capital	Net
		Charges for	Grants and	Grants and	(Expense)
Functions/Programs	Expenses	Services	Contributions	Contributions	Revenue
PRIMARY GOVERNMENT:					
GOVERNMENTAL ACTIVITIES:					
Fire protection services	\$ 63,968,556	\$ 74,386,185	\$ 255,513	\$ 17,495	\$ 10,690,637
Emergency management	4,128,778	3,647,506	233,011	-	(248,261)
Interest on long-term debt	239,681	-	-	-	(239,681)
Total governmental activities	68,337,015	78,033,691	488,524	17,495	10,202,695
BUSINESS-TYPE ACTIVITIES:					
Wildland protection services	3,710,040	3,764,699	90,658	-	145,317
Interest on long-term debt	4,154	-	-	-	(4,154)
Total business-type activities	3,714,194	3,764,699	90,658	-	141,163
TOTAL PRIMARY GOVERNMENT	\$ 72,051,209	\$ 81,798,390	\$ 579,182	\$ 17,495	\$ 10,343,858

	PRIMARY GOVERNMENT		
	Governmental		Total
	Activities	Activities	2021
Changes in net assets:			
Net (expense) revenue	\$ 10,202,695	\$ 141,163	\$ 10,343,858
General Revenues:			
Unrestricted net investment earnings	72,873	-	72,873
Miscellaneous	4,818,823	-	4,818,823
Rent	94,896	-	94,896
Gain/(loss) on disposal of capital assets	(5,098)	-	(5,098)
Member contributions	109,173	-	109,173
Transfers	(257,273)	257,273	-
Total general revenues	4,833,394	257,273	5,090,667
Changes in net position	15,036,089	398,436	15,434,525
Net position - beginning	29,856,245	912,869	30,769,114
Decrease in inventory	133,420		133,420
Net position - ending	\$ 45,025,754	\$ 1,311,305	\$ 46,337,059

## BALANCE SHEET GOVERNMENTAL FUNDS June 30, 2021

MΔ		

		Special	Fire Capital	Nonmajor	
	General	Revenue	Projects	Governmental	Total
	Fund	Fund	Fund	Fund	2021
CURRENT ASSETS					
Cash & cash equivalents	\$ 14,601,261	\$ 621,979	\$ 3,797,291	\$ 95,944	\$ 19,116,475
Receivables	2,490,476	99,107	-	-	2,589,582
Related party receivables	1,720,647	599,553	-	-	2,320,201
Inventory	1,022,833	-	-	-	1,022,833
Prepaid expense	142,324	3,519	-	-	145,843
TOTAL ASSETS	19,977,541	1,324,158	3,797,291	95,944	25,194,934
CURRENT LIABILITIES					
Accounts payable	881,397	100,225	35,193	-	1,016,815
Related party payable	6,405	2,500	-	-	8,905
Accrued liabilities	2,821,458	127,404	-	-	2,948,862
TOTAL LIABILITIES	3,709,260	230,129	35,193	-	3,974,582
DEFERRED INFLOWS OF RESOURCES					
Unavailable revenue	2,597,625	11,088		_	2,608,713
TOTAL LIABILITIES AND DEFERRED		71,000			2,000,710
INFLOWS		241,217	35,193	_	6,583,295
	0,000,000	211,217			0,000,270
FUND BALANCES					
Nonspendable:					
Inventory	1,022,833	_	-	_	1,022,833
Prepaid expense	142,324	3,519	_	_	145,843
Spendable:	12,021	0,017			1 10,0 10
Committed for:					
Compensated absences	785,940	_	_	_	785,940
Retirement contributions	82,131	21,089	_	_	103,220
Capital acquisitions	-	-	3,762,098	95,944	3,858,042
Assigned	246,005	1,058,333	-	-	1,304,338
Unassigned - 5% State requiremen	•	-	_	_	3,658,330
Unassigned	7,733,093	_	_	_	7,733,093
TOTAL FUND BALANCES		1,082,941	3,762,098	95,944	18,611,639
	10,0,0,000	1,002,741	0,7 02,070	,,,,,,	10,011,007
TOTAL LIABILITIES, DEFERRED					
INFLOWS, AND FUND BALANCES	\$ 19,977,541	\$ 1,324,158	\$ 3,797,291	\$ 95,944	\$ 25,194,934

## RECONCILIATION OF THE BALANCE SHEET OF GOVERNMENTAL FUNDS TO THE STATEMENT OF NET POSITION Year ended June 30, 2021

Total Fund Balances - (	Governmental Funds
-------------------------	--------------------

\$ 18,611,639

Amounts reported for governmental activities in the Statement of Net Assets are different because:

Capital assets in governmental activities are not financial resources and therefore are not reported in the governmental funds balance sheet. Capital assets consist of the following:

Equipment and improvements 61,590,571 Accumulated depreciation (45,086,385) 16,504,186

Some ambulance receivables are not available soon enough to pay for the current period's expenditure, and therefore, are reported as unearned in the governmental funds balance sheet.

2,608,713

Pension obligations, including the net pension asset, net pension liability, and deferred inflows and outflows of resources relating to pensions, are not obligations of the current period and, therefore, are not recorded in the fund.

Net pension asset

Deferred outflows of resources relating to pensions

Net pension liability

Deferred inflows of resources relating to pensions

(483,220)

(27,438,257)

22,828,374

Some liabilities are not due and payable in the current year and therefore are not reported in the governmental funds balance sheet. These liabilities consist of the following:

Accrued interest on capital leases (91,541)
Capital leases (5,634,973)
Related party note payable (1,661,255)
Compensated absences (5,813,280)
Net OPEB obligation (2,326,109)

Net OPEB obligation (2,326,109) (15,527,158)

Net Position of Governmental Activities \$ 45,025,754

# STATEMENT OF REVENUES, EXPENDITURES AND CHANGES IN FUND BALANCES GOVERNMENTAL FUNDS Year ended June 30, 2021

AA /	OL	DΙ		חוי	9
/V\/	いし		UI	10	

		Special	Fire Capital	Nonmajor	
	General	Revenue	Projects	Governmental	Total
	Fund	Fund	Fund	Fund	2021
REVENUES					,
Member fees	\$ 56,738,664	\$ -	\$ -	\$ -	\$ 56,738,664
Ambulance operations	8,643,732	-	-	-	8,643,732
Fees - Emergency services	-	1,888,703	-	-	1,888,703
Fees - Other	3,254,736	-	-	-	3,254,736
Grants and contributions	273,008	233,011	-	-	506,019
Reimbursements	3,882,738	1,758,803	-	-	5,641,541
Rent income	94,896	-	-	-	94,896
Investment income	56,199	3,653	13,021	-	72,873
Other income	222,626	6,135	(20,000)	-	208,761
TOTAL REVENUES	73,166,599	3,890,305	(6,979)	-	77,049,925
EXPENDITURES					
Current					
Salaries and benefits	60,472,648	2,910,292	-	-	63,382,940
Operations	7,547,857	876,633	300,919	-	8,725,409
General and administrative	1,381,407	17,405	-	-	1,398,812
Capital outlay	113,739	8,926	87,358	103,385	313,408
Debt service	3,659,364	<u> </u>			3,659,364
TOTAL EXPENDITURES	73,175,015	3,813,256	388,277	103,385	77,479,933
EXCESS (DEFICIENCY) OF REVENUES					
OVER (UNDER) EXPENDITURES	(8,416)	77,049	(395,256)	(103,385)	(430,008)
OTHER FINANCING SOURCES (USES)					
Proceeds from sale of assets	_	_	183,760	_	183,760
Transfers in	165,000	_	1,268,417	120,070	1,553,487
Transfers out	(1,542,375)	(268,385)	1,200,417	120,070	(1,810,760)
Total other financing sources (uses)	(1,377,375)	(268,385)	1,452,177	120,070	(73,513)
Total offici infaricing sources (uses)	(1,577,575)	(200,303)	1,432,177	120,070	(70,010)
Net change in fund balances	(1,385,791)	(191,336)	1,056,921	16,685	(503,521)
Fund balances - beginning	14,923,027	1,274,277	2,705,177	79,259	18,981,740
Decrease in inventory	133,420				133,420
Fund balances - ending	\$ 13,670,656	\$ 1,082,941	\$ 3,762,098	\$ 95,944	\$ 18,611,639

# RECONCILIATION OF THE STATEMENT OF REVENUES, EXPENDITURES AND CHANGES IN FUND BALANCES OF GOVERNMENTAL FUNDS TO THE STATEMENT OF ACTIVITIES Year ended June 30, 2021

Net Change in Fund Balances - Total Governmental funds Amounts reported for governmental activities in the Statement of Activities are different because:		\$ (503,521)
Capital outlays are reported as expenditures in governmental funds. However, in the Statement of Activities, the cost of capital assets is allocated over their estimated useful lives as depreciation expense. In the current year, these amounts were as follows:		
Capital outlay  Depreciation expense  Capital asset transfer from member, net of accumulated	313,408 (4,254,053)	
depreciation Disposition of capital assets	109,173 (188,858)	(4,020,330)
Net revenues in the Statement of Activities that do not provide current financials resources are not reported as revenues in the funds.		1,866,315
Pension liabilities do not require current financial resources and therefore are not recorded in governmental funds.		14,053,647
The issuance of long-term debt provides current financial resources to governmental funds, while repayment of the principal of long-term debt consumes current financial resources to governmental funds. Neither transaction, however, has any net effect on net assets.		
Accrued interest on long-term debt Repayment of long-term debt	41,143 3,378,540	3,419,683
Some expenses reported in the Statement of Activities do not require the use of current financial resources and therefore are not reported as expenditures in the funds. These activities consist of the following:		
Decrease in OPEB liabilities	750,815	

220,295

\$ 15,036,089

(530,520)

Decrease in compensated absences

Changes in Net Position of Governmental Activities

# STATEMENT OF NET POSITION PROPRIETARY FUND June 30, 2021

	Wildland Enterprise Fund
ASSETS	
CURRENT ASSETS Cash and cash equivalents Receivables Current assets	\$ 311,581 738,820 1,050,401
NONCURRENT ASSETS Capital assets, net of depreciation Net pension asset TOTAL ASSETS	649,637 188,657 1,888,695
DEFERRED OUTFLOWS OF RESOURCES  Deferred outflows of resources related to pensions	37,398
LIABILITIES  CURRENT LIABILITIES	
Accounts payable Accrued liabilities NONCURRENT LIABILITIES	91,712 260,308
Due within one year Due in more than one year Net pension liability	138,397
TOTAL LIABILITIES	2,153 492,570
DEFERRED INFLOWS OF RESOURCES  Deferred inflows of resources related to pensions	122,218
NET POSITION  Net investment in capital assets  Unrestricted	511,240 800,065
TOTAL NET POSITION	\$ 1,311,305

# STATEMENT OF REVENUES, EXPENSES AND CHANGES IN NET POSITION PROPRIETARY FUND June 30, 2021

	Wildland Enterprise Fund
OPERATING REVENUES	
Wildland fees, net of discounts and allowances of \$69,989	\$ 3,146,534
Fuels mitigation grants Intergovernmental contract fees	90,558 618,165
	3,855,257
ODED ATIMIC EVDENISES	
OPERATING EXPENSES Salaries and benefits	3,002,578
Operations	543,096
General and administrative	5,550
Depreciation and amortization	158,816
TOTAL OPERAT	ING EXPENSES 3,710,040
LOSS FROM	1 OPERATIONS 145,217
NONOPERATING REVENUE (EXPENSE)	
Grants and donations	100
Interest on long-term debt	(4,154)
Income before contributions and transfers	141,163
Transfers in	257,273
CHANGE MANET POSITION	
CHANGE IN NET POSITION	398,436
NET POSITION - BEGINNING	912,869
NET POSITION - ENDING	\$ 1,311,305

## STATEMENT OF CASH FLOWS PROPRIETARY FUND June 30, 2021

	Wildland Enterprise Fund	
CASH FLOWS FROM OPERATING ACTIVITIES  Cash received from customers  Payments to vendors  Payments for general and administrative expenses  Payments to employees  Employee benefits paid	\$ 3,630,437 (490,701) (5,550) (2,197,875) (809,887)	
NET CASH PROVIDED BY OPERATING ACTIVITIES CASH FLOWS FROM NONCAPITAL FINANCING ACTIVITIES Cash received from donors Transfers from other fund Short-term loans from other fund	100 257,273 (250,000)	126,424
NET CASH PROVIDED BY NONCAPITAL FINANCING ACTIVITIES		7,373
CASH FLOWS FROM CAPITAL AND RELATED FINANCING ACTIVITIES Principal paid on long-term debt Interest paid on long-term debt	(135,657) (4,154)	
NET CASH USED IN CAPITAL AND RELATED FINANCING ACTIVITIES		(139,811)
NET DECREASE IN CASH AND CASH EQUIVALENTS		(6,014)
CASH AND CASH EQUIVALENTS - BEGINNING		317,595
CASH AND CASH EQUIVALENTS - ENDING		\$ 311,581
RECONCILIATION OF OPERATING INCOME TO NET CASH USED BY OPERATING ACTIVITIES: Operating income		\$ 145,217
Adjustments to reconcile operating loss to net cash used by op  Depreciation and amortization		158,816
(Increase) decrease in assets:  Accounts receivable		(224,820)
Increase (decrease) in liabilities: Accounts payable Accrued expenses Net pension obligations		52,395 65,071 (70,255)
Net cash provided by operating activities		\$ 126,424

NONCASH ACTIVITY

Depreciation for the year ended June 30, 2019, was \$158,816.

## NOTES TO BASIC FINANCIAL STATEMENTS June 30, 2021

#### NOTE 1 - ORGANIZATION AND SUMMARY OF SIGNIFICANT ACCOUNTING POLICIES

#### Organization

Unified Fire Authority (UFA) was formed July 1, 2004. The political subdivision was organized under an interlocal agreement to provide fire and emergency protection services to its members' jurisdictions. UFA is a separate legal entity, with a seventeen-member board of elected officials, fourteen of which represent the Unified Fire Service Area and three of which represent member municipalities. Board members serve for a specified term and cannot be removed without cause. However, as the members are unable to impose their will and are not financially accountable for UFA, UFA is not reported as a component unit of the members. In January 2021, Herriman and Riverton cities left Unified Fire Service Area and joined UFA as direct members. As of June 30, 2021, UFA members included Unified Fire Service Area (Eagle Mountain, Midvale, Millcreek, Taylorsville, Brighton Township, Copperton Township, Emigration Canyon Township, Kearns Township, Magna Township, White City Township, and unincorporated areas of Salt Lake County); the cities of Cottonwood Heights, Herriman, Holladay, and Riverton; and the Town of Alta.

#### Government-Wide and Fund Financial Statements

Government-wide financial statements (the statement of net position and the statement of activities) report information on all activities of UFA. The effect of interfund activity has been removed from these statements. The statement of activities demonstrates the degree to which the direct expenses of a given program are offset by program revenues. Direct expenses are those which are clearly identifiable with a specific program. Program revenues include: (1) charges to customers who purchase, use, or directly benefit from goods, services, or privileges provided by a given program, and (2) grants and contributions that are restricted to meeting the operational or capital requirements of a particular program. Other items not properly included among program revenues are reported as general revenues.

Fund financial statements present each major individual fund as a separate column. A fund is defined as a fiscal and accounting entity with a self-balancing set of accounts. UFA segregates transactions related to certain functions or activities in separate funds in order to aid financial management and to demonstrate legal compliance.

#### Measurement Focus, Basis of Accounting, and Financial Statement Presentation

The government-wide financial statements are reported using the economic resources measurement focus and the accrual basis of accounting. Revenues are recorded when earned and expenses are recorded when a liability is incurred, regardless of the timing of related cash flows. Grants and similar items are recognized as revenue as soon as all eligibility requirements imposed by the provider have been met.

Governmental fund financial statements are reported using the current financial resources measurement focus and the modified accrual basis of accounting. Revenues are recognized as soon as they are both measurable and available. Revenues are considered to be available when they are collectible within the current period or soon enough thereafter to pay liabilities of the current period. For this purpose, the government considers revenues to be available if they are collected within 90 days of the end of the current fiscal period. UFA considers ambulance revenues to be available if collected within 60 days of the end of the current fiscal period. Grants associated with the current fiscal period are all considered susceptible to accrual and so have been recognized as revenues of the current fiscal period. Expenditures generally are recorded when a liability is incurred, as under accrual accounting.

Governmental funds are those through which most of the governmental functions typically are financed. Governmental fund reporting focuses on the sources, uses and balances of current financial resources. Expendable assets are assigned to the governmental funds according to the purpose for which they may or must be used. Current liabilities are assigned to the fund from which they will be paid. The difference between governmental fund assets and liabilities is reported as fund balance.

Proprietary funds distinguish operating revenues and expenses from non-operating items. Operating revenues and expenses generally result from providing services and producing and delivering goods in connection with a proprietary fund's principal ongoing operations. The principal operating revenues of the enterprise fund is charges to customers for services. Operating expenses for enterprise funds include the cost of service, administrative expenses, and depreciation on capital assets. All revenues and expenses not meeting this definition are reported as non-operating revenues and expenses.

## NOTES TO BASIC FINANCIAL STATEMENTS June 30, 2021

#### NOTE 1 - ORGANIZATION AND SUMMARY OF SIGNIFICANT ACCOUNTING POLICIES (CONTINUED)

UFA has presented the following major governmental funds:

- General Fund the general fund is the main operating fund of UFA, used for all financial resources not
  accounted for in other funds. All general revenues and other receipts that are not restricted by law or
  contractual agreement to some other fund are accounted for in this fund. General operating
  expenditures, fixed charges, and capital improvement costs that are not paid through other funds are
  paid from this Fund.
- Special Revenue Fund the special revenue fund is used to account for funds received and expended for the operation of the Emergency Management function for Salt Lake County.
- Fire Capital Projects Fund this fund is a capital projects fund used to account for funds received and expended for capital replacement for the fire protection divisions of Unified Fire Authority.

UFA's nonmajor governmental fund is a capital projects fund used to account for financial resources to be used for capital replacement for the Emergency Management division of UFA.

UFA also reports the following major proprietary fund:

• Enterprise Fund – this fund is used to account for the operations that are financed and operated in a manner similar to private business enterprises where the intent of the governing body is that the costs (expenses, including depreciation) of providing goods and services to the general public on a continuing basis be financed or recovered similarly through user charges; or where the governing body has decided that periodic determination of revenues earned, expenses incurred and/or net income is appropriate for capital maintenance, public policy, management control, accountability or other purposes. UFA currently operates an enterprise fund for wildland firefighting services that are contracted to other governmental agencies.

#### Cash and Cash Equivalents

Cash equivalents are highly liquid investments with maturities of three months or less when purchased.

#### Investments

Investments of the Agency are stated at cost, which approximates fair value in accordance with GASB No. 72 Fair Value Measurement and Application.

#### Accounts Receivable

Accounts receivable are generally comprised of reimbursement for member fees, ambulance services, Urban Search and Rescue (USAR), and Wildland operations, which are expected to be paid by private and government entities. Accounts receivable are stated at the amount management expects to collect from outstanding balances. UFA calculates its allowance for doubtful accounts based on historical collection rates.

#### Inventory

Inventory consists principally of items for use within fire stations and ambulances including: cleaning, kitchen, and medical supplies; motor vehicle parts and supplies; personal protective equipment; and small tools. Inventory is valued at replacement cost.

#### Deferred Outflows/Inflows of Resources

In addition to assets, financial statements will sometimes report a separate section for deferred outflows of resources. This separate financial statement element, deferred outflows of resources, represents a consumption of net position that applies to a future period(s) and will not be recognized as an outflow of resources (expense/expenditure) until then. In addition to liabilities, the financial statements will sometimes report a separate section for deferred inflows of resources. This separate financial statement element, deferred inflows of resources, represents an acquisition of net position that applies to a future period(s) and will not be recognized as an inflow of resources (revenue) until that time.

## NOTES TO BASIC FINANCIAL STATEMENTS June 30, 2021

#### NOTE 1 - ORGANIZATION AND SUMMARY OF SIGNIFICANT ACCOUNTING POLICIES (CONTINUED)

#### Capital Assets

Capital assets, which include building, improvements, land, and various types of equipment, are reported in the government-wide financial statements as well as the proprietary fund financial statements. Capital assets are defined by UFA as assets with an initial, individual cost of more than \$5,000 and an estimated useful life in excess of one year. Purchased assets are recorded at historical cost. Donated assets are recorded at fair market value at the date of aift.

Major additions are capitalized while maintenance and repairs, which do not improve or extend the life of the respected assets, are charged to expense. No depreciation is recognized on construction in progress until the asset is placed in service. UFA does not possess any infrastructure. UFA uses certain vehicles and station facilities which are owned by its members and are not reflected in capital assets.

Depreciation is computed using the straight-line method over the estimated useful lives of the assets as follows:

Equipment and furniture, including vehicles

Building and improvements

2 – 20 years
5 – 39 years

#### Compensated Absences

For governmental funds, amounts of vested or accumulated vacation that are not expected to be liquidated with expendable available resources are reported as liabilities in the government-wide statement of net position and as expenses in the government-wide statement of activities. No expenditures are reported for these amounts in the fund financial statements. Vested or accumulated vacation leave is recorded as an expense and a liability as the benefits accrue to the employees and are thus recorded in both the government-wide financial statements and the individual fund statements.

Sick pay amounts are charged to expenditures when incurred. Employees may accumulate sick leave up to 960 hours. Accumulated sick leave exceeding 960 hours at the end of each calendar year is paid to employees, at a rate approved by the UFA Board (60% for 2021). Accumulated sick leave is paid to employees upon retirement, at a rate of 25% of the total accumulated leave. Employees that are terminated for any reasons other than retirement are not paid for accumulated sick leave. The liability for accumulated sick pay amounts is not accrued until an employee becomes eligible for retirement.

#### **Pensions**

For purposes of measuring the net pension liability, deferred outflows of resources and deferred inflows of resources related to pensions, and pension expense, information about the fiduciary net position of the Utah Retirement Systems Pension Plan (URS) and additions to/deductions from URS's fiduciary net position have been determined on the same basis as they are reported by URS. For this purpose, benefit payments (including refunds of employee contributions) are recognized when due and payable in accordance with the benefit terms. Investments are reported at fair value.

#### Use of Estimates in the Preparation of Financial Statements

The preparation of financial statements in conformity with U.S. generally accepted accounting principles requires management to make estimates and assumptions that affect the reported amounts of assets and liabilities, disclosure of contingent assets and liabilities at the date of the financial statements, and the reported amounts of revenues and expenses during the reporting period. Actual results could differ from those estimates.

## NOTES TO BASIC FINANCIAL STATEMENTS June 30, 2021

#### NOTE 1 - ORGANIZATION AND SUMMARY OF SIGNIFICANT ACCOUNTING POLICIES (CONTINUED)

Revenues – Exchange and Non-Exchange Transactions

Revenue resulting from exchange transactions, in which each party gives and receives essentially equal value, is recorded on the accrual basis when the exchange takes place. On a modified accrual basis, revenue is recorded in the fiscal year in which the resources are measurable and become available. Available means that the resources will be collected within the current fiscal year or are expected to be collected soon enough thereafter to be used to pay liabilities of the current fiscal year. UFA determines funds to be available of received within 60 days of year end (90 days for intergovernmental revenues).

Non-exchange transactions, in which UFA receives value without directly giving value in return, include grant and donations. On the accrual basis, revenue from grants and donations is recognized in the fiscal year in which all eligibility requirements have been satisfied. Eligibility requirements include: timing requirements, which specify the year when the resources are required to be used or the fiscal year when use is first permitted; matching requirements, in which UFA must provide local resources to be used for a specific purpose; and expenditure requirements, in which the resources are provided to UFA on a reimbursement basis. On a modified accrual basis, revenue from non-exchange transactions must be available before it can be recognized.

#### **Expenditure Recognition**

In governmental funds, expenditures are generally recorded when the related liability is incurred. However, debt service expenditures, as well as expenditures related to compensated absences and claims and judgments, are recorded only when payment is due. Capital asset acquisitions are reported as expenditures, and proceeds of long-term debt and acquisitions under capital leases are reported as other financing sources.

#### Risk Management

Unified Fire Authority is exposed to various risks of loss related to torts; theft of, damage to, and destruction of assets, errors and omissions, and natural disasters for which it carries commercial insurance. UFA also carries commercial workers' compensation insurance. There were no significant reductions in coverage from the prior year, and settlement claims resulting from these risks have not exceeded commercial insurance coverage in any of the past three years.

#### **Audit Services**

Unified Fire Authority does not have a policy in place requiring mandatory auditor rotation. Auditor rotation can provide a "fresh perspective" with respect to an entity's internal controls, accounting processes, and financial reporting practices. Guidance from the Government Finance Officers Association (GFOA) Blue Book states that although mandatory auditor rotation is common in the private sector, the "high level of expertise needed to perform a quality audit of a state or local government often limits competition, which means that a requirement to change audit firms at the end of the audit contract could have the unintended effect of forcing a government to engage the services of a less qualified firm."

In 2020, UFA held a competitive request for proposals (RFP) process to select an auditor. The selection committee consisted of two Board members and one UFA staff. Two proposals were submitted for consideration, including one from the existing audit firm. The committee decided to keep the existing firm in place due to cost and positive history but requested a change in engagement partner to provide for staff rotation and a new perspective. The engagement was awarded for one year, with four one-year renewals.

## NOTES TO BASIC FINANCIAL STATEMENTS June 30, 2021

## NOTE 1 - ORGANIZATION AND SUMMARY OF SIGNIFICANT ACCOUNTING POLICIES (CONTINUED) Net Position/Fund Balances

The difference between assets and deferred outflows and liabilities and deferred inflows is reported as net position on the government-wide financial statements and fund balance on the governmental fund statements. UFA's net position is classified as follows:

- Net investment in capital assets This component of net position consists of UFA's total investment in capital assets, net of accumulated depreciation, reduced by the outstanding debt obligations related to those assets. To the extent debt has been incurred, but not yet expended for capital assets, such amounts are not included as a component of net investment in capital assets.
- Restricted for inventory.— This component of net position consists of net position related to inventory on hand.
- Restricted for prepaid expense This component of net position consists of net position related to funds paid to vendors prior to receipt of goods and/or services.
- Unrestricted This component of net position consists of net position that do not meet the definition of "restricted" or "net investment in capital assets". Utah code 10-6-116(4) requires that entities maintain 5% of total general fund revenues as a minimum fund balance. As of June 30, 2021, UFA was required to maintain \$3,658,330 (5% of fiscal year 2021 General fund revenues).

In the governmental fund statements, fund balances are classified as nonspendable, restricted, committed, assigned, or unassigned. Restricted represents those portions of fund balance where constraints placed on the resources are either externally imposed or imposed by law through constitutional provisions or enabling legislation. Committed fund balance represents amounts that can only be used for specific purposes pursuant to constraints imposed by formal action of the UFA Board, such as an appropriation. Assigned fund balance is constrained by the Board's intent to be used for specific purposes, by directive of the Board or Finance Committee. When an expenditure is incurred for purposes for which restricted, committed, assigned and unassigned resources are available, UFA generally uses restricted resources first, followed by committed and assigned resources, before unassigned resources are used.

#### NOTE 2 - CASH AND CASH EQUIVALENTS

Cash and cash equivalents consisted of the following at June 30, 2021:

	Activities		Activities	Total		
Unrestricted cash - net of outstanding checks Public Treasurer's Investment Fund Restricted cash and cash equivalents	\$	3,031,641 16,084,834 -	\$ - 311,581 -	\$	3,031,641 16,396,415 -	
Total cash and cash equivalents	\$	19,116,475	\$ 311,581	\$	19,428,056	

Governmental Rusiness-Type

The State of Utah Money Management Council has the responsibility to advise the State Treasurer about investment policies, promote measures and rules that will assist in strengthening the banking and credit structure of the State, and review the rules adopted under the authority of the Utah Money Management Act that relate to the deposit and investment of public funds.

UFA follows the requirements of the Utah Money Management Act in handling its depository and investment transactions. The Act requires depositing of UFA's funds in a qualified depository. The Act defines a qualified depository as any financial institution whose deposits are insured by an agency of the Federal Government and which has been certified by the State Commissioner of Financial Institutions as meeting the requirements of the Act and adhering to the rules of the Utah Money Management Council.

## NOTES TO BASIC FINANCIAL STATEMENTS June 30, 2021

#### NOTE 2 - CASH AND CASH EQUIVALENTS (CONTINUED)

#### Deposits

Custodial credit risk for deposits is the risk that, in the event of a bank failure, the local government's deposits may not be recovered. UFA's deposits are insured up to \$250,000 per institution by the Federal Deposit Insurance Corporation. Deposits above \$250,000 are exposed to credit risk. As of June 30, 2021, UFA's deposits had a bank balance of \$3,280,044, of which \$250,000 is insured and \$3,030,044 is uninsured and uncollateralized. Utah State Law does not require deposits to be insured or collateralized. UFA does not have a formal policy for custodial credit risk.

#### Investments

The Money Management Act defines the types of securities authorized as appropriate investments for UFA's funds and the conditions for making investment transactions. Investment transactions may be conducted only through qualified depositories, certified dealers, or directly with issuers of the investment securities.

These statutes authorize UFA to invest in negotiable or nonnegotiable deposits of qualified depositories and permitted negotiable depositories; repurchase and reverse repurchase agreements; commercial paper that is classified as "first tier" by two nationally recognized statistical rating organizations, one of which must be Moody's Investors Services or Standard & Poor's; bankers' acceptances; obligations of the United States Treasury including bills, notes, and bonds; bonds, notes, and other evidence of indebtedness of political subdivisions of the State; fixed rate corporate obligations and variable rate securities rated "A" or higher, or the equivalent of "A" or higher, by two nationally recognized statistical rating organizations; shares or certificates in a money market mutual fund as defined in the Money Management Act; and the Utah State Public Treasurers' Investment Fund (PTIF).

The Utah State Treasurer's Office operates the PTIF which is available for investment of funds administered by any Utah public treasurer. The PTIF is not registered with the SEC as an investment company. The PTIF is authorized and regulated by the Money Management Act. The Act established the Money Management Council which oversees the activities of the State Treasurer and the PTIF and details the types of authorized investments.

The entire balance has a maturity of less than one year. The PTIF pool has not been rated. The PTIF is reported as a fiduciary fund by the State of Utah in its Comprehensive Annual Financial Report. A copy of the report may be obtained online at <a href="http://treasurer.utah.gov/investor-information/comprehensive-annual-financial-report-cafr/">http://treasurer.utah.gov/investor-information/comprehensive-annual-financial-report-cafr/</a>.

Deposits in the PTIF are not insured or otherwise guaranteed by the State of Utah, and participants share proportionally in any realized gains or losses on investments. The PTIF operates and reports to participants on an amortized cost basis. The participant's balance is their investment deposited in the PTIF plus their share of income, gains, and losses net of administration fees which is allocated to each participant on the ratio of each participant's share to the total funds in the PTIF. The participant's monthly investment amount is based upon their average daily balance.

At June 30 and December 31 each year, the fair value of the investments is determined to enable participants (public entities having those year ends) to adjust their investments in the pool. As of June 30, 2021, UFA had \$16,396,415 invested in PTIF which had a fair value of \$16,451,382. The fair value of the PTIF investment pool is approximately equal to the value of the pool shares. The fair value of the PTIF investments is measured using Level 2 inputs as noted below.

## NOTES TO BASIC FINANCIAL STATEMENTS June 30, 2021

#### NOTE 2 - CASH AND CASH EQUIVALENTS (CONTINUED)

Fair Value of Investments

The agency measures its investments using fair value measurement guidelines established by generally accepted accounting principles. These guidelines recognize a three-tiered value hierarchy as follows:

- Level 1: Quoted prices for identical investments in active markets
- Level 2: Observable inputs other than quoted market prices
- Level 3: Unobservable inputs

Interest Rate Risk is the risk that changes in interest rates will adversely affect the fair value of an investment. UFA manages its exposure to declines in fair value by investment mainly in the PTIF and by adhering to the Money Management Act. The Act requires that the remaining term to maturity of investments may not exceed the period of availability of the funds to be invested. UFA's investment policy limits the term of investments to a maximum maturity that shall not exceed five years in order to manage its exposure to fair value losses arising from increasing interest rates. The investment policy also specifies that UFA's investment portfolio will remain sufficiently liquid to enable UFA to meet all operating requirements which might be reasonably anticipated.

Custodial Credit Risk for investments is the risk that, in the event of a failure of the counterparty, UFA will not be able to recover the value of the investment or collateral securities that are in possession of an outside party. UFA's policy for limiting the credit risk of investments is to comply with the Money Management Act, as previously discussed. All of UFA's investments at June 30, 2021, were with the PTIF and therefore are unrated and are not categorized as to custodial credit risk.

Concentration of credit risk is the risk of loss attributed to the magnitude of a government's investment in a single issuer. UFA's policy for reducing this risk of loss is to comply with the Rules of the Money Management Council, as applicable. Rule 17 of the Money Management Council limits investments in a single issuer of commercial paper and corporate obligations to 5-10% depending upon the total dollar amount held in the portfolio.

#### NOTE 3 - RECEIVABLES

Accounts receivable as of June 30, 2021, consist of the following:

	General Fund	Special Revenue Fund	Capital Projects Fund	Total Governmental Activities	Wildland Enterprise Fund
Accounts receivable					
Due from other governments	\$ 55,790	\$ -	\$ -	\$ 55,790	\$ 690,441
Ambulance services	5,036,714	-	-	5,036,714	-
Accrued revenues	23,155	-	-	23,155	-
Related party receivable	1,720,647	599,553	-	2,320,201	48,378
Miscellaneous	19,522			19,522	
Total accounts receivable	6,855,828	599,553	-	7,455,382	738,820
Grants receivable	200,052	99,107	-	299,159	-
Allowance for uncollectible accounts	(2,844,757)			(2,844,757)	
Total Receivables	\$ 4,211,123	\$ 698,660	\$ -	\$ 4,909,783	\$ 738,820

## NOTES TO BASIC FINANCIAL STATEMENTS June 30, 2021

#### NOTE 4 - CAPITAL ASSETS

The changes in capital assets for the year ended June 30, 2021, are as follows:

	July 1, 2020			Additions/ ransfers In	oisposals/ ansfers Out	June 30, 2021
Governmental activities:					 	
Capital assets not being depreciated:						
Construction in progress	\$	192,440	\$	-	\$ (192,440)	\$ -
Land		416,277			 	 416,277
Total capital assets not being depreciated		608,717			 (192,440)	 416,277
Capital assets being depreciated:						
Building and improvements		3,703,902		-	-	3,703,902
Computer software and equipment		3,593,257		-	(323,228)	3,270,029
Furniture and equipment		8,999,352		425,655	(425,575)	8,999,432
Land improvements		294,250		_		294,250
Transportation equipment		46,030,796		173,549	(1,297,662)	44,906,683
Total capital assets being depreciated		62,621,557	4	599,204	(2,046,465)	61,174,296
Less accumulated depreciation for:						
Building and improvements		(953,946)		(105,544)	_	(1,059,490)
Computer software and equipment		(2,681,153)		(309,729)	323,228	(2,667,654)
Furniture and equipment		(4,643,216)		(1,067,833)	418,217	(5,292,832)
Land improvements		(174,306)		(16,872)	-	(191,178)
Transportation equipment		(34,253,137)		(2,919,757)	1,297,662	(35,875,232)
Total accumulated depreciation		(42,705,758)		(4,419,735)	2,039,107	(45,086,386)
Total capital assets being depreciated, net	P	19,915,799		(3,820,531)	 (7,358)	 16,087,910
Total capital assets, net	\$	20,524,516	\$	(3,820,531)	\$ (199,798)	\$ 16,504,187
Business-Type activities:						
Capital assets being depreciated:						
Building and improvements	- 1	3,152		-	-	3,152
Computer software and equipment	1	6,694		-	(6,694)	-
Furniture and equipment		17,000		-	-	17,000
Transportation equipment		1,975,300	_		 	1,975,300
Total assets being depreciated		2,002,146		_	(6,694)	1,995,452
Less accumulated depreciation for:					• • •	
Building and improvements		(760)		(315)	-	(1,075)
Computer software and equipment		(6,694)		-	6,694	- 1
Furniture and equipment		(17,000)		-	-	(17,000)
Transportation equipment		(1,169,239)		(158,501)	 _	(1,327,740)
Total accumulated depreciation		(1,193,693)		(158,816)	 6,694	 (1,345,815)
Total capital assets, net	\$	808,453	\$	(158,816)	\$ 	\$ 649,637

Depreciation and amortization charged for the year ended June 30, 2021:

•	J	·		Governmental Activities		iness-Type Activities
Fire protection services Emergency services				\$	3,970,582 283,471	\$ 
Wildland services					-	158,816
				\$	4,254,053	\$ 158,816

## NOTES TO BASIC FINANCIAL STATEMENTS June 30, 2021

#### NOTE 5 - COMPENSATED ABSENCES

The changes in compensated absences for the year ended June 30, 2021, are as follows:

	Beginning	Increases	(Decreases)	Ending	
Vacation	\$ 4,717,495	T -//	\$ (2,858,891)		
Sick leave	565,265	1,650,679	(1,641,669)	574,275	
Total compensated absences					
(including \$1,850,238 classified as current)	\$ 5,282,760	\$ 5,031,080	\$ (4,500,560)	\$ 5,813,280	

#### NOTE 6 - CAPITAL LEASES

The following is a summary of transactions affecting capital lease obligations for the fiscal year ended June 30, 2021:

		<u> </u>	(Decreases)	Ending
Governmental	\$ 8,894,4	96 \$ -	\$ (3,259,523)	\$ 5,634,973
Business-Type	274,0	53 -	(135,656)	138,397
Total Capital Lease Obligations	\$ 9,168,5	49 \$ -	<u>\$ (3,395,179)</u>	\$ 5,773,370

UFA's outstanding capital leases from direct borrowings contain a provision that in event of default, outstanding amounts become immediately due if UFA is unable to make payment. Under the terms of all leases, UFA will gain ownership at the time of its last lease payment. Principal remaining at June 30, 2021 is:

	Go	vernmental	Busi	ness-Type
Capital lease collateralized by SCBA equipment, communications equipment, multiple fire apparatus, and ambulances; bearing interest at 2.02% with annual principal and interest payments of \$2,800,000 through December 2021  Capital lease collateralized by a bomb suit, medical equipment,	\$	2,606,163	\$	138,397
thermal imaging cameras, stretchers, light fleet and apparatus, IT equipment, and a building improvement, bearing interest at 2.88% with annual principal and interest payments of \$812,495 through October 2024	\$	3,028,810	\$	
	\$	5,634,973	\$	138,397

As of June 30, 2021, assets recorded under the outstanding leases include transportation equipment and information technology/communications equipment having original cost of \$17,900,346, with \$5,999,768 of accumulated amortization. Amortization, included with depreciation on the financial statements, was \$2,445,645 for the year ended June 30, 2021. Interest on capital leases charged to expense for the year ended June 30, 2021, was \$176,172. The following is a schedule by years of future minimum payments required under the leases together with their present value as of June 30, 2021:

		Governmental		ī	<b>Business-Type</b>	
	Principal	Interest	Total	Principal	Interest	Total
2022	3,331,428	139,875	3,471,303	138,397	2,795	141,192
2023	746,153	66,342	812,495	-	-	-
2024	767,642	44,853	812,495	-	-	-
2025	789,750	22,745	812,495			
Total minimum lease payments	\$ 5,634,973	\$ 273,815	5,908,788	\$ 138,397	\$ 2,795	141,192
Less amount representing interest			(273,815)			(2,795)
Present value of minimum lease payments						
(including \$3,469,825 classified as current)			\$ 5,634,973			\$ 138,397

## NOTES TO BASIC FINANCIAL STATEMENTS June 30, 2021

#### NOTE 7 - PENSION PLAN

#### Plan Description

Eligible plan participants are provided with pensions through the Utah Retirement Systems (the Systems). The Systems are comprised of the following defined benefit pension trust funds:

- Multiple-employer cost-sharing public employee retirement systems:
- Public Employees Noncontributory Retirement System (Noncontributory System)
- Firefighters Retirement System (Firefighters System)
- Tier 2 Public Employees Contributory Retirement System (Tier 2 Public Employees System)
- Tier 2 Public Safety and Firefighter Contributory Retirement System (Tier 2 Public Safety and Firefighters System)
- Public Safety Retirement System (Public Safety System)

The Tier 2 Public Employees System became effective July 1, 2011. Beginning on or after July 1, 2011, all eligible employees who have no previous service credit with any of the Utah Retirement Systems are members of the Tier 2 Retirement System.

The Utah Retirement Systems (Systems) are established and governed by the respective sections of Title 49 of the Utah Code Annotated 1953, as amended. The Systems' defined benefit plans are amended statutorily by the State Legislature. The Utah State Retirement Office Act in Title 49 provides for the administration of the Systems under the direction of the Board, whose members are appointed by the Governor. The Systems are fiduciary funds defined as pension (and other employee benefit) trust funds. URS is a component unit of the State of Utah. Title 49 of the Utah Code grants the authority to establish and amend the benefit terms. URS issues a publicly available financial report that can be obtained by writing Utah Retirement Systems, 560 East 200 South, Salt Lake City, Utah 84102 or visiting the website: <a href="https://www.urs.org">www.urs.org</a>.

oar of condoc

#### **Benefits Provided**

URS provides retirement, disability, and death benefits. Retirement benefits are as follows:

System	Final Average Salary	required and/or age eligible for benefit	Benefit % per year of service	COLA **
Noncontributory System	Highest 3 years	30 years any age 25 years any age* 20 years age 60* 10 years age 62* 4 years age 65	2.0% per year all years	Up to 4%
Public Safety System	Highest 3 years	20 years any age 10 years age 60 4 years age 65	2.5% per year up to 20 years; 2.0% per year over 20 years	Up to 2.5% to 4% depending on the employer
Firefighters System	Highest 3 years	20 years any age 10 years age 60 4 years age 65	2.5% per year up to 20 years; 2.0% per year over 20 years	Up to 4%
Tier 2 Public Employees System	Highest 5 years	35 years any age 20 years age 60* 10 years age 62* 4 years age 65	1.5% per year all years	Up to 2.5%
Tier 2 Public Safety and Firefighter System	Highest 5 years	25 years any age 20 years age 60* 10 years age 62* 4 years age 65	1.5% per year to June 2020; 2.0% per year July 2020 to present	Up to 2.5%

<sup>\*</sup> With actuarial reductions



<sup>\*\*</sup> All post-retirement cost-of-living adjustments are non-compounding and are based on the original benefit except for Judges, which is a compounding benefit. The cost-of-living adjustments are also limited to the actual Consumer Price Index (CPI) increase for the year, although unused CPI increases not met may be carried forward to subsequent years.

## NOTES TO BASIC FINANCIAL STATEMENTS June 30, 2021

#### NOTE 7 - PENSION PLAN (CONTINUED)

Contributions

As a condition of participation in the Systems, employers and/or employees are required to contribute certain percentages of salary and wages as authorized by statute and specified by the URS Board. Contributions are actuarially determined as an amount that, when combined with employee contributions (where applicable) is expected to finance the costs of benefits earned by employees during the year, with an additional amount to finance any unfunded actuarial accrued liability. Contribution rates as of June 30, 2021, are as follows:

	Employee Paid	Paid by Employer for Employee	Employer Contribution Rates	Employer Rate for 401(k) Plan
Contributory System				
Local Governmental Division Tier 2	N/A	N/A	15.80%	89.00%
Noncontributory System				
Local Governmental Division Tier 1	N/A	N/A	18.47%	N/A
Public Safety Retirement System				
Tier 2 DB Hybrid Public Safety	N/A	2.27%	26.99%	N/A
Other Division A Noncontributory Tier 1	N/A	N/A	35.71%	N/A
Firefighters System				
Division B Tier 1	N/A	16.71%	7.24%	N/A
Tier 2 DB Hybrid Firefighters	N/A	2.27%	14.08%	N/A
Tier 2 DC Only				
Local Government	N/A	N/A	6.69%	10.00%
Public Safety	N/A	N/A	12.99%	14.00%
Firefighters	N/A	N/A	0.08%	14.00%

<sup>\*</sup> Tier 2 rates include a statutory required contribution to finance the unfunded actuarial accrued liability of Tier 1 plans.

Contributions reported are the URS Board-approved required contributions by System. Contributions in the Tier 2 Systems are used to finance the unfunded liabilities in the Tier 1 System. For the fiscal year ended June 30, 2021, the employer and employee contributions to the Systems were as follows:

	Employer		Employee
	Contributions		Contributions
Noncontributory System	\$	489,834	N/A
Public Safety System		43,376	-
Firefighters System		6,175,001	-
Tier 2 Public Employees System		165,545	-
Tier 2 Public Safety & Firefighter System		930,295	-
Tier 2 DC Only System		27,112	N/A
Tier 2 DC Public Safety and Firefighter System		833	N/A
	\$	7,831,996	\$ -

## NOTES TO BASIC FINANCIAL STATEMENTS June 30, 2021

#### NOTE 7 - PENSION PLAN (CONTINUED)

Combined Pension Assets, Liabilities, Expense, and Deferred Outflows of Resources and Deferred Inflows of Resources Related to Pensions

At June 30, 2021, we reported a net pension asset of \$42,542,654 and a net pension liability of \$485,374.

	12/31/2020 Measurement Date				_ Proportionate		
	Net I	Pension	١	let Pension	Proportionate	Share	
	A	sset		Liability	Share	12/31/2019	Change
Noncontributory System	\$	-	\$	162,786	0.3173565%	0.2876441%	0.0297124%
Public Safety System		-		89,249	0.1074971%	0.1086923%	-0.0011952%
Firefighters System	42,	542,654		-	31.5750705%	30.3516842%	1.2233863%
Tier 2 Public Employees System		-		10,238	0.0711800%	0.0586519%	0.0125281%
Tier 2 Public Safety & Firefighter System		-		223,101	2.4873380%	2.1378496%	0.3494884%
Total Net Pension Asset/Liability	\$ 42.	542.654	\$	485,374			

The net pension asset and liability was measured as of December 31, 2020. The total pension liability used to calculate the net pension asset and liability was determined by an actuarial valuation as of January 1, 2020, and rolled-forward using generally accepted actuarial procedures. The proportion of the net pension asset and liability is equal to the ratio of the employer's actual contributions to the Systems during the plan year over the total of all employer contributions to the System during the plan year.

For the year ended June 30, 2021, we recognized pension expense of \$(10,731,292).

At June 30, 2021, we reported deferred outflows of resources and deferred inflows of resources relating to pensions from the following sources:

Deferred

	c	Defetted Outflows of	Def	erred Inflows
		Resources	of	Resources
Differences between expected and actual	\$	1,784,883	\$	1,484,854
Changes in assumptions		4,717,363		48,106
Net difference between projected and actual earnings on				
pension plan investments		-		25,723,129
Change in proportion and differences between contributions				
and proportionate share of contributions		210,169		304,386
Contributions subsequent to the measurement date		1,720,837		
	\$	8,433,252	\$	27,560,475

Deferred outflows of resources related to pensions (\$1,720,837) results from contributions made by us prior to our fiscal year end, but subsequent to the measurement date of December 31, 2020. These contributions will be recognized as a reduction of the net pension liability in the upcoming fiscal year. Other amounts reported as deferred outflows of resources and deferred inflows of resources related to pensions will be recognized in pension expense as follows:

	Net Deferred		
	Outflows/		
Year Ended	(1	nflows) of	
December 31,	F	Resources	
2021		(5,595,437)	
2022		(2,989,249)	
2023		(8,489,631)	
2024		(3,952,350)	
2025	\$	18,210	
Thereafter		160,397	

## NOTES TO BASIC FINANCIAL STATEMENTS June 30, 2021

#### NOTE 7 - PENSION PLAN (CONTINUED)

#### Noncontributory System Pension Expense, and Deferred Outflows and Inflows of Resources

For the year ended June 30, 2021, we recognized pension expense of \$225,999. At June 30, 2021, we reported deferred outflows of resources and deferred inflows of resources relating to pensions from the following sources:

		Deferred Outflows of Resources	 erred Inflows Resources
Differences between expected and actual			
experience	\$	218,388	\$ -
Changes in assumptions		-	21,293
Net difference between projected and actual earnings on			
pension plan investments		-	1,188,671
Change in proportion and differences between contributions			
and proportionate share of contributions		111,413	19,481
Contributions subsequent to the measurement date	_	240,961	 
	\$	570,762	\$ 1,229,445

Deferred outflows of resources related to pensions (\$240,961) results from contributions made by us prior to our fiscal year end, but subsequent to the measurement date of December 31, 2020. These contributions will be recognized as a reduction of the net pension liability in the upcoming fiscal year. Other amounts reported as deferred outflows of resources and deferred inflows of resources related to pensions will be recognized in pension expense as follows:

		Ne	t Deferred
		С	outflows/
	Year Ended	(Ir	nflows) of
	December 31,	Re	esources
M			
	2020	\$	(220,458)
	2021		(79,138)
	2022		(402,983)
	2023		(197,065)
	2024		-
	Thereafter		_

#### Public Safety System Pension Expense, and Deferred Outflows and Inflows of Resources

For the year ended June 30, 2021, we recognized pension expense of \$30,244. At June 30, 2021, we reported deferred outflows of resources and deferred inflows of resources relating to pensions from the following sources:

**Deferred** 

	_		<b>.</b> .	
	C	Dufflows of	Det	erred Inflows
		Resources	of	Resources
Differences between expected and actual experience	\$	16,427	\$	86
Changes in assumptions		-		2,538
Net difference between projected and actual earnings on				
pension plan investments		-		115,328
Change in proportion and differences between contributions				
and proportionate share of contributions		2,956		1,480
Contributions subsequent to the measurement date		14,459		
	\$	33,842	\$	119,432

## NOTES TO BASIC FINANCIAL STATEMENTS June 30, 2021

#### NOTE 7 - PENSION PLAN (CONTINUED)

Deferred outflows of resources related to pensions (\$14,459) results from contributions made by us prior to our fiscal year end, but subsequent to the measurement date of December 31, 2020. These contributions will be recognized as a reduction of the net pension liability in the upcoming fiscal year. Other amounts reported as deferred outflows of resources and deferred inflows of resources related to pensions will be recognized in pension expense as follows:

	Net Deferred Outflows/			
Year Ended	(lr	nflows) of		
December 31,	R	esources		
2020	\$	(24,535)		
2021		(14,887)		
2022		(41,511)		
2023		(19,115)		
2024				
Thereafter				

#### Firefighters System Pension Expense, and Deferred Outflows and Inflows of Resources

For the year ended June 30, 2021, we recognized pension expense of \$(11,769,326). At June 30, 2021, we reported deferred outflows of resources and deferred inflows of resources relating to pensions from the following sources:

	Deferred		
	Outflows of	De	ferred Inflows
	Resources	0	f Resources
Differences between expected and actual			
experience	\$ 1,425,286	\$	1,480,009
Changes in assumptions	4,652,568		-
Net difference between projected and actual earnings on			
pension plan investments	-		24,246,627
Change in proportion and differences between contributions			
and proportionate share of contributions	6,028		283,425
Contributions subsequent to the measurement date	931,876		-
	\$ 7,015,758	\$	26,010,061

Deferred outflows of resources related to pensions (\$931,876) results from contributions made by us prior to our fiscal year end, but subsequent to the measurement date of December 31, 2020. These contributions will be recognized as a reduction of the net pension liability in the upcoming fiscal year. Other amounts reported as deferred outflows of resources and deferred inflows of resources related to pensions will be recognized in pension expense as follows:

N - 1 D - 6 - .... - 1

	Net Deterred			
	Outflows/			
Year Ended	(Inflows) of			
December 31,	Resources			
2020	\$	(5,320,737)		
2021		(2,876,478)		
2022		(8,005,178)		
2023		(3,723,786)		
2024		-		
Thereafter		-		

## NOTES TO BASIC FINANCIAL STATEMENTS June 30, 2021

#### NOTE 7 - PENSION PLAN (CONTINUED)

Tier 2 Public Employees System Pension Expense, and Deferred Outflows and Inflows of Resources

For the year ended June 30, 2021, we recognized pension expense of \$100,315. At June 30, 2021, we reported deferred outflows of resources and deferred inflows of resources relating to pensions from the following sources:

	[	Deferred		
	O	ufflows of	Defe	rred Inflows
	Re	esources	of F	Resources
Differences between expected and actual				
experience	\$	9,424	\$	4,688
Changes in assumptions		12,949		372
Net difference between projected and actual earnings on				
pension plan investments		-		29,925
Change in proportion and differences between contributions				
and proportionate share of contributions		17,588		-
Contributions subsequent to the measurement date		89,613		
	\$	129,574	\$	34,985

Deferred outflows of resources related to pensions (\$89,613) results from contributions made by us prior to our fiscal year end, but subsequent to the measurement date of December 31, 2020. These contributions will be recognized as a reduction of the net pension liability in the upcoming fiscal year. Other amounts reported as deferred outflows of resources and deferred inflows of resources related to pensions will be recognized in pension expense as follows:

	Va su Funda	Net Deferre Outflows/		
	Year Ended December 31,	•	flows) of esources	
K				
	2020	\$	(5,024)	
\ '	2021		(2,921)	
	2022		(6,866)	
	2023		(1,942)	
	2024		3,576	
7	Thereafter		18,155	

## NOTES TO BASIC FINANCIAL STATEMENTS June 30, 2021

#### NOTE 7 - PENSION PLAN (CONTINUED)

Tier 2 Public Safety and Firefighter System Pension Expense, and Deferred Outflows and Inflows of Resources For the year ended June 30, 2021, we recognized pension expense of \$681,477. At June 30, 2021, we reported deferred outflows of resources and deferred inflows of resources relating to pensions from the following sources:

	D	eferred		
	Ου	tflows of	Def	erred Inflows
	Re	sources	of	Resources
Differences between expected and actual				
experience	\$	115,358	\$	71
Changes in assumptions		51,846		23,903
Net difference between projected and actual earnings on				
pension plan investments		-		142,578
Change in proportion and differences between contributions				
and proportionate share of contributions		72,183		-
Contributions subsequent to the measurement date		443,929		
	\$	683,316	\$	166,552

Deferred outflows of resources related to pensions (\$443,929) results from contributions made by us prior to our fiscal year end, but subsequent to the measurement date of December 31, 2020. These contributions will be recognized as a reduction of the net pension liability in the upcoming fiscal year. Other amounts reported as deferred outflows of resources and deferred inflows of resources related to pensions will be recognized in pension expense as follows:

Year Ended	Outflows/ (Inflows) of			
December 31,	K	esources		
2020 2021 2022 2023 2024	\$	(24,682) (15,824) (33,092) (10,441) 14,635		
Thereafter		142,242		

#### **Actuarial Assumptions**

The total pension liability in the December 31, 2020, actuarial valuation was determined using the following actuarial assumptions, applied to all periods included in the measurement:

Inflation 2.5%

Salary 3.25 – 9.75%, average, including inflation

Investment rate of return 6.95%, net of pension plan investment expense, including inflation

Mortality rates were developed from actual experience dated January 1, 2020. The retired mortality tables are developed using URS retiree experience and are based on gender, occupation and age, as appropriate with projected improvement using 80% of the ultimate rates from the MP-2019 improvement assumption using a base year of 2020. The mortality assumption for active members is the PUB-2010 Employees Mortality Table for public employees, teachers, and public safety members, respectively.

The actuarial assumptions used in the January 1, 2020, valuation were based on the results of an actuarial experience study for the five year period ending December 31, 2019.

### NOTES TO BASIC FINANCIAL STATEMENTS June 30, 2021

#### NOTE 7 -PENSION PLAN (CONTINUED)

The long-term expected rate of return on pension plan investments was determined using a building-block method in which best-estimate ranges of expected future real rates of return (expected returns, net of pension plan investment expense and inflation) are developed for each major asset class and is applied consistently to each defined benefit pension plan. These ranges are combined to produce the long-term expected rate of return by weighting the expected future real rates of return by the target asset allocation percentage and by adding expected inflation. The target allocation and best estimates of arithmetic real rates of return for each major asset class are summarized in the following table:

Asset Class	Target Asset Allocation	Real Return Arithmetic Basis	Long-term expected portfolio real rate of return
Equity securities	37.00%	6.30%	2.33%
Debt securities	20.00%	0.00%	0.00%
Real assets	15.00%	6.19%	0.93%
Private equity	12.00%	9.50%	1.14%
Absolute return	16.00%	2.75%	0.44%
Cash and cash equvialents	0%	0.00%	0.00%
Totals	100.00%		4.84%
Inflation		_	2.50%
Expected arith	metic nominal return		7.34%

The 6.95% assumed investment rate of return is comprised of an inflation rate of 2.5%, a real return of 4.45% that is net of investment expense.

#### Discount rate

The discount rate used to measure the total pension liability was 6.95%. The projection of cash flows used to determine the discount rate assumed that employee contributions will be made at the current contribution rate, and that contributions from all participating employers will be made at contractually required rates that are actuarially determined and certified by the URS Board. Based on those assumptions, the pension plan's fiduciary net position was projected to be available to make all projected future benefit payments of current active and inactive employees. Therefore, the long-term expected rate of return on pension plan investments was applied to all periods of projected benefit payments to determine the total pension liability. The discount rate does not use the Municipal Bond Index Rate. The discount rate remained unchanged at 6.95%.

#### Sensitivity of the proportionate share of the net pension asset and liability to changes in the discount rate

The following presents the proportionate share of the net pension liability calculated using the discount rate of 6.95%, as well as what the proportionate share of the net pension liability would be if it were calculated using a discount rate that is one percentage point lower (5.95 %) or one percentage point higher (7.95%) than the current rate:

1%

	170						
	Decrease		unt Rate	1	% Increase		
	(5.95%) (6.95%)				(7.95%)		
Noncontributory System	\$ 2,822,221	\$	162,786	\$	(2,054,254)		
Public Safety System	376,794		89,249		(144,238)		
Firefighters System	5,585,246	(4:	2,542,654)		(82,048,698)		
Tier 2 Public Employees System	172,269		10,238		(113,712)		
Tier 2 Public Safety and Firefighters	1,051,846		223,101		(437,877)		
Total	\$ 10,008,376	\$ (4	<u>2,057,280</u> )	\$	(84,798,779)		

#### Pension Plan Fiduciary Net Position

Detailed information about the pension plan's fiduciary net position is available separately in the separately issued URS financial report.

## NOTES TO BASIC FINANCIAL STATEMENTS June 30, 2021

#### NOTE 8 - DEFINED CONTRIBUTION SAVINGS PLAN

The Defined Contribution Savings Plans are administered by the Utah Retirement Systems Board and are generally supplemental plans to the basic retirement benefits of the Retirement Systems; but may also be used as a primary retirement plan. These plans are voluntary tax-advantaged retirement savings programs authorized under sections 401(k), 457(b), and 408 of the Internal Revenue code. Detailed information regarding plan provisions is available in the separately-issued URS financial report.

UFA participates in the following Defined Contribution Savings Plans with URS: 401(k), 457(b), Roth IRA, and Traditional IRA plans. Employee and employer contributions to the Utah Retirement Defined Contribution Savings Plans were as follows for the fiscal years ended June 30:

	 2021	 2020	<b>'</b>	2019
Employer contributions - 401 (k)	\$ 515,211	\$ 659,277	\$	538,501
Employee contributions - 401 (k)	554,381	489,785		345,410
Employer contributions - 457	-	-		-
Employee contributions - 457	2,539,724	2,113,816		1,844,245
Employer contributions - Roth IRA	N/A	N/A		N/A
Employee contributions - Roth IRA	445,173	352,486		288,570
Employer contributions - Traditional IRA	N/A	N/A		N/A
Employee contributions - Traditional IRA	4,392	4,100		600

#### NOTE 9 - OTHER POST-EMPLOYMENT BENEFITS

#### Plan Description

Unified Fire Authority provides post-employment health and dental benefits, through a single employer defined benefit plan, to employees who retire from UFA and qualify to retire from the Utah Retirement Systems. No assets are accumulated in a trust that meets the criteria in paragraph 4 of Statement 75.

#### Benefits Provided

Premiums are shared by the retiring eligible employee and UFA. As of June 30, 2021, UFA paid up to 80% of the retiree's health care and dental premiums through SelectHealth and Public Employees Health Program, respectively, on a pay-as-you-go basis. The remainder is paid by the retiree. The benefits, employee and UFA contributions are governed by UFA policy and can be amended at any time. During the year ending June 30, 2021, UFA paid retiree health care and dental premiums of \$105,115.

#### Employees Covered by Benefit Terms

Effective November 20, 2012, the Board approved the dissolution of the Unified Fire Authority Retiree Healthcare Plan. The resolution adopted eliminates the Post-Retirement Insurance Premium for anyone retiring after December 31, 2013. In addition, no member retiring after June 15, 2012, is eligible for a subsidized Medicare Supplement. This plan change eliminated a large portion of the active member liabilities for post-retirement healthcare.

At June 30, 2021, the following employees were covered by the benefit terms:

Inactive employees or beneficiaries currently receiving benefits	39
Inactive employees entitled to but not yet receiving benefit	-
Active employees	
Total Plan Members	39

## NOTES TO BASIC FINANCIAL STATEMENTS June 30, 2021

#### NOTE 9 - OTHER POST-EMPLOYMENT BENEFITS (CONTINUED)

**Total OPEB Liability** 

UFA's total OPEB liability of \$2,326,109 was measured as of June 30, 2021, and was determined by an actuarial valuation as of June 30, 2020.

Actuarial Assumptions and Other Inputs. The total OPEB liability in the June 30, 2020, actuarial valuation was determined using the following actuarial assumptions and other inputs, applied to all periods included in the measurement, unless otherwise specified:

Inflation No explicit inflation assumption used Salary increases Not applicable, all members are inactive

Discount rate 1.92%

Healthcare cost trend rates Initial rate of 7.00%, declining to an ultimate

rate of 4.25% after 13 years

Retirees' share of benefit-related costs 20% of projected health insurance premiums

for retirees

The discount rate should equal the tax-exempt municipal bond rate based on an index of 20-year general obligation bonds with an average AA credit rating as of the measurement date.

Mortality rates were based on the 2020 PR Utah Retiree Mortality Table for Males or Females, as appropriate, with adjustments for mortality improvements based on Scale AA from 2020.

The actuarial assumptions used in the June 30, 2020, valuation were based on assumptions developed for the Utah Retirement System (URS) in which UFA participates.

#### Changes in the Total OPEB Liability

Balance at 6/30/2020	\$ 3,076,924
Changes for the year:	
Interest	72,903
Difference between expected and actual experience	(757,227)
Changes in assumptions or other inputs	136,064
Benefit payments	(202,555)
Net changes	(750,815)
Balance at 6/30/2021	\$ 2,326,109

Changes of assumptions and other inputs reflect a change in the discount rate from 2.45% in 2020 to 1.92% in 2021 and updated mortality rates consistent with the most recent valuation of the Utah Retirement System.

Sensitivity of the total OPEB liability to changes in the discount rate. The following presents the total OPEB liability of UFA calculated using a discount rate of 1.92%, as well as what UFA's total OPEB liability would be if it were calculated using a discount rate that is 1-percentage-lower (.92%) or 1-percentage-point higher (2.92%) than the current discount rate:

	1/0	0.92%	DIS	1. <b>92</b> %	17	2.92%
Total OPEB liability	\$	2,597,996	\$	2,326,109	\$	2,098,337



## NOTES TO BASIC FINANCIAL STATEMENTS June 30, 2021

#### NOTE 9 - OTHER POST-EMPLOYMENT BENEFITS (CONTINUED)

Sensitivity of the total OPEB liability to changes in the healthcare cost trend rates. The following presents the total OPEB liability of UFA calculated using the assumed trend rates, as well as what UFA's total OPEB liability would be if it were calculated using healthcare cost trend rates that are 1-percentage-lower or 1-percentage-point higher than the current healthcare cost trend rates:

مسم مطلات مسم

			н	eaimcare		
			С	ost Trend		
	_ 1% [	ecrease		Rates	1%	6 Increase
Total OPEB liability	\$	2,084,401	\$	2,326,109	\$	2,609,345

#### OPEB Expense and Deferred Outflows of Resources and Deferred Inflows of Resources Related to OPEB

For the year ended June 30, 2021, UFA recognized OPEB expense of \$(548,260). At June 30, 2021, UFA reported deferred outflows of resources and deferred inflows of resources related to OPEB from the following sources:

	Deferred Outflows o Resources	f li	Deferred of esources
Differences between expected and actual experience Changes of assumptions or other inputs	\$ -	\$	-
	\$ -	\$	

Amounts reported as deferred outflows of resources and deferred inflows of resources related to OPEB will be recognized in OPEB expense as follows for the years ending June 30:

	Net Deferred Outflows/ (Inflows)	
2022	\$ -	
2023	_	
2024	_	
2025	-	
2026	-	
Thereafter	_	
Total	\$ -	

#### NOTE 10 - RELATED PARTY TRANSACTIONS

Unified Fire Service Area (UFSA)

Unified Fire Authority received operating fees from its members in the amount of \$56,738,664 during the fiscal year ending June 30, 2021, which represents approximately 73.6% of total UFA governmental revenues. Of these fees, \$45,347,636 was received from the UFSA, which represents approximately 80% of total member fees for the fiscal year. UFSA also paid UFA \$355,202 and \$3,650 for financial management and administrative services and reimbursements, respectively, during the fiscal year ended June 30, 2021. As of June 30, 2021, UFA's accounts receivable included \$4,495 due from UFSA for reimbursements.

In February 2012, UFA entered into an interlocal agreement with UFSA to finance the purchase of a warehouse in West Jordan, Utah. UFSA loaned \$2.5 million to UFA for purchase of the building. The remaining funds (\$1 million) for purchase, relocation, and renovation were provided by UFA. The agreement requires UFA to pay 228 monthly payments of \$15,672. Upon commencement of payments in June 2013, the agreement bears 4% interest. UFA paid \$119,017 principal and \$69,045 interest to UFSA during the fiscal year ended June 30, 2021.

### NOTES TO BASIC FINANCIAL STATEMENTS June 30, 2021

#### NOTE 10 - RELATED PARTY TRANSACTIONS (CONTINUED)

The following is a schedule by years of future minimum payments required under the agreement as of June 30, 2021:

2022	\$ 123,865
2023	128,912
2024	134,164
2025	139,630
2026	145,319
2027-2031	820,375
2032	 168,990
	\$ 1,661,255

#### Salt Lake County (the County)

UFA received operating fees restricted for emergency management from the County totaling \$1,888,703, as well as \$2,927,212 to provide fire protection to the Canyon Recreational areas for the year ended June 30, 2021. UFA also received payments from the County to reimburse costs related to COVID-19 (Coronavirus) response totaling \$1,753,011. Unified Fire Authority operates under a cooperative agreement with the County for telephone services and maintenance of buildings. UFA paid the County for building maintenance and improvements totaling \$11,124 as well as miscellaneous reimbursements of \$103,385 in fiscal year 2021. UFA's accounts payable at June 30, 2021 included \$5,000 due to the County.

The interlocal agreement organizing Unified Fire Authority provides for a sublease of the Emergency Operations Center from the County effective July 1, 2004. Payments required under the lease consist of UFA's proportion (based on usage of facility square footage) of 9% of the total bond payment due by the County for the Salt Lake County Municipal Building Authority Revenue Bonds, Series 1999. Beginning in January 2010, the County reduced UFA's lease payments. Payments for the year ended June 30, 2021, under the lease totaled \$146,669. UFA is currently in discussions with the County regarding lease terms.

#### Salt Lake Urban Search and Rescue (USAR)

UFA is the sponsoring agency for the Salt Lake Urban Search and Rescue (USAR) task force, a non-profit corporation. USAR is one of 28 State and local emergency management task forces designated by the Federal Emergency Management Agency (FEMA) as members of the National Urban Search and Rescue (US&R) Response System. Salt Lake City and Park City also participate in the task force. USAR's Board of Directors consists of four members: two from UFA and two from Salt Lake City.

As sponsoring agency, UFA entered into an agreement with FEMA requiring training and maintenance of a task force for emergency response in accordance with FEMA standards. USAR and UFA entered into a reimbursement agreement for USAR's share of various costs, such as: warehouse storage, office space, office equipment, and utilities. USAR leases approximately 19,000 square feet of warehouse and office space in UFA's new warehouse facility. As of June 30, 2021, future minimum lease receipts under the agreement are \$94,896 for the fiscal year. During the fiscal year ended June 30, 2021, USAR reimbursed UFA for reimbursements including utilities, improvements, maintenance, equipment costs and miscellaneous purchases (\$47,281).

USAR's staffing and daily management is primarily provided by UFA employees. During the fiscal year ended June 30, 2021, USAR reimbursed \$610,535 to UFA for salaries and benefits related to daily operations of the task force. Additionally, USAR reimbursed for training and deployment personnel costs of \$751,634.

Total rent and reimbursements included in related party accounts receivable due from USAR to UFA were \$589,003 at June 30, 2021.

## NOTES TO BASIC FINANCIAL STATEMENTS June 30, 2021

#### NOTE 11 - TRANSACTIONS BETWEEN FUNDS

Legally authorized transfers are treated as interfund transfers and are included in the results of operations in the fund financial statements but are generally excluded from the government-wide financial statements. Interfund transfers are listed below for the year ended June 30, 2021:

	Iransters Out					
		General	:	Special		
Transfers In		Fund	Rev	enue Fund		Total
General Fund	\$	-	\$	165,000	\$	165,000
Fire Capital Projects Fund		1,268,417		-		1,268,417
Emergency Services Capital Projects Fund		-		103,385		103,385
Proprietary Fund		257,273				257,273
Total	\$	1,525,690	\$	268,385	\$	1,794,075

#### NOTE 12 - COMMITMENTS AND CONTINGENCIES

Purchase orders (encumbrances) as of June 30, 2021, for items ordered but not received during the fiscal year are as follows:

Governmental Rusiness-Tyne

Year-end Encumbrances		Activities	ctivities
General Fund	\$	246,005	\$ -
Wildland Enterprise Fund		-	2,563
Special Revenue Fund		250,156	 -
	\$	496,161	\$ 2,563

#### NOTE 12 - SUBSEQUENT EVENT

In October 2021, UFA entered into a long-term debt agreement for conduit financing through Unified Fire Service Area with Bank of America to finance the purchase of various equipment and improvements with an aggregate cost of \$10,808,525. The financing agreement bears 0.8497% interest with annual principal and interest payments of \$1,583,544, beginning October 2021 through October 2027.

### UNIFIED FIRE AUTHORITY

## **REQUIRED SUPPLEMENTARY INFORMATION**

### BUDGETARY COMPARISON SCHEDULE GENERAL FUND June 30, 2021

	OLAM	R FUNDS	Actual	Variance with Final
	Original	Final	Amounts	Budget
REVENUES				
Member fees	\$ 56,738,665	\$ 56,738,665	\$ 56,738,664	\$ (1)
Ambulance operations	8,025,000	8,653,481	8,643,732	(9,749)
Fees - Other	3,324,173	3,327,728	3,254,736	(72,992)
Grants and contributions	134,200	540,984	273,008	(267,976)
Reimbursements	1,328,838	4,668,442	3,882,738	(785,704)
Rent income	94,896	94,896	94,896	-
Investment income	250,000	250,000	56,199	(193,801)
Other income	25,500	124,925	222,626	97,701
TOTAL REVENUES	69,921,272	74,399,121	73,166,599	(1,232,522)
EXPENDITURES				
Current				
Salaries and benefits	59,283,490	63,071,385	60,472,648	2,598,737
Operations	8,057,410	8,517,088	7,583,754	933,334
General and administrative	1,479,440	1,905,930	1,420,556	485,374
Capital outlay	131,740	140,332	113,739	26,593
Debt service	3,659,367	3,659,367	3,659,364	3
TOTAL EXPENDITURES	72,611,447	77,294,102	73,250,061	4,044,041
excess (deficiency) of revenues over (under) expenditures		(2,894,981)	(83,462)	2,811,519
OTHER FINANCING SOURCES (USES)				
Transfers in	165,000	415,000	165,000	(250,000)
Transfers out	(1,151,517)	(1,809,744)	(1,542,375)	267,369
Total other financing sources (uses)	(986,517)	(1,394,744)	(1,377,375)	17,369
Net change in fund balances	(3,676,692)	(4,289,725)	(1,460,837)	2,828,888
Fund balances - beginning	14,923,027	14,923,027	14,923,027	-
Increase in inventory	-	-	133,420	133,420
Fund balances - ending	\$ 11,246,335	\$ 10,633,302	\$ 13,595,610	\$ 2,962,308

### UNIFIED FIRE AUTHORITY

### **REQUIRED SUPPLEMENTARY INFORMATION**

# SPECIAL REVENUE FUND Year ended June 30, 2021

				Variance
	MAJOR	FUNDS	Actual	with
	Original	Final	<b>Amounts</b>	Final Budget
REVENUES				
Fees - Emergency services	\$ 2,083,566	\$ 1,888,703	\$ 1,888,703	\$ -
Grants and contributions	335,316	469,778	233,011	(236,767)
Reimbursements	-	1,757,343	1,758,803	1,460
Investment income	20,000	20,000	3,653	(16,347)
Other income	-	-	6,135	6,135
TOTAL REVENUES	2,438,882	4,135,824	3,890,305	(245,519)
EXPENDITURES				
Current				
Salaries and benefits	1,361,237	3,070,568	2,910,292	160,276
Operations	1,110,834	1,339,421	932,162	407,259
General and administrative	23,510	23,510	17,405	6,105
Capital outlay		8,926	8,926	
TOTAL EXPENDITURES		4,442,425	3,868,785	573,640
EXCESS (DEFICIENCY) OF REVENUES OVER				
(UNDER) EXPENDITURES	(56,699)	(306,601)	21,520	328,121
OTHER FINANCING SOURCES (USES)				
Transfers out	(165,000)	(268,385)	(268,385)	
Total other financing sources (uses)	(165,000)	(268,385)	(268,385)	
	(00)	(== ( 00 ()	(0.4.6.4.5)	
Net change in fund balances	(221,699)	(574,986)	(246,865)	328,121
Francis la ciara de la compaña de	1.074.077	1 074 077	1 074 077	
Fund balances - beginning	1,274,277	1,274,277	1,274,277	- + 200 101
Fund balances - ending	\$ 1,052,578	\$ 699,291	\$ 1,027,412	\$ 328,121

### UNIFIED FIRE AUTHORITY REQUIRED SUPPLEMENTARY INFORMATION

## SCHEDULE OF CHANGES IN UFA'S TOTAL OPEB LIABILITY AND RELATED RATIOS June 30, 2021

Total OPEB liability	2021
Beginning balance	\$ 3,076,924
Service cost	-
Interest	72,903
Changes of benefit terms	-
Differences between expected and actual	
experience	(757,227)
Change of assumptions or other inputs	136,064
Benefit payments	(202,355)
Net change in total OPEB liability	<u>\$ (750,615)</u>
Ending balance	\$ 2,326,309
Covered-employee payroll	\$ -
Total OPEB liability as a percentage of	
covered-employee payroll	N/A

#### Notes to Schedule:

The table represents data available since the implementation of GASB Statement 75 and will increase to ten years over time.

Because all of UFA's OPEB participants are inactive (retired) members, there is no covered payroll associated with the plan.

#### Changes of benefit terms

No changes were made to participant benefits.

#### **Changes of assumptions**

Changes of assumptions and other inputs reflect the effects of changes in the discount rate each period. The following are the discount rates used in each period:

2021	1.92%
2020	2.45%
2019	3.13%
2018	3.62%
2017	3.56%

# SCHEDULE OF THE PROPORTIONATE SHARE OF THE NET PENSION LIABILITY Utah Retirement Systems For the Years Ended

D	Noncontrib- utory Retirement		Public Safety		Firefighters Retirement		Tier 2 Public Employees Retirement		Tier 2 Public Safety and Firefighter Retirement	
Proportion of the net pension liability (asset)	(	0.3173565 %	Ω	1074971 %		31.5750705 %		0.0711800 %	2	 2.4873380 %
Proportionate share of the net pension liability (asset)  Covered employee payroll	\$	162,786	\$	89,249	\$	(42,542,654)	\$	10,238	\$	223,101
Proportionate share of the net pension liability (asset) as a percentage of its covered- employee payroll	Ф	2,736,380 5.95 %	\$	169,742 52.58 %	\$	26,820,702 -158.62 %	<b>Þ</b>	1,138,124	\$	4,950,500 4.51 %
Plan fiduciary net position as a percentage of the total pension liability		99.2 %		95.5 %		112.0 %		98.3 %		93.1 %
December 31, 2019										
Proportion of the net pension liability (asset) Proportionate share of the net pension liability	(	).2876441 %	0.	.1086923 %	P	30.3516842 %		0.0586519 %	2	2.1378496 %
(asset) Covered employee payroll		1,084,093 2,454,252	\$ \$	174,518 166,821	\$ \$	(18,979,316) 25,661,905	\$	13,191 815,239	\$ \$	201,095 3,523,778
Proportionate share of the net pension liability (asset) as a percentage of its covered- employee payroll		44.17 %		104.61 %		-73.96 %		1.62 %		5.71 %
Plan fiduciary net position as a percentage of the total pension liability		93.7 %	,	90.9 %		105.8 %		96.5 %		89.6 %
Proportion of the net pension liability (asset)	4	0.007771.07		0,102227.07		20 100100 %		0.055054.07		1 700050 %
Proportionate share of the net pension liability (asset)  Covered employee payroll	\$	0.296771 % 2,185,337 2,542,874	\$	0.103337 % 265,843 154,559	\$	30.129190 % 12,176,773 25,438,473	\$		\$	1.792058 % 44,901 2,397,295
Proportionate share of the net pension liability (asset) as a percentage of its covered- employee payroll		85.9 %		172.0 %		47.9 %		3.7 %		1.9 %
Plan fiduciary net position as a percentage of the total pension liability		87.0 %		84.7 %		96.1 %		90.8 %		95.6 %
December 31, 2017										
Proportion of the net pension liability (asset)		0.281594 %	(	0.099592 %		30.262730 %		0.048644 %		2.278416 %
Proportionate share of the net pension liability (asset)  Covered employee payroll		1,233,747	\$	156,226	\$	(6,788,998)			\$	(26,363)
Proportionate share of the net pension liability (asset) as a percentage of its covered-	Φ	2,364,618	\$	148,270	\$	26,281,982	\$		Φ	2,405,602
employee payroll  Plan fiduciary net position as a percentage of the total pension liability		52.2 % 91.9 %		105.4 % 90.2 %		-25.8 % 102.3 %		0.9 % 97.4 %		-1.1 % 103.0 %
		, 0		/0		/0		70		70

# SCHEDULE OF THE PROPORTIONATE SHARE OF THE NET PENSION LIABILITY (Continued) Utah Retirement Systems For the Years Ended

	Noncontrib- utory Retirement System		Public Safety System		Firefighters Retirement System		Tier 2 Public Employees Retirement System		Tier 2 Public Safety and Firefighter Retirement	
December 31, 2016										
Proportion of the net pension liability (asset) Proportionate share of the net pension liability (asset) Covered employee payroll		0.263211 % 1,690,136 2,337,782	\$	0.097058 % 196,958 141,938	\$ \$	30.064901 % 4,447,122 26,880,461	\$	*	\$	2.343604 % (20,344) 1,936,343
Proportionate share of the net pension liability (asset) as a percentage of its covered- employee payroll  Plan fiduciary net position as a percentage of		72.3 %		138.8 %		16.5 %		1.4 %		-1.1 %
the total pension liability		87.3 %		86.5 %		98.4 %		95.1 %		103.6 %
December 31, 2015										
Proportion of the net pension liability (asset)		0.266277 %	(	0.093959 %		30.411293 %		0.062906 %		2.534847 %
Proportionate share of the net pension liability (asset)  Covered employee payroll	\$	1,506,722 2,339,319	\$	168,304 214,998	\$	5,174,732 26,540,703	\$	, ,	\$ \$	(37,051) 1,507,543
Proportionate share of the net pension liability (asset) as a percentage of its covered- employee payroll		64.4 %		78.3 %		19.5 %		0.0 %		-2.5 %
Plan fiduciary net position as a percentage of the total pension liability		87.8 %	,	87.1 %		98.1 %		100.2 %		110.7 %
December 31, 2014										
Proportion of the net pension liability (asset)		0.245985 %	(	0.093707 %		30.151651 %		0.067884 %		2.553639 %
Porportionate share of the net pension liability (asset) Covered employee payroll	\$	1,067,967 2,234,498	\$	117,844 213,277	\$	(3,318,119) 26,038,716	\$	(2,057)	\$	(37,777)
Porportionate share of the net pension liability (asset) as a percentage of its covered- employee payroll		47.8 %		55.3		-12.7 %		-0.6 %		-3.6 %
Plan fiduciary net position as a percentage of the total pension liability		90.2 %		90.5 %		101.3 %		103.5 %		120.5 %

<sup>\*</sup> Table represents data available since implementation of GASB Statement 68 and will increase to ten years over time. Amounts presented were determined as of calendar year January 1 - December 31.

## **REQUIRED SUPPLEMENTARY INFORMATION**

# SCHEDULE OF CONTRIBUTIONS Utah Retirement Systems June 30, 2021

	As of		Contributions in		
	Fiscal		Relation to		Contributions as
	Year	Actuarial	Contractually	Covered	a % of Covered
	Ended	Determined	Required	Employee	Employee
	June 30	Contributions	Contribution	Payroll	Payroll
Noncontributory	2014	338,745	338,745	2,199,923	15.40%
System	2015	380,302	380,302	2,251,699	16.89%
•	2016	409,735	409,735	2,386,711	17.17%
	2017	419,022	419,022	2,313,368	18.11%
	2018	435,864	435,864	2,505,049	17.40%
	2019	448,531	448,531	2,446,070	18.34%
	2020	464,170	464,170	2,613,972	17.76%
	2021	489,834	489,834	2,760,431	17.74%
Public Safety System	2014	43,034	43,034	204,676	21.03%
	2015	48,188	48,188	213,112	22.61%
	2016	49,499	49,499	177,146	27.94%
	2017	51,795	51,795	145,044	35.71%
	2018	54,085	54,085	151,456	35.71%
	2019	58,788	58,788	164,627	35.71%
	2020	60,512	60,512	169,455	35.71%
	2021	43,376	43,376	121,467	35.71%
Firefighters System	2014	1,114,704	1,114,704	25,836,524	4.31%
	2015	1,674,942	1,674,942	26,268,788	6.38%
	2016	1,744,093	1,744,093	26,667,191	6.54%
	2017	1,728,540	1,728,540	26,864,103	6.43%
,	2018	1,660,240	1,660,240	25,705,564	6.46%
	2019	1,784,621	1,784,621	25,305,754	7.05%
	2020	1,873,949	1,873,949	26,664,146	7.03%
	2021	1,866,688	1,866,688	26,470,616	7.05%
Tier 2 Public	2014	35,970	35,970	257,114	13.99%
Employees System*	2015	60,747	60,747	406,610	14.94%
	2016	61,734	61,734	414,045	14.91%
	2017	60,984	60,984	409,014	14.91%
	2018	84,831	84,831	561,424	15.11%
	2019	117,121	117,121	753,675	15.54%
	2020	153,004	153,004	977,036	15.66%
	2021	165,545	165,545	1,047,751	15.80%
Tier 2 Public Safety &	2014	714	714	647,726	0.11%
Firefighter System	2015	145,904	145,904	1,350,959	10.80%
	2016	180,905	180,905	1,680,947	10.76%
	2017	245,430	245,430	2,283,069	10.75%
	2018	251,864	251,864	2,336,349	10.78%
	2019	337,188	337,188	2,973,450	11.34%
	2020	482,171	482,171	4,236,981	11.38%
	2021	801,134	801,134	5,689,862	14.08%

### **REQUIRED SUPPLEMENTARY INFORMATION**

# SCHEDULE OF CONTRIBUTIONS (Continued) Utah Retirement Systems June 30, 2020

	As of Fiscal		Contributions in Relation to		Contributions as
	Year	Actuarial	Contractually	Covered	a $\%$ of Covered
	Ended	Determined	Required	<b>Employee</b>	<b>Employee</b>
	June 30	Contributions	Contribution	Payroll	Payroll
Tier 2 Public	2014	5,894	5,894	105,623	5.58%
Employees DC Only	2015	8,781	8,781	130,663	6.72%
System*	2016	11,926	11,926	178,266	6.69%
	2017	13,566	13,566	202,778	6.69%
	2018	18,240	18,240	272,398	6.70%
	2019	18,348	18,348	274,263	6.69%
	2020	21,124	21,124	315,759	6.69%
	2021	27,112	27,112	405,266	6.69%
Tier 2 Public Safety &	2014	-	-	-	0.00%
Firefighter DC Only	2015	30	30	37,405	0.08%
System*	2016	149	149	186,320	0.08%
	2017	222	222	277,879	0.08%
	2018	404	404	505,351	0.08%
	2019	560	560	700,580	0.08%
	2020	635	635	793,108	0.08%
	2021	833	833	1,041,188	0.08%

Paragraph 81.b of GASB 68 requires employers to disclose a 10-year history of contributions in RSI. Table represents data available since implementation of GASB Statement 68 and will increase to ten years over time. Amounts presented were determined as of calendar year January 1 - December 31. Contributions as a percentage of covered payroll may be different than the board certified rate due to rounding and other administrative practices.

<sup>\*</sup> Contributions in Tier 2 include an amortization rate to help fund the unfunded liabilities in the Tier 1 systems. Tier 2 systems were created effective July 1, 2011.

### UNIFIED FIRE AUTHORITY REQUIRED SUPPLEMENTARY INFORMATION

## NOTES TO REQUIRED SUPPLEMENTARY INFORMATION June 30, 2021

#### NOTE 1 - STEWARDSHIP, COMPLIANCE AND ACCOUNTABILITY

#### **Budgetary Information**

Unified Fire Authority adopts an "appropriated budget" for all of its funds. UFA is required to present the adopted and final amended budgeted revenue and expenditures for the General and Special Revenue funds. The following procedures are followed in establishing the budgetary data reflected in the financial statements:

- During the month of April, the Finance Committee meets to review management's proposed budget.
- By the first regularly scheduled Board meeting in May, UFA presents a budget for the next succeeding fiscal year beginning July 1. The operating budget includes proposed expenditures and the means of financing them. At this meeting, The Board of Trustees adopts a tentative budget.
- A meeting of the Board of Trustees is then called for the purpose of adopting the proposed budget after seven days public notice of the meeting has been given.
- Prior to June 22, the budget is legally enacted through a passage of a resolution by the Board of Trustees.
- Once a budget is approved, it can only be amended at the function and fund level by majority
  approval of the members of the Board. Amendments are presented to the Board at its regular
  meetings. Each amendment must have Board approval. As required by law, such amendments are
  made before the fact, are reflected in the official minutes of the Board, and are not made after fiscal
  year end.
- Each budget is prepared and controlled by the Division Manager at the revenue expenditure function/object level. Budgeted amounts are as amended by the Board of Trustees.
- The budgets for all funds must be filed with the Utah State Auditor within 30 days of adoption.

#### Reconciliation from Budgetary Basis to GAAP Basis

The differences between budgetary basis and GAAP basis for the year ended June 30, 2021, are as follows:

	General Fund	Special Revenue Fund
Budgetary Fund Balances	\$ 13,595,610	\$ 1,027,412
Amounts reported for budgetary basis are different because:		
Encumbrances for goods and services not received until after the current fiscal year included as expenditures for budgetary purposes, not GAAP	246,005	250,156
Encumbrances for goods and services not received until after the prior fiscal year excluded as expenditures for budgetary purposes, not GAAP	(170,959)	(194,627)
Total Fund Balances	\$ 13,670,656	\$ 1,082,941

## UNIFIED FIRE AUTHORITY REQUIRED SUPPLEMENTARY INFORMATION

## NOTES TO REQUIRED SUPPLEMENTARY INFORMATION June 30, 2021

#### NOTE 1 - STEWARDSHIP, COMPLIANCE AND ACCOUNTABILITY (CONTINUED)

**Budgetary Policies** 

The UFA Board approved a Budget Process policy outlining procedures for developing and approving an annual budget, budget monitoring and reporting, as well as budget amendments. The policy outlines the types of increases and transfers require certain levels of authorization, as shown below:

		Finance	
Budget Amendment Type	Fire Chief	Committee	UFA Board
		Recommends	
Increase to budget (new grants, use of fund balance, etc.)	None	to Board	Approves
		Recommends	
Interfund transfers	None	to Board	Approves
Transfers between categories within the same division:		\$25,000.01 -	
		\$100,000	
	\$0-\$25,000	Finance	Above
	allowed;	Committee	\$100,000
Capital	Disclose to	approves.	requires UFA
General & Administrative	Finance	Disclose to UFA	Board
Operations	Committee	Board	approval
Long-term debt		Recommends	
Personnel	None	to Board	Approves
Transfers between divisions:		\$25,000.01 -	
		\$100,000	
	\$0-\$10,000	Finance	Above
	allowed;	Committee	\$100,000
	Disclose to	approves.	requires UFA
Same Category	Finance	Disclose to UFA	Board
Different category	Committee	Board	approval

#### NOTE 2 - CHANGES IN ASSUMPTIONS

There were a number of demographic assumptions (e.g. rates of termination, disability, retirement, as well as an updated morfality and salary increase assumption) updated for use in the January 1, 2020, actuarial valuation. These assumption updates were adopted by the Utah State Retirement Board as a result of an Actuarial Experience Study performed for the Utah Retirement Systems. In aggregate, those assumption changes resulted in a \$201 million increase in the Total Pension Liability, which is about 0.50% of the Total Pension Liability of as December 31, 2019, for all systems combined. The Actuarial Experience Study report as of December 31, 2019, provides detailed information regarding those assumption changes, which may be accessed online at <a href="newsroom.urs.org">newsroom.urs.org</a> under the "Retirement Office" column using the "Reports and Stats" tab.



Gary K. Keddington, CPA Phyl R. Warnock, CPA Marcus K. Arbuckle, CPA Steven M. Rowley, CPA

INDEPENDENT AUDITOR'S REPORT
ON INTERNAL CONTROL OVER
FINANCIAL REPORTING AND ON
COMPLIANCE AND OTHER MATTERS
BASED ON AN AUDIT OF FINANCIAL
STATEMENTS PERFORMED IN ACCORDANCE
WITH GOVERNMENT AUDITING STANDARDS

Board of Trustees Unified Fire Authority Salt Lake City, Utah

We have audited, in accordance with the auditing standards generally accepted in the United States of America and the standards applicable to financial audits contained in *Government Auditing Standards* issued by the Comptroller General of the United States, the financial statements of the governmental activities, the business-type activities, and each major fund of Unified Fire Authority (UFA), as of and for the year ended June 30, 2021, and the related notes to the financial statements, which collectively comprise UFA's basic financial statements, and have issued our report thereon dated December 8, 2021.

#### **Internal Control over Financial Reporting**

In planning and performing our audit of the financial statements, we considered UFA's internal control over financial reporting (internal control) to determine the audit procedures that are appropriate in the circumstances for the purpose of expressing our opinions on the financial statements, but not for the purpose of expressing an opinion on the effectiveness of UFA's internal control. Accordingly, we do not express an opinion on the effectiveness of UFA's internal control.

A deficiency in internal control exists when the design or operation of a control does not allow management or employees, in the normal course of performing their assigned functions, to prevent, or detect and correct, misstatements on a timely basis. A material weakness is a deficiency, or a combination of deficiencies, in internal control, such that there is a reasonable possibility that a material misstatement of the entity's financial statements will not be prevented, or detected and corrected, on a timely basis. A significant deficiency is a deficiency, or a combination of deficiencies, in internal control that is less severe than a material weakness, yet important enough to merit attention by those charged with governance.

Our consideration of internal control was for the limited purpose described in the first paragraph of this section and was not designed to identify all deficiencies in internal control that might be material weaknesses or significant deficiencies and therefore, material weaknesses or significant deficiencies may exist that have not been identified. Given these limitations, during our audit we did not identify any deficiencies in internal control that we consider to be material weaknesses. However, material weaknesses may exist that have not been identified.

#### **Compliance and Other Matters**

As part of obtaining reasonable assurance about whether UFA's financial statements are free from material misstatement, we performed tests of its compliance with certain provisions of laws, regulations, contracts, and grant agreements, noncompliance with which could have a direct and material effect on the determination of financial statement amounts. However, providing an opinion on compliance with those provisions was not an objective of our audit, and accordingly, we do not express such an opinion. The results of our tests disclosed no instances of noncompliance or other matters that are required to be reported under *Government Auditing Standards*.

Page 63

#### **Purpose of this Report**

The purpose of this report is solely to describe the scope of our testing of internal control and compliance and the results of that testing, and not to provide an opinion on the effectiveness of the entity's internal control or on compliance. This report is an integral part of an audit performed in accordance with *Government Auditing Standards* in considering the entity's internal control and compliance. Accordingly, this communication is not suitable for any other purpose.

Keddington & Christensen, LLC

Salt Lake City, Utah December 8, 2021





Gary K. Keddington, CPA Phyl R. Warnock, CPA Marcus K. Arbuckle, CPA Steven M. Rowley, CPA

## INDEPENDENT AUDITOR'S REPORT ON COMPLAINCE AND REPORT ON INTERNAL CONTROL OVER COMPLIANCE AS REQUIRED BY THE STATE COMPLIANCE AUDIT GUIDE

Board of Trustees Unified Fire Authority Salt Lake City, Utah

#### REPORT ON COMPLIANCE

We have audited Unified Fire Authority's (UFA) compliance with the applicable state compliance requirements described in the *State Compliance Audit Guide*, issued by the Office of the Utah State Auditor that could have a direct and material effect on UFA for the year ended June 30, 2021.

State compliance requirements were tested for the year ended June 30, 2021 in the following areas:

Budgetary Compliance Fraud Risk Assessment Treasurer's Bond Fund Balance Cash Management

#### Management's Responsibility

Management is responsible for compliance with the general state requirements referred to above.

#### Auditor's Responsibility

Our responsibility is to express an opinion on UFA's compliance based on our audit of the compliance requirements referred to above. We conducted our audit of compliance in accordance with auditing standards generally accepted in the United States of America; the standards applicable to financial audits contained in *Government Auditing Standards* issued by the Comptroller General of the United States; and the *State Compliance Audit Guide*. Those standards and the *State Compliance Audit Guide* require that we plan and perform the audit to obtain reasonable assurance about whether noncompliance with the compliance requirements referred to above that could have a direct and material effect on UFA or its major state programs occurred. An audit includes examining, on a test basis, evidence about UFA's compliance with those requirements and performing such other procedures as we considered necessary in the circumstances.

We believe that our audit provides a reasonable basis for our opinion on compliance of each state compliance requirement referred to above. However, our audit does not provide a legal determination of UFA's compliance with those requirements.

#### **Opinion on General State Compliance Requirements**

In our opinion, UFA complied, in all material respects, with the state compliance requirements referred to above for the year ended June 30, 2021.

#### **Report on Internal Control over Compliance**

Management of UFA is responsible for establishing and maintaining effective internal control over compliance with the state compliance requirements referred to above. In planning and performing our audit of compliance, we considered UFA's internal control over compliance with the state compliance requirements referred to above determine the auditing procedures that are appropriate in the circumstances for the purpose of expressing an opinion on compliance with those state compliance requirements and to test and report on internal control over compliance in accordance with the *State Compliance Audit Guide*, but not for the purpose of expressing an opinion on the

Telephone (801) 590-2600 Fax (801) 265-9405

1455 West 2200 South, Suite 201 Salt Lake City, Utah 84119 effectiveness of internal control over compliance. Accordingly, we do not express an opinion on the effectiveness of UFA's internal control over compliance.

A deficiency in internal control over compliance exists when the design or operation of a control over compliance does not allow management or employees, in the normal course of performing their assigned functions, to prevent, or detect and correct, noncompliance with a state compliance requirement a timely basis. A material weakness in internal control over compliance is a deficiency, or combination of deficiencies, in internal control over compliance, such that there is a reasonable possibility that material noncompliance with a state compliance requirement will not be prevented, or detected and corrected, on a timely basis. A significant deficiency in internal control over compliance is a deficiency, or a combination of deficiencies, in internal control over compliance with a state compliance requirement that is less severe than a material weakness in internal control over compliance, yet important enough to merit attention by those charged with governance.

Our consideration of internal control over compliance was for the limited purpose described in the first paragraph of this section and was not designed to identify all deficiencies in internal control over compliance that might be material weaknesses or significant deficiencies. We did not identify any deficiencies in internal control over compliance that we consider to be material weaknesses. However, material weaknesses may exist that have not been identified.

The purpose of this report on internal control over compliance is solely to describe the scope of our testing of internal control and compliance and the results of that testing based on the requirements of the *State Compliance Audit Guide*. Accordingly, this report is not suitable for any other purpose.

Keddington & Christensen, LLC Salt Lake City, Utah December 8, 2021

	Jan	-21	Jan-22		
Davitian	% of Time	Salary &	% of Time	Salary &	Describilities
<u>Position</u>	Worked	<u>Benefits</u>	<u>Worked</u>	<u>Benefits</u>	<u>Responsibilities</u>
Logistics Facilities Manager	70%	\$86,956	80%	\$105,533	Specifications/RFP/Bids/Management/ for capital improvement projects; compiling operational and maintenance documents; works through any warranty items on newer projects. Seismic evaluations and retrofit assessments. Station architectural design, rendering, and construction.
Logistics Facilities Specialist	5%	\$4,461	5%	\$4,521	Assists Facilities Manager when needed; provides information for Capital Improvement needs; Meets with contractors.
Logistics Facilities Specialist	5%	\$3,618	5%	\$3,859	Assists Facilities Manager when needed; provides information for Capital Improvement needs; Meets with contractors.
Logistics Purchasing Coordinator	2%	\$1,910	2%	\$1,929	Assists with the processing of MR's and invoices for capital projects.
Logistics Data Administrator	1%	\$741	1%	\$760	Researches information for Logistics as requested.
Logistics Division Chief	30%	\$46,970	40%	\$67,278	Develops, manages, and administers capital improvements budgets; Provides overall direction and management to UFSA facility management. Leads and guides discussions for future fire station designs. Researches optional uses and associated fees of portions of fire stations, such as office space leasing. Co-coordinates seismic evaluations and seismic upgrades projects. Provides project-specific content for use in presentations to the UFSA Board of Directors and communities/members, in preparation for station construction.
Support Services Assistant Chief	30%	\$64,937	40%	\$89,199	Researches property descriptions/locations for fire station rebuilds and new construction. Captures and records the details of properties for fire station constructions. Leads and guides discussions for future fire station design and construction. Researches optional uses and associated fees of portions of fire stations, such as office space leasing. Co-coordinates seismic evaluations and seismic upgrades projects. Provides project-specific content for use in presentations to the UFSA Board of Directors and communities/members, for bonding and bond elections. Meets with individual board members to discuss property and fire station construction issues and strategies.
Finance Purchasing Agent/Contracts	40%	\$35,732	60%	\$67,290	RFP/RFQ/Purchasing processing. Contract coordination and tracking.
Finance Senior Accountant	10%	\$13,749	9%	\$11,010	AP/AR, bond requisitions, cash receipting/deposits, state transparency, external audit
Finance Senior Accountant	2%	\$2,361	4%	\$4,802	bank reconciliation, capital assets, online payment reporting, impact fee reconciliation, external audit
Finance Accounting Specialist	3%	\$2,169	2%	\$1,493	UFSA Desktop Deposits
Finance Payroll Coordinator	1%	\$990	0%	\$0	Impact fee reconciliation  External audit, financial statements, accounting oversight, online
Finance Assistant Finance Director	5%	\$8,336	7%	\$12,103	payment admin
CFO	15%	\$34,503	15%	\$35,824	Financial Management, Treasurer
Records Coordinator	1%	\$632	6%	\$4,905	Managing UFSA record requests. Amount bumped for 2022 to complete a initial retention schedule and archive project.
ECC Receptionist	5%	\$2,749	3%	\$1,636	Impact fee collection/receipts, phone calls
UFSA Clerk	10%	\$9,248	10%	\$9,977	Time needed to fully meet the responsibilities of the Clerk
Director of Communications Community Outreach Specialist	1% 1%	\$1,628 \$701	1% 1%	\$1,645 \$585	Community Outreach Community Outreach/Construction Projects
Public Information Officer	0%	\$701 \$0	1%	\$1,244	Website Maintenance
		4000 004			
		\$322,391		\$425,593	
Overhead Charge	15%	<u>\$48,359</u>	15%	<u>\$63,839</u>	Office Space, IT, supplies, etc.
TOTAL		\$370,750		\$489,432	
	Logs	166,354	Logs	211,462	7
	Fin	112,516	Fin	152,400	
	Admin	86,040	Admin	119,693	
	10	2,678	10	3,995	
	EM	3,161	EM	1,881	
		370,750		489,432	

Resolution No. 12-2021A of 2021

(Exhibit to Interlocal Agreement for Services)

## A RESOLUTION OF THE UNIFIED FIRE AUTHORITY APPROVING THE REVISED "EXHIBIT A" TO THE INTERLOCAL COOPERATIVE AGREEMENT WITH UNIFIED FIRE SERVICE AREA FOR THE PROVISION OF SERVICES

- A. The Interlocal Cooperation Act, Utah Code Ann. §11-13-101 et. seq. (the "Interlocal Cooperation Act"), provides that any two or more public agencies may enter into agreements with one another for joint or cooperative action following the adoption of an appropriate resolution by the governing body of each participating public agency.
- B. The Unified Fire Authority (the "Authority") and the Unified Fire Service Area (the "Service Area") are public agencies for purposes of the Interlocal Cooperation Act.
- C. Authority provides fire protection and emergency medical services to the Service Area and other public agencies for a fee. Authority has also provided administrative services for Service Area in the past and been reimbursed for the costs of such services pursuant to an Interlocal Agreement approved by the Board on October 17, 2017 and subsequently executed by the Parties (the "Interlocal Agreement").
- D. The Interlocal Agreement provides that for each calendar year the Parties will approve an "Exhibit A" that sets forth the services to be provided and the cost to be paid by the Service Area to the Authority.
- E. After careful consideration, the Board of Directors of the Authority has reviewed the proposed revised "Exhibit A" to the Interlocal Agreement, attached to this resolution as "Exhibit 1," and determined that it is in the best interests of the Authority and its members to approve it as Exhibit A to the Interlocal Agreement for calendar year 2022 to replace the prior authorized Exhibit A.

F. In the event the approval of Exhibit A by the Parties requires an adjustment to the UFA 2021-2022 Fiscal Year Budget, the UFA Board will amend its budget pursuant to law or the Interlocal Agreement may be terminated as provided for therein.

NOW, THEREFORE, BE IT RESOLVED by the Board of Directors of the Unified Fire Authority:

SECTION 1. <u>PURPOSE</u>. The purpose of this Resolution is to approve the inclusion of the proposed revised Exhibit A into the Interlocal Agreement for calendar year 2022.

SECTION 2. <u>APPROVAL OF INTERLOCAL AGREEMENT</u>. The Board hereby authorizes approves the replacement of the current Exhibit with the proposed revised Exhibit A, in the form attached as Exhibit "1" hereto, on behalf of Authority, for calendar year 2022, subject to the mutual approval by the Board of the Service Area.

SECTION 3. <u>RECORDS</u>. The Authority's keeper of records is authorized and instructed to keep and maintain a copy of this revised Exhibit A with the Interlocal Agreement available for inspection.

SECTION 4. <u>EFFECTIVE DATE</u>. This Resolution will take effect upon approval. The revised Exhibit A will be effective January 1, 2022 and when the following Interlocal Cooperation Act requirements have been satisfied: (i) the Agreement has been approved by all parties as required by Section 11-13-202(2); (ii) each party to the Agreement has submitted the Agreement to an attorney authorized to represent the said party for review as to proper form and compliance with applicable law as required by Section 11-13-202.5(3); and (iii) the approved Exhibit has been filed with the keeper of records of each of the parties as required by Section 11-13-209.

Passed by the Board of the Unified Fire Authority, this 21st day of December, 2021.

	UNIFIED FIRE AUTHORITY
	By:Chair
APPROVED AS TO FORM:	ATTEST:
Chief Legal Counsel	Clerk

### EXHIBIT "1"

## UNIFIED FIRE AUTHORITY NOTICE OF PUBLIC HEARING

NOTICE IS HEREBY GIVEN THAT ON DECEMBER 21, 2021, at 7:30 AM a public hearing will be held at the Unified Fire Authority Administration Building/Emergency Coordination Center, 3380 South 900 West, Salt Lake City, UT before the Board of Directors of the Unified Fire Authority to receive public comment and consider a resolution amending the 2021-2022 fiscal year budget. All budget related items will be discussed at that time. Due to the COVID-19 pandemic, the Board of Directors shall assemble in person and electronically for the meeting. Information about how to access the electronic meeting will be provided on the agenda which will be posted on the Utah Public Notice Website at least 24 hours in advance of the meeting.

All persons interested and present will be given an opportunity to be heard in this matter.

In accordance with the Americans with Disabilities Act, the Unified Fire Authority will make reasonable accommodations to participate in the hearing. Requests for assistance can be made by calling 801-743-7213 at least 24 hours in advance of the hearing to be attended.

DATED this 10th day of December, 2021.

PUBLISHED BY ORDER OF THE UNIFIED FIRE AUTHORITY

## UNIFIED FIRE AUTHORITY BUDGET AMENDMENTS 12/21/2021

GE	NERAL FUND					
\$	2,300 Community cash donations					
	Donations			\$	2,300	1039350
	Printing charges (Prevention)	\$	1,800			1091370
	Small equipment < \$5,000 (Ops - station items for Holladay #104)	\$	500			1089410
\$	2,000 Appropriate fund balance for Women's FF symposium (da	nation	not used	in F	Y20/21 bud	get year)
	Appropriated fund balance			\$	2,000	1034400
	Education, training, and certification (Administration)	\$	2,000	•		1099250
	, , ,					
\$	18,548 EMS State per capita grant					
	EMS grants			\$	18,548	1033300
	Grant expenditures (EMS)	\$	18,548			1095266
\$	39,974 Reduce 2019 SHSP grant funds to actual (majority used in	FY20/2	21)			
	Grant expenditures (Operations)			\$	39,974	1089266
	Federal grants	\$	39,974			1033200
_						_
\$	60,370 Assistance to Firefighters grant for mental health & wellne	ss prog	grams (75)		-	-
	Federal grants	<b></b>	07 / 10	\$	60,370	1033200
	Overtime - cadre (Administration)	\$	27,640			1099125
	Grant purchases (Administration)	\$	32,730			1099266
\$	4,460 Utah Bomb Squad Task Force grant to reimburse for training	na in U	untevillo	۸.		
Ą	Federal grants	ilg III n	uilisville, <i>i</i>	<b>\$</b>	4,460	1033200
	Grant expenditures (Special Enforcement)	\$	4,460	Ψ	7,700	1086266
	Grain experiences (operient Emercement)	Ψ	1, 100			1000200
\$	59,341 UFSA management fee adjustment for 2022 rates					
•	UFSA management fee			\$	59,341	1034160
	Salaries & wages (Finance)	\$	661	Ψ	07,011	1088100
	Overfime (Finance)	\$	19,281			1088120
	Overtime (Information Outreach)	\$	658			1096120
	Overtime (Logistics)	\$	22,554			1098120
	Salaries & wages (Administration)	\$	12,132			1099100
	Overtime (Administration)	\$	4,055			1099120
\$ 1	,094,440 Reimbursement for EMAC deployment to California (July	- Septe	mber 202	_		
	Intergovernmental revenue			\$	1,094,440	1034200
	Salary/wages – non-USAR deployment (Operations)	\$	118,457			1089180
	Overtime – non-USAR deployment (Operations)	\$	573,346			1089182
	Benefits – non-USAR deployment (Operations)	\$	78,699			1089183
	Non-USAR deployment costs - non-payroll (Operations)	\$	39,127			1089342
	Transfer to Fire Capital Replacement Fund	\$	254,551			1080100
	Transfer to Emergency Mgmt Capital Replacement Fund	\$	26,690			1080110
	Transfer to Wildland Fund	\$	3,570			1080200
¢	2/ /00 Budgest transfer for approved by a suit from deal with a suite	المحط	والمحالمة		llad UD A	wheat CTC
\$	36,600 Budget transfer for annual banquet funded with personne	ei COSTS	reiaiea id			-
	Salary & wages (Human Resources) Awards & banquet (Administration)	\$	36,600	\$	36,600	1092100 1099207
	Availas a pariquer (Aartilliistration)	Φ	30,000			1077207

## UNIFIED FIRE AUTHORITY BUDGET AMENDMENTS 12/21/2021

GE	NERAL FUND (Continued)					
\$	33,100 Cancellation of EMT School due to COVID precautions					
	Overtime (EMS)			\$	2,000	1095120
	Overtime - Cadre (EMS)			\$	18,000	1095125
	Books & publications (EMS)			\$	9,490	1095215
	Clothing provisions (EMS)			\$	620	1095219
	Education, training & certifications (EMS)			\$	2,990	1095250
	EMT school fees/books	\$	33,100			1035302
FIR	E CAPITAL REPLACEMENT FUND					
\$	254,551 Transfer in from General Fund for net EMAC equipment reim	burs	ement			
	Transfer in from General fund			\$	254,551	5531810
	Contribution to fund balance	\$	254,551			5540910
	IDLAND ENTERDRISE FUND					
	LDLAND - ENTERPRISE FUND					
\$	3,570 Transfer in from General Fund for net EMAC equipment reim	burs	ement	Φ.	0.570	000 41 50
	Transfer in from General fund	<b>.</b>	0.570	\$	3,570	2034150
	Contribution to fund balance	\$	3,570			2080210
	FUND BALANCE DESIGNATIONS	;				
\$	141,941 Commitment of net assets for Camp Williams program (FY2)	1 net	revenue)			
	Beginning net assets			\$	141,941	2028100
	Committed net assets - Camp Williams	\$	141,941			2027220

## UNIFIED FIRE AUTHORITY BUDGET AMENDMENTS 12/21/2021

	P83 SLCo EM funding increase, including new Dep	uty Director FTE for	six montl			
	Lake County fees			\$	191,983	4034300
	ries & wages	\$	55,000			4040100
	loyee benefits - other	\$	275			4040130
	ical/dental/life insurance	\$	7,890			4040132
	ement contributions	\$	10,995			4040133
•	oll tax	\$	4,208			4040134
	cers compensation	\$	116			4040135
VEB/	A contribution	\$	1,100			4040136
Sma	ll equipment <\$5,000 (Logs room)	\$	20,000			4040410
Sma	equipment <\$5,000 (Rest quarters)	\$	30,000			4040410
	ital outlay (Building security)	\$	25,000			4040216
	nmunications equipment < \$5,000	\$	6,000			4040220
	essional fees (SLCo COOP plan update)	\$	31,399			4040350
Salai	tribution from Salt Lake County ries & wages time	\$	8,254 50 775	\$	70,894	4040100
Salai Ovei Bene	ries & wages rtime efits	\$ \$ \$	8,254 50,775 11,865	Ψ	70,074	4034150 4040100 4040120 404013x
Salar Over Bene	ries & wages rtime efits 598 2020 SHSP grant award	\$	50,775			4040100 4040120 404013x
Salar Over Bene 163,6 Fede	ries & wages rtime efits  698 2020 SHSP grant award eral grants	\$ \$	50,775 11,865	\$	163,698	4040100 4040120 404013x 4033200
Salar Over Bene 163,6 Fede Gran	ries & wages rtime efits 598 2020 SHSP grant award	\$	50,775			4040100 4040120 404013x 4033200 4040266
Salar Over Bene 163,6 Fede Gran Gran	ries & wages rtime efits  698 2020 SHSP grant award eral grants nt expenditures (CEMP template) nt expenditures (Trapwire renewal)  648 Adjust 2019 SHSP grant funds to actual (remain	\$ \$ \$	50,775 11,865 114,698 49,000	\$ sper	163,698	4040100 4040120 404013x 4033200 4040266 4040266
Salar Over Bene 163,6 Fede Gran Gran Fede Fede	ries & wages rtime efits  898 2020 SHSP grant award eral grants nt expenditures (CEMP template) nt expenditures (Trapwire renewal)  848 Adjust 2019 SHSP grant funds to actual (remaineral grants	\$ \$ s ning balance after	50,775 11,865 114,698 49,000 FY20/21 s	\$	163,698	4040100 4040120 404013x 4033200 4040266 4040266
Salar Over Bene 163,6 Fede Grar Grar Fede Grar	ries & wages rtime efits  898 2020 SHSP grant award eral grants at expenditures (CEMP template) at expenditures (Trapwire renewal)  848 Adjust 2019 SHSP grant funds to actual (remaineral grants at expenditures (IMT training)	\$ \$ s ning balance after \$	50,775 11,865 114,698 49,000 <b>FY20/21</b> s	\$ sper	163,698	4040100 4040120 404013x 4033200 4040266 4033200 4040266
Salar Over Bene 163,6 Fede Grar Grar Fede Grar	ries & wages rtime efits  898 2020 SHSP grant award eral grants nt expenditures (CEMP template) nt expenditures (Trapwire renewal)  848 Adjust 2019 SHSP grant funds to actual (remaineral grants	\$ \$ s ning balance after	50,775 11,865 114,698 49,000 FY20/21 s	\$ sper	163,698	4040100 4040120 404013x 4033200 4040266 4033200 4040266
Salai Over Bene 163,6 Fede Grar Grar Grar Grar	ries & wages rtime efits  898 2020 SHSP grant award eral grants at expenditures (CEMP template) at expenditures (Trapwire renewal)  848 Adjust 2019 SHSP grant funds to actual (remaineral grants at expenditures (IMT training)	\$ \$ ning balance after \$	50,775 11,865 114,698 49,000 <b>FY20/21</b> s	\$ sper	163,698	4040100 4040120 404013> 4033200 4040266 4040266
Salar Over Bene 163,6 Fede Grar Grar Grar Grar T8,8	ries & wages rtime efits  698 2020 SHSP grant award eral grants nt expenditures (CEMP template) nt expenditures (Trapwire renewal)  648 Adjust 2019 SHSP grant funds to actual (remaineral grants nt expenditures (IMT training) nt expenditures (RTF equipment)	\$ \$ ning balance after \$	50,775 11,865 114,698 49,000 <b>FY20/21</b> s	\$ sper	163,698	4040100 4040120 404013x 4033200 4040266 4033200 4040266
Salar Over Bene 163,6 Fede Grar Grar Fede Grar Grar H8,8 Misc	ries & wages rtime efits  898 2020 SHSP grant award eral grants Int expenditures (CEMP template) Int expenditures (Trapwire renewal)  848 Adjust 2019 SHSP grant funds to actual (remaineral grants Int expenditures (IMT training) Int expenditures (RTF equipment)	\$ \$ ning balance after \$	50,775 11,865 114,698 49,000 <b>FY20/21</b> s	\$ \$per	163,698 ading) 18,848	4040100 4040120 4040133 4033200 4040266 4040266 4040266 4040266

Transfer in from General fund

Contribution to fund balance

26,690

\$ 26,690

5631820

5640210

Resolution No. 12-2021B of 2021

(First Amendment of the Budget for Fiscal Year 2021-2022)

A RESOLUTION AMENDING FOR THE FIRST TIME THE BUDGET OF THE UNIFIED FIRE AUTHORITY FOR THE FISCAL YEAR BEGINNING JULY 1, 2021 AND ENDING JUNE 30, 2022.

#### **PREAMBLE**

Unified Fire Authority is a political subdivision, duly organized and existing under the laws of the State of Utah. Unified Fire Authority finds that certain exigencies of its operations require that amendments be made to the current budget and related documents. UCA §11-13-515, §11-13-519, and §11-13-520 provide UFA with authority to amend its budget as necessary by adoption of a resolution by its governing body.

All conditions precedent to amend said budget have been accomplished.

Be it resolved by the Unified Fire Authority Board of Directors:

SECTION 1. <u>Purpose</u>. The purpose of this Resolution is to accomplish the first amendment to the budget for Fiscal Year 2021-2022.

SECTION 2. Adoption of Amendment. The first budget amendment, attached hereto and made part of this Resolution by reference, shall be and hereby is adopted and incorporated into the budget of Unified Fire Authority for the fiscal year beginning July 1, 2021 and ending June 30, 2022.

SECTION 3. <u>Effective Date</u>. This Resolution shall take effect on December 21, 2021.

### DATED this 21st day of December 2021.

	UNIFIED FIRE AUTHORITY
	By:Chairperson
APPROVED AS TO FORM:	ATTEST:
Chief Legal Counsel	Clerk

Resolution No. 12-2021C of 2021

(Amendment to Interlocal Agreement for Services)

A RESOLUTION OF THE UNIFIED FIRE AUTHORITY APPROVING AN AMENDMENT TO THE INTERLOCAL COOPERATIVE AGREEMENT WITH THE UTAH MILITARY INSTALLATION DEVELOPMENT AUTHORITY FOR THE PROVISION OF SERVICES

- A. The Interlocal Cooperation Act, Utah Code Ann. §11-13-101 et. seq. (the "Interlocal Cooperation Act"), provides that any two or more public agencies may enter into agreements with one another for joint or cooperative action following the adoption of an appropriate resolution by the governing body of each participating public agency.
- B. The Unified Fire Authority (the "Authority") and the Utah Military Installation

  Development Authority ("MIDA") are public agencies for purposes of the Interlocal Cooperation

  Act.
- C. Authority and MIDA entered into an Interlocal Agreement approved by the Board effective October 1, 2012 and subsequently executed by the Parties (the "Interlocal Agreement").
- D. The Interlocal Agreement provides that for each contract year the Authority will provide certain services related to emergency and hazardous materials preparedness and response and that MIDA will pay the Authority for such services.
- E. The Parties wish to amend the Interlocal Agreement to extend the initial term, provide for automatic indexing of the payment due, and allow for no-cause termination by either party with one year's notice.

NOW, THEREFORE, BE IT RESOLVED by the Board of Directors of the Unified Fire Authority:

SECTION 1. <u>PURPOSE</u>. The purpose of this Resolution is to approve the Amendment to the Interlocal Agreement.

SECTION 2. <u>APPROVAL OF INTERLOCAL AGREEMENT</u>. The Board hereby approves the Amendment, in the form attached as Exhibit "1" hereto, on behalf of Authority, and authorizes the Fire Chief to execute the same.

SECTION 3. <u>RECORDS</u>. The Authority's keeper of records is authorized and instructed to keep and maintain a copy of this revised the Interlocal Agreement, as amended, available for inspection.

SECTION 4. <u>EFFECTIVE DATE</u>. This Resolution will take effect upon approval. The Amendment will be effective as of October 1, 2021 when the following Interlocal Cooperation Act requirements have been satisfied: (i) the Agreement has been approved by all parties as required by Section 11-13-202(2); (ii) each party to the Agreement has submitted the Agreement to an attorney authorized to represent the said party for review as to proper form and compliance with applicable law as required by Section 11-13-202.5(3); and (iii) the approved Exhibit has been filed with the keeper of records of each of the parties as required by Section 11-13-209.

Passed by the Board of the Unified Fire Authority, this 21st day of December 2021.

UNIFIED FIRE AUTHORITY

By:		 	
•	Chair		

APPROVED AS TO FORM:	ATTEST:	
Chief Legal Counsel	Clerk	

### EXHIBIT "1"

# FIRST AMENDMENT TO THE INTERLOCAL AGREEMENT FOR THE PROVISION OF EMERGENCY RESPONSE SERVICES, PRE-INCIDENT PLANNING AND COORDINATION AND SIGNIFICANT EVENT RESPONSE SERVICES

This First Amendment ("Amendment") to the Interlocal Agreement for the Provision of Emergency Response Services, Pre-Incident Planning and Coordination and Significant Event Response Services dated October 1, 2012 (the "Agreement"), is entered effective as of October 1, 2021 by and between the Unified Fire Authority ("UFA"), an interlocal entity and political subdivision of the State of Utah, and the Utah Military Installation Development Authority ("MIDA"), a public corporation and political subdivision of the State of Utah, collectively referred to as the "Parties".

#### RECITALS

- 1. The Parties entered into the Agreement for a term of five years with an automatic renewal period of another five years through September 30, 2022.
- 2. The Parties desire to extend the term for 40 years through October 1, 2062 with a one-year term from October 1, 2021 through October 1, 2022, and thereafter 5-year periods of renewal, each subject to appropriations by the NSA.
- 3. The Parties have agreed to the compensation to be provided for the Services during the one-year term of \$56,307 and thereafter a 2% increase each year thereafter.

NOW, THEREFORE, the Parties hereby agree to the following amendments to the Agreement as follows:

- A. Paragraph 1 is replaced in its entirety and reads as follows:
  - 1. <u>TERM.</u> This AGREEMENT shall be deemed to commence as of October 1, 2012 and continue in effect for 50 years through September 30, 2062. Generally, the NSA contracts with MIDA to pay for the services described in this Agreement for either 1-year terms or 5-year terms, depending on its funding.
- B. Subparagraph 3.a.i. is replaced in its entirety and reads as follows:
  - 3.a.i. In consideration of UFA's performance of the base emergency response services from October 1, 2012 through September 30, 2021 MIDA paid UFA \$50,000 per year. In addition, MIDA shall pay UFA a onetime additional payment of \$12,384 by February 1, 2022. For October 1, 2021 through September 30, 2022, the cost for services shall be \$56,307. Compensation for each subsequent year of the AGREEMENT will increase by a cumulative two percent (2%) per year, the amount of which will be detailed in UFA's invoice to MIDA.
- C. Paragraph 10 is replaced in its entirety and reads as follows:
  - 10. <u>TERMINATION</u>. In addition to termination for non-funding, the Parties agree that either party may terminate this AGREEMENT for cause by giving the other party written

notice at least ninety (90) days prior to the effective date of the termination. Either party may terminate this AGREEMENT for no cause by giving the other party written notice at least one year prior to the effective date of termination. Any payment for Services provided for any partial contract year resulting from such a termination shall be paid or refunded on a pro-rata basis, as applicable.

All other provisions of the Agreement, including all other sub-Paragraphs of Paragraph 3, will remain the same and in full force and effect.

[signatures begin next page]

Approved as to Form and Legality	By: Dan Petersen Fire Chief
Brian F. Roberts UFA Chief Legal Officer	
	UTAH MILITARY INSTALLATION DEVELOPMENT AUTHORITY
	By:Paul Morris
Approved as to Form and Legality	Executive Director
Richard Catten	



TO: UFA Board (Via Chief Petersen)

FROM: Tony Hill, CFO

SUBJECT: FY22/23 Budget Calendar

DATE: December 21, 2021

#### FY22/23 Budget Calendar

December 9, 2021 Budget kick-off meeting

December 9, 2021 Budget documentation sent to divisions

December 17, 2021 'Big Asks' due to Chief Petersen

January 31 – February 4, 2022 Division budget preview/preparation meetings with Finance Division

February 14, 2022 (2:00 PM)

Benefits and Comp Committee - Initial insurance renewal presentation from

Gallagher Benefit Services and preliminary wage and benefit discussion

February 21 - March 4, 2022 Division budget meetings with Fire Chief and budget committee

March 30, 2022 (8:00 AM)

Benefits and Comp Committee - Final insurance renewal presentation from

Gallagher Benefit Services and final wage and benefit discussion

April 15, 2022 (9:00 AM) Fire Chief presents Proposed Budget to Finance Committee

April 19, 2022 Budget update at Board Meeting

Division budget presentations at Finance Committee meeting. Finance

May 6, 2022 (9:00 AM) Committee approves Recommended Budget and forwards recommendation

to the UFA Board

May 17, 2022 Board adopts Tentative Budget at board meeting

June 21, 2022 Board adopts Final Budget at board meeting



#### MEMORANDUM

TO: UFA Board of Directors FROM: Assistant Chief Pilgrim DATE: December 16, 2021

SUBJECT: Five Years of Progress 2017 - 2021

During the November UFA Board Meeting we presented the "Five years of Progress: 2017-2021" draft document which shares some of the significant accomplishments achieved by the organization and all of its members. With discussion of the document and our listed accomplishments, it was suggested that we include a paragraph on the internal cultural change that has occurred over the last five years. The group discussed their thoughts on how internal communications have improved and that the environment has become more conducive to honest, open communications and safety when voicing thoughts and concerns.

With the suggested concepts in mind, we drafted the following paragraph to add to the poster:

#### **Cultural Transformation**

Improved organizational transparency through improvements with internal communication. Employees are free to express their thoughts and suggestions without fear of retaliation, even when made directly to the Fire Chief. This shift in openness has evolved the culture to be more thoughtful, and kind, with a focus on the doing the right thing and away from the idea of loyalty over integrity.

We are proud of the hard work accomplished by all those involved with Unified Fire Authority and feel this list captures some of our greatest achievements.