

### UNIFIED FIRE AUTHORITY BOARD AGENDA

October 15, 2024, 7:30 a.m.

NOTICE IS HEREBY GIVEN THAT THE UNIFIED FIRE AUTHORITY BOARD OF DIRECTORS SHALL ASSEMBLE BOTH ELECTRONICALLY AND IN-PERSON FOR A MEETING AT UFA HEADQUARTERS LOCATED AT 3380 SOUTH 900 WEST, SALT LAKE CITY, UT 84119

THE PUBLIC MAY ATTEND IN-PERSON OR ELECTRONICALLY VIA ZOOM WEBINAR AT: <a href="https://zoom.us/j/98255960431?pwd=VW9iWk1KQ0JYTi9lSDIxMS96KzZXZz09">https://zoom.us/j/98255960431?pwd=VW9iWk1KQ0JYTi9lSDIxMS96KzZXZz09</a> Password: 123911

1. Call to Order – Chair Weichers

#### 2. Public Comment

Please limit comments to three minutes each and be germane to the agenda items or UFA business. The UFA Board typically will not engage directly but may direct staff to address comments following the meeting.

There are three options for comments during this meeting:

- a. In-Person.
- b. Live during the Webinar by logging in as described above. If you wish to make a comment, select the "Raise Hand" button at the bottom of the screen. You will then be added to the queue and invited to speak.
- c. EMAIL: Public comments will be accepted prior to the meeting via email at <a href="mailto:publiccomment@unifiedfire.org">publiccomment@unifiedfire.org</a> until 7:00 a.m. October 14, 2024. Emailed comments submitted prior to 7:00 a.m. October 14, 2024, will be read or summarized into the record, comments received after the deadline will be forwarded to the UFA Board, but not read into the meeting record or addressed during the meeting.
- 3. <u>Minutes Approval</u> Chair Weichers
  - a. September 17, 2024
- 4. Consent Agenda CFO Hill
  - a. Review of September Disbursements
- 5. <u>Committee Updates</u>
  - a. Benefits & Compensation Committee (Next meeting 1/23/25) Chair Silvestrini
  - b. Governance Committee (No meeting) Chair Silvestrini
  - c. Finance Committee (Next meeting 12/3/24) Chair Henderson
- 6. Quarterly Financial Report CFO Hill

- 7. Consider the Date of November 19, 2024, for a Public Hearing to Receive and Consider Comments on Proposed Amendments to the 2024-2025 Fiscal Year Budget CFO Hill
- 8. <u>Operations Report</u> AC Dern
  - a. Incident Highlight
  - b. USAR Update OC Russell/AC Dern
- 9. <u>Fire Chief Report</u>
  - a. Strategic Plan Quarterly Progress Update AC Pilgrim
  - b. Fire Training Grounds Update AC Robinson
  - c. Fire Marshal Position
  - d. Battalion Chief Position
  - e. PIO Awards

### 10. Possible Closed Session

The Board may consider a motion to enter Closed Session. A closed meeting described under Utah Code Section 52-4-205 may be held for specific purposes including, but not limited to:

- a. discussion of the character, professional competence, or physical or mental health of an individual:
- b. strategy sessions to discuss pending or reasonably imminent litigation;
- c. strategy sessions to discuss the purchase, exchange, or lease of real property;
- d. discussion regarding deployment of security personnel, devices, or systems; and
- e. investigative proceedings regarding allegations of criminal misconduct.

A closed meeting may also be held for attorney-client matters that are privileged pursuant to Utah Code § 78B-1-137, and for other lawful purposes that satisfy the pertinent requirements of the Utah Open and Public Meetings Act.

Re-Open the Meeting

11. Adjournment – Chair Weichers

The next UFA Board meeting will be held November 19, 2024, at 7:30 a.m. both electronically and at UFA Headquarters located at 3380 South 900 West, Salt Lake City, UT 84119

#### THE PUBLIC IS INVITED TO PARTICIPATE IN ALL UFA MEETINGS.

In accordance with the Americans with Disabilities Act, UFA will make reasonable accommodation for participation in the meetings. Please call the clerk at least three working days prior to the meeting at 801-743-7213. Motions relating to any of the foregoing, including final action, may be taken at the meeting. This meeting will also be held electronically to allow members of the UFA Board to participate. This agenda is subject to change with a minimum 24-hour notice.

### CERTIFICATE OF POSTING

The undersigned, does hereby certify that the above agenda notice was posted on this 14<sup>th</sup> day of October, 2024, on the UFA bulletin boards, the UFA website <a href="http://www.unifiedfire.org">www.unifiedfire.org</a>, posted on the Utah State Public Notice website <a href="http://www.utah.gov/pmn/index.html">http://www.utah.gov/pmn/index.html</a> and was emailed to at least one newspaper of general circulation within the jurisdiction of the public body.



September 17, 2024, 7:30 a.m. Electronically Via ZOOM Webinar/UFA Headquarters – 3380 South 900 West SLC, UT 84119

### 1. Call to Order

Quorum present

Chair Weichers called the meeting to order at 7:31 a.m.

### 2. Public Comment

None

Public comment was available live and with a posted email address

### 3. Approval of Minutes

Council Member Hull moved to approve the minutes from the August 20, 2024, UFA Board Meeting as submitted

Mayor Knopp seconded the motion

All voted in favor, none opposed

### 4. <u>Consent Agenda</u>

- Review of August Disbursements
  - No discussion

Mayor Knopp moved to approve the August disbursements as submitted Mayor Overson seconded the motion All voted in favor, none opposed

### 5. Committee Updates

- Benefits & Compensation Committee Chair Silvestrini
  - No meeting held
- Governance Committee No current Chair
  - No meeting held
- Finance Committee Chair Henderson
  - No meeting held

### 6. Consideration of Tanker Donation from Brenntag Pacific – OC Russell

- Brenntag Pacific is a distribution company out of Ogden
- This tanker has been professionally cleaned and has been in their surplus for 8-years
- This is an invaluable tool for HazMat and Heavy Rescue essential skills training
- Currently there is only one tanker prop in the state, therefore, training takes place once per year, having this will allow for unlimited training access for UFA crews
- The tanker has been inspected and is fully operational as a training prop and can safely be move from Ogden
- The value is \$5,500 and must be approved by the Board
- No Questions



Mayor Silvestrini moved to approve the acceptance of the tanker donation from Brenntag Pacific as discussed

Council Member Hull seconded the motion

All voted in favor, none opposed

### 7. Operations Report

- AC Dern presented the report from last month
  - There were 3,321 incidents last month, up 101 from last year
  - 242,196 YTD incidents
  - AC Dern clarified that Good Intent calls include those cancelled enroute, 451 this past month
- Incident Highlight
  - The crew of ML106 received recognition and a Fire Chief coin for outstanding work on a call in Millcreek
    - Captain Jared Wayman, Engineer Mike Swenson, PM Priscilla Nielsen, and FF Kayla Schafer
- Medical Division DC Ayres
  - DC Ayres provided an update on what the Medical Division's role at UFA is and current projects and work taking place
  - In addition to training all Operations personnel and maintaining licensure, they are responsible for maintaining medical protocols and managing controlled substances
  - The Medical Division is working closely with the SLCo Health Department to develop a referral program wherein crews help connect patients with the resources that SLCo has available
  - The Division is also working with the U of U Mobile Crisis Outreach Team (MCOT), to prevent mental health crises and connect individuals to additional resources

### 8. Fire Chief Report

- Behavioral Health Grant Update AC Pilgrim
  - UFA was awarded \$275,000 from the state to improve our current program
  - Chief Burchett clarified that his direction was to ensure the program was sustainable once funding ended, and the process was not dependent on one person
  - A PT Behavioral Health Program Manager position was created to act as a liaison to the inhouse clinician and to make referrals to resources outside of the organization
    - This was one of the biggest changes with the grant
  - The majority of the grant monies allowed for the hiring of an external Behavioral Health Consultant directed to improve and guide our current program
    - Peer Support member training takes place monthly
    - Evaluations conducted to ensuring that our program is on the right path
    - The consultant also acted as a support for our in-house clinician who originally had no wellness support himself
    - UFA now has one of the best fire agency programs in the state
  - Council Member Hull asked if there was ample funding to keep going
    - Chief Burchett clarified that we have enough trained peer support individuals to respond to stations when the crews feel they need support following an incident
- Entry Level Testing Update HR Director Day
  - HR Director Day provided an update on the number of candidates who applied, signed up for the written exam, attended the exam, and are currently in the background portion
  - Chief Burchett noted that this year, at the request of the Labor Group, more individuals were interviewed



- 151 candidates, compared to between 80-90 the previous year, were interviewed
- The number was a little too much, but did meet the intent of what Labor requested
- Clean for Dirty Turnout Program Update DC Greensides
  - This program is the beginning of a culture shift resulting from the realization that dirty turnouts contribute to cancer
  - DC Greensides noted that some other departments have two sets of turnouts for each employee, however, this is expensive for UFA due to our size
  - Currently, new turnouts are stored at Logistics and delivered to the stations
  - A new vehicle is in the budget that can store 150 sets of gear for exchange ability on scene following an incident
  - Chief Burchett stressed that this culture shift from the badge-of-honor dirty gear to clean will result in a huge benefit in years to come
    - This program is at the core of his commitment to focus on employee health and wellness
  - Mayor Silvestrini agrees that this culture shift is a good thing
- International Association of Firefighters (IAFF) Fallen Firefighter Memorial Event
  - Chief Burchett, BC Aldridge, DC Prokopis, and the Honor Guard and Pipes & Drum will be in attendance
  - This is an annual event honoring line of duty deaths and Chief Burchett is attending this year in honor of Captain Matt Hambleton who passed in 2023

### 9. Closed Session

Mayor Silvestrini moved to temporarily recess the meeting to convene in a closed session to discuss matters as provided by Utah Code Annotated §52-4-205 and, at the conclusion of the closed session, to adjourn the meeting

Council Member Hull seconded the motion

Roll call vote taken

Bailey	Y	Knopp	Y
Bourke	1	Overson	Y
Buroker	Y	Silvestrini	Y
Butterfield	Y	Stevenson	Y
Fotheringham	Y	Stewart	-
Harris	Y	Weichers	Y
Henderson	Y	Westmoreland	Y
Huish	Y		
Hull	Y		
Kanter	Y		
Hartman	Y		

Deputy Mayor Kanter left the meeting

Conclusion of Closed Session and Adjournment of Meeting – Chair Weichers Mayor Silvestrini moved to conclude the closed meeting and adjourn the September 17, 2024, UFA Board Meeting

Council Member Hull seconded the motion



#### Roll call vote taken

Bailey	Y	Knopp	Y
Bourke	•	Overson	Y
Buroker	ı	Silvestrini	Y
Butterfield	Y	Stevenson	Y
Fotheringham	Y	Stewart	-
Harris	Y	Weichers	Y
Henderson	Y	Westmoreland	Y
Huish	Y		
Hull	Y		
Kanter	ı		
Hartman	Y		`

### **BOARD MEMBERS IN ATTENDANCE:**

Council Member Kathleen Bailey Mayor Mike Weichers

Council Member Chrystal Butterfield
Council Member Catherine Harris
Council Member Paul Fotheringham
Council Member Tyler Huish
Deputy Mayor Catherine Kanter
Council Member Tish Buroker

Council Member Trish Hull
Mayor Marcus Stevenson
Mayor Tom Westmoreland
Council Member Israel Henderson

Mayor Dan Knopp

Council Member Jared Henderson

Mayor Kristie Overson

### **BOARD MEMBERS ABSENT:**

Council Member Sheldon Stewart Mayor Roger Bourke

### STAFF IN ATTENDANCE:

Chief Dominic Burchett
CFO Tony Hill
Cynthia Young, Clerk

### OTHER ATTENDEES:

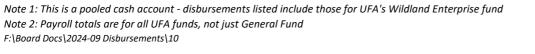
Erica Langenfass AC Dern Nate Bogenschutz AC Pilgrim Erik VanDuren Nile Easton Jared Gerber, CWH OC Russell Patrick Costin Anthony Barker Jay Torgersen Paul Story Jill Tho Priscilla Nielsen Bill Brass **Brad Larson** Jon Wilde Rachel Anderson, UFSA Brian Anderton Kate Turnbaugh Reid Demman, SLCo **Brian Buckhout** Kelly Bird Richie Rich Kiley Day Calogero Ricotta Rob Ayres

Casey Bowden Kiyoshi Young Shelli Fowlks
Chandler Kingsbury Lana Burningham Steve Prokopis
Chris Cawley Mike Bagley Steve Quinn
Courtney Samuel Mike Greensides Tara Behunin
Debbie Cigarroa Mike Swenson Tua Tho

Embret Fossum Molly Swenson Val Greensides

## UNIFIED FIRE AUTHORITY CASH DISBURSEMENTS - GENERAL FUND POOLED CHECKING SEPTEMBER 2024

GL Period	Check Date	Ref#	Vendor Name	Invoice#	Check Amount
09/24	9/25/2024	5	PAYROLL TRANS FOR 9/15/24 PAY PERIOD	N/A	\$ 2,015,958.09
09/24	9/10/2024	1	PAYROLL TRANS FOR 8/31/24 PAY PERIOD	N/A	1,668,052.29
09/24	9/05/2024	90524101	SELECTHEALTH	242320010455	616,406.70
09/24	9/26/2024	92624101	UTAH RETIREMENT SYSTEMS	URS092524	607,637.41
09/24	9/10/2024	91024102	UTAH RETIREMENT SYSTEMS	URS091024	583,286.37
09/24	9/24/2024	6	FEDERAL & STATE W/H ACH - 09/25/24 PAYROLL	N/A	554,662.69
09/24	9/9/2024	2	FEDERAL & STATE W/H ACH - 09/10/24 PAYROLL	N/A	435,053.80
09/24	9/08/2024	9082024	WELLS FARGO BUSINESS CARD	Multiple	264,415.76
09/24	9/18/2024	91824201	UTAH LOCAL GOVERNMENTS TRUST	Multiple	74,078.04
09/24	9/19/2024	88179	ZOLL MEDICAL CORPORATION	90103789	67,032.90
09/24	9/19/2024	88168	FUEL NETWORK	F2502E01016	60,561.63
09/24	9/19/2024	88173	PRO EDGE TECHNOLOGY LLC	7001	46,848.29
09/24	9/04/2024	90424001	GOLD CROSS SERVICES, INC.	105	40,000.00
09/24	9/10/2024		STRATOS WEALTH PARTNERS	VEBA091024	38,573.10
09/24	9/25/2024		STRATOS WEALTH PARTNERS	VEBA092524	38,504.12
09/24	9/19/2024	88175	UNIVERSITY MEDICAL BILLING	9/3/24	38,046.00
09/24	9/25/2024		GOLD CROSS AMBULANCE	3840	36,976.67
09/24	9/05/2024	88141	VLCM	IN142524	35,798.00
09/24	9/05/2024	88129	FRESHWORKS INC	FS280458A	35,668.65
09/24	9/26/2024	88195	ROCKY MTN POWER	Multiple	34,946.61
09/24	9/26/2024	88190	HENRY SCHEIN INC.	Multiple	33,879.70
09/24	9/05/2024	88139	UNIFIED FIRE SERVICE AREA	Multiple	31,343.52
09/24	9/12/2024	88150	PEHP GROUP INSURANCE	Multiple	29,759.23
09/24	9/26/2024	88201	CUSTOM BENEFIT SOLUTIONS, INC.	09252024	27,138.21
09/24	9/25/2024		COMCAST	Multiple	26,944.57
09/24	9/12/2024	88158	CUSTOM BENEFIT SOLUTIONS, INC.	09102024	26,864.23
09/24	9/18/2024		CDW GOVERNMENT LLC	AA4FM4G	22,497.08
09/24	9/26/2024	88193	L.N. CURTIS & SONS	Multiple	18,909.20
09/24	9/12/2024	88142	AFLAC GROUP INSURANCE	8/31/24	18,529.72
09/24	9/04/2024		NAPA AUTO PARTS	7/31/24	18,201.58
09/24	9/25/2024		MAYORS FINANCIAL ADMIN	MFA0000868	15,244.00
09/24	9/05/2024	88135	SHI INTERNATIONAL CORP.	B18664469	15,180.35
09/24	9/18/2024	6	TRANSFER FUNDS FOR PATIENT REFUNDS - AUGUST 2024	N/A	12,467.86
09/24	9/04/2024		WHEELER MACHINERY CO	RS0000270632	10,000.00
09/24	9/12/2024	88161	LOCAL 1696 - IAFF	09102024	9,921.99
09/24	9/26/2024	88203	LOCAL 1696 - IAFF	09252024	9,889.88
09/24	9/25/2024		LES OLSON COMPANY	Multiple	9,487.78
09/24	9/19/2024	88170	L.N. CURTIS & SONS	Multiple	8,923.80
09/24	9/25/2024		NAPA AUTO PARTS	8/31/24	7,003.09
09/24	9/19/2024	88176	UNIVERSITY OF UTAH-DEPT EMERG MEDICINE	UFA-2024-08	6,428.00
09/24	9/19/2024	88167	FIRE & POLICE SELECTION INC	21778	6,305.25
09/24	9/19/2024	88172	ODP BUSINESS SOLUTIONS LLC	Multiple	6,126.27
09/24	9/05/2024	88132	L.N. CURTIS & SONS	Multiple	5,892.86
09/24	9/12/2024	88149	LARRY H. MILLER FORD	Multiple	4,503.54
09/24	9/25/2024		GALLAGHER BENEFIT SERVICES, INC	321139	4,500.00
09/24	9/12/2024	88145	FIDELITY SECURITY LIFE INSURANCE CO	Multiple	4,066.69
09/24	9/12/2024	88154	ROCKY MTN POWER	Multiple	3,909.82
09/24	9/05/2024		SELECTHEALTH	242320024411	3,676.20
09/24	9/3/2024	2	RECORD US MERCHANT FEE - AUGUST 2024	N/A	3,620.53
09/24	9/25/2024		APPARATUS EQUIPMENT & SERVICE INC	24-IV-1196	3,504.50
09/24	9/26/2024	88194	PROFESSIONAL FIRE FIGHTERS OF UTAH	2365	3,300.00
03/24	3/20/2024	00134	THO ESSIONAL TIME HIGHTENS OF CHAIT	2303	3,300.00





## UNIFIED FIRE AUTHORITY CASH DISBURSEMENTS - GENERAL FUND POOLED CHECKING SEPTEMBER 2024

GL Period	Check Date	Ref#	Vendor Name	Invoice#	Check Amount
09/24	9/04/2024	90424201	DOMINION ENERGY	Multiple	3,159.36
09/24	9/12/2024	88152	ROB SCHMIDT BODY & PAINT INC.	RS18892	2,729.95
09/24	9/26/2024	88205	PUBLIC EMPLOYEES LT DISABILITY	09252024	2,689.32
09/24	9/11/2024		WEIDNER FIRE	Multiple	2,531.18
09/24	9/04/2024		SERVICEMASTER OF SALT LAKE	137989	2,494.80
09/24	9/12/2024	88147	INFOARMOR	8/31/24	2,322.45
09/24	9/19/2024	88166	CENTERPOINT LEADERSHIP SVCS	2442	2,250.00
09/24	9/25/2024		RHINEHART OIL CO LLC	IN-252119-24	2,147.21
09/24	9/26/2024	88202	FIREFIGHTERS CREDIT UNION	09252024TV	2,067.00
09/24	9/12/2024	88159	FIREFIGHTERS CREDIT UNION	09102024TV	2,064.00
09/24	9/26/2024	88191	HIRERIGHT LLC	G3974473	2,062.11
09/24	9/26/2024	88196	SAFEWARE INC	30231584	2,029.50
09/24	9/12/2024	88143	APA BENEFITS INC	1021792	1,974.00
09/24	9/12/2024	88151	PURCELL TIRE CO.	280087062	1,936.74
09/24	9/05/2024	88133	LARRY H. MILLER FORD	Multiple	1,876.46
09/24	9/05/2024	88140	UTAH CORRECTIONAL INDUSTRIES	RE257E000444	1,791.06
09/24	9/26/2024	88189	GRAHAM FIRE APPARATUS SALES SERVICE	Multiple	1,675.86
09/24	9/26/2024	88207	FIREFIGHTERS CREDIT UNION	09252024SF	1,674.00
09/24	9/12/2024	88165	FIREFIGHTERS CREDIT UNION	092320243i 09102024SF	1,671.00
09/24	9/12/2024		SYMBOL ARTS LLC	Multiple	
09/24			GRAHAM FIRE APPARATUS SALES SERVICE	•	1,650.00
09/24	9/12/2024	88146 88153		Multiple 5415	1,541.45
	9/12/2024		ROCKY MOUNTAIN LIFTS & EQUIPMENT LLC		1,524.37
09/24	9/04/2024		INVICTUS COUNSELING SUPPORT SERVICE	Multiple	1,485.00
09/24	9/05/2024	88126	CENTERPOINT LEADERSHIP SVCS	2467	1,350.00
09/24	9/25/2024		WEIDNER FIRE	69080	1,350.00
09/24	9/11/2024	5	RECORD CLIENT ANALYSIS FEE FOR UFA & UFSA FOR AUGUST 2024	•	1,232.25
09/24	9/26/2024	88192	INTERSTATE BILLING SERVICE INC	Multiple	1,227.37
09/24	9/24/2024	7	GARNISHMENT 09/25/24 PAYROLL	N/A	1,181.64
09/24	9/05/2024	88131	HUSKIEZ LANDSCAPING INC	M15361	1,177.98
09/24	9/26/2024	88198	UTAH COMMUNICATIONS AUTHORITY	INV-4425	1,141.42
09/24	9/11/2024		ACE RECYCLING & DISPOSAL	Multiple	1,017.35
09/24	9/12/2024	88160	HUNTER, HENRIE	09102024	877.04
09/24	9/12/2024	88163	PRIMUS LAW	09102024	688.52
09/24	9/19/2024	88171	LARRY H. MILLER FORD	Multiple	650.00
09/24	9/26/2024	88188	EAGLE EYE PROMOTIONS	78276	639.00
09/24	9/12/2024	88148	L.N. CURTIS & SONS	INV861121	622.40
09/24	9/3/2024	1	RECORD PAYMENTECH FEE - AUGUST 2024	N/A	592.43
09/24	9/09/2024		UTAH DEPT WORKFORCE SERVICES	DWS0824	524.46
09/24	9/26/2024	88197	SNOWBIRD RESORT LLC	2BY5Y7-C83124	471.45
09/24	9/05/2024	88138	SUNCREST COUNSELING	Multiple	450.00
09/24	9/12/2024	88157	WATER SPECIALTIES INC	Multiple	444.03
09/24	9/19/2024	88169	HENRY SCHEIN INC.	13062419	348.80
09/24	9/26/2024	88200	WATER SPECIALTIES INC	Multiple	293.87
09/24	9/05/2024	88136	STANLEY, DENNIS	9/3/24	257.85
09/24	9/6/2024	3	RECORD XPRESS BILL PAY FEE FOR UFA & UFSA AUGUST 2024	N/A	244.64
09/24	9/05/2024	88130	HONEY BUCKET	0554372320	230.00
09/24	9/11/2024	91124001	BESTSHRED LLC	6163082724	202.00
09/24	9/05/2024	88127	EMIGRATION IMPROVEMENT DIST	W-#119 8/24	155.50
09/24	9/12/2024	88164	SALT LAKE VALLEY LAW ENFORCE ASSOC	09102024	152.00
09/24	9/26/2024	88206	SALT LAKE VALLEY LAW ENFORCE ASSOC	09252024	152.00
09/24	9/25/2024	92524005	GOLD CUP SERVICES	0230717	143.74





## UNIFIED FIRE AUTHORITY CASH DISBURSEMENTS - GENERAL FUND POOLED CHECKING SEPTEMBER 2024

<b>GL Period</b>	Check Date	Ref#	Vendor Name	Invoice#	<b>Check Amount</b>
09/24	9/5/2024	4	RECORD AMERICAN EXPRESS FEE AUGUST 2024	N/A	138.45
09/24	9/19/2024	88177	WATER SPECIALTIES INC	473254	120.00
09/24	9/26/2024	88187	COPPERTON IMPROVEMENT DISTRICT	W-#115 8/24	116.00
09/24	9/04/2024	90424202	PITNEY BOWES BANK INC	Multiple	111.38
09/24	9/16/2024	7	RECORD INTELLIPAY FEE FOR AUGUST 2024	N/A	59.80
09/24	9/26/2024	88199	UTAH VALLEY UNIVERSITY	A29362	40.00
09/24	9/11/2024	91124002	GOLD CUP SERVICES	0226359	35.75
09/24	9/12/2024	88156	UNITED STATES TREASURY	9/2/24	26.14
09/24	9/12/2024	88162	MOUNTAIN AMERICA CREDIT UNION	09102024	25.00
09/24	9/26/2024	88204	MOUNTAIN AMERICA CREDIT UNION	09252024	25.00
09/24	9/05/2024	88134	MONARCH FAMILY COUNSELING	119765	15.00
09/24	9/19/2024	88174	ROCKY MOUNTAIN WATER COMPANY	378198	6.29
					\$ 7,766,409.94

## UNIFIED FIRE AUTHORITY CASH DISBURSEMENTS - EMERGENCY MANAGEMENT CHECKING SEPTEMBER 2024

GL Period	Check Date	Ref#	Vendor Name	Invoice#	Check Amount
09/24	9/18/2024	3	FUNDS TRANSFER FROM EM TO FIRE - 09/10/24 PAYROLL	N/A	\$ 66,144.41
09/24	9/11/2024	91124006	SALT LAKE COUNTY	EFC0000459	43,923.18
09/24	9/4/2024	90424006	MAYORS FINANCIAL ADMIN	FAC0001025	14,165.42
09/24	9/12/2024	8074	COMPUNET INC	265947	11,947.00
09/24	9/26/2024	8080	ROCKY MTN POWER	E-ECC(EM) 8/24	6,358.10
09/24	9/26/2024	8079	COMPUNET INC	267632	4,361.36
09/24	9/5/2024	8073	UTAH OFFICE PLANNING LLC	2126	4,188.48
09/24	9/18/2024	91824003	CDW GOVERNMENT LLC	AA4FM4G	3,425.22
09/24	9/4/2024	90424007	SERVICEMASTER OF SALT LAKE	137989	2,041.20
09/24	9/5/2024	8071	HUSKIEZ LANDSCAPING INC	M15361	1,999.29
09/24	9/19/2024	8075	FUEL NETWORK	F2502E01016	1,299.85
09/24	9/19/2024	8076	SYRINGA NETWORKS LLC	24SEP0176	1,175.00
09/24	9/25/2024	92524012	LES OLSON COMPANY	EA1447819	1,159.78
09/24	9/4/2024	90424203	DOMINION ENERGY	G-EM 8/24	1,099.94
09/24	9/16/2024	2	FUNDS TRANSFER FROM EM TO FIRE FOR IPAD ORIG CHARGED TO IT	N/A	849.00
09/24	9/18/2024	4	FUNDS TRANSFER FROM EM TO FIRE FOR 7/10 URS CONTRIBUTION ADJ	N/A	655.11
09/24	9/12/2024	1	TRANSFER FUNDS FROM EM TO FIRE SEPT RETIREE HEALTH PREMIUM	N/A	459.60
09/24	9/25/2024	92524013	NAPA AUTO PARTS	8/31/24	214.70
09/24	9/25/2024	92524011	GOLD CUP SERVICES	0230717	117.61
09/24	9/5/2024	8072	QUENCH USA INC	INV07895318	115.50
09/24	9/11/2024	91124004	BESTSHRED LLC	6163082724	108.00
09/24	9/11/2024	91124005	GOLD CUP SERVICES	0226359	29.25
					\$ 165,837.00

# UNIFIED FIRE AUTHORITY CASH DISBURSEMENTS - FIRE CAPITAL REPLACEMENT FUND SEPTEMBER 2024

<b>GL Period</b>	<b>Check Date</b>	Ref#	Vendor Name	Invoice#	 heck Amount
09/24	9/19/2024	88178	ZIONS BANK	9/2/24	\$ 800,697.12
09/24	9/27/2024	22035	FIRETRUCKS UNLIMITED LLC	26754	620,219.85
09/24	9/12/2024	22034	FIRETRUCKS UNLIMITED LLC	00026432	216,737.47
09/24	9/27/2024	22036	FIRETRUCKS UNLIMITED LLC	00027038	216,737.47
09/24	9/5/2024	88128	EMS LOGIK	Multiple	67,830.50
09/24	9/12/2024	88155	STERTIL KONI USA INC	180942	58,785.16
09/24	9/12/2024	88144	EMS LOGIK	34945	25,650.00
09/24	9/5/2024	88137	STRATEGIC COMMUNICATIONS SOLUTIONS	Multiple	24,044.40
09/24	9/8/2024	9082024	WELLS FARGO BUSINESS CARD	Multiple	459.20
					\$ 2,031,161.17

## UNIFIED FIRE AUTHORITY REVENUES AND EXPENDITURES - GENERAL FUND AS OF SEPTEMBER 30, 2024

				% of
FIRE REVENUES	Total	Budget	Unearned	Budget
Cottonwood Heights	\$ 1,185,504	\$ 4,742,016	\$ 3,556,512	25.0
Unified Fire Service Area	12,795,516	51,182,064	38,386,548	25.0
Herriman	1,383,444	5,533,776	4,150,332	25.0
Holladay	767,904	3,071,616	2,303,712	25.0
Riverton	1,582,239	6,328,955	4,746,716	25.0
MIDA contract		59,754	59,754	0.0
MEMBER FEES & SERVICE CONTRACTS	17,714,607	70,918,181	53,203,574	25.0
Ambulance service fees	1,703,963	11,650,000	9,946,037	14.6
Collections revenues	112,771	250,000	137,229	45.1
AMBULANCE OPERATIONS	1,816,734	11,900,000	10,083,266	15.3
SL County canyon recreation area contribution	1,587,857	3,175,713	1,587,856	50.0
Fire and medical report fees	1,357	4,000	2,643	33.9
Hazmat & tank permit fees	80,845	290,000	209,155	27.9
Firewatch	4,335	10,800	6,465	40.1
Fireworks permit fees	690	7,500	6,810	9.2
CPR class fees	390	8,000	7,610	4.9
EMT school fees	39,396	40,600	1,204	97.0
Event billings - Information Outreach	-	6,000	6,000	0.0
Event billings - Special Enforcement	-	5,000	5,000	0.0
OTHER FEES	1,714,870	3,547,613	1,832,743	48.3
UFSA management fees	_	438,414	438,414	0.0
Miscellaneous intergovernmental	17,306	138,773	121,467	12.5
Municipal EM planner reimbursement	80,646	201,411	120,765	40.0
INTERGOVERNMENTAL REVENUES	97,952	778,598	680,646	12.6
State grants	-	45,500	45,500	0.0
Federal grants	-	-	-	0.0
EMS per capita grant				0.0
GRANTS AND DONATIONS		45,500	45,500	0.0
Interest income	350,132	600,000	249,868	58.4
Sale of materials	162	5,000	4,838	3.2
Rental income	23,724	94,896	71,172	25.0
Equipment rental income	-	-	-	0.0
USAR reimbursements	-	919,355	919,355	0.0
USAR reimbursements - deployments	(2,277)	-	2,277	0.0
Insurance reimbursements	3,260	-	(3,260)	0.0
Miscellaneous revenues	13,517	44,700	31,183	30.2
MISCELLANEOUS INCOME	388,518	1,663,951	1,275,434	23.3
Transfer from Emergency Services fund		162,458	162,458	0.0
Appropriation of fund balance	-	3,674,720	3,674,720	0.0
OTHER FINANCING SOURCES		3,837,178	3,837,178	0.0
TOTAL FIRE REVENUES		\$ 92,691,021		23.4
	<u>, , , , , , , , , , , , , , , , , , , </u>	<del></del>		

### UNIFIED FIRE AUTHORITY REVENUES AND EXPENDITURES - GENERAL FUND AS OF SEPTEMBER 30, 2024

							% of
FIRE EXPENDITURES	Actual	Encumb	orance	Total	Budget	Unexpended	Budget
Salaries & wages	9,648,457		-	9,648,457	49,491,741	39,843,284	19.5
Overtime	1,356,958		-	1,356,958	4,736,506	3,379,548	28.6
Benefits	4,120,004		1,556	4,121,560	20,145,287	16,023,727	20.5
SALARIES & BENEFITS	\$ 15,125,419	\$	1,556	\$ 15,126,975	\$ 74,373,534	\$ 59,246,559	20.3
Art & photo services	-		-	-	1,000	1,000	0.0
Awards & banquet	3,290		-	3,290	52,000	48,710	6.3
Bank fees	2,504		-	2,504	18,300	15,796	13.7
Community outreach	-		-	-	2,500	2,500	0.0
Honor guard & pipe band	1,191		-	1,191	9,000	7,809	13.2
Identification supplies	925	1	16,775	17,700	20,700	3,000	85.5
Office supplies	2,657		-	2,657	24,550	21,893	10.8
Postage	784		-	784	9,300	8,516	8.4
Printing charges	1,843		1,791	3,634	13,100	9,466	27.7
Subscriptions & memberships	5,003		1,060	6,063	40,125	34,062	15.1
GENERAL & ADMINISTRATIVE	\$ 18,197	\$ 1	19,626	\$ 37,823	\$ 190,575	\$ 152,752	<u>19.8</u>
Bedding & linen	-		-	-	8,000	8,000	0.0
Books, publications & subscriptions	7,263		-	7,263	49,353	42,090	14.7
Clothing provisions	(62,269)	15	52,773	90,504	583,267	492,763	15.5
Dining & kitchen supplies Emergency activations & non-USAR deployments	193 15,430		-	193 15,430	7,500	7,307 (15,430)	2.6 0.0
Food provisions	7,325		- 1,121	8,446	- 56,570	(15,430) 48,124	14.9
Gasoline, diesel, oil & grease	101,713	1	1,121	121.042	718,000	596,958	14.7
Janitorial supplies and service	12,743		45,496	58,239	115,500	57,261	50.4
Medical supplies	170,142		00,079	270,221	684,900	414,679	39.5
Physical exams	33,014		95,979	228,993	233,465	4,472	98.1
Training supplies	1,725		-	1,725	49,000	47,275	3.5
Canine expenses	90		_	90	5,000	4,910	1.8
Expenses to be reimbursed by related organization(s)	6,758		2,378	9,136	53,500	44,364	17.1
OPERATING COSTS		\$ 51	17,155	\$ 811,282	\$ 2,564,055	\$ 1,752,773	31.6
Liability insurance & claims	695,922		_	695,922	800,000	104,078	87.0
Ambulance - State Medicaid assessment	-	51	15,550	515,550	515,550	-	100.0
Dispatch service contract	535,754		-	535,754	1,135,731	599,977	47.2
. CONTRACTUAL COSTS		\$ 51	15,550	\$ 1,747,226	\$ 2,451,281	\$ 704,055	71.3
Auditor	-		8,990	8,990	8,990	-	100.0
Contract hauling	-		-	-	1,000	1,000	0.0
Intergovernmental expenditures	-		-	-	5,700	5,700	0.0
Professional fees	43,116	37	75,192	418,308	821,822	403,514	50.9
Ambulance service fees	28,402		23,876	452,278	519,750	67,472	87.0
PROFESSIONAL SERVICES	\$ 71,518	\$ 80	08,058	\$ 879,576	\$ 1,357,262	\$ 477,686	<u>64.8</u>
							% of
GRANT PURCHASES	\$ 49,606	\$ 1	10,170	\$ 59,776	\$ -	\$ (59,776)	0.0
Miscellaneous rental	12,063		7,400	19,463	53,830	34,367	36.2
Rent of buildings	45,732		-	45,732	182,688	136,956	25.0
RENT	\$ 57,795	\$	7,400	\$ 65,195	\$ 236,518	\$ 171,323	<u>27.6</u>
Maintenance of machinery & equipment	137,993		15,644	253,637	414,823	161,186	61.1
Maintenance of buildings & grounds	20,493		25,436	45,929	237,700	191,771	19.3
Maintenance of office equipment	(950)		950	- 25 700	20,000	20,000	0.0
Software maintenance	25,677		10,121	35,798	145,390	109,592	24.6
Vehicle maintenance	88,436		37,965 4,500	276,401	952,000	675,599	29.0
Vehicle repairs - accident related  REPAIR & MAINTENANCE	(5,515)		44,616	(1,015) \$ 610,750	15,000	16,015	-6.8 34.2
KEYAIK & MAINTENANCE	\$ 266,134	<u></u> р 32	44,016	φ 61U,/5U	\$ 1,784,913	\$ 1,174,163	<u>34.Z</u>

## UNIFIED FIRE AUTHORITY REVENUES AND EXPENDITURES - GENERAL FUND AS OF SEPTEMBER 30, 2024

FIRE EXPENDITURES (Continued)		Actual	F			Total		Dudmak			% of
FIRE EXPENDITURES (Continued)			Enc	cumbrance			_	Budget	UI	nexpended	Budget
Communications equipment Computer equipment		2,807 (262)		29,491 1,905		32,298 1,643		99,000 125,000		66,702 123,357	32.6 1.3
Computer software & software subscriptions		372,746		77.082		449,828		923,811		473,983	48.7
Small equipment noncapital		(5,210)		71,302		66,092		490,145		424,053	13.5
Small equipment - photography		892		71,302		892		1,325		433	67.3
Training props		- 072				-		1,020		400	0.0
Visual & audio aids		300		_		300		4,500		4,200	6.7
SOFTWARE & EQUIPMENT	\$	371,273	\$	179,780	\$	551,053	\$		\$	1,092,728	33.5
Education, training & certifications	-	140,607	<u> </u>	40,494	<u> </u>	181,101	<u> </u>	415,052	<u> </u>	233,951	43.6
Travel & transportation		9,495				9,495		150,000		140,505	6.3
Mileage reimbursement		-		_				2,000		2,000	0.0
TRAINING & TRAVEL	\$	150,102	\$	40,494	\$	190,596	\$	567,052	\$	376,456	33.6
Computer lines		37,092		37,872		74,964		333,242		258,278	22.5
Heat & fuel		4,068		-		4,068		178,000		173,932	2.3
Light & power		73,056		-		73,056		318,000		244,944	23.0
Sanitation		5,571		1,374		6,945		31,000		24,055	22.4
Telephone		2,926		-		2,926		66,750		63,824	4.4
Telephone - cellular		15,565		-		15,565		212,000		196,435	7.3
Water & sewer		18,161				18,161		87,000		68,839	20.9
UTILITIES	\$	156,439	\$	39,246	\$	195,685	\$	1,225,992	\$	1,030,307	16.0
Capital outlay		5,498		-		5,498		86,300		80,802	6.4
Principal payment on related party note payable		34,387		-		34,387		139,630		105,243	24.6
Interest expense		12,629	_			12,629	_	48,431		35,802	26.1
CAPITAL OUTLAY & LONG-TERM DEBT	\$	52,514	\$		\$	52,514	\$	274,361	\$	221,847	19.1
TRANSFER TO FIRE CAPITAL REPLACEMENT FUND		800,697		-		800,697		5,598,696		4,797,999	14.3
TRANSFER TO EM VEHICLE REPLACEMENT FUND		-		-		-		-		-	0.0
Transfer to Wildland								423,000		423,000	0.0
FUND TRANSFERS & CONTRIBUTIONS	\$	800,697	\$	-	\$	800,697	\$	6,021,696	\$	5,220,999	0.0
TOTAL FIRE EXPENDITURES	<u>\$1</u>	8,645,497	\$	2,483,651	<u>\$2</u>	1,129,148	\$	92,691,020	<u>\$</u>	71,561,872	22.8
REVENUES OVER/(UNDER) EXPENDITURES	\$	3,087,184			\$	603,533	\$	1			

### UNIFIED FIRE AUTHORITY REVENUES AND EXPENDITURES - WILDLAND ENTERPRISE FUND AS OF SEPTEMBER 30, 2024

						% of
WILDLAND REVENUES			Total	Budget	Unearned	<u>Budget</u>
Wildland reimbursements - Hand crew			269,870	1,800,000	1,530,131	15.0
Wildland reimbursements - Engine 302			-	230,000	230,000	0.0
Wildland reimbursements - Engine 301			-	315,000	315,000	0.0
Wildland reimbursements - Single resource			264,687	600,000	335,313	44.1
Wildland reimbursements - Fuels crew			-	42,000	42,000	0.0
Wildland reimbursements - Camp Williams			-	45,000	45,000	0.0
Camp Williams contract			196,717	661,148	464,431	29.8
State grants			-	25,000	25,000	0.0
Federal grants			(2)	25,000	25,002	0.0
Transfer from General Fund			-	423,000	423,000	0.0
Sale of materials			-	-	-	0.0
Appropriation of net assets			-	25,949	25,949	0.0
Interest (net of service charges)			-	-	-	0.0
Disposal of Capital Assets						0.0
TOTAL WILDLAND REVENUES			\$ 731,271	\$4,192,097	\$ 3,460,826	17.4
						% of
WILDLAND EXPENSES	Actual	$\underline{Encumbrance}$	Total	Budget	Unexpended	<u>Budget</u>
Salaries & benefits	1,578,011	-	1,578,011	3,656,686	2,078,675	43.2
Awards	-	-	-	5,500	5,500	0.0
Books, publications & subscriptions	-	-	-	400	400	0.0
Capital outlay	(289,740)	289,740	-	45,821	45,821	0.0
Clothing provisions	2,288	-	2,288	23,000	20,712	9.9
Communication equipment	-	-	-	-	-	0.0
Computer equipment	333	-	333	2,500	2,167	13.3
Computer lines	1,266	-	1,266	5,500	4,234	23.0
Computer software	1,497	-	1,497	3,200	1,703	46.8
Education, training & certifications	-	-	-	1,000	1,000	0.0
Food provisions	515	-	515	1,250	735	41.2
Gasoline, diesel, oil & grease	19,953	-	19,953	66,000	46,047	30.2
Heat & fuel	44	-	44	2,200	2,156	2.0
Janitorial supplies and service	-	-	-	-	-	0.0
Light & power	465	-	465	2,800	2,335	16.6
Maintenance of machinery & equipment	4	-	4	3,500	3,496	0.1
Maintenance of buildings	68	-	68	500	432	13.6
Maintenance of office equipment	-	-	-	1,100	1,100	0.0
Medical supplies	-	-	-	2,400	2,400	0.0
Miscellaneous rental	6,418	-	6,418	71,940	65,522	8.9
Office supplies	322	-	322	2,500	2,178	12.9
Professional fees	105	-	105	1,050	945	10.0
Postage	20	-	20	400	380	5.0
Physical exams	-	-	-	2,350	2,350	0.0
Sanitation	28	-	28	850	822	3.3
Small equipment	5,226	-	5,226	32,000	26,774	16.3
Subscriptions & memberships	-	-	-	-	-	0.0
Telephone services	335	-	335	2,800	2,465	12.0
Travel & transportation	125,820	-	125,820	204,500	78,680	61.5
Reimbursable fire expenses	243		243	-	(243)	0.0
Vehicle maintenance	20,073	5,847	25,920	49,500	23,580	52.4
Water & sewer	81	-	81	850	769	9.5
Contribution to Fund Balance						0.0
TOTAL WILDLAND EXPENSES	<u>\$1,473,375</u>	\$ 295,587	\$ 1,768,962	\$4,192,097	\$ 2,423,135	42.2
REVENUES OVER/(UNDER) EXPENDITURES	<u>\$ (742,104)</u>		<u>\$ (1,037,691)</u>	<u>\$ -</u>		

### UNIFIED FIRE AUTHORITY REVENUES AND EXPENDITURES - EMERGENCY MANAGEMENT SPECIAL REVENUE FUND AS OF SEPTEMBER 30, 2024

						% of
EMERGENCY MANAGEMENT (EM) REVENUES			Actual	Budget	Unearned	<u>Budget</u>
SL County emergency fees			\$ 1,251,578	\$ 2,503,155	\$ 1,251,577	50.0
Federal grants				639,849	639,849	0.0
Miscellaneous intergovernmental			1,212,799	7,458	(1,205,341)	16,261.7
Appropriated fund balance			-	216,500	216,500	0.0
Interest income			33,368	48,000	14,632	69.5
Miscellaneous revenue			170	800	630	21.3
TOTAL EM REVENUES			\$2,497,915	\$3,415,762	<u>\$ 917,847</u>	73.1
						% of
EMERGENCY MANAGEMENT EXPENDITURES	Actual	<u>Encumbrance</u>	<u>Total</u>	Budget	Unexpended	<u>Budget</u>
Salaries & benefits	\$ 332,858	\$ -	\$ 332,858	\$ 1,792,864	\$ 1,460,006	18.6
Capital outlay	20,955	19,306	40,261	105,615	65,354	38.1
Clothing provisions	-	250	250	3,000	2,750	8.3
Communication equipment	95	-	95	5,000	4,905	1.9
Community outreach	230	-	230	14,500	14,270	1.6
Computer equipment	807	-	807	10,000	9,193	8.1
Computer software & software subscriptions	39,743	27,152	66,895	146,510	79,615	45.7
Education, training & certifications	725	-	725	5,200	4,475	13.9
Emergency activations	1,212,799	-	1,212,799	7,000	(1,205,799)	17325.7
Maintenance of building & grounds	7,934	49,666	57,600	60,500	2,900	95.2
Maintenance of machinery & equipment	28,983	2,150	31,133	34,000	2,867	91.6
Maintenance of office equipment	116	2,884	3,000	4,400	1,400	68.2
Food provisions	1,370	917	2,287	10,500	8,213	21.8
Gasoline, diesel, gas & grease	1,794	-	1,794	14,000	12,206	12.8
Grant purchases	(200,299)	307,250	106,951	528,649	421,698	20.2
Identification supplies	-	-	-	1,000	1,000	0.0
Intergovernmental disbursement	-	-	-	150,000	150,000	0.0
Janitorial supplies and service	2,041	26,453	28,494	29,500	1,006	96.6
Miscellaneous rental	2,578	19,153	21,731	25,450	3,719	85.4
Office supplies	136	-	136	4,000	3,864	3.4
Professional fees	(11,118)	47,693	36,575	54,006	17,431	67.7
Printing charges	-	-	-	1,250	1,250	0.0
Small equipment	92	-	92	36,160	36,068	0.3
Software maintenance	1,087	-	1,087	4,500	3,413	24.2
Subscriptions & memberships	1,082	-	1,082	6,300	5,218	17.2
Telephone service		-		5,500	5,500	0.0
Telephone - cellular	2,779	-	2,779	40,000	37,221	6.9
Travel & transportation	5,096		5,096	28,000	22,904	18.2
Utilities	22,273	10,575	32,848	117,000	84,152	28.1
Vehicle maintenance	2,968	645	3,613	8,900	5,287	40.6
Transfer to General fund	-	-	-	162,458	162,458	0.0
Transfer to EOC Vehicle Replacement fund					<del></del>	0.0
TOTAL EM EXPENDITURES	\$1,477,124	<u>\$ 514,094</u>	\$1,991,218	\$3,415,762	\$ 1,424,544	58.3
REVENUES OVER/(UNDER) EXPENDITURES	\$1,020,791		\$ 506,697	<u>\$ -</u>		

### UNIFIED FIRE AUTHORITY REVENUES AND EXPENDITURES - CAPITAL REPLACEMENT FUNDS AS OF SEPTEMBER 30, 2024

#### FIRE CAPITAL REPLACEMENT

	FIRE C	APIIAL KEI	LACEN	MENI							% of
REVENUES						Total		Budget	υ	Jnearned	% or Budget
Transfer from General fund					\$	800,697	\$	5,598,696	\$	4,797,999	14.3
Interest income					•	2,349		50,000		47,651	4.7
Federal grants						-		-		-	0.0
Miscellaneous intergovernmental						-		-		-	0.0
Sale of capital assets						-		200,000		200,000	0.0
Loan Proceeds						-		-		-	0.0
Reimbursements						-		-		-	0.0
Miscellaneous revenue						-		-		-	0.0
Appropriation of fund balance						-	_	-		-	0.0
TOTAL FIRE VEHICLE REPLACEMENT					<u>\$</u>	803,046	\$	5,848,696	\$	5,045,650	13.7
EXPENDITURES		Actual	Enci	umbrance		Total		Budget	Un	expended	
Capital outlay - light fleet (financed)	\$	63,765		-	\$	63,765	\$	-	\$	(63,765)	0.0
Capital outlay - light fleet (cash)	Ψ	(30,000)	,	426,272	Ψ	396,272	Ψ	162,000	Ψ	(234,272)	
Capital outlay - heavy apparatus (financed)		(650,212)		650,212		J70,Z7Z		102,000		(234,2/2)	0.0
Capital outlay - communications equipment (cash)		(34,549)		34,549		_		147,393		147,393	0.0
Capital outlay - computer equipment (cash)		(5,909)		45,814		39,905		222,839		182,934	17.9
Capital outlay - station equipment (cash)		37.214		21,572		58,786		63.640		4.854	92.4
Capital outlay - station equipment (easily  Capital outlay - building & improvements (cash)		459		78,190		78,649		300,000		221,351	26.2
Noncapital equipment (financed)		1,232		8,589		9,821		-		(9,821)	0.0
Noncapital equipment (cash)		127,985		174,015		302,000		375,485		73,485	80.4
Capital lease payments - principal		778,112		174,013		778,112		3,288,419		2,510,307	23.7
Capital lease payments - interest		22,585				22,585		319,103		296,518	7.1
Contribution to fund balance		-		_		-		969,817		969,817	0.0
	_				_		_	707,017		707,017	0.0
TOTAL FIRE VEHICLE REPLACEMENT	\$	310,682	\$	1,439,213	\$	1,749,895	\$	5,848,696	\$	4,098,801	29.9
REVENUES OVER/(UNDER) EXPENDITURES	<u>\$</u>	492,364			\$	(946,849)	_	-			
	EOC C	CAPITAL REI	PLACE/	MENT							
REVENUES						Total		Budget		Jnearned	% of Budget
Transfer from EOC fund					\$	-	\$	Dougei	\$	oncamea	0.0
Appropriation of fund balance					Ψ	-	Ψ	-	φ	-	0.0
Sale of capital assets						13,872		_		(13,872)	0.0
•					_		_		_		
TOTAL EOC VEHICLE REPLACEMENT					\$	13,872	<u>\$</u>		\$	(13,872)	0.0
EXPENDITURES		Actual	Enci	umbrance		Total		Budget	Un	expended	% of Budget
Capital outlay	\$	-	\$	-	\$	-	\$		\$	-	0.0
Noncapital expenditures	,	-	•	-		_		-	•	_	0.0
Contribution to fund balance		-		-		-		-		-	0.0
TOTAL EOC VEHICLE REPLACEMENT	\$	-	\$		\$	-	\$	-	_	-	0.0
REVENUES OVER/(UNDER) EXPENDITURES	<u>+</u>		-		\$	13,872	\$		\$	(13,872)	
					÷	-,	*		<u> </u>		

## **Operations Report**

Calendar YTD Incident Res...

Count of Incidents YTD 28,130

Incident Responses Last Month

Count of Incidents Last Month

3,093

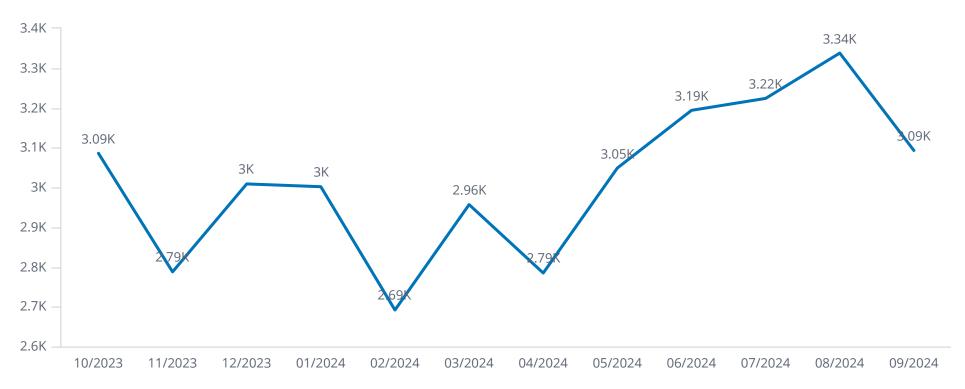
Difference from last year

214

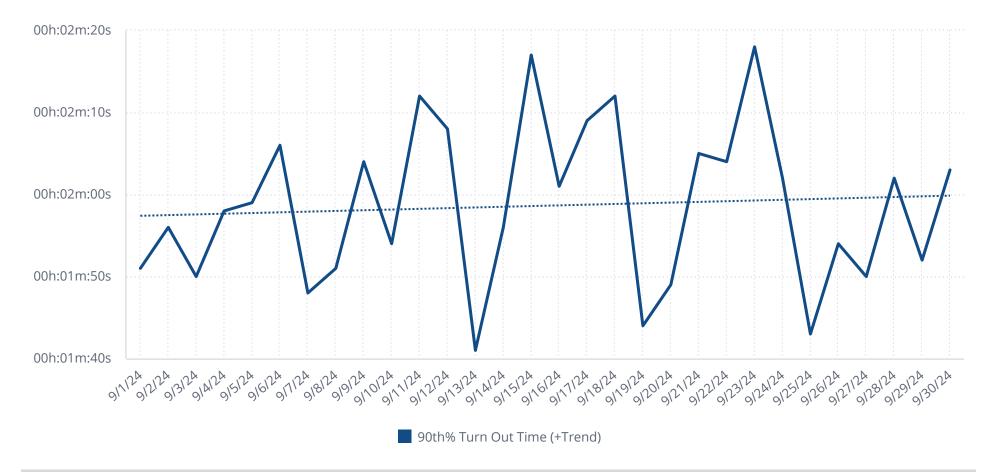
Count of Incident Type Groups

Incident Type Group	Incident Count
100 - Fire	70
200 - Overpressure Rupture, Explosion, Overheat	2
300 - Rescue & EMS	2,072
400 - Hazardous Condition	50
500 - Service Call	142
600 - Good Intent Call	559
700 - False Alarm	193
800 - Severe Weather & Natural Disaster	1
900 - Special Incident	4

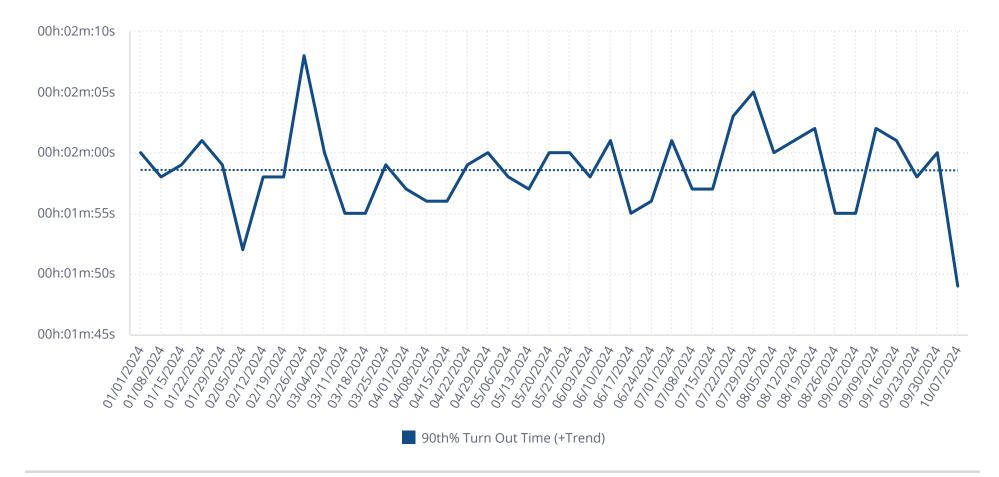
### Incident Count by Month YTD



### Turn Out Time Last Month



### Turn Out Time YTD



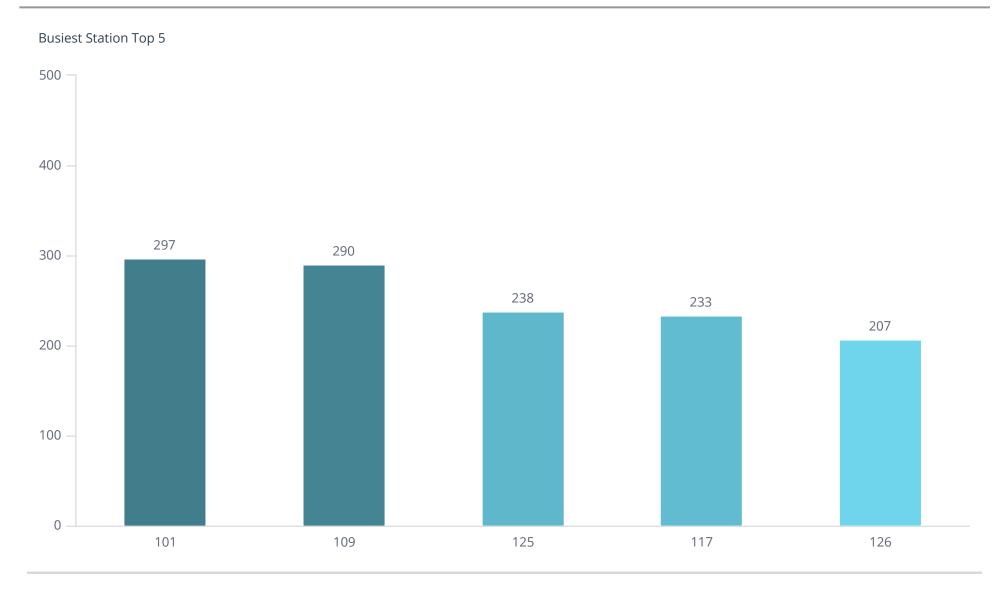
Turn Out Time Last Month

Turn Out Time YTD

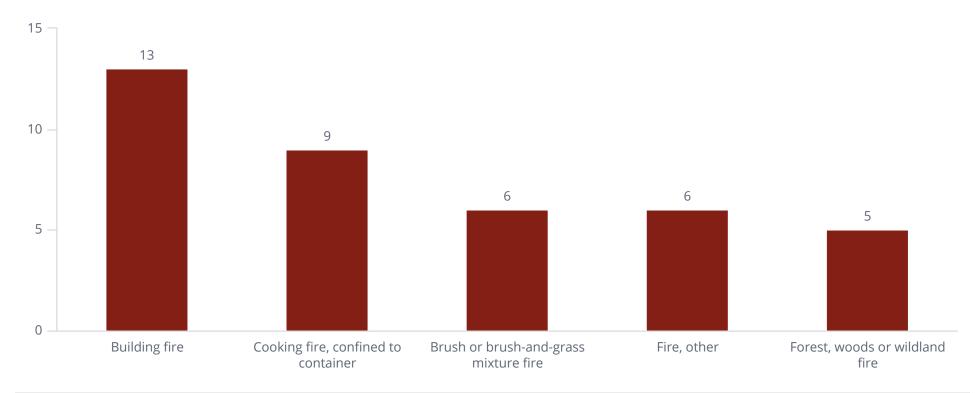
90th% Turn Out Time Last Month

00h:01m:59s

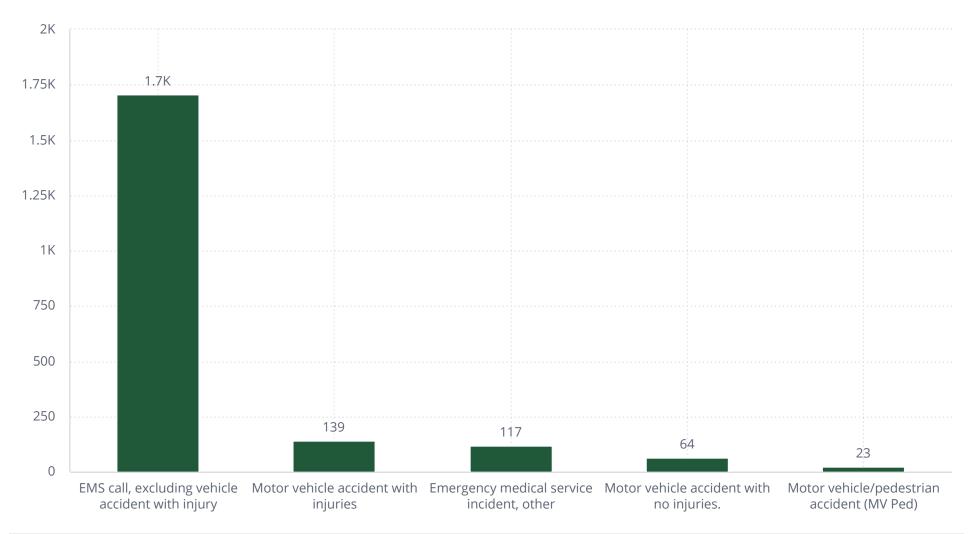
90th% Turn Out Time YTD 00h:01m:59s



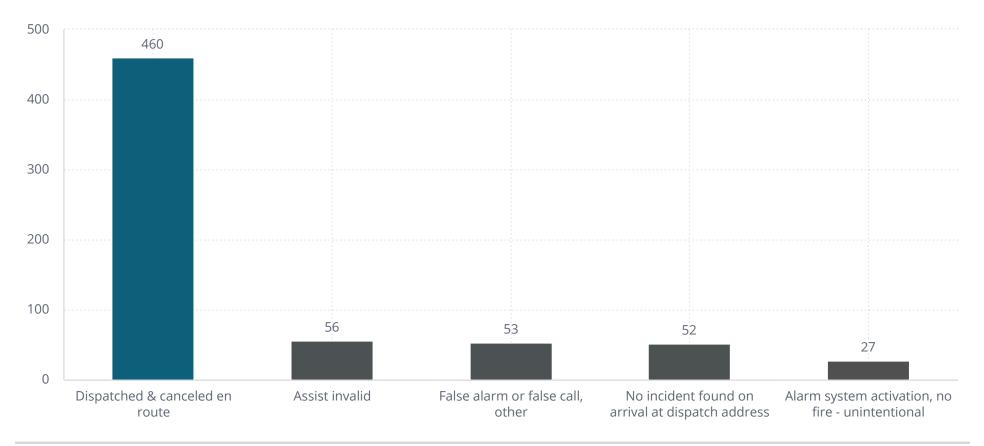
### Top 5 Fire Incident Types



### Top 5 EMS Incident Types



### Top 5 Incident Types Other (Neither Fire nor EMS)



Stations, Personnel, and Apparatus by Battalion						
Battalion 11	Station	Personnel	Apparatus			
	101 Millcreek	6	2			
	104 Holladay	6	2			
	106 Millcreek	6	4			
	108 Brighton	4	3			
	110 CWH	6	4			
	112 Millcreek	4	2			
	113 Snowbird	4	2			
	116 CWH	5*	2			
		*Changes by two with se	asonal peak-load ambulance staffing			
	119 Emigration	3	2			
	Rovers	9				
Total		= 0				
Total	9	53	23			
Battalion 12	Station	Personnel	Apparatus			
	Station	Personnel	Apparatus			
	Station  103 Herriman  115 Copperton  120 Riverton/WL	Personnel 6	Apparatus 3			
	Station  103 Herriman  115 Copperton	Personnel  6 3	Apparatus  3 3			
	Station  103 Herriman  115 Copperton  120 Riverton/WL	Personnel  6 3 2	Apparatus  3 3 1			
	Station  103 Herriman  115 Copperton  120 Riverton/WL  121 Riverton	Personnel	Apparatus  3 3 1 3			
	Station  103 Herriman  115 Copperton  120 Riverton/WL  121 Riverton  123 Herriman	Personnel      6     3     2     6     4	3 3 1 3 3 3			
	Station  103 Herriman  115 Copperton  120 Riverton/WL  121 Riverton  123 Herriman  124 Riverton  251 Eagle Mtn  252 Eagle Mtn	Personnel      6     3     2     6     4     4     4     4	3 3 1 3 3 3 3 3 3 3			
	Station  103 Herriman  115 Copperton  120 Riverton/WL  121 Riverton  123 Herriman  124 Riverton  251 Eagle Mtn	Personnel      6     3     2     6     4     4     4	3 3 1 3 3 3 3 2			
	Station  103 Herriman  115 Copperton  120 Riverton/WL  121 Riverton  123 Herriman  124 Riverton  251 Eagle Mtn  252 Eagle Mtn  253 Eagle Mtn  *Propose	Personnel      6     3     2     6     4     4     4     4	Apparatus  3 3 1 3 3 3 2 3 1			
	Station  103 Herriman  115 Copperton  120 Riverton/WL  121 Riverton  123 Herriman  124 Riverton  251 Eagle Mtn  252 Eagle Mtn  253 Eagle Mtn	Personnel  6 3 2 6 4 4 4 4 2*	Apparatus  3 3 1 3 3 3 2 3 1			

Battalion 13	Station	Personnel	Apparatus				
	102 Magna	4	2				
	107 Kearns	2*	1				
*Staffing – two personnel and medic ambulance approved for January 2025 *Proposed four additional personnel and heavy apparatus January 2026							
	109 Kearns	6	3				
	111 Magna	6	4				
	117 Taylorsville	10	4				
	118 Taylorsville	6	2				
	125 Midvale	6	3				
	126 Midvale	6	4				
	Rovers	9					
Total	8	55	23				